

Southern Arkansas University<sup>™</sup> 2019-20 ANNUAL BUDGET



Office of the President

## **MEMORANDUM**

то	:	Board of Trustees
FROM	:	Dr. Trey Berry, President
DATE	:	May 30, 2019
RE	:	2019 - 2020 Operating Budget Overview

The budget for the Southern Arkansas University Magnolia campus is submitted for your review and approval.

Tuition is \$3,210 per semester for full-time undergraduate students, enrolled in 15 hours. Students enrolled in over 15 credit hours will be assessed a per credit hour rate of \$115 on the additional credit hours. Beginning with the 2019-20 budget year, the university adjusted its presentation of athletic fees to be shown as a student fee instead of included in the stated tuition amounts. Mandatory student fees now include an \$19 per credit hour athletic fee, \$4 per credit hour activity fee, a \$1 per credit hour student activity enrichment fee, a \$19.50 per credit hour facility fee, a \$3.50 per credit hour library fee, a \$10 per credit hour public safety fee, a \$5 per credit hour student recreation fee, a \$3 per credit hour health fee, \$14 per credit hour technology fee, and a \$5 per credit hour academic enrichment fee. Flat rate fees include a \$5 assessment fee, a \$10 document fee, and a \$5 publication fee. A comprehensive fee schedule is enclosed for reference.

The 2019-20 in-state undergraduate tuition increased by \$4 per credit hour. The combined tuition and fee changes result in a 3.50% increase for students taking 15 credit hours per semester. The in-state graduation tuition showed a \$13 per credit hour increase.

The requested room and board charges for 2019-20 will be \$3,208 per semester for traditional housing and a continuous dining meal plan, which is a 4.5% increase.

The room portion of these revenues will help fund student housing renovations and the increased costs of operation. The board increase is a reflection of the increased cost to the university from our food service contractor.

Based on the above requests the total cost of attendance for undergraduate students enrolled in 15 credit hours a semester will increase by:

- 3.50% Tuition/Fees (Off-Campus students)
- 3.91% Tuition/Fees / Room and Board (On-Campus students)

Memorandum/Board of Trustees May 30, 2019 Page 2

## Budget income estimates employ the following data and assumptions:

- 1. Tuition and student fee projections are based on current enrollment with 98% of the total tuition computed in the figures.
- 2. The total state funding is anticipated to include a base increase of \$236,112 and a one time performance incentive of \$1,565,781.
- 3. Auxiliary revenues reflect a full year of rental revenue from Mulerider Pointe apartments and Arkansas Hall. Additional revenue from cafeteria sales are reflected due to increased residence hall capacity.
- 4. Other revenues remain relatively constant.

## Budget expenditures are driven by:

- 1. A reserve to fund a 2% salary adjustment for classified and non-classified employees has been included. Various vacant positions have been deferred until the next fiscal year and student labor schedules were restructured for additional budgetary savings. A limited amount of funds have been budgeted to fund promotions, tenure, and minimum wage adjustments.
- The increased housing capacity directly impacted food service contracts, utilities, custodial costs and transfers of housing revenue. Other major enrollment-based changes were found in scholarships.
- 3. Athletic travel was adjusted to reflect the rising costs of transportation, the upcoming travel schedules, and the larger team sizes.
- 3. Debt service increased with the scheduled Series 2018 A bond payments, but was offset by the anticipated refunding of Series 2014 and 2013A bonds.
- 4. The remaining changes are small adjustments based on changing conditions in specific departments and in efforts to streamline operations.

The total proposed operating budget for Educational & General and Auxiliary funds for Southern Arkansas University in Magnolia is \$73,663,146.



# SOUTHERN ARKANSAS UNIVERSITY<sup>™</sup> Tuition and Fees

### Tuition 2019-2020

Undergraduate Tuition (per hour) Total Full-time Undergraduate Student (15 hours) Tuition Rate for Each Hour Above 15	\$3,210	<b>Out-of-state</b> \$364 \$5,460 \$115
Graduate Tuition (per hour)	\$280	\$440

Students are considered full-time when taking 12 hours - fee based on hourly rate.

Mandatory Fees - Per Hour	In-state Fall/Spring	Out-of-state Summer
Athletic Fee^	\$19.00	\$19.00
Activity Fee^	\$4.00	N/A
Activity Enrichment Fee^	\$1.00	\$1.00
Facility Fee^	\$19.50	\$19.50
Library Fee^	\$3.50	\$3.50
Public Safety Fee^	\$10.00	\$10.00
Recreation Fee^	\$5.00	\$5.00
Student Health Fee^	\$3.00	\$3.00
Computer Technology Fee^		\$14.00
Academic Excellence Fee^		\$5.00
Mandatory Fees - Flat Rate		
Assessment Fee	\$5.00	N/A
Document Fee^	\$10.00	\$10.00
Publication Fee^	\$5.00	N/A
Total Full Time UG Student (15 hours)	\$1,280.00	\$1,210.00
Other Student Initiated Fees		
Freshman Orientation (BAM Registration)	\$60.00	\$60.00
Live Text Fee (one time)^		at cost
Course Change Fee (per transaction)^		\$10.00
Vehicle Registration Fee (annual)^		\$15.00*
Late Registration Fee (per semester)^		\$50.00
Deferred Payment Plan Fee^		\$40.00
Late Payment Fee^ (SAU Payment Plan)		\$60.00
Deregistration Fee^		N/A
Applied Music Fee (1 hr)		\$40.00
Applied Music Fee (2 hrs)		\$60.00
Choir Fee (choir members only)		N/A
Musical Instrument Usage Fee		\$35.00
Critical Maintenance Fee (Business per hr)^		\$5.00
Critical Maintenance Fee (Education per hr)^		\$3.00
Student Teaching Fee		N/A
Critical Maintenance Fee (LPA per hr)^		\$4.00
Laboratory Fee (per lab, non-science)		\$10.00
Critical Maintenance Fee (Science per hr)^		\$5.00
Laboratory Fee (per lab, science)		\$32.00
Engineering Course (per hr)		\$30.00
Nursing Course Fee (per hr)		\$20.00
Nursing Fee (upon admission)		\$20.00
International Student Admission Fee^		\$90.00
Off-campus Fee (per hr)^		\$90.00 N/A
Online Course Fee (per course)^		
Graduation Fee^		\$45.00 \$110.00
Graduation Late Fee^		
		\$50.00
Graduate School Counseling Fee		\$30.00
Graduate School Application Fee		\$25.00
Graduate School Late Application Fee		\$100.00

## **Refund Percentage Brackets**

Fall	
80%	August 24 - September 4
60%	September 5 - September 11
40%	September 12 - September 18
20%	September 19 - September 25

### Spring

80%	January 18 - January 29
60%	January 30 - February 5
40%	February 6 - February 12
20%	February 13 - February 19

### Winter and Spring Intersessions

100%	1 <sup>st</sup> day of class
50%	2 <sup>nd</sup> day of class
No refund after 2 <sup>nd</sup> day of class	

#### Summer and Long Summer

100%	
80%	
60%	
40%	
20%	

### Sub Terms with Fall and Spring

1 <sup>st</sup> - 3 <sup>rd</sup> day of class
10 <sup>th</sup> - 12 <sup>th</sup> day of class
13 <sup>th</sup> - 15 <sup>th</sup> day of class

### Fall Term

All tuition, fees, and housing charges for those advanced registering for Fall 19 are due by: August 28, 2019.

### Spring Term

All tuition, fees, and housing charges for those advanced registering for Spring 20 are due by: January 23, 2020.

### Summer Term

All tuition, fees, and housing charges are due at the beginning of the summer/intersession term.

### **Deferred Payment Plan Dates**

**Fall 2019** by August 28, 2019 by September 18, 2019 by October 16, 2019

by November 13, 2019

**Spring 2020** by January 23, 2020 by February 12, 2020 by March 18, 2020 by April 15, 2020

### Notice

The University reserves the right to change the amounts of fees, on-campus meals, and housing charges or to add new charges at any time such action is deemed necessary.

Book charges are not included in the above fees.

Applies to undergraduates and graduates
 \* If not purchased in fall or spring



# southern arkansas university<sup>™</sup> Housing and Board Rates

## Housing and Rates 2019-2020

Traditional Residence Halls	Fall / Spring (per term)	Summer (per term)
Bussey Hall	\$1,633	\$527
Greene Hall	\$1,633	\$527
Harrod Hall	\$1,633	\$527
Honors Hall South*	\$1,633	\$527
Talbot Hall	\$1,633	\$527
Talley Hall	\$1,633	\$527

Fall/Spring - Private rooms are an additional \$550 per semester when available. Summer - Private rooms are an additional \$175 per five-week session when available.

Suite-style Residence Halls	Fall / Spring (per term)	
Fincher Hall	\$2,036	\$657
Honors Hall North	\$2,036	\$657
University Hall - Double	\$2,036	\$657
Hybrid-style Residence Halls	Fall / Spring (per term)	Summer (per term)
Columbia Hall*	\$2,092	\$675
Magnolia Hall	\$2,092	\$675
Arkansas Hall*	\$2,092	\$675
Eichenberger Hall	\$2,092	\$675
Burns-Harsh Hall*	\$2,092	\$675
Apartments	Fall / Spring (per term)	Summer (per term)
University Court	\$4,228	\$1,112
University Village (Per Bed)	<b>00</b> 445	<b>\$1.100</b>
2 bdrm - 9 month lease	\$3,445	\$1,120
2 bdrm - 12 month lease	\$3,086	\$1,080
2 bdrm - Early (12 in 9)	\$3,808	N/A
4 bdrm - 9 month lease	\$3,105	\$1,009
4 bdrm - 12 month lease	\$2,746	\$962
4 bdrm - Early (12 in 9)	\$3,347	N/A
Family - 9 month lease	\$5,870	\$1,693
Family - 12 month lease	\$5,392	\$1,538
Family - Early (12 in 9)	\$6,893	N/A
Mulerider Pointe (Per Bed)		
1 bdrm/1 bath 9 month lease	\$2,310	\$840
1 bdrm/1 bath 12 month lease	\$2,153	\$735
1 bdrm/1 bath (12 in 9)	\$2,888	N/A
2 bdrm/1 bath 9 month lease	\$2,100	\$785
2 bdrm/1 bath 12 month lease	\$1,943	\$697
2 bdrm/1 bath (12 in 9)	\$2,573	N/A
2 bdrm/2 bath 9 month lease	\$2,205	\$788
2 bdrm/2 bath 12 month lease		\$689
2 bdrm/2 bath (12 in 9)	\$2,730	N/A
	<b>4</b> 50	<b>\$</b> 05
Residence Hall Service Fee	\$50	\$25
* Residential College or Leader	rship College fees may a	арріу
<b>`</b>		



## Board Options 2019-2020

(Students living in residence halls and apartments must choose a board plan.)

### Residence Halls Board Options:

Traditional and suite-style residents must choos	e one of the follo	wing:
	Fall/Spring	Summer
	(per term)	(per term)
Platinum Total Access (Unlimited plus \$150 DB)	\$1,627	N/A
	\$1,575	N/A
(10 meals per week plus \$165 DB) Silver Total Access (Unlimited plus \$100 DB - fall/spring only)	\$1,575	\$400

### University Village and University Court Board Options:

UV and UC residents must choose one of the following:	
Option 1\$475	N/A
(All DB)	
Option 2\$575	N/A
(All DB; additional \$25 added to account for total of \$	6550 DB)
Option 3\$856	N/A
(5 meals per week plus \$185 DB)	
Option 4	
Any of the Residence Halls Board Options listed above	ve

### **Commuter Meal Options**

Commuter 50 MP w/\$100 DB	\$480
Commuter 30 MP w/\$50 DB	\$285
Commuter 20 MP w/\$25 DB	\$185
Straight Declining Balance	\$125 minimum

### **Declining Balance (DB)**

Each time a DB purchase is made, the total cost of the food purchase is subtracted from the DB account balance. DB dollars carry over from the fall to the spring semester.

### **SAU Residence Halls**

SAU residence halls are available for full-time students during the sessions in which they are enrolled.

#### **Temporary Housing**

Temporary housing is provided during holidays and between semesters and terms for international students, for students who are unable to travel to their homes, and for students working locally for a fee of \$15 per night.

> For dining hours, visit our website: www.SAUmag.CampusDish.com

### Parking Violations 2019-2020

Disability Zone No Permit	
Improper Display/Transfer of Permit	
Fictitious Registration/Permit	
No Parking Zones/Other Parking	\$25
Overline Parking	\$10
Parking on Grass	\$10
Parking More Than 18" from Curb	\$10
Fire Lane	\$50
Violation of Posted Sign	\$50
Repairing Vehicles on Campus	\$10
Parking in Reserved	\$50

### SOUTHERN ARKANSAS UNIVERSITY COMPARISON OF PRIOR YEAR TO CURRENT YEAR (BUDGET) --27 LINE REPORT FOR THE YEAR ENDED JUNE 30, 2020

		 2018-2019	2019-2020		Difference	% of Total
	REVENUE:				<i></i>	
1	TUITION	\$ 30,410,734	27,303,761	\$	(3,106,973)	37.1%
2	OTHER STUDENT FEES	7,420,887	8,182,117		761,230	11.1%
3	STATE APPROPRIATIONS	17,411,720	18,832,734		1,421,014	25.6%
4	GIFTS AND GRANTS	1,313,860	1,371,335		57,475	1.9%
5	SALES AND SERVICES	369,750	448,200		78,450	0.6%
6	OTHER	 234,050	399,050		165,000	0.5%
7	TOTAL E&G REVENUE	57,161,001	56,537,197		(623,804)	
8	AUXILIARY REVENUE	 13,554,898	17,125,949		3,571,051	23.2%
9	TOTAL OPERATING REVENUE	 70,715,899	73,663,146		2,947,247	100.0%
10	EXPENDITURES:	00.000.004	00 000 04 4		(222,740)	24.00/
10 11	SALARIES GRADUATE ASSISTANTS	23,630,024	23,296,314		(333,710)	31.6% 1.0%
12	STUDENT LABOR	753,520 2,070,019	758,880 1,952,375		5,360 (117,644)	2.7%
12	EXTRA HELP	483,745	517,245		33,500	0.7%
13	FRINGE BENEFITS	7,604,992	7,512,733		(92,259)	10.2%
15	SUPPLIES AND SERVICES	9,596,480	9,746,656		150,176	13.2%
16	TRAVEL	1,047,688	1,221,551		173,863	1.7%
17	UTILITIES	2,416,753	2,544,057		127,304	3.5%
18	INSURANCE	260,995	304,925		43,930	0.4%
19	SCHOLARSHIPS	13,558,331	15,296,931		1,738,600	20.8%
20	EQUIPMENT	1,096,163	922,320		(173,843)	1.3%
21	LIBRARY HOLDINGS	544,537	648,206		103,669	0.9%
22	TRANSFER TO (FROM) OTHER FUNDS	1,272,680	1,641,648		368,968	2.2%
23	DEBT SERVICE	3,494,184	3,963,463		469,279	5.4%
24	MAINTENANCE & SERVICE CONTRACTS	2,810,788	3,260,842		450,054	4.4%
25	TRUSTEE (HOUSING PROJECT)	 75,000	75,000		-	0.1%
26	TOTAL OPERATING EXPENDITURES	 70,715,899	73,663,146		2,947,247	100.0%
27	SURPLUS/(DEFICIT)	\$ - 9	<u>; -</u>	:		

Note: Athletic Fees included in Tuition Revenue.

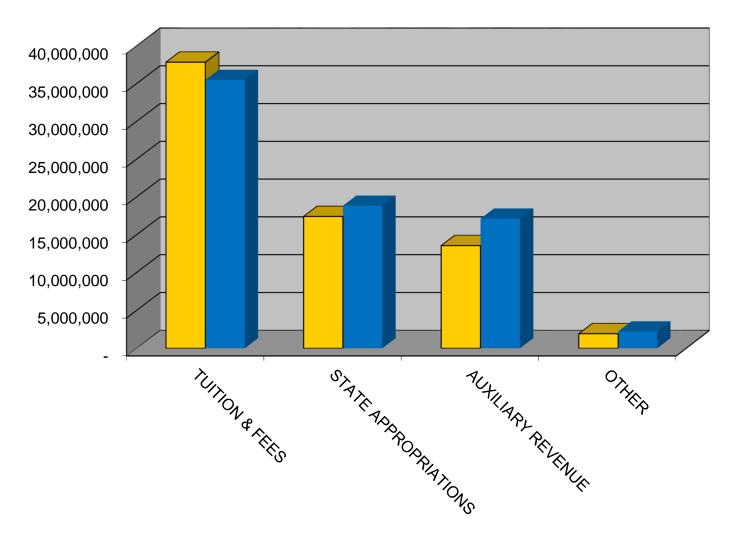
## NOTES TO THE 27-LINE REPORT

Line #

- 1 The University has adjusted its presentation of athletic fees to be shown as a student fee instead of included in the stated tuition amounts. This change will enhance transparency and comparability with other public higher education institutions. Additionally, tuition revenue reflects the changing demographics of the University's current students. The decline of the international graduate population is gradually being offset with increases in domestic graduate students and undergraduate students. The university has chosen to conservatively budget 98% of the current enrollment figures.
- 2 Mandatory student fee increases include a facility fee of \$0.50, an athletic fee of \$1, a library fee of \$1, a technology fee of \$1.50, and an academic excellence fee of \$2 per credit hour. A flat rate increase of \$2 per student is shown in the document fee.
- 3 State appropriations from the General Operating Fund is anticipated to increase from the prior year's budgeted amount based on the performance funding model which incentivizes institutions of higher education to improve upon strategic areas for the state's growth. \$235,663 was added to the university's base and \$1,566,230 will be distributed as one-time funding.
- 4 Gifts and grants show an increase due to the anticipated foundation distribution of scholarships and other departmental enrichments.
- 5-6 Increases in other categories include budgeting for the SAU Beyond the Campus store and corporate card rebate revenue.
- 8 Auxiliary revenue reflects a 5% increase in traditional, suite, and hybrid style residence hall rates. Increases in the University Village apartments and Mulerider Pointe apartments are 3% and 5%, respectively.
- 10 A salary reserve of 2% was included in the budget for faculty, administrative, and classified employees distributable in October. Additionally, various vacant positions have been deferred until the next fiscal year.
- 12 Student labor schedules were restructured in the residence halls resulting in budgetary savings.
- 14 The change in fringe benefits is directly related to the anticipated salary changes for the upcoming fiscal year.
- 15 The increase in supplies and services is attributable to the University's food service contract. These expenses are offset by an increase in board rates.
- 16 Athletic travel was adjusted to reflect the rising costs of transportation, the upcoming travel schedules, and the larger team sizes.
- 17 Increases in utilities are due to the addition of the Mulerider Pointe apartments and the other anticipated rate changes.
- 19 Scholarships were adjusted to reflect actual expenditures reported during the current fiscal year. The trending increase is the result of larger undergraduate cohorts with the major change shown in Academic Scholarships.
- 22 The University expanded its privatized housing agreement with its Alumni Association which financed and constructed Arkansas Hall, a three-story residential facility. The budget change reflects the revenue transfers for the project.
- 23 Debt service increased with the scheduled Series 2018 A bond payments, but was offset by the anticipated refunding of Series 2014 and 2013A bonds.
- 24 Maintenance and service contracts show an increase primarily due to Arkansas minimum wage adjustments on custodial services.

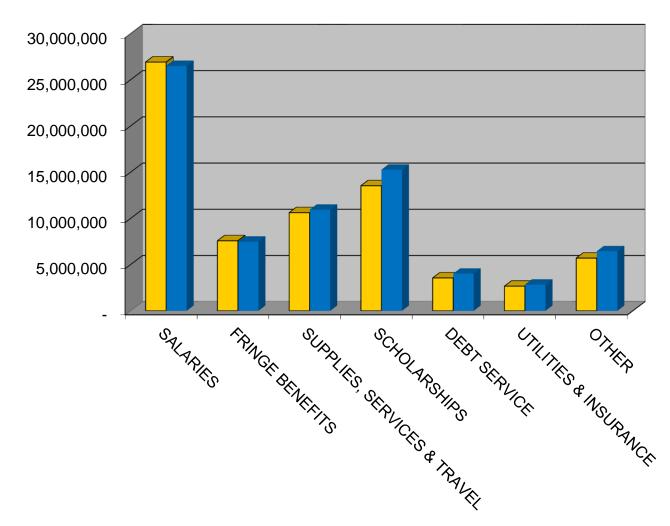
# **Comparison of 27-Line Report Revenues**

**2**2018-2019 **2**019-2020



## **Comparison of 27-Line Report Expenditures**

□2018-2019 □2019-2020

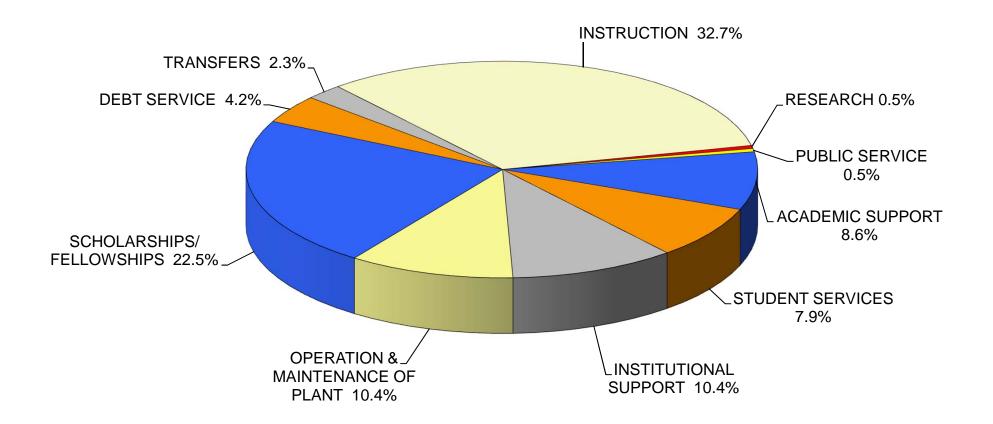


### SOUTHERN ARKANSAS UNIVERSITY CURRENT FUND EXPENDITURES -- UNRESTRICTED EDUCATIONAL & GENERAL (BUDGET) MAJOR OBJECT CLASSIFICATION FOR THE YEAR ENDED JUNE 30, 2020

		EXTRA		EXPENSE	DEBT	CAPITAL		
	SALARIES	HELP	BENEFITS	SUPPLIES	SERVICE	OUTLAY	TRANSFERS	TOTAL
INSTRUCTION								
TEACHING SALARIES	\$ 11,531,697		\$ 3,870,329					\$ 15,402,026
DEPT. OPERATING EXPENSE	1,598,094	\$ 813,793	185,947	\$ 619,948		\$ 201,200	\$ 9,700	3,428,682
OFF-CAMPUS CREDIT	35,000		11,902	3,682	_			50,584
TOTAL INSTRUCTION	13,164,791	813,793	4,068,178	623,630		201,200	9,700	18,881,292
RESEARCH	36,394	3,348	64,530	166,911				271,183
PUBLIC SERVICE	46,200	50,252	16,711	170,000	-			283,163
ACADEMIC SUPPORT								
LIBRARIES	359,999	85,765	121,536	18,022		704,506		1,289,828
ORGANIZED ACTIVITIES	218,039	178,983	76,788	296,157		-		769,967
OTHER ACADEMIC SUPPORT	992,717	75,492	337,196	1,218,575		329,163		2,953,143
TOTAL ACADEMIC SUPPORT	1,570,755	340,240	535,520	1,532,754		1,033,669	-	5,012,938
STUDENT SERVICES	2,304,116	479,970	782,753	962,251		23,057	43,500	4,595,647
INSTITUTIONAL SUPPORT	3,244,079	268,185	1,103,898	1,392,329			30,000	6,038,491
<b>OPERATION &amp; MAINTENANCE OF PLANT</b>								
UTILITIES				1,342,292				1,342,292
OTHER OPERATION & MAINTENANCE	1,072,264	131,941	366,646	2,927,300	\$ 113,976	-		4,612,127
TOTAL OPERATION & MAINTENANCE OF PLANT	1,072,264	131,941	366,646	4,269,592	113,976	-	93,518	6,047,937
SCHOLARSHIPS/FELLOWSHIPS				13,074,639				13,074,639
DEBT SERVICE				35,000	2,415,680			2,450,680
SUB-TOTAL	21,438,599	2,087,729	6,938,236	22,227,106	2,529,656	1,257,926		56,479,252
TRANSFERS								· · ·
MANDATORY								
NON-MANDATORY							1,362,789	1,362,789
TOTAL EXPENDITURES & TRANSFERS	\$ 21,438,599	\$ 2,087,729	\$ 6,938,236	\$ 22,227,106	\$ 2,529,656	\$ 1,257,926	\$ 1,539,507	\$ 58,018,759

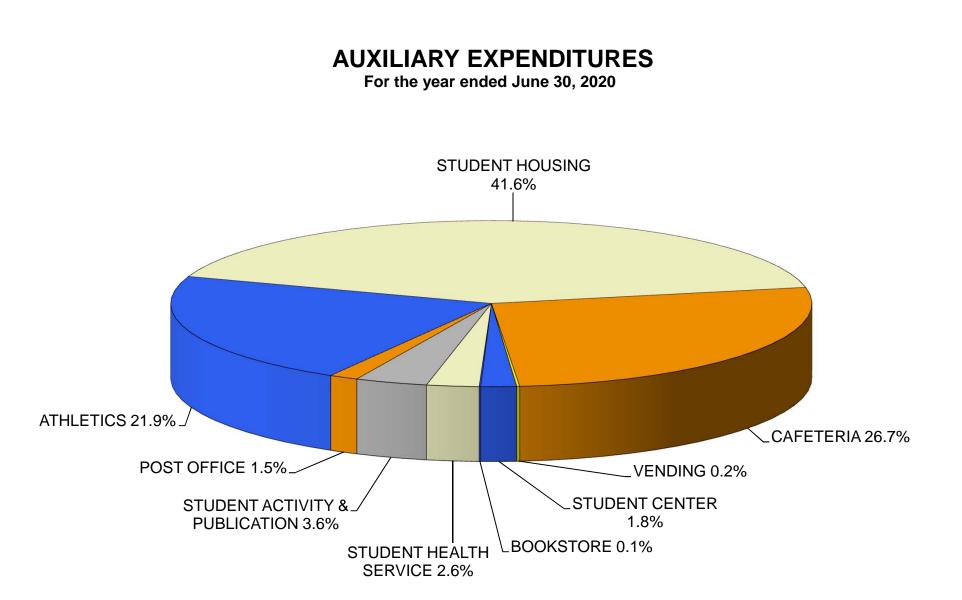
## **EDUCATIONAL & GENERAL EXPENDITURES**

For the year ended June 30, 2020



### SOUTHERN ARKANSAS UNIVERSITY CURRENT FUND EXPENDITURES -- AUXILIARY (BUDGET) MAJOR OBJECT CLASSIFICATION FOR THE YEAR ENDED JUNE 30, 2020

			EXTRA		I	EXPENSE		DEBT	CAPITAL			
	Ś	SALARIES	HELP	BENEFITS	5	SUPPLIES		SERVICE	OUTLAY	Т	RANSFERS	TOTAL
ATHLETICS	\$	1,143,188	\$ 315,058	\$ 349,063	\$	2,987,252	\$	-	\$ -	\$	(1,362,789)	\$ 3,431,772
STUDENT HOUSING		366,776	609,056	116,973		2,337,677		1,433,807	200,000		1,441,330	6,505,619
FACULTY HOUSING						7,156					_	7,156
CAFETERIA						4,177,373	-				_	4,177,373
VENDING											23,600	23,600
STUDENT CENTER		85,129	112,928	26,165		54,766	_					278,988
BOOKSTORE						11,836	_				_	11,836
STUDENT HEALTH SERVICE		191,739	17,930	59,243		30,145	-		 112,600	_	_	411,657
STUDENT ACTIVITY & PUBLICATIONS		29,221	46,029	9,007		484,957	_					569,214
POST OFFICE		41,662	39,770	14,046		131,694	_				_	227,172
SUB-TOTAL		1,857,715	1,140,771	574,497		10,222,856		1,433,807	312,600		102,141	15,644,387
TRANSFERS												
TOTAL EXPENDITURES & TRANSFERS	\$	1,857,715	\$ 1,140,771	\$ 574,497	\$	10,222,856	\$	1,433,807	\$ 312,600	\$	102,141	\$ 15,644,387



Account #	Account Title	Amount
10-0000-4000	TUITION-UG-RESSEMESTER	\$ 14,354,684
10-0000-4001	TUITION-UG-RESSUMMER	761,074
10-0000-4002	TUITION-UG-NONRESSEMESTER	6,711,137
10-0000-4003	TUITION-UG-NONRESSUMMER	277,171
10-0000-4004	TUITION-GRADRESSEMESTER	1,860,996
10-0000-4005	TUITION-GRADRESSUMMER	849,268
10-0000-4006	TUITION-GRADNONRESSEMESTER	1,855,998
10-0000-4007	TUITION-GRAD-NONRESSUMMER	633,433
TOTAL TUITION	I	27,303,761
10-0000-4101	COURSE FEE-MUSIC	12,300
10-0000-4102	COURSE FEE-NONCREDIT COURSES	17,300
10-0000-4102	COURSE FEE-STUDENT TEACHING	5,500
10-0000-4104	COURSE FEE-CHOIR	1,360
10-0000-4105	COURSE FEE-NURSING	22,900
10-0000-4106	COURSE FEE-GRADUATE COUNSELING	1,200
10-0000-4112	COURSE FEE-LIVE TEXT	170,525
10-0000-4114	SCIENCE LAB FEE	113,250
10-0000-4115	LAB REMEDIATION FEE	2,500
10-0000-4148	OTHER FEE-OFF CAMPUS	9,360
10-0000-4150	OTHER FEE-COURSE CHANGE	27,700
10-0000-4151	OTHER FEE-GRADUATION	136,965
10-0000-4152	OTHER FEE-LATE REGISTRATION	15,800
10-0000-4155	COMPUTER/TECHNOLOGY FEE	1,425,099
10-0000-4157	OTHER FEE-ASSESSMENT FEE	51,160
10-0000-4158	OTHER FEE-LABS	32,200
10-0000-4162	COMPUTER/TECH LIBRARY	54,812
10-0000-4163	COMPUTER/TECH CLASSROOM	109,623
10-0000-4164	DEFERRED PAYMENT PLAN	18,300
10-0000-4165	LATE PAYMENT FEE	52,575
10-0000-4166	OTHER FEE-FACILITY FEE	274,058
10-0000-4167	OTHER FEE-DOCUMENT FEE	102,320
10-0000-4168	OTHER FEE-LIBRARY FEE	328,869
10-0000-4170	FACILITY FEE - CAPITAL IMP	1,863,591
10-0000-4172	STUDENT RECREATION FEE	548,115
10-0000-4172	FRESH ORIENTATION FEES	
10-0000-4175	GRADUATE APPLICATIONS FEES	52,500 20,750
10-0000-4178	ENGINEERING COURSE FEE	20,750 41,750
10-0000-4179	PUBLIC SAFETY FEE	
10-0000-4180	ON-LINE COURSE FEE	1,096,230 495,000
	REINSTATEMENT FEE	
10-0000-4182		12,100 548,115
10-0000-4183		548,115
10-0000-4184	CRITICAL MAINTENANCE FEE	518,290
TOTAL OTHER	STUDENT FEES	8,182,117

Account #	Account Title	Amount
10-0000-4200	STATE APPRGENERAL OPER.	15,976,938
10-0000-4206	STATE APPREDUC EXCELLENCE	1,405,796
10-0000-4207	STATE APPRPRODUCTIVITY	1,450,000
TOTAL STATE A	APPROPRIATIONS	18,832,734
10-0000-4303	FOUNDATION GIFT/GRANT	55,000
10-0000-4305	MAGALE-LIBRARY TRUST	35,000
10-0000-4306	FOUNDATION SCHOLARSHIPS	665,000
10-0000-4310	FEDERAL CWSP	320,000
10-0000-4315	SAU ENDOWMENT INCOME	8,700
10-0000-4316	PROFESSORSHIPS	100,000
10-0000-4340	INDIRECT COST-FEDERAL PROG	101,000
10-0000-4342 10-0000-4344	INDIRECT COST RECOVERY-OTHER PELL ADMINSTRATION	80,000 6,635
TOTAL GIFTS A	ND GRANTS	1,371,335
10-0000-4405	RENT- EDUC PROP	1,000
10-0000-4435	SALES-AUTO STICKERS	73,450
10-0000-4440	SALES-DISCARDED PROPERTY	2,500
10-0000-4446	SALES-ID REPLACEMENT	7,000
10-0000-4448	REVENUE-COPY SERVICE(NON DEPT)	4,000
10-0000-4459	SALES-MONROE FARM CROPS	130,000
10-0000-4460	SALES-BEEF CATTLE	75,000
10-0000-4466	SALES-MISC. FARM	15,000
10-0000-4480 10-0000-4491	FINGERPRINT FEE INTEREST-INSURANCE	250 5,000
10-0000-4493	INTEREST-OTHER	60,000
TOTAL SALES A	AND SERVICES	373,200
10-0000-4500	FINES-TRAFFIC	45,000
10-0000-4501	FINES-LIBRARY	1,000
10-0000-4502	FINES-RETURNED CHECK	500
10-0000-4503	FINES-LOST LIBRARY BOOKS	750
10-0000-4575	TESTING FEE	3,300
10-0000-4591	SALES TAX REBATES PCARD/TRAVEL CARD REBATE	125,000
10-0000-4592 10-0000-4599	OTHER INCOME	150,000 65,000
10-1422-4530	NATURAL RESOURCE RESEARCH CTR	8,500
TOTAL OTHER	INCOME	399,050
40.0400.4400		75 000
10-3196-4439	SALES-MERCHANDISE	75,000
TOTAL EDUCAT	FIONAL & GENERAL REVENUE	\$ 56,537,197

Account #	Department	Account Title	Amount
20-0000-4310	AUXILIARY	FEDERAL CWSP	\$ 147,973
20-1010-4090	ATHLETIC ADMINISTRATION	ATHLETIC FEE	2,082,837
20-1012-4477	FOOTBALL	GATE RECEIPTS	20,000
20-1013-4477	MEN'S BASKETBALL	GATE RECEIPTS	3,000
20-1014-4477	BASEBALL	GATE RECEIPTS	5,000
20-1025-4425	CONCESSIONS	SALES-CONCESSION	35,000
20-1027-4477	SOFTBALL	GATE RECEIPTS	2,000
20-2000-4173 20-2000-4427 20-2000-4510 20-2000-4579	STUDENT HOUSING	UV SERVICE FEE CAMPS AND CONFERENCES DEPOSIT FORFEITS HOUSING TERMINATION FEE	106,000 20,000 7,000 5,000
20-2001-4173 20-2001-4411	UNIVERSITY COURT	UV SERVICE FEE RENT-STUDENT APARTMENT	138,000 2,500 145,100 147,600
20-2002-4411	MULERIDER POINTE	RENT-STUDENT APARTMENT	253,600
20-2009-4410 20-2009-4413	UNIVERSITY HALL	RENT-RESIDENT HALL RENT-RESIDENCE HALL (SUMMER)	399,600 2,500
			402,100
20-2010-4410 20-2010-4413	HONORS HALL-NORTH	RENT-RESIDENT HALL RENT-RESIDENCE HALL (SUMMER)	277,600 7,500
			285,100
20-2011-4410 20-2011-4413	GREENE HALL	RENT-RESIDENT HALL RENT-RESIDENCE HALL (SUMMER)	588,300 2,500
			590,800

Account #	Department	Account Title	Amount
20-2012-4410	TALBOT HALL	RENT-RESIDENT HALL	488,300
20-2013-4410	TALLEY HALL	RENT-RESIDENT HALL	520,000
20-2014-4410	HONORS HALL-SOUTH	RENT-RESIDENT HALL	269,400
20-2015-4410 20-2015-4413	BUSSEY HALL	RENT-RESIDENT HALL RENT-RESIDENCE HALL (SUMMER)	572,400 2,500
		-	574,900
20-2016-4410 20-2016-4413	HARROD HALL	RENT-RESIDENT HALL RENT-RESIDENCE HALL (SUMMER)	490,100 2,500
		-	492,600
20-2019-4410 20-2019-4413	FINCHER HALL	RENT-RESIDENT HALL RENT-RESIDENCE HALL (SUMMER)	341,900 28,000
		-	369,900
20-2022-4410	EFFICIENCY QUAD	RENT-RESIDENT HALL	3,000
20-2027-4410	EICHENBERGER HALL	RENT-RESIDENT HALL	213,800
20-2028-4410	BURNS HARSH HALL	RENT-RESIDENT HALL	352,500
20-2030-4173 20-2030-4411 20-2030-4579	UNIVERSITY VILLAGE	UV SERVICE FEE RENT-STUDENT APARTMENT HOUSING TERMINATION FEE	27,000 1,624,800 5,000
		-	1,656,800
20-3011-4412	FACULTY HOUSING	RENT-FACULTY HOUSING	15,000
20-4011-4426 20-4011-4428 20-4011-4437	CAFETERIA	SALES-STUDENT MEALS CAFETERIA COMMISSIONS CONTRACT MAINTENANCE REIMBURSE	5,073,655 152,256 52,084
		-	5,277,995
20-4014-4431	VENDING-SNACK	SALES-VENDING SNACKS	3,200

Account #	Department	Account Title	Amount
20-4016-4430	VENDING-COKE/PEPSI	SALES-VENDING DRINKS	30,000
20-5030-4408 20-5030-4425	STORY ARENA	RENT - STORY ARENA SALES-CONCESSION	3,500 4,000
			7,500
20-6011-4420	BOOKSTORE	COMMISSION SALES	240,000
20-7011-4402 20-7011-4478 20-7011-4599	POST OFFICE	RENT - POST OFFICE POSTAGE SALES OTHER INCOME	5,500 110,000 1,250
			116,750
20-8011-4147 20-8011-4471	HEALTH SERVICES	OTHER FEE-STUDENT HEALTH FEE REVENUE-HEALTH SERVICES	328,869 4,000
			332,869
20-9011-4092	BRAY	STUDENT PUBLICATION FEE	51,160
20-9013-4091	STUDENT ACTIVITIES	STUDENT ACTIVITY FEE	438,492
20-9014-4091	ACTIVITY ENRICHMENT FEE	STUDENT ACTIVITY FEE	109,623
TOTAL AUXILIA	ARY REVENUES		\$ 15,676,799
58-0000-4493	PRIVATIZED HOUSING	INTEREST-OTHER	\$ 1,500
58-2023-4410	COLUMBIA RESIDENCE HALL	RENT-RESIDENT HALL	495,900
58-2025-4410	MAGNOLIA RESIDENCE HALL	RENT-RESIDENT HALL	469,200
58-2027-4410	ARKANSAS HALL	RENT-RESIDENT HALL	482,550
TOTAL FOR PF	RIVATIZED HOUSING		\$ 1,449,150
TOTAL E&G AN	\$ 17,125,949		

Account #	Department	Account Title		Amount
10-0000-5010	CURRENT E & G	TEACHING SALARIES	\$	112,000
10-1113-5010	ACCOUNTING/ECON/FINANCE			642,155
10-1114-5010	MANAGEMENT/MARKETING/MIS			956,763
10-1211-5010	TEACHER EDUCATION			352,914
10-1214-5010	COUNSELING & PROF STUDIES			440,020
10-1221-5010	HKR			687,319
10-1311-5010	ART			341,748
10-1314-5010	PERFORMING ARTS & MASS COMM			688,706
10-1321-5010	LANGUAGES			679,716
10-1331-5010	HISTORY			435,443
10-1332-5010	BEHAVIORAL/SOCIAL SCIENCES			485,018
10-1411-5010	AGRICULTURE			431,443
10-1412-5010	BIOLOGY			587,901
10-1413-5010	NURSING			949,257
10-1417-5010	PUBLIC HEALTH			60,000
10-1420-5010	ENGINEERING & PHYSICS			516,708
10-1421-5010	<b>BIOCHEMISTRY &amp; CHEMISTRY</b>			303,475
10-1432-5010	MATH & COMPUTER SCIENCE			1,028,688
10-1433-5010	FRESH. RETENTION COURSES			21,507
10-5116-5010	RESIDENTIAL LEARNING COMMUN.			5,100
TOTAL FOR TE	ACHING SALARIES		\$	9,725,881
10-1110-5011	RANKIN COLLEGE OF BUSINESS	SUMMER TEACHING-1ST SUMMER	\$	43,804
10-1210-5011	COLLEGE OF EDUCATION			44,846
10-1310-5011	COLLEGE OF LIBERAL & PERF ARTS			76,836
10-1410-5011	COLLEGE OF SCI & ENGINEERING			52,802
				218,288
10-1110-5012	RANKIN COLLEGE OF BUSINESS	SUMMER TEACHING-2ND SUMMER	\$	43,804
10-1210-5012	COLLEGE OF EDUCATION		·	44,846
10-1310-5012	COLLEGE OF LIBERAL & PERF ARTS			76,836
10-1410-5012	COLLEGE OF SCI & ENGINEERING			52,802
				218,288
TOTAL FOR SU	JMMER TEACHING SALARIES		\$	436,576
	-			
10-1110-5013	RANKIN COLLEGE OF BUSINESS	OVERLOAD PAY-FALL	\$	8,500
10-1210-5013	COLLEGE OF EDUCATION		Ŧ	15,000
10-1310-5013	COLLEGE OF LIBERAL & PERF ARTS			12,650
10-1410-5013	COLLEGE OF SCI & ENGINEERING			11,500
				47,650

Account #	Department	Account Title	A	mount
10-1110-5014 10-1210-5014 10-1310-5014 10-1410-5014	RANKIN COLLEGE OF BUSINESS COLLEGE OF EDUCATION COLLEGE OF LIBERAL & PERF ARTS COLLEGE OF SCI & ENGINEERING	OVERLOAD PAY-SPRING	\$	8,500 15,000 15,050 11,500
				50,050
TOTAL FOR O	VERLOAD PAY		\$	97,700
10-0000-5015	CURRENT E & G	CLASSIFIED SALARIES		46,000
10-1110-5015	RANKIN COLLEGE OF BUSINESS			26,823
10-1210-5015	COLLEGE OF EDUCATION			28,773
10-1211-5015	TEACHER EDUCATION			13,680
10-1212-5015	ADMISS, FIELD EXP, & LICENSURE			22,264
10-1214-5015	COUNSELING & PROF STUDIES			13,680
10-1221-5015	HKR			21,252
10-1310-5015	COLLEGE OF LIBERAL & PERF ARTS			27,104
10-1324-5015				9,620
10-1332-5015 10-1410-5015				20,016
10-1410-5015	COLLEGE OF SCI & ENGINEERING AGRICULTURE			46,460 21,012
10-1411-5015	NURSING			21,012
10-1432-5015	MATH & COMPUTER SCIENCE			22,230
10-1510-5015	SCHOOL OF GRADUATE STUDIES			20,000
10-4010-5015	LIBRARY			98,017
10-4300-5015	FARM/DAIRY			12,022
10-4350-5015	SAU AQUATIC CENTER			23,377
10-4523-5015	INFORMATION TECH SERVICES			142,216
10-4530-5015	TECHNOLOGY COMPUTER LAB			47,213
10-4570-5015	ADVISING CENTER			26,247
10-5100-5015	OFFICE OF STUDENT LIFE			25,268
10-5110-5015	STUDENT ACTIVITIES			26,247
10-5300-5015	DEPARTMENT OF CAREER SERVICES			11,000
10-5310-5015	TESTING/DISABILITY SERVICES			30,600
10-5311-5015	COUNSELING SERVICES			20,000
10-5318-5015	EARLY INTERVENTION SERVICES			11,000
10-5400-5015				241,301
10-5425-5015				133,135
10-5500-5015 10-5505-5015	ENROLLMENT SERVICES OFFICE OF INTERNATIONAL STU			74,957 25,773
10-5600-5015	REGISTRAR			23,773 94,479
10-6001-5015	AGENCY TRANSFERS			22,500
10-6110-5015	PRESIDENT			45,071
10-6120-5015	VP ACADEMIC AFFAIRS			44,290
10-6135-5015	VP FINANCE			29,838
10-6140-5015	VP STUDENT AFFAIRS			80,239
10-6200-5015	OFFICE OF ACCOUNTING			77,616
10-6300-5015	HUMAN RESOURCES			28,728
10-6305-5015	OFFICE OF PURCHASING/PAYROLL			142,972
10-6312-5015	TELEPHONE - ENROLLMENT			20,226
10-6320-5015	MOTOR POOL			38,589
10-6330-5015	UNIVERSITY POLICE			266,224
10-6331-5015	POLICE - PUBLIC SAFETY FEE			34,680

Account #	Department	Account Title		Amount
10-6400-5015	ADMINISTRATIVE TECHNOLOGY			49,854
10-6410-5015	ALUMNI			22,500
10-6420-5015	SAU FOUNDATION			66,225
10-6421-5015	DEVELOPMENT			27,440
10-6439-5015	COMMUNICATIONS (WEB)			24,684
10-6440-5015	COMMUNICATIONS CENTER			80,581
10-7100-5015	PLANT ADMINISTRATION			114,060
10-7200-5015	BUILDING MAINT.			44,909
10-7210-5015	CARPENTRY SHOP			165,846
10-7215-5015	ELECTRICAL SHOP			69,436
10-7225-5015	PAINT SHOP			74,616
10-7230-5015	PLUMBING SHOP			56,129
10-7300-5015	CUSTODIAL			51,171
10-7500-5015	GROUNDS MAINT.			237,791
TOTAL FOR ED	DUCATIONAL & GENERAL CLASSIFIED SA	LARIES		3,319,828
20-1010-5015	ATHLETIC ADMINISTRATION			30,499
20-2000-5015	STUDENT HOUSING			28,481
20-7011-5015	POST OFFICE			41,662
20-8011-5015	HEALTH SERVICES			22,264
20-9011-5015	BRAY			2,000
TOTAL FOR AU	JXILIARY CLASSIFIED SALARIES			124,906
TOTAL FOR CL	ASSIFIED SALARIES		\$	3,444,734
10-0000-5019	CURRENT E & G	CAREER SERVICE BONUS	\$	60,000
10-0000-5020	CURRENT E & G	ADMINISTRATIVE SALARIES	¢	04.000
10-1110-5020	RANKIN COLLEGE OF BUSINESS	ADMINISTRATIVE SALARIES	\$	94,000 118,575
10-1113-5020	ACCOUNTING/ECON/FINANCE			4,500
10-1114-5020	MANAGEMENT/MARKETING/MIS			13,500
10-1210-5020	COLLEGE OF EDUCATION			58,750
10-1211-5020	TEACHER EDUCATION			4,500
10-1214-5020	COUNSELING & PROF STUDIES			15,000
10-1221-5020	HKR			12,000
10-1225-5020	COLLEGE OF EDU-ASSESS-NCATE			2,500
10-1310-5020	COLLEGE OF LIBERAL & PERF ARTS			91,161
10-1311-5020	ART			4,500
10-1314-5020	PERFORMING ARTS & MASS COMM			55,000
10-1321-5020	LANGUAGES			4,500
10-1323-5020	WRITING CENTER			27,894
10-1324-5020	TRANSITIONAL STUDIES			8,000
10-1325-5020	ESL-ENGLISH AS A 2ND LANGUAGE			36,204
10-1331-5020	HISTORY			2,500
10-1332-5020	BEHAVIORAL/SOCIAL SCIENCES			4,500
10-1410-5020	COLLEGE OF SCI & ENGINEERING			100,000
10-1411-5020				3,000
10-1412-5020	BIOLOGY			4,500
10-1413-5020 10-1420-5020	NURSING ENGINEERING & PHYSICS			64,619 46,500
10-1420-0020				40,000

Account #	Department	Account Title	Amount
10-1421-5020	BIOCHEMISTRY & CHEMISTRY		2,500
10-1422-5020	NATURAL RESOURCE RESEARCH CTR		47,096
10-1432-5020	MATH & COMPUTER SCIENCE		11,500
10-1450-5020	HONORS COLLEGE		74,712
10-1461-5020	CONTINUING EDUCATION		35,000
10-1463-5020	CENTER FOR ECONOMIC EDUCATION		18,983
10-1485-5020	CONCURRENT		45,000
10-1510-5020	SCHOOL OF GRADUATE STUDIES		188,589
10-1520-5020	UNIVERSITY STUDIES		12,750
10-2360-5020	C/S SMALL BUSINESS DEV-FY19		18,197
10-2361-5020	C/S SMALL BUSINESS DEV-FY20		18,197
10-3010-5020	GOLDEN TRIANGLE		36,000
10-3050-5020	ECONOMIC DEVELOPMENT		10,200
10-4000-5020	ACADEMIC SUPPORT		43,657
10-4010-5020	LIBRARY		261,982
10-4300-5020	FARM/DAIRY		141,840
10-4301-5020	MONROE FARM		40,800
10-4517-5020	ACADEMIC ACCREDITATION		5,000
10-4518-5020	INSTITUTIONAL EFFECTIVENESS		75,949
10-4519-5020	CQI CONTINUOUS IMPROVEMENT		25,000
10-4521-5020	TITLE IX		5,000
10-4523-5020	INFORMATION TECH SERVICES		204,114
10-4530-5020	TECHNOLOGY COMPUTER LAB		107,132
10-4570-5020	ADVISING CENTER		163,565
10-4572-5020	ACADEMIC ADVISORS		108,528
10-4575-5020	DISTANCE LEARNING		39,096
10-5100-5020	OFFICE OF STUDENT LIFE		80,700
10-5110-5020	STUDENT ACTIVITIES		135,713
10-5116-5020	RESIDENTIAL LEARNING COMMUN.		1,200
10-5125-5020	MULTICULTURAL SERVICES		59,783
10-5220-5020	CHEERLEADERS		4,000
10-5221-5020			6,000
10-5225-5020			68,036
10-5300-5020	DEPARTMENT OF CAREER SERVICES		45,198
10-5310-5020 10-5311-5020	TESTING/DISABILITY SERVICES		69,707
	COUNSELING SERVICES		166,114
10-5318-5020 10-5400-5020	EARLY INTERVENTION SERVICES FINANCIAL AID		60,150 93,392
10-5425-5020	BUSINESS OFFICE		93,392 47,305
10-5425-5020	STUDENT AID COMPLIANCE		6,000
10-5500-5020	ENROLLMENT SERVICES		407,678
10-5504-5020	UNIVERSITY OUTREACH-TEXARKANA		40,647
10-5505-5020	OFFICE OF INTERNATIONAL STU		109,140
10-5550-5020	STUDENT SUCCESS		79,500
10-5600-5020	REGISTRAR		124,993
10-6110-5020	PRESIDENT		235,000
10-6116-5020	EXTERNAL RELATIONS		76,500
10-6120-5020	VP ACADEMIC AFFAIRS		171,666
10-6130-5020	VP ADMIN/LEGAL COUNSEL		136,962
10-6135-5020	VP FINANCE		135,469
10-6140-5020	VP STUDENT AFFAIRS		176,599
10-6160-5020	INSTITUTIONAL RESEARCH		66,300
10-6200-5020	OFFICE OF ACCOUNTING		70,380
10-6300-5020	HUMAN RESOURCES		58,038
10-6305-5020	OFFICE OF PURCHASING/PAYROLL		55,000

Account #	Department	Account Title	Amount
10-6330-5020	UNIVERSITY POLICE		139,845
10-6400-5020	ADMINISTRATIVE TECHNOLOGY		43,657
10-6410-5020	ALUMNI		116,460
10-6420-5020	SAU FOUNDATION		79,560
10-6421-5020	DEVELOPMENT		280,755
10-6439-5020	COMMUNICATIONS (WEB)		67,320
10-6440-5020	COMMUNICATIONS CENTER		232,311
10-7100-5020	PLANT ADMINISTRATION		 258,306
TOTAL FOR ED	DUCATIONAL & GENERAL ADMINISTRATIVE	SALARIES	 6,521,974
20-1010-5020	ATHLETIC ADMINISTRATION		328,285
20-1011-5020	SPORTS INFORMATION		72,000
20-1012-5020	FOOTBALL		170,926
20-1013-5020	MEN'S BASKETBALL		54,575
20-1014-5020	BASEBALL		76,735
20-1016-5020	WOMEN'S BASKETBALL		53,000
20-1017-5020	VOLLEYBALL		25,000
20-1018-5020	MEN'S TENNIS		25,000
20-1019-5020	MEN'S GOLF		9,993
20-1020-5020	ATHLETIC TRAINER		35,752
20-1022-5020	RODEO		16,544
20-1023-5020	MEN'S CROSS COUNTRY/TRACK		36,769
20-1027-5020			76,348
20-1029-5020 20-1032-5020	WOMEN'S CROSS COUNTRY/TRACK WOMEN'S GOLF		66,769 9,993
20-1032-5020	WOMEN'S GOLF WOMEN'S TENNIS		9,993 25,000
20-1035-5020	JV SOFTBALL		30,000
20-2000-5020	STUDENT HOUSING		320,295
20-5021-5020	REYNOLDS CENTER		49,429
20-5030-5020	STORY ARENA		35,700
20-8011-5020	HEALTH SERVICES		169,475
20-9082-5020	BAND CAMP		7,221
20-9405-5020	TRAP SHOOTING		20,000
58-2023-5020	COLUMBIA RESIDENCE HALL		6,000
58-2025-5020	MAGNOLIA RESIDENCE HALL		6,000
58-2027-5020	ARKANSAS HALL		 6,000
TOTAL FOR AD	DMINISTRATIVE SALARIES		 1,732,809
TOTAL FOR AD	MINISTRATIVE SALARIES		\$ 8,254,783
10-0000-5040	CURRENT E & G	SALARY CONTINGENCY	\$ 75,000

Account #	Department	Account Title	Amount
10-1110-5045 10-1210-5045 10-1310-5045 10-1410-5045 10-1433-5045	RANKIN COLLEGE OF BUSINESS COLLEGE OF EDUCATION COLLEGE OF LIBERAL & PERF ARTS COLLEGE OF SCI & ENGINEERING FRESH. RETENTION COURSES	ADJUNCTS-FALL	\$ 13,465 91,945 87,300 160,685 72,000 425,395
10-1110-5046 10-1210-5046 10-1310-5046 10-1410-5046 10-1420-5046 10-1433-5046	RANKIN COLLEGE OF BUSINESS COLLEGE OF EDUCATION COLLEGE OF LIBERAL & PERF ARTS COLLEGE OF SCI & ENGINEERING ENGINEERING & PHYSICS FRESH. RETENTION COURSES	ADJUNCTS-SPRING	\$ 17,700 100,700 104,270 267,045 5,400 42,100 537,215
10-1210-5047 10-1310-5047 10-1410-5047 10-1433-5047	COLLEGE OF EDUCATION COLLEGE OF LIBERAL & PERF ARTS COLLEGE OF SCI & ENGINEERING FRESH. RETENTION COURSES	ADJUNCTS-1ST SUMMER	\$ 19,845 6,270 105,190 440 131,745
10-1110-5048 10-1210-5048 10-1310-5048 10-1410-5048	RANKIN COLLEGE OF BUSINESS COLLEGE OF EDUCATION COLLEGE OF LIBERAL & PERF ARTS COLLEGE OF SCI & ENGINEERING	ADJUNCTS-2ND SUMMER	\$ 7,400 35,130 12,370 52,385
TOTAL FOR AI	DJUNCTS		\$ 107,285 1,201,640
TOTAL FOR RI	EGULAR SALARIES		\$ 23,296,314

### SOUTHERN ARKANSAS UNIVERSITY E & G AND AUXILIARY EXPENSE REPORT GRADUATE ASSISTANTS AND EXTRA HELP FOR THE YEAR ENDED JUNE 30, 2020

10-1510-5025SCHOOL OF GRADUATE STUDIESGRADUATE ASSISTANTS\$20-1010-5025ATHLETIC ADMINISTRATION STUDENT HOUSING 20-5015-5025GRADUATE ASSISTANTS\$20-5115-5025BRUCE CENTER ACTIVITY CENTER STUDENT ACTIVITIESGRADUATE ASSISTANTS\$	516,560 167,840 39,920 13,280 21,280 242,320 758,880
20-2000-5025STUDENT HOUSING20-5115-5025BRUCE CENTER ACTIVITY CENTER	39,920 13,280 21,280 242,320
TOTAL FOR AUXILIARY - GRADUATE ASSISTANTS	758,880
TOTAL FOR GRADUATE ASSISTANTS	
10-1310-5030COLLEGE OF LIBERAL & PERF ARTSEXTRA HELP SALARIES\$10-1314-5030PERFORMING ARTS & MASS COMM10-1318-5030BAND10-1410-5030COLLEGE OF SCI & ENGINEERING10-1425-5030MATH & COMPUTER SCIENCE10-1430-5030SAU ON THE SQUARE10-3461-5030COMMUNITY EDUCATION10-4300-5030FARM/DAIRY10-4301-5030SAU AQUATIC CENTER10-4518-5030SAU AQUATIC CENTER10-4518-5030TITLE IX10-4518-5030TITLE IX10-4521-5030TITLE IX10-5130-5030CHERLEADERS10-5220-5030CHERLEADERS10-5230-5030TECHNOLOGY COMPUTER LAB10-5318-5030FARIY INTERVENTION SERVICES10-5318-5030FENING/DISABILITY SERVICES10-5300-5030FINANCIAL AID10-5500-5030FINDENT SUCCES10-5500-5030FROLLMENT SERVICES10-5500-5030FROLLMENT SERVICES10-5500-5030FROLLMENT SERVICES10-5500-5030FROLLMENT SERVICES10-5500-5030FROLLMENT SERVICES10-5500-5030FROLLMENT SERVICES10-5500-5030FROLLMENT SERVICES10-5500-5030FROLDENT SUCCES10-5600-5030FROLLMENT SERVICES10-5600-5030FROLDENT SUCCES10-5600-5030FROLDENT SUCCES10-5600-5030FROLDENT SUCCES10-5600-5030FUDDENT SUCCES10-5600-5030FUDDENT SUCCES10-6300-5030HUMAN RESOURCES10-6300-5030HUMAN RESOURCES<	500 6,900 2,500 11,244 1,000 1,275 2,500 14,000 34,100 5,000 18,000 9,500 2,902 500 4,000 6,000 6,000 6,000 17,000 890 6,000 17,000 890 6,000 1,500 6,000 1,500 6,000 1,500 6,000 1,500 6,000 1,500 1,2,127 1,265
10-7100-5030         PLANT ADMINISTRATION           10-7200-5030         BUILDING MAINT.           10-7300-5030         CUSTODIAL	17,800 45,000 3,427
10-7500-5030 GROUNDS MAINT.	2,670 393,450

### SOUTHERN ARKANSAS UNIVERSITY E & G AND AUXILIARY EXPENSE REPORT GRADUATE ASSISTANTS AND EXTRA HELP FOR THE YEAR ENDED JUNE 30, 2020

Account #	Department	Account Title	Amount
20-1014-5030	BASEBALL	EXTRA HELP SALARIES	10,000
20-2000-5030	STUDENT HOUSING		77,000
20-5021-5030	REYNOLDS CENTER		795
20-5030-5030	STORY ARENA		2,500
20-7011-5030	POST OFFICE		20,000
20-8011-5030	HEALTH SERVICES		12,000
20-9012-5030	MULERIDER		 1,500
TOTAL FOR AU	JXILIARY - EXTRA HELP SALARIES		 123,795
TOTAL FOR EX	(TRA HELP SALARIES		\$ 517,245
TOTAL FOR GI	RADUATE ASSISTANTS AND EXTRA HELP S	ALARIES	\$ 1,276,125

Account #	Department	Account Title		Amount
10-1110-5130	RANKIN COLLEGE OF BUSINESS	FED CWSP	\$	4,829
10-1113-5130	ACCOUNTING/ECON/FINANCE		ť	4,852
10-1114-5130	MANAGEMENT/MARKETING/MIS			4,769
10-1210-5130	COLLEGE OF EDUCATION			4,310
10-1211-5130	TEACHER EDUCATION			4,383
10-1214-5130	COUNSELING & PROF STUDIES			1,908
10-1221-5130	HKR			3,122
10-1223-5130	ATHLETIC TRAINING			2,474
10-1310-5130	COLLEGE OF LIBERAL & PERF ARTS			4,233
10-1311-5130	ART			3,506
10-1316-5130	THEATRE PRODUCTION			11,463
10-1318-5130	BAND			6,243
10-1319-5130	CHOIR			765
10-1320-5130	JAZZ BAND			510
10-1321-5130	LANGUAGES			14,084
10-1323-5130	WRITING CENTER			5,068
10-1325-5130	ESL-ENGLISH AS A 2ND LANGUAGE			555
10-1331-5130	HISTORY			14,355
10-1332-5130	BEHAVIORAL/SOCIAL SCIENCES			7,346
10-1410-5130	COLLEGE OF SCI & ENGINEERING			2,216
10-1411-5130	AGRICULTURE			3,527
10-1412-5130	BIOLOGY			13,115
10-1413-5130	NURSING			9,539
10-1414-5130	VO AGRI			596
10-1420-5130	ENGINEERING & PHYSICS			1,561
10-1421-5130	BIOCHEMISTRY & CHEMISTRY			2,385
10-1422-5130	NATURAL RESOURCE RESEARCH CTR			5,203
10-1432-5130	MATH & COMPUTER SCIENCE			3,577
10-1433-5130	FRESH. RETENTION COURSES			2,385
10-3010-5130	GOLDEN TRIANGLE			596
10-3150-5130	MAGNOLIA CHRB-HUD			596
10-3196-5130	SAU ON THE SQUARE			6,764
10-3461-5130	COMMUNITY EDUCATION			6,915
10-4010-5130	LIBRARY			49,744
10-4110-5130	MULTIMEDIA TECHNOLOGY			1,053
10-4300-5130	FARM/DAIRY			44,307
10-4301-5130	MONROE FARM			5,539
10-4350-5130	SAU AQUATIC CENTER			23,845
10-4432-5130	MATH LAB			1,432
10-4530-5130	TECHNOLOGY COMPUTER LAB			4,242
10-4570-5130	ADVISING CENTER			8,558
10-5100-5130	OFFICE OF STUDENT LIFE			7,029
10-5110-5130	STUDENT ACTIVITIES			9,108
10-5120-5130	PROJECT PAL			12,758
10-5125-5130	MULTICULTURAL SERVICES			9,251
10-5130-5130	ACTIVITIES SET UP			1,682
10-5200-5130	INTRAMURALS			15,380
10-5225-5130	MULERIDER ACTIVITY CENTER			94,152
10-5300-5130	DEPARTMENT OF CAREER SERVICES			4,198
10-5310-5130	TESTING/DISABILITY SERVICES			7,517
10-5311-5130	COUNSELING SERVICES			1,561
10-5312-5130	ADA			1,987
10-5315-5130	ADAPT			1,157
10-5318-5130	EARLY INTERVENTION SERVICES			2,081
10-5400-5130	FINANCIAL AID			28,614

Account #	Department	Account Title	Amount
10 5500 5120			5.062
10-5500-5130	ENROLLMENT SERVICES STUDENT SUCCESS		5,962
10-5550-5130 10-5560-5130	FRESHMEN ORIENTATION (BAM)		3,434 2,216
10-5600-5130	REGISTRAR		16,599
10-6110-5130	PRESIDENT		7,989
10-6120-5130	VP ACADEMIC AFFAIRS		5,485
10-6180-5130	OVERSTREET		10,209
10-6200-5130	OFFICE OF ACCOUNTING		2,623
10-6300-5130	HUMAN RESOURCES		6,776
10-6305-5130	OFFICE OF PURCHASING/PAYROLL		6,647
10-6312-5130	TELEPHONE - ENROLLMENT		1,192
10-6320-5130	MOTOR POOL		1,045
10-6330-5130	UNIVERSITY POLICE		14,307
10-6410-5130	ALUMNI		5,366
10-6420-5130	SAU FOUNDATION		2,504
10-6421-5130	DEVELOPMENT		2,216
10-6430-5130	MEDIA RELATIONS		596
10-6439-5130	COMMUNICATIONS (WEB)		3,101
10-6442-5130	COPY CENTER		7,500
10-6445-5130	PHOTO/VIDEO		1,192
10-6446-5130	SATELLITE COPIERS		1,908
10-7100-5130	PLANT ADMINISTRATION		6,640
10-7210-5130	CARPENTRY SHOP		2,588
10-7215-5130	ELECTRICAL SHOP		1,873
10-7220-5130	HVAC SHOP		1,432
10-7225-5130	PAINT SHOP		2,917
10-7230-5130	PLUMBING SHOP		1,873
10-7300-5130			4,096
10-7500-5130	GROUNDS MAINT.		9,197
10-7501-5130	LITTER CONTROL		2,601
TOTAL FOR ED	DUCATIONAL & GENERAL		635,029
20-1010-5130	ATHLETIC ADMINISTRATION	FED CWSP	71,536
20-1016-5130	WOMEN'S BASKETBALL	. 20 0000	5,203
20-2000-5130	STUDENT HOUSING		13,746
20-2002-5130	MULERIDER POINTE APARTMENTS		1,561
20-2009-5130	UNIVERSITY HALL		12,382
20-2010-5130	HONORS HALL-NORTH		1,457
20-2011-5130	GREENE HALL		20,291
20-2012-5130	TALBOT HALL		20,603
20-2013-5130	TALLEY HALL		21,019
20-2014-5130	HONORS HALL-SOUTH		20,811
20-2015-5130	BUSSEY HALL		16,441
20-2016-5130	HARROD HALL		20,915
20-2019-5130	FINCHER HALL		24,141
20-2027-5130	EICHENBERGER HALL		17,273
20-2028-5130	BURNS HARSH HALL		22,684
20-2030-5130	UNIVERSITY VILLAGE		13,631
20-5021-5130	REYNOLDS CENTER		36,578
20-5030-5130	STORY ARENA		2,216
20-5114-5130	INTERNATIONAL STUDENTS CENTER		2,961
20-5115-5130	BRUCE CENTER ACTIVITY CENTER		10,135
20-7011-5130	POST OFFICE		10,405

Account #	Department	Account Title		Amount
20-8011-5130	HEALTH SERVICES			3,038
20-9011-5130	BRAY			8,942
20-9012-5130	MULERIDER			1,192
TOTAL FOR AU	JXILIARY			379,161
58-2023-5130	COLUMBIA RESIDENCE HALL	FED CWSP		17,897
58-2025-5130	MAGNOLIA RESIDENCE HALL			23,204
58-2027-5130	ARKANSAS HALL			16,206
				57,307
				<u> </u>
TOTAL FOR FE	EDERAL CWSP		\$	1,071,497
40,0000 5440			¢	4 4 0 0
10-0000-5140 10-1110-5140	CURRENT E & G RANKIN COLLEGE OF BUSINESS	SAU CWSP	\$	1,108 1,074
10-1113-5140	ACCOUNTING/ECON/FINANCE			2,992
10-1114-5140	MANAGEMENT/MARKETING/MIS			2,385
10-1210-5140	COLLEGE OF EDUCATION			4,460
10-1214-5140	COUNSELING & PROF STUDIES			1,192
10-1221-5140	HKR			3,018
10-1310-5140	COLLEGE OF LIBERAL & PERF ARTS			358
10-1311-5140	ART			1,503
10-1316-5140	THEATRE PRODUCTION			16,948
10-1318-5140	BAND			6,243
10-1319-5140	CHOIR			1,130
10-1320-5140	JAZZ BAND			753
10-1321-5140	LANGUAGES			4,696
10-1323-5140	WRITING CENTER			10,040
10-1325-5140	ESL-ENGLISH AS A 2ND LANGUAGE			555
10-1331-5140	HISTORY			3,590
10-1332-5140	BEHAVIORAL/SOCIAL SCIENCES COLLEGE OF SCI & ENGINEERING			6,424
10-1410-5140 10-1411-5140	AGRICULTURE			5,539 4,356
10-1412-5140	BIOLOGY			4,330 8,197
10-1413-5140	NURSING			3,255
10-1414-5140	VO AGRI			596
10-1420-5140	ENGINEERING & PHYSICS			4,162
10-1421-5140	BIOCHEMISTRY & CHEMISTRY			4,769
10-1422-5140	NATURAL RESOURCE RESEARCH CTR			11,684
10-1432-5140	MATH & COMPUTER SCIENCE			4,704
10-1433-5140	FRESH. RETENTION COURSES			14,096
10-1450-5140	HONORS COLLEGE			1,108
10-2310-5140	C/S UPWARD BOUND			3,348
10-3196-5140	SAU ON THE SQUARE			11,966
10-3461-5140	COMMUNITY EDUCATION			6,915
10-4010-5140				36,021
10-4110-5140				1,157
10-4300-5140	FARM/DAIRY			44,307
10-4301-5140	MONROE FARM			5,539
10-4350-5140 10-4432-5140	SAU AQUATIC CENTER MATH LAB			8,346
10-4432-5140	TITLE IX			1,432 1,353
10-4021-0140				1,000

Account #	Department	Account Title	Amount
10-4530-5140	TECHNOLOGY COMPUTER LAB		15,450
10-4570-5140	ADVISING CENTER		10,413
10-5100-5140	OFFICE OF STUDENT LIFE		5,097
10-5110-5140	STUDENT ACTIVITIES		3,669
10-5120-5140	PROJECT PAL		10,283
10-5125-5140	MULTICULTURAL SERVICES		2,892
10-5130-5140	ACTIVITIES SET UP		1,682
10-5200-5140	INTRAMURALS		4,174
10-5225-5140	MULERIDER ACTIVITY CENTER		86,399
10-5300-5140	DEPARTMENT OF CAREER SERVICES		1,499
10-5310-5140	TESTING/DISABILITY SERVICES		1,192
10-5311-5140	COUNSELING SERVICES		1,561
10-5312-5140	ADA		1,410
10-5318-5140	EARLY INTERVENTION SERVICES		15,608
10-5400-5140	FINANCIAL AID		7,700
10-5500-5140	ENROLLMENT SERVICES		14,036
10-5505-5140	OFFICE OF INTERNATIONAL STU		8,248
10-5550-5140	STUDENT SUCCESS		3,948
10-5560-5140	FRESHMEN ORIENTATION (BAM)		2,216
10-5600-5140	REGISTRAR		5,380
10-6110-5140	PRESIDENT		6,939
10-6120-5140	VP ACADEMIC AFFAIRS		3,577
10-6180-5140	OVERSTREET		10,209
10-6200-5140	OFFICE OF ACCOUNTING		2,385
10-6300-5140	HUMAN RESOURCES		6,776
10-6305-5140	OFFICE OF PURCHASING/PAYROLL		2,216
10-6312-5140	TELEPHONE - ENROLLMENT		3,577
10-6320-5140	MOTOR POOL		1,384
10-6330-5140	UNIVERSITY POLICE		2,981
10-6410-5140	ALUMNI		2,892
10-6420-5140	SAU FOUNDATION		1,790
10-6421-5140	DEVELOPMENT		2,216
10-6430-5140			596
10-6439-5140	COMMUNICATIONS (WEB)		2,981
10-6442-5140			6,976
10-6445-5140	PHOTO/VIDEO PLANT ADMINISTRATION		1,192
10-7100-5140 10-7210-5140	CARPENTRY SHOP		5,502
10-7215-5140	ELECTRICAL SHOP		2,322
10-7220-5140	HVAC SHOP		1,864 1,542
10-7225-5140	PAINT SHOP		3,729
10-7230-5140	PLUMBING SHOP		691
10-7300-5140	CUSTODIAL		2,935
10-7500-5140	GROUNDS MAINT.		8,641
10-7501-5140	LITTER CONTROL		2,601
TOTAL FOR E	DUCATIONAL & GENERAL		542,690
20-1010-5140	ATHLETIC ADMINISTRATION	SAU CWSP	55,276
20-1013-5140	MEN'S BASKETBALL		5,203
20-2000-5140	STUDENT HOUSING		10,624
20-2002-5140	MULERIDER POINTE APARTMENTS		4,162
20 2000 5140			17 690

20-2009-5140UNIVERSITY HALL20-2010-5140HONORS HALL-NORTH

17,689

8,741

Account #	Department	Account Title	Amount
20-2011-5140	GREENE HALL		14.672
20-2012-5140	TALBOT HALL		21,643
20-2013-5140	TALLEY HALL		8,324
20-2014-5140	HONORS HALL-SOUTH		15,296
20-2015-5140	BUSSEY HALL		13,943
20-2016-5140	HARROD HALL		7,908
20-2019-5140	FINCHER HALL		14,672
20-2027-5140	EICHENBERGER HALL		15,296
20-2028-5140	BURNS HARSH HALL		9,677
20-2030-5140	UNIVERSITY VILLAGE		6,139
20-5021-5140	REYNOLDS CENTER		26,008
20-5030-5140	STORY ARENA		5,539
20-5114-5140	INTERNATIONAL STUDENTS CENTER		4,033
20-5115-5140	BRUCE CENTER ACTIVITY CENTER		8,883
20-7011-5140	POST OFFICE		9,365
20-8011-5140	HEALTH SERVICES		2,892
20-9011-5140	BRAY		11,923
20-9012-5140	MULERIDER		1,192
58-2023-5140	COLUMBIA RESIDENCE HALL	SAU CWSP	12,591
58-2025-5140	MAGNOLIA RESIDENCE HALL		9,469
58-2027-5140	ARKANSAS HALL		17,028
			338,188
TOTAL FOR SA	AU CWSP		\$ 880,878
TOTAL FOR ST	UDENT LABOR		\$ 1,952,375

## SOUTHERN ARKANSAS UNIVERSITY E & G AND AUXILIARY EXPENSE REPORT FRINGE BENEFITS FOR THE YEAR ENDED JUNE 30, 2020

10-000-5900         CURRENT E & G         ALLOCATED FRINGES         \$         69,499           10-1113-5900         RANKIN COLLEGE OF BUSINESS         78,792         78,792           10-1114-5900         MANAGEMENTMARKETING/MIS         295,689           10-1114-5900         MANAGEMENTMARKETING/MIS         295,689           10-121-5900         FCACHER EDUCATION         78,589           10-121-5900         TEACHER EDUCATION         78,589           10-121-5900         FCACHER EDUCATION         78,589           10-121-5900         COLLEGE OF EDU-ASSESS-NCATE         762           10-121-5900         COLLEGE OF EDU-ASSESS-NCATE         762           10-131-5900         PERFORMING ARTS & MASS COMM         227,111           10-131-5900         PERFORMING ARTS & MASS COMM         221,111           10-131-5900         ILANGUAGES         206,816           10-132-5900         VIRTING CENTER         8,501           10-132-5900         INTING CENTER         8,501           10-132-5900         INTING CENTER         8,501           10-132-5900         INTING CENTER         8,501           10-132-5900         INTING CENTER         8,501           10-132-5900         INTANSTICAL SCOLL SCIENCES         12,4082	Account #	Department	Account Title		Amount
10-1110-5900         RANKIN COLLEGE OF BUSINESS         78,792           10-1113-5900         MANACEMENTMARKETINGAMS         296,893           10-1114-5900         COLLEGE OF EDUCATION         79,859           10-1211-5900         TEACHER EDUCATION         113,091           10-1212-5900         ADMISS, FIELD EXP, & LCENSURE         67,853           10-1221-5900         COUNSELING & PROF STUDIES         142,837           10-1221-5900         KR         219,595           10-1221-5900         COLLEGE OF EDU-ASSESS-NCATE         762           10-1315-500         COLLEGE OF EDU-ASSESS-NCATE         762           10-1315-500         COLLEGE OF EDU-ASSESS-NCATE         762           10-1315-500         CARLEGE S         208,516           10-1315-500         CARLEGE S         208,516           10-1325-5000         FRANSITIONAL STUDIES         5,370           10-1325-5000         FRANSITIONAL STUDIES         5,370           10-1325-5000         FRANSITIONAL STUDIES         168,041           10-1325-5000         FSL NGULSH AS A 2ND LANGUAGE         10,33,464           10-1325-5000         FSL NGULSH AS A 2ND LANGUAGE         10,34,640           10-1325-5000         FSL NGULSH AS A 2ND LANGUAGE         10,35,55           1	10-000-5900	CURRENT E & G	ALL OCATED FRINGES	\$	69 449
10-113-5900         ACCOUNTING/ECON/FINANCE         197,069           10-1114-5900         COLLEGE OF EDUCATION         79,859           10-121-5900         TEACHER PEDUCATION         113,091           10-121-5900         ADMISS, FIELD EXP, & LICENSURE         6,785           10-124-5900         HAR         219,935           10-124-5900         COLUEGE OF EDU-ASSES-NCATE         762           10-123-5900         COLLEGE OF LIBERAL & PERF ARTS         105,534           10-131-5900         HAR         105,534           10-131-5900         ART         105,534           10-131-5900         ART         105,534           10-131-5900         ART         105,534           10-132-5900         DERFORMING ARTS & MASS COMM         227,111           10-132-5900         LANGUAGES         208,516           10-132-5900         FANNETIONAL STUDIES         5,370           10-132-5900         FANNETIONAL STUDIES         5,370           10-132-5900         FANNETIONAL STUDIES         5,370           10-132-5900         FANNETIONAL STUDIES         5,370           10-1412-5900         FANNETIONAL STUDIES         5,370           10-1412-5900         FANNETIONAL STUDIES         13,464           <				Ψ	
10-1114-5000         MAAAGEMENT/MARKETING/MIS         296,689           10-1210-5000         COLLEGE OF EDUCATION         113,091           10-1212-15900         ADMISS, FIELD EXP, & LICENSURE         6,785           10-1212-15900         HKR         219,595           10-1221-5900         HKR         219,595           10-1221-5900         HKR         219,595           10-1221-5900         COLLEGE OF EDU-ASSESS-NCATE         762           10-1310-5900         COLLEGE OF EDU-ASSESS-NCATE         762           10-1314-5900         PERFORMING ARTS & MASS COMM         227,111           10-1324-5900         BAND         106,524           10-1324-5900         WRITING CENTER         8,501           10-1324-5900         WRITING CENTER         8,501           10-1325-5900         ESL-ENGLISH AS A 2ND LANGUAGE         11,033           10-1325-5900         ESL-ENGLISH AS A 2ND LANGUAGE         124,082           10-1314-5900         VISING         124,082         138,464           10-1325-5900         ESL-ENGLISH AS A 2ND LANGUAGE         138,464           10-1325-5900         ESL-ENGLISH AS A 2ND LANGUAGE         138,464           10-1435-5900         NUSING         137,761           10-1435-5900         D					
10-1210-5900         COLLEGE OF EDUCATION         78.699           10-1211-5900         TEACHER EDUCATION         113.091           10-1212-5900         COUNSELING & PROF STUDIES         142,837           10-1214-5900         COUNSELING & PROF STUDIES         142,837           10-1224-5900         COLLEGE OF EDU-ASSESS-NCATE         762           10-1310-5900         COLLEGE OF LIBERAL & PERF ARTS         105,534           10-1314-5900         COLLEGE OF LIBERAL & PERF ARTS         105,520           10-1314-5900         PERFORMING ARTS & MASS COMM         227,111           10-1314-5900         PERFORMING CARTER         8,501           10-1325-5900         WRITING CENTER         8,501           10-1325-5900         WRITING CENTER         8,501           10-1325-5900         BELA-ENCIEN AS & AND LANGUAGE         11,033           10-1332-5900         BELA-VIORAL/SOCIAL SCIENCES         155,281           10-1432-5900         BELAVIORAL/SOCIAL SCIENCES         155,281           10-1412-5900         BIOLAUGRE         18,803           10-1425-5900         BIOLAUGRE         18,803           10-1425-5900         BIOLAUGRE         18,803           10-1425-5900         BIOLAUGRE         18,804           10-1414-5900					
10-121-5900         TEACHER EDUCATION         113.091           10-1212-5900         ADMISS, FIELD EXP, & LICENSURE         6,785           10-1221-5900         HKR         219.595           10-1225-5900         COLLEGE OF EDU-ASSESS-NCATE         762           10-1310-5900         COLLEGE OF EDU-ASSESS-NCATE         762           10-1310-5900         COLLEGE OF EDU-ASSESS-NCATE         762           10-1314-5900         PERFORMING ARTS & MASS COMM         227,111           10-1312-5900         LANGUAGES         208,516           10-1323-5900         BAND         60           10-1324-5900         TRANSTIONAL STUDIES         5,370           10-1325-5900         ESL-ENCLISH AS A 2ND LANGUAGE         11,033           10-1324-5900         HISTORY         133,464           10-1325-5900         FOLCHORAL/SCIEL SCIENCES         156,281           10-1412-5900         NURUAL/SCIEL SCIENCES         156,281           10-1412-5900         NURUAL/SCIEL SCIENCES         158,801           10-1412-5900         NURUAL/SCIEL SCIENCE         138,801           10-1412-5900         NURUAL/SCIEL SCIENCE         138,801           10-1412-5900         NURUAL/SCIEL SCIENCE         138,801           10-1412-59000         NURUAL/					
10-1222-5900         ADMISS, FIELD EXP, & LICENSURE         7.785           10-1224-5900         COUNSELING & PROF STUDIES         142.837           10-1221-5900         HKR         219.595           10-1225-5900         COLLEGE OF EDU-ASSESS-NCATE         762           10-1310-5000         ART         105.520           10-1314-5900         PERFORMING ARTS & MASS COMM         227.111           10-1314-5900         BAND         169           10-1323-5900         LANGUAGES         208.516           10-1325-5900         ESL-ENGLISH AS A 2ND LANGUAGE         11,033           10-1325-5900         ESL-ENGLISH AS A 2ND LANGUAGE         11,033           10-1325-5900         ESL-ENGLISH AS A 2ND LANGUAGE         11,033           10-1325-5900         ESL-ENGLISH AS A 2ND LANGUAGE         124.082           10-1412-5900         BEHAVIORAL/SOCIAL SCIENCES         155.281           10-1412-5900         BEHAVIORAL/SOCIAL SCIENCES         128.865           10-1412-5900         BUOCHUTRE         138.801           10-1412-5900         NUCRING & PHYSICS         172.003           10-1412-5900         NUCRESING         135.761           10-142-5900         NUCRUCE RESEARCH CTR         13.835           10-1426-5900         C					
10-1214-5800         COUNSELING & PROF STUDIES         142.837           10-1221-5800         COLLEGE OF EDU-ASSESS-NCATE         762           10-1310-5800         COLLEGE OF LIBERAL & PERF ARTS         106.520           10-1311-5800         ART         106.520           10-1314-5800         PERFORMING ARTS & MASS COMM         227.111           10-1312-5800         LANGUAGES         206.516           10-1323-5800         VRRITNG CENTER         8.601           10-1324-5800         TRANSITIONAL STUDIES         5.370           10-1325-5800         ESL-ENGLISH AS 2ND LANGUAGE         11.033           10-1325-5800         ESL-ENGLISH AS A2ND LANGUAGE         126.821           10-1325-5800         EGRICULTURE         138.801           10-1325-5800         BIOLOGY         180.635           10-1412-5800         BIOLOGY         180.635           10-1412-5800         BIOLOGY         180.635           10-1412-5800         BIOLOGY         180.635           10-1422-5800         BINURERING & PHYSICS         172.003           10-1422-5800         MATURAL RESOURCE RESEARCH CTR         14.353           10-1422-5800         MATURAL RESOURCE RESEARCH CTR         14.353           10-1432-5800         CONTINUING EDUCATION<					
10-1221-5900         HKR         219,595           10-1225-5900         COLLEGE OF EDU-ASSESS-NCATE         762           10-1311-5900         COLLEGE OF LIBERAL & PERF ARTS         105,534           10-1311-5900         RAT         105,524           10-1314-5900         PERFORMING ARTS & MASS COMM         222,111           10-1314-5900         LANGUAGES         208,516           10-1322-5900         LANGUAGES         208,516           10-1325-5900         ESL-ENGLISH AS A 2ND LANGUAGE         11,033           10-1325-5900         BEHAVIORAL/SOCIAL SCIENCES         155,281           10-1325-5900         BEHAVIORAL/SOCIAL SCIENCES         155,281           10-1412-5900         BIOLOGY         180,535           10-1412-5900         BIOLOGY         180,535           10-1415-5900         PUBLIC HEALTH         18,285           10-1412-5900         BIOLOGY         180,535           10-1425-5900         BIOLORENTR & CHEMISTRY         180,255           10-1425-5900         BIOLORENTR & CHEMISTRY         32,476           10-1425-5900         MATH & CONPUTER SCIENCE         14,284           10-1425-5900         MATHAL RESOURCE RESEARCH CTR         14,353           10-1435-5900         CONTINUNG EDUCATION					
10-1310-5900         COLLEGE OF LIBERAL & PERF ARTS         105,534           10-1311-5900         ART         105,520           10-1314-5900         PERFORMING ARTS & MASS COMM         227,111           10-1312-5900         LANGUAGES         206,516           10-1322-5900         WRITING CENTER         8,501           10-1325-5900         TEANSITIONAL STUDIES         5,370           10-1325-5900         ESL-ENGLISH AS A 2ND LANGUAGE         11,033           10-1331-5900         BEHAVIORAL/SOCIAL SCIENCES         155,281           10-1417-5900         DOLLEGE OF SCI & ENGINEERING         124,082           10-1412-5900         AGRICULTURE         138,801           10-1412-5900         NURSING         315,761           10-1412-5900         BIOLOGY         180,535           10-1412-5900         BIOLOGY         180,535           10-142-5900         NURSING         315,761           10-142-5900         BIOLE HEALTH         18,285           10-142-5900         BIOLE HEALTH         18,285           10-142-5900         NURSING APHYSICS         12,203           10-142-5900         NUTLRAL RESOURCE RESEARCH CTR         14,335           10-1432-5900         NATHA COMPUTER SCIENCE         322,718	10-1221-5900	HKR			
10-1311-5900         PERFORMING ARTS & MASS COMM         227,111           10-1318-5900         BAND         169           10-1321-5900         LANGUAGES         208,516           10-1322-5900         WRTING CENTER         8,501           10-1325-5900         ESL-ENGLISH AS A 2ND LANGUAGE         11,033           10-1325-5900         ESL-ENGLISH AS A 2ND LANGUAGE         13,3464           10-1325-5900         DENAVIORAL/SOCIAL SCIENCES         155,281           10-1410-5900         DOLORY         133,464           10-1412-5900         DIOLORY         138,801           10-1412-5900         DIOLORY         138,801           10-1412-5900         DIOLORY         180,535           10-1412-5900         DIOLORY         180,535           10-1412-5900         DIOLORY         180,535           10-1412-5900         DIOLORY & CIEMISTRY         39,246           10-1422-5900         NAURAL RESOURCE RESEARCH CTR         14,353           10-1422-5900         MATH & COMPUTER SCIENCE         323,718           10-1432-5900         MATH & COMPUTER SCIENCE         22,769           10-1432-5900         MATH & COMPUTER SCIENCE         32,846           10-1432-5900         HATH & COMPUTER SCIENCE         32,718	10-1225-5900	COLLEGE OF EDU-ASSESS-NCATE			762
10-1314-5900         DERFORMING ARTS & MASS COMM         227,111           10-1314-5900         BAND         169           10-1321-5900         LANGUAGES         206,516           10-1322-5900         TRANSITIONAL STUDIES         5,370           10-1325-5900         ESL-ENGLISH AS A 2ND LANGUAGE         11,033           10-1332-5900         BELAVIORAL/SOCIAL SCIENCES         155,281           10-1325-5900         DELHAVIORAL/SOCIAL SCIENCES         155,281           10-1412-5900         DOLLEGE OF SCI & ENGINEERING         124,082           10-1417-5900         DOLLEG OF SCI & ENGINEERING         142,082           10-1417-5900         DUBLIC HEALTH         18,285           10-1425-5900         DRGINEERING & PHYSICS         172,003           10-1422-5900         NATURAL RESOURCE RESEARCH CTR         143,353           10-1422-5900         NATURAL RESOURCE RESEARCH CTR         143,353           10-1425-5900         MATH & COMPUTER SCIENCE         323,718           10-1432-5900         MATH & RETENTION COURSES         14,284           10-1435-5900         CONTINUING EDUCATION         5,785           10-1435-5900         CONTRUE STUDIES         3,886           10-3205-5900         CONCURERENT         1,7246 <td< td=""><td>10-1310-5900</td><td>COLLEGE OF LIBERAL &amp; PERF ARTS</td><td></td><td></td><td>105,534</td></td<>	10-1310-5900	COLLEGE OF LIBERAL & PERF ARTS			105,534
10-1312-5900         BAND         169           10-1321-5900         LANGUAGES         208,516           10-1322-5900         TRANSITIONAL STUDIES         5,370           10-1322-5900         ESL-ENCLISH AS A 2ND LANGUAGE         11,033           10-1325-5900         BEHAVICRA 2ND LANGUAGE         11,033           10-1325-5900         BEHAVICRAL/SOCIAL SCIENCES         155,281           10-1410-5900         COLLEGE OF SCI & ENGINEERING         124,082           10-1411-5900         COLLEGE OF SCI & ENGINEERING         138,801           10-1417-5900         BIOLOGY         180,535           10-1417-5900         DUBLIC HEALTH         18,285           10-1412-5900         BIOLOEGY         180,535           10-142-5900         BIOLMEERING & PHYSICS         172,003           10-1422-5900         NAURAI RESOURCE RESEARCH CTR         14,353           10-1423-5900         MATH & COMPUTER SCIENCE         32,718           10-1432-5900         CONTINUING EDUCATION         10,752           10-1432-5900         CONTINUING EDUCATION         5,785           10-1435-5900         CONTINUING EDUCATION         5,785           10-1435-5900         CONTINUING EDUCATION         13,714           10-1520-5900         CONTINUIN	10-1311-5900	ART			105,520
10-1321-5900         LANGUAGES         208,516           10-1322-5900         TRANSITIONAL STUDIES         8,501           10-1322-5900         TRANSITIONAL STUDIES         5,370           10-1322-5900         ESL-ENGLISH AS A 2ND LANGUAGE         11,033           10-1313-5900         BEHAVIORAL/SOCIAL SCIENCES         155,281           10-1411-5900         COLLEGE OF SCI & ENGINEERING         124,082           10-1411-5900         AGRICULTURE         138,801           10-1412-5900         BIOLOGY         180,535           10-1412-5900         NURSING         315,761           10-142-5900         BIOLCHENTRY & CHEMISTRY         39,246           10-142-5900         BIOCHENSTRY & CHEMISTRY         39,246           10-142-5900         NATURAL RESOURCE RESEARCH CTR         14,353           10-142-5900         MATH & COMPUTER SCIENCE         22,769           10-1432-5900         FRESH, RETENTION COURSES         14,224           10-1432-5900         FRESH, RETENTION COURSES         14,284           10-1432-5900         CONTINUING EDUCATION         5,785           10-1432-5900         CONTINUING EDUCATION         5,785           10-1432-5900         CONTINUING EDUCATION         10,724           10-150-5900	10-1314-5900	PERFORMING ARTS & MASS COMM			227,111
10-1322-5900         WRITING CENTER         8,501           10-1322-5900         ESL-ENGLISH AS A2ND LANGUAGE         11,033           10-1331-5900         HISTORY         133,464           10-1322-5900         BEHAVIORAL/SOCIAL SCIENCES         155,281           10-1410-5900         COLLEGE OF SCI & ENGINEERING         124,082           10-1411-5900         AGRICULTURE         138,801           10-1412-5900         BIOLOGY         138,5761           10-1412-5900         NURSING         315,761           10-1412-5900         BIOCHEMINTRY & CHEMISTRY         18,285           10-1422-5900         NURSING         315,761           10-1422-5900         NATURAL RESOURCE RESEARCH CTR         14,333           10-1432-5900         MATH & COMPUTER SCIENCE         323,718           10-1432-5900         MATH & COMPUTER SCIENCE         323,718           10-1432-5900         MATH & COMPUTER SCIENCE         32,769           10-1432-5900         MATH & COMPUTER SCIENCE         32,769           10-1432-5900         MATH & COMPUTER SCIENCE         32,876           10-1432-5900         UNIVERSITY STUDIES         3,866           10-1432-5900         CONCURENT         1,7246           10-4365-5900         CONCURENT	10-1318-5900	BAND			169
10-1322-5900         TRANSITIONAL STUDIES         5,370           10-1325-5900         BEL-ENGLISH AS A 2ND LANGUAGE         11,033           10-1331-5900         HISTORY         133,464           10-1331-5900         BEHAVIORAL/SOCIAL SCIENCES         155,281           10-1410-5900         COLLEGE OF SCI & ENGINEERING         124,082           10-1412-5900         BIOLOGY         138,801           10-1412-5900         NURSING         315,761           10-1412-5900         NURSING         315,761           10-1412-5900         BIOCHEMISTRY & CHEMISTRY         32,246           10-1422-5900         NURSING & PHYSICS         172,003           10-1422-5900         NATURAL RESOURCE RESEARCH CTR         14,353           10-1423-5900         MATH & COMPUTER SCIENCE         32,3718           10-1425-5900         HONORS COLLEGE         22,769           10-1435-5900         CONTUNING EDUCATION         5,785           10-1486-5900         CONTUNING EDUCATION         5,785           10-1486-5900         CONCURENT         13,746           10-150:5900         SCHOOL OF GRADUATE STUDIES         33,866           10-2366-5900         CNIVERSITY STUDIES         33,586           10-2366-5900         CONS MALL BUSINESS DEV	10-1321-5900	LANGUAGES			208,516
10-1325-5900         ESL-ENGLISH AS A 2ND LANGUAGE         11,033           10-1331-5900         HISTORY         133,464           10-1332-5900         BEHAVIORAL/SOCIAL SCIENCES         155,281           10-1412-5900         AGRICULTURE         138,801           10-1412-5900         BIOLOGY         180,535           10-1412-5900         BIOLOGY         180,535           10-1412-5900         BIOLCHEALTH         18,285           10-1421-5900         ENGINEERING & PHYSICS         172,003           10-1422-5900         NATURAL RESOURCE RESEARCH CTR         14,353           10-1422-5900         NATURAL RESOURCE RESEARCH CTR         14,353           10-1432-5900         MATH & COMPUTER SCIENCE         323,718           10-1432-5900         HONDRS COLLEGE         22,769           10-1435-900         CONTINUING EDUCATION         10,752           10-1463-5900         CONTURENT         13,714           10-150-5900         UNIVERSITY STUDIES         63,568           10-2360-5900         C/S SMALL BUSINESS DEV-FY19         17,246           10-346-5900         C/S SMALL BUSINESS DEV-FY20         17,246           10-346-5900         C/S SMALL BUSINESS DEV-FY20         17,246           10-346-5900         C/S SMALL B	10-1323-5900	WRITING CENTER			8,501
10-1331-5900         HISTORY         133,464           10-1332-5900         BEHAVIORAL/SOCIAL SCIENCES         152,281           10-1410-5900         COLLEGE OF SCI & ENGINEERING         124,082           10-1411-5900         AGRICULTURE         138,801           10-1412-5900         BIOLOGY         180,535           10-1413-5900         PUBLIC HEALTH         18,285           10-1420-5900         ENGINEERING & PHYSICS         172,003           10-1422-5900         BIOCHEMISTRY & CHEMISTRY         93,246           10-1422-5900         NATURAL RESOURCE RESEARCH CTR         14,353           10-1432-5900         MATURAL RESOURCE RESEARCH CTR         14,353           10-1432-5900         MATURAL RESOURCE RESEARCH CTR         14,284           10-1430-5900         FRESH. RETENTION COURSES         14,284           10-1430-5900         CONTINUING EDUCATION         10,752           10-1485-5900         CONCURRENT         13,714           10-150-5900         SCHOOL OF GRADUATE STUDIES         63,568           10-2306-5900         C/S SMALL BUSINESS DEV-FY19         17,246           10-2306-5900         C/S SMALL BUSINESS DEV-FY19         17,246           10-2306-5900         GOLS SMALL BUSINESS DEV-FY20         17,246					
10-1332-5900         BEHAVIORAL/SOCIAL SCIENCES         155,281           10-1411-5900         COLLEGE OF SCI & ENGINEERING         124,082           10-1411-5900         AGRICULTURE         138,801           10-1411-5900         BIOLOGY         138,801           10-1417-5900         PUBLIC HEALTH         182,535           10-1420-5900         ENGINEERING & PHYSICS         172,003           10-1422-5900         INCHISTRY & CHEMISTRY         93,246           10-1422-5900         NATURAL RESOURCE RESEARCH CTR         14,353           10-1432-5900         MATH & COMPUTER SCIENCE         323,718           10-1432-5900         MATH & COMPUTER SCIENCE         22,769           10-1432-5900         HONGS COLLEGE         22,769           10-1435-5900         CONTINUING EDUCATION         10,752           10-1435-5900         CONCURRENT         13,714           10-150-5900         SCHOOL OF GRADUATE STUDIES         3886           10-2306-5900         C/S SMALL BUSINESS DEV-FY19         17,246           10-2306-5900         C/S SMALL BUSINESS DEV-FY19         10,971           10-3106-5900         GOLDEN TRIANGLE         10,971           10-3306-5900         FACULTY RESEARCH         31,086           10-2306-5900	10-1325-5900				11,033
10-1410-5900         COLLEGE OF SCI & ENGINEERING         124,082           10-1411-5900         AGRICULTURE         138,801           10-1411-5900         BUCLOGY         180,535           10-1412-5900         NURSING         315,761           10-1412-5900         ENGINEERING & PHYSICS         172,003           10-1422-5900         BIOCHEMISTRY & CHEMISTRY         93,246           10-1422-5900         NATURAL RESOURCE RESEARCH CTR         14,353           10-1432-5900         MATH & COMPUTER SCIENCE         323,718           10-1432-5900         MATH & COMPUTER SCIENCE         323,718           10-1435-5900         FRESH. RETENTION COURSES         14,284           10-1461-5900         CONTINUING EDUCATION         10,752           10-1465-5900         CONCURRENT         13,714           10-1465-5900         CONCURRENT         13,714           10-150-5900         UNIVERSITY STUDIES         3,886           10-2306-5900         C/S SMALL BUSINESS DEV-FY19         17,246           10-306-5900         C/S MALL BUSINESS DEV-FY20         17,246           10-306-5900         GOLDEN TRIANGLE         10,971           10-306-5900         SAU ON THE SQUARE         169           10-310-5900         GOLDEN TRIANGLE </td <td>10-1331-5900</td> <td></td> <td></td> <td></td> <td></td>	10-1331-5900				
10-1411-5900       AGRICULTURE       138,801         10-1411-5900       NURSING       315,761         10-1413-5900       PUBLIC HEALTH       18,285         10-1420-5900       ENGINEERING & PHYSICS       172,003         10-1425-5900       BIOCHEMISTRY & CHEMISTRY       93,246         10-1422-5900       NATURAL RESOURCE RESEARCH CTR       14,353         10-1422-5900       NATURAL RESOURCE RESEARCH CTR       14,353         10-1432-5900       MATH & COMPUTER SCIENCE       323,718         10-1432-5900       HONORS COLLEGE       22,769         10-1463-5900       CONTINUING EDUCATION       10,752         10-1463-5900       CONCURRENT       13,714         10-1510-5900       SCHOOL OF GRADUATE STUDIES       63,568         10-1230-5900       C/S SMALL BUSINESS DEV-FY19       17,246         10-2306-5900       C/S SMALL BUSINESS DEV-FY19       17,246         10-3010-5900       FACULTY RESEARCH       199         10-3046-5900       CONOMIC DEVELOPMENT       3,108         10-3046-5900       CONOMIC DEVELOPMENT       3,108         10-3046-5900       CONOMIC DEVELOPMENT       3,305         10-400-5900       ACADEMIC SUPPORT       13,305         10-400-5900       ACADEM					
10-1412-5900         BIOLOGY         180,535           10-1413-5900         NURSING         315,761           10-1417-5900         PUBLIC HEALTH         18,285           10-1420-5900         ENGINEERING & PHYSICS         172,003           10-1421-5900         BIOCHEMISTRY & CHEMISTRY         93,246           10-1422-5900         NATURAL RESOURCE RESEARCH CTR         14,353           10-1432-5900         MATH & COMPUTER SCIENCE         323,718           10-1432-5900         MATH & COMPUTER SCIENCE         322,769           10-1461-5900         CONTINUING EDUCATION         10,752           10-1463-5900         CONCURRENT         13,714           10-1500         SCHOOL OF GRADUATE STUDIES         63,568           10-2361-5900         C/S SMALL BUSINESS DEV-FY19         17,246           10-2361-5900         C/S SMALL BUSINESS DEV-FY20         17,246           10-3050-5900         C/S SMALL BUSINESS DEV-FY20         17,246           10-3010-5900         GOLDEN TRIANGLE         10,971           10-3010-5900         GOLDEN TRIANGLE         10,971           10-3050-5900         C/S SMALL BUSINESS DEV-FY20         17,246           10-3010-5900         GOLDEN TRIANGLE         10,9710           10-30500         FA					
10-1413-5900         NURSING         315,761           10-1417-5900         PUBLIC HEALTH         18,225           10-1420-5900         ENGINEERING & PHYSICS         172,003           10-1422-5900         BIOCHEMISTRY & CHEMISTRY         93,246           10-1422-5900         MATURAL RESOURCE RESEARCH CTR         14,353           10-1432-5900         MATH & COMPUTER SCIENCE         323,718           10-1435-5900         FRESH. RETENTION COURSES         14,224           10-1435-5900         CONTINUING EDUCATION         10,752           10-1463-5900         CONTURE FOR ECONOMIC EDUCATION         5,785           10-1463-5900         CONCURRENT         13,714           10-150-5900         UNIVESITY STUDIES         3,866           10-2360-5900         C/S SMALL BUSINESS DEV-FY19         17,246           10-2360-5900         C/S SMALL BUSINESS DEV-FY19         17,246           10-2360-5900         C/S SMALL BUSINESS DEV-FY19         10,971           10-3050-5900         GOLDEN TRIANGLE         10,971           10-3050-5900         ECONOMIC DEVELOPMENT         3,108           10-310-5900         GOLDEN TRIANGLE         169           10-3401-5900         GOLDEN TRIANGLE         19,971           10-3401-5900					
10-1417-5900         PUBLIC HEALTH         18,285           10-1420-5900         ENGINEERING & PHYSICS         172,003           10-1422-5900         BIOCHEMISTRY & CHEMISTRY         93,246           10-1422-5900         NATURAL RESOURCE RESEARCH CTR         14,353           10-1432-5900         MATH & COMPUTER SCIENCE         323,718           10-1432-5900         FRESH. RETENTION COURSES         14,284           10-1433-5900         FRONGS COLLEGE         22,769           10-1461-5900         CONTINUING EDUCATION         10,752           10-1483-5900         CONTINUING EDUCATION         10,752           10-1463-5900         CONCURRENT         13,714           10-1500         SCHOOL OF GRADUATE STUDIES         63,568           10-1520-5900         UNIVERSITY STUDIES         3,886           10-2360-5900         C/S SMALL BUSINESS DEV-FY19         17,246           10-2360-5900         C/S SMALL BUSINESS DEV-FY19         10,971           10-306-5900         GOLDEN TRIANGLE         10,971           10-306-5900         ECONOMIC DEVELOPMENT         3,108           10-306-5900         SAU ON THE SQUARE         169           10-306-5900         SAU ON THE SQUARE         169           10-306-5900         SAU ON					
10-1420-5900         ENGINEERING & PHYSICS         172,003           10-1421-5900         BIOCHEMISTRY & CHEMISTRY         93,246           10-1422-5900         MATURAL RESOURCE RESEARCH CTR         14,353           10-1432-5900         MATH & COMPUTER SCIENCE         323,718           10-1433-5900         FRESH, RETENTION COURSES         14,284           10-1450-5900         HONRS COLLEGE         22,769           10-1461-5900         CONTINUING EDUCATION         10,752           10-1463-5900         CONTURUENT         13,714           10-1500         SCHOOL OF GRADUATE STUDIES         3,886           10-520-5900         UNIVERSITY STUDIES         3,886           10-2300-5900         C/S SMALL BUSINESS DEV-FY19         17,246           10-2300-5900         GOLDEN TRIANGLE         10,971           10-3010-5900         GOLDEN TRIANGLE         10,971           10-3010-5900         GOLDEN TRIANGLE         10,971           10-3041-5900         SAU ON THE SQUARE         169           10-3461-5900         CONMUNITY EDUCATION         945           10-4000-5900         ACADEMIC SUPPORT         13,305           10-4010-5900         GOLDEN TRIANGLE         109,710           10-4300-5900         ACADEMIC SUPPORT <td></td> <td></td> <td></td> <td></td> <td></td>					
10-1421-5900         BIOCHEMISTRY & CHEMISTRY         93,246           10-1422-5900         NATURAL RESOURCE RESEARCH CTR         14,353           10-1432-5900         MATH & COMPUTER SCIENCE         323,718           10-1432-5900         FRESH, RETENTION COURSES         14,224           10-1435-5900         HONORS COLLEGE         22,769           10-1461-5900         CONTINUING EDUCATION         10,752           10-1463-5900         CONTINUING EDUCATION         5,785           10-1463-5900         CONCURRENT         13,714           10-1510-5900         SCHOOL OF GRADUATE STUDIES         63,568           10-2361-5900         UNIVERSITY STUDIES         3,886           10-2360-5900         UNIVERSITY STUDIES         3,886           10-2360-5900         GOLDEN TRIANGLE         10,3714           10-2360-5900         GOLDEN TRIANGLE         10,3714           10-2361-5900         GOLDEN TRIANGLE         10,971           10-3050-5900         GOLDEN TRIANGLE         10,9710           10-3050-5900         GOLDEN TRIANGLE         169           10-316-5900         SAU ON THE SQUARE         169           10-3401-5900         GOLDEN TRIANGLE         109,710           10-4300-5900         ACADEMIC SUPPORT					
10-1422-5900         NATURAL RESOURCE RESEARCH CTR         14,353           10-1432-5900         MATH & COMPUTER SCIENCE         323,718           10-1433-5900         FRESH. RETENTION COURSES         14,284           10-1430-5900         HONORS COLLEGE         22,769           10-1461-5900         CONTINUING EDUCATION         10,752           10-1463-5900         CENTER FOR ECONOMIC EDUCATION         5,785           10-1485-5900         CONCURRENT         13,714           10-1510-5900         UNIVERSITY STUDIES         63,568           10-2360-5900         C/S SMALL BUSINESS DEV-FY19         17,246           10-2361-5900         C/S SMALL BUSINESS DEV-FY20         17,246           10-3005-5900         ECONOMIC DEVELOPMENT         3,108           10-3196-5900         SAU ON THE SQUARE         169           10-3401-5900         COMUNITY EDUCATION         945           10-400-5900         ACADEMIC SUPPORT         13,305           10-4010-5900         LIBRARY         199,710           10-4300-5900         FARM/DAIRY         199,710           10-4300-5900         FARM/DAIRY         199,710           10-4300-5900         FARM/DAIRY         199,710           10-4300-5900         FARM/DAIRY         19					
10-1432-5900         MATH & COMPUTER SCIENCE         323,718           10-1433-5900         FRESH. RETENTION COURSES         14,284           10-1450-5900         HONORS COLLEGE         22,769           10-1461-5900         CONTINUING EDUCATION         10,752           10-1463-5900         CENTER FOR ECONOMIC EDUCATION         5,785           10-1463-5900         CONCURRENT         13,714           10-1510-5900         SCHOOL OF GRADUATE STUDIES         63,568           10-2360-5900         C/S SMALL BUSINESS DEV-FY19         17,246           10-2361-5900         C/S SMALL BUSINESS DEV-FY20         17,246           10-300-5900         FACULTY RESEARCH         28,842           10-3010-5900         GOLDEN TRINNGLE         10,971           10-30500         COMMUNITY EDUCATION         3,108           10-3196-5900         SAU ON THE SQUARE         169           10-3401-5900         GOLDEN TRINNGLE         10,971           10-3400-5900         FARM/DAIRY         199,710           10-4300-5900         FARM/DAIRY         190,710           10-4300-5900         FARM/DAIRY         190,710           10-4300-5900         FARM/DAIRY         190,710           10-4300-5900         FARM/DAIRY         190,710 <td></td> <td></td> <td></td> <td></td> <td></td>					
10-1433-5900         FRESH. RETENTION COURSES         14,284           10-1430-5900         HONORS COLLEGE         22,769           10-1461-5900         CONTINUING EDUCATION         10,752           10-1463-5900         CENTER FOR ECONOMIC EDUCATION         5,785           10-1463-5900         CONCURRENT         13,714           10-1510-5900         SCHOOL OF GRADUATE STUDIES         63,568           10-1520-5900         UNIVERSITY STUDIES         3,886           10-2360-5900         C/S SMALL BUSINESS DEV-FY19         17,246           10-2360-5900         GOLDEN TRIANGLE         10,971           10-3600-5900         GOLDEN TRIANGLE         10,971           10-3461-5900         GOLDEN TRIANGLE         10,971           10-3461-5900         GOLDEN TRIANGLE         10,971           10-3461-5900         GOLMUNITY EDUCATION         945           10-3400-5900         ACADEMIC SUPPORT         13,305           10-4000-5900         ACADEMIC SUPPORT         13,305           10-4010-5900         LIBRARY         109,710           10-4300-5900         FARW/DAIRY         49,191           10-4301-5900         MONROE FARM         12,771           10-4300-5900         ACADEMIC ACCREDITATION         1,524					
10-1450-5900         HONORS COLLEGE         22,769           10-1461-5900         CONTINUING EDUCATION         10,752           10-1463-5900         CENTER FOR ECONOMIC EDUCATION         5,785           10-1485-5900         CONCURRENT         13,714           10-1510-5900         SCHOOL OF GRADUATE STUDIES         63,568           10-1520-5900         UNIVERSITY STUDIES         3,886           10-2360-5900         C/S SMALL BUSINESS DEV-FY19         17,246           10-2361-5900         C/S SMALL BUSINESS DEV-FY20         17,246           10-2360-5900         FACULTY RESEARCH         28,842           10-3010-5900         GOLDEN TRIANGLE         10,971           10-3050-5900         ECONOMIC DEVELOPMENT         3,108           10-3461-5900         COMMUNITY EDUCATION         945           10-400-5900         ACADEMIC SUPPORT         13,305           10-4010-5900         LIBRARY         109,710           10-4300-5900         FARM/DAIRY         49,191           10-4300-5900         FARM/DAIRY         12,771           10-4300-5900         MONROE FARM         12,771           10-4517-5900         ACADEMIC ACCREDITATION         1,524           10-4517-5900         ACADEMIC ACCREDITATION         1,524					
10-1461-5900         CONTINUING EDUCATION         10,752           10-1463-5900         CENTER FOR ECONOMIC EDUCATION         5,785           10-1485-5900         CONCURRENT         13,714           10-1510-5900         SCHOOL OF GRADUATE STUDIES         63,568           10-12360-5900         UNIVERSITY STUDIES         3,886           10-2360-5900         C/S SMALL BUSINESS DEV-FY19         17,246           10-2361-5900         C/S SMALL BUSINESS DEV-FY20         17,246           10-2360-5900         FACULTY RESEARCH         28,842           10-3010-5900         GOLDEN TRIANGLE         10,971           10-3050-5900         ECONOMIC DEVELOPMENT         3,108           10-316-5900         SAU ON THE SQUARE         169           10-3461-5900         COMMUNITY EDUCATION         945           10-4000-5900         ACADEMIC SUPPORT         13,305           10-4010-5900         LIBRARY         109,710           10-4300-5900         SAU AQUATIC CENTER         7,664           10-4517-5900         ACADEMIC ACCREDITATION         1,524           10-4518-5900         INSTITUTIONAL EFFECTIVENESS         24,300           10-4518-5900         INSTITUTIONAL EFFECTIVENESS         24,300           10-4523-5900         ITLE					
10-1463-5900         CENTER FOR ECONOMIC EDUCATION         5,785           10-1485-5900         CONCURRENT         13,714           10-1510-5900         SCHOOL OF GRADUATE STUDIES         63,568           10-1520-5900         UNIVERSITY STUDIES         3,886           10-2360-5900         C/S SMALL BUSINESS DEV-FY19         17,246           10-2361-5900         C/S SMALL BUSINESS DEV-FY20         17,246           10-2360-5900         FACULTY RESEARCH         28,842           10-3010-5900         GOLDEN TRIANGLE         10,971           10-3050-5900         ECONOMIC DEVELOPMENT         3,108           10-3196-5900         SAU ON THE SQUARE         169           10-4400-5900         ACADEMIC SUPPORT         13,305           10-4000-5900         ACADEMIC SUPPORT         13,305           10-4010-5900         LIBRARY         109,710           10-4301-5900         MONROE FARM         12,771           10-4300-5900         SAU AQUATIC CENTER         7,664           10-4517-5900         ACADEMIC ACCREDITATION         1,524           10-4518-5900         INSTITUTIONAL EFFECTIVENESS         24,360           10-4518-5900         INSTITUTIONAL EFFECTIVENESS         24,360           10-4521-5900         ITLE IX					
10-1485-5900       CONCURRENT       13,714         10-1510-5900       SCHOOL OF GRADUATE STUDIES       63,568         10-1520-5900       UNIVERSITY STUDIES       3,886         10-2360-5900       C/S SMALL BUSINESS DEV-FY19       17,246         10-2361-5900       C/S SMALL BUSINESS DEV-FY20       17,246         10-2800-5900       FACULTY RESEARCH       28,842         10-3010-5900       GOLDEN TRIANGLE       10,971         10-3050-5900       ECONOMIC DEVELOPMENT       3,108         10-3196-5900       SAU ON THE SQUARE       169         10-3461-5900       COMMUNITY EDUCATION       945         10-4000-5900       ACADEMIC SUPPORT       13,305         10-4000-5900       ACADEMIC SUPPORT       19,710         10-4301-5900       LIBRARY       109,710         10-4300-5900       FARM/DAIRY       49,191         10-4300-5900       FARM/DAIRY       49,191         10-4301-5900       MONROE FARM       12,771         10-4350-5900       SAU AQUATIC CENTER       7,664         10-4518-5900       INSTITUTIONAL EFFECTIVENESS       24,360         10-4518-5900       INSTITUTIONAL EFFECTIVENESS       24,360         10-4521-5900       ITILE IX       2,165 <td></td> <td></td> <td></td> <td></td> <td></td>					
10-1510-5900         SCHOOL OF GRADUATE STUDIES         63,568           10-1520-5900         UNIVERSITY STUDIES         3,886           10-2360-5900         C/S SMALL BUSINESS DEV-FY19         17,246           10-2361-5900         C/S SMALL BUSINESS DEV-FY20         17,246           10-2300-5900         FACULTY RESEARCH         28,842           10-3010-5900         GOLDEN TRIANGLE         10,971           10-3050-5900         ECONOMIC DEVELOPMENT         3,108           10-3461-5900         SAU ON THE SQUARE         169           10-3461-5900         COMMUNITY EDUCATION         945           10-4000-5900         ACADEMIC SUPPORT         13,305           10-4010-5900         LIBRARY         109,710           10-4300-5900         FARM/DAIRY         49,191           10-4301-5900         MONROE FARM         12,771           10-4305-5900         SAU QUATIC CENTER         7,664           10-4517-5900         ACADEMIC ACCREDITATION         1,524           10-4518-5900         INSTITUTIONAL EFFECTIVENESS         24,360           10-4521-5900         TITLE IX         2,165           10-4521-5900         TITLE IX         2,165           10-4523-5900         INFORMATION TECH SERVICES         105,545					
10-1520-5900         UNIVERSITY STUDIES         3,886           10-2360-5900         C/S SMALL BUSINESS DEV-FY19         17,246           10-2361-5900         C/S SMALL BUSINESS DEV-FY20         17,246           10-2800-5900         FACULTY RESEARCH         28,842           10-3010-5900         GOLDEN TRIANGLE         10,971           10-3050-5900         ECONOMIC DEVELOPMENT         3,108           10-3196-5900         SAU ON THE SQUARE         169           10-3461-5900         COMMUNITY EDUCATION         945           10-4000-5900         ACADEMIC SUPPORT         13,305           10-4010-5900         LIBRARY         109,710           10-4300-5900         FARM/DAIRY         49,191           10-430-5900         FARM/DAIRY         12,771           10-430-5900         SAU AQUATIC CENTER         7,664           10-4517-5900         ACADEMIC ACCREDITATION         1,524           10-4518-5900         INSTITUTIONAL EFFECTIVENESS         24,360           10-4521-5900         TITLE IX         2,165           10-4521-5900         TITLE IX         2,165           10-4523-5900         INFORMATION TECH SERVICES         105,545           10-4530-5900         TECHNOLOGY COMPUTER LAB         47,233					
10-2360-5900       C/S SMALL BUSINESS DEV-FY19       17,246         10-2361-5900       C/S SMALL BUSINESS DEV-FY20       17,246         10-2800-5900       FACULTY RESEARCH       28,842         10-3010-5900       GOLDEN TRIANGLE       10,971         10-3050-5900       ECONOMIC DEVELOPMENT       3,108         10-3196-5900       SAU ON THE SQUARE       169         10-3461-5900       COMMUNITY EDUCATION       945         10-4000-5900       ACADEMIC SUPPORT       13,305         10-4010-5900       LIBRARY       109,710         10-4300-5900       FARM/DAIRY       49,191         10-4300-5900       FARM/DAIRY       49,191         10-4300-5900       SAU AQUATIC CENTER       7,664         10-4517-5900       ACADEMIC ACCREDITATION       1,524         10-4518-5900       INSTITUTIONAL EFFECTIVENESS       24,360         10-4518-5900       CQI CONTINUOUS IMPROVEMENT       7,619         10-4521-5900       TITLE IX       2,165         10-4523-5900       INFORMATION TECH SERVICES       105,545         10-4530-5900       TECHNOLOGY COMPUTER LAB       47,233					
10-2361-5900       C/S SMALL BUSINESS DEV-FY20       17,246         10-2800-5900       FACULTY RESEARCH       28,842         10-3010-5900       GOLDEN TRIANGLE       10,971         10-3050-5900       ECONOMIC DEVELOPMENT       3,108         10-3196-5900       SAU ON THE SQUARE       169         10-3461-5900       COMMUNITY EDUCATION       945         10-4000-5900       ACADEMIC SUPPORT       13,305         10-4010-5900       LIBRARY       109,710         10-4300-5900       FARM/DAIRY       49,191         10-4301-5900       MONROE FARM       12,771         10-4301-5900       SAU AQUATIC CENTER       7,664         10-4517-5900       ACADEMIC ACCREDITATION       1,524         10-4518-5900       INSTITUTIONAL EFFECTIVENESS       24,360         10-4519-5900       CQI CONTINUOUS IMPROVEMENT       7,619         10-4521-5900       TITLE IX       2,165         10-4523-5900       INFORMATION TECH SERVICES       105,545         10-4530-5900       TECHNOLOGY COMPUTER LAB       47,233					
10-2800-5900         FACULTY RESEARCH         28,842           10-3010-5900         GOLDEN TRIANGLE         10,971           10-3050-5900         ECONOMIC DEVELOPMENT         3,108           10-3196-5900         SAU ON THE SQUARE         169           10-3461-5900         COMMUNITY EDUCATION         945           10-4000-5900         ACADEMIC SUPPORT         13,305           10-4010-5900         LIBRARY         109,710           10-4300-5900         FARM/DAIRY         49,191           10-4301-5900         MONROE FARM         12,771           10-4301-5900         SAU AQUATIC CENTER         7,664           10-4517-5900         ACADEMIC ACCREDITATION         1,524           10-4518-5900         INSTITUTIONAL EFFECTIVENESS         24,360           10-4519-5900         CQI CONTINUOUS IMPROVEMENT         7,619           10-4521-5900         TITLE IX         2,165           10-4523-5900         INFORMATION TECH SERVICES         105,545           10-4530-5900         TECHNOLOGY COMPUTER LAB         47,233					
10-3010-5900         GOLDEN TRIANGLE         10,971           10-3050-5900         ECONOMIC DEVELOPMENT         3,108           10-3196-5900         SAU ON THE SQUARE         169           10-3461-5900         COMMUNITY EDUCATION         945           10-4000-5900         ACADEMIC SUPPORT         13,305           10-4010-5900         LIBRARY         109,710           10-4300-5900         FARM/DAIRY         49,191           10-4301-5900         MONROE FARM         12,771           10-4305-5900         SAU AQUATIC CENTER         7,664           10-4517-5900         ACADEMIC ACCREDITATION         1,524           10-4518-5900         INSTITUTIONAL EFFECTIVENESS         24,360           10-4519-5900         CQI CONTINUOUS IMPROVEMENT         7,619           10-4521-5900         TITLE IX         2,165           10-4523-5900         INFORMATION TECH SERVICES         105,545           10-4530-5900         TECHNOLOGY COMPUTER LAB         47,233					
10-3050-5900         ECONOMIC DEVELOPMENT         3,108           10-3196-5900         SAU ON THE SQUARE         169           10-3461-5900         COMMUNITY EDUCATION         945           10-4000-5900         ACADEMIC SUPPORT         13,305           10-4010-5900         LIBRARY         109,710           10-4300-5900         FARM/DAIRY         49,191           10-4301-5900         MONROE FARM         12,771           10-4305-5900         SAU AQUATIC CENTER         7,664           10-4517-5900         ACADEMIC ACCREDITATION         1,524           10-4518-5900         INSTITUTIONAL EFFECTIVENESS         24,360           10-4521-5900         TITLE IX         2,165           10-4523-5900         INFORMATION TECH SERVICES         105,545           10-4530-5900         TECHNOLOGY COMPUTER LAB         47,233					
10-3196-5900       SAU ON THE SQUARE       169         10-3461-5900       COMMUNITY EDUCATION       945         10-4000-5900       ACADEMIC SUPPORT       13,305         10-4010-5900       LIBRARY       109,710         10-4300-5900       FARM/DAIRY       49,191         10-4301-5900       FARM/DAIRY       49,191         10-4301-5900       MONROE FARM       12,771         10-4350-5900       SAU AQUATIC CENTER       7,664         10-4517-5900       ACADEMIC ACCREDITATION       1,524         10-4518-5900       INSTITUTIONAL EFFECTIVENESS       24,360         10-4519-5900       CQI CONTINUOUS IMPROVEMENT       7,619         10-4521-5900       TITLE IX       2,165         10-4523-5900       INFORMATION TECH SERVICES       105,545         10-4530-5900       TECHNOLOGY COMPUTER LAB       47,233					
10-3461-5900       COMMUNITY EDUCATION       945         10-4000-5900       ACADEMIC SUPPORT       13,305         10-4010-5900       LIBRARY       109,710         10-4300-5900       FARM/DAIRY       49,191         10-4301-5900       MONROE FARM       12,771         10-4350-5900       SAU AQUATIC CENTER       7,664         10-4517-5900       ACADEMIC ACCREDITATION       1,524         10-4518-5900       INSTITUTIONAL EFFECTIVENESS       24,360         10-4519-5900       CQI CONTINUOUS IMPROVEMENT       7,619         10-4521-5900       TITLE IX       2,165         10-4523-5900       INFORMATION TECH SERVICES       105,545         10-4530-5900       TECHNOLOGY COMPUTER LAB       47,233					
10-4010-5900         LIBRARY         109,710           10-4300-5900         FARM/DAIRY         49,191           10-4301-5900         MONROE FARM         12,771           10-4350-5900         SAU AQUATIC CENTER         7,664           10-4517-5900         ACADEMIC ACCREDITATION         1,524           10-4518-5900         INSTITUTIONAL EFFECTIVENESS         24,360           10-4519-5900         CQI CONTINUOUS IMPROVEMENT         7,619           10-4521-5900         TITLE IX         2,165           10-4523-5900         INFORMATION TECH SERVICES         105,545           10-4530-5900         TECHNOLOGY COMPUTER LAB         47,233	10-3461-5900	COMMUNITY EDUCATION			
10-4010-5900         LIBRARY         109,710           10-4300-5900         FARM/DAIRY         49,191           10-4301-5900         MONROE FARM         12,771           10-4350-5900         SAU AQUATIC CENTER         7,664           10-4517-5900         ACADEMIC ACCREDITATION         1,524           10-4518-5900         INSTITUTIONAL EFFECTIVENESS         24,360           10-4519-5900         CQI CONTINUOUS IMPROVEMENT         7,619           10-4521-5900         TITLE IX         2,165           10-4523-5900         INFORMATION TECH SERVICES         105,545           10-4530-5900         TECHNOLOGY COMPUTER LAB         47,233		ACADEMIC SUPPORT			13,305
10-4301-5900         MONROE FARM         12,771           10-4350-5900         SAU AQUATIC CENTER         7,664           10-4517-5900         ACADEMIC ACCREDITATION         1,524           10-4518-5900         INSTITUTIONAL EFFECTIVENESS         24,360           10-4519-5900         CQI CONTINUOUS IMPROVEMENT         7,619           10-4521-5900         TITLE IX         2,165           10-4523-5900         INFORMATION TECH SERVICES         105,545           10-4530-5900         TECHNOLOGY COMPUTER LAB         47,233	10-4010-5900	LIBRARY			109,710
10-4350-5900         SAU AQUATIC CENTER         7,664           10-4517-5900         ACADEMIC ACCREDITATION         1,524           10-4518-5900         INSTITUTIONAL EFFECTIVENESS         24,360           10-4519-5900         CQI CONTINUOUS IMPROVEMENT         7,619           10-4521-5900         TITLE IX         2,165           10-4523-5900         INFORMATION TECH SERVICES         105,545           10-4530-5900         TECHNOLOGY COMPUTER LAB         47,233	10-4300-5900	FARM/DAIRY			49,191
10-4517-5900         ACADEMIC ACCREDITATION         1,524           10-4518-5900         INSTITUTIONAL EFFECTIVENESS         24,360           10-4519-5900         CQI CONTINUOUS IMPROVEMENT         7,619           10-4521-5900         TITLE IX         2,165           10-4523-5900         INFORMATION TECH SERVICES         105,545           10-4530-5900         TECHNOLOGY COMPUTER LAB         47,233	10-4301-5900	MONROE FARM			12,771
10-4518-5900         INSTITUTIONAL EFFECTIVENESS         24,360           10-4519-5900         CQI CONTINUOUS IMPROVEMENT         7,619           10-4521-5900         TITLE IX         2,165           10-4523-5900         INFORMATION TECH SERVICES         105,545           10-4530-5900         TECHNOLOGY COMPUTER LAB         47,233	10-4350-5900	SAU AQUATIC CENTER			7,664
10-4519-5900         CQI CONTINUOUS IMPROVEMENT         7,619           10-4521-5900         TITLE IX         2,165           10-4523-5900         INFORMATION TECH SERVICES         105,545           10-4530-5900         TECHNOLOGY COMPUTER LAB         47,233					
10-4521-5900         TITLE IX         2,165           10-4523-5900         INFORMATION TECH SERVICES         105,545           10-4530-5900         TECHNOLOGY COMPUTER LAB         47,233					
10-4523-5900         INFORMATION TECH SERVICES         105,545           10-4530-5900         TECHNOLOGY COMPUTER LAB         47,233					
10-4530-5900         TECHNOLOGY COMPUTER LAB         47,233					
•					
10-4570-5900 ADVISING CENTER 57,846					
	10-4570-5900	ADVISING CENTER			57,846

## SOUTHERN ARKANSAS UNIVERSITY E & G AND AUXILIARY EXPENSE REPORT FRINGE BENEFITS FOR THE YEAR ENDED JUNE 30, 2020

Account #	Department	Account Title	Amount
10-4572-5900	ACADEMIC ADVISORS		33,074
10-4575-5900	DISTANCE LEARNING		11,915
10-5100-5900	OFFICE OF STUDENT LIFE		32,294
10-5110-5900	STUDENT ACTIVITIES		49,358
10-5116-5900	RESIDENTIAL LEARNING COMMUN.		1,920
10-5125-5900	MULTICULTURAL SERVICES		18,219
10-5130-5900	ACTIVITIES SET UP		34
10-5220-5900	CHEERLEADERS		1,489
10-5221-5900	SPIRIT SQUAD		1,829
10-5225-5900	MULERIDER ACTIVITY CENTER		20,734
10-5300-5900	DEPARTMENT OF CAREER SERVICES		17,126
10-5310-5900	TESTING/DISABILITY SERVICES		30,974
10-5311-5900	COUNSELING SERVICES		56,719
10-5318-5900	EARLY INTERVENTION SERVICES		22,115
10-5400-5900	FINANCIAL AID		104,023
10-5425-5900	BUSINESS OFFICE		54,989
10-5450-5900	STUDENT AID COMPLIANCE		1,829
10-5500-5900	ENROLLMENT SERVICES		148,231
10-5504-5900	UNIVERSITY OUTREACH-TEXARKANA		12,387
10-5505-5900	OFFICE OF INTERNATIONAL STU		41,115
10-5550-5900	STUDENT SUCCESS		24,288
10-5560-5900	FRESHMEN ORIENTATION (BAM)		405
10-5600-5900	REGISTRAR		66,986
10-6001-5900	AGENCY TRANSFERS		6,857
10-6110-5900	PRESIDENT		85,393
10-6116-5900	EXTERNAL RELATIONS		23,313
10-6120-5900	VP ACADEMIC AFFAIRS		65,880
10-6130-5900	VP ADMIN/LEGAL COUNSEL		41,739
10-6135-5900	VP FINANCE		50,378
10-6140-5900	VP STUDENT AFFAIRS		78,272
10-6160-5900	INSTITUTIONAL RESEARCH		20,205
10-6200-5900	OFFICE OF ACCOUNTING		47,531
10-6300-5900	HUMAN RESOURCES		27,792
10-6305-5900	OFFICE OF PURCHASING/PAYROLL		60,332
10-6312-5900	TELEPHONE - ENROLLMENT		6,360
10-6320-5900	MOTOR POOL		11,760
10-6330-5900	UNIVERSITY POLICE		124,759
10-6331-5900	POLICE - PUBLIC SAFETY FEE		10,569
10-6400-5900	ADMINISTRATIVE TECHNOLOGY		28,498
10-6410-5900	ALUMNI		42,348
10-6420-5900	SAU FOUNDATION		44,428
10-6421-5900	DEVELOPMENT		96,622
10-6439-5900	COMMUNICATIONS (WEB)		28,038
10-6440-5900	COMMUNICATIONS CENTER		95,354
10-6442-5900	COPY CENTER		818
10-6450-5900	COMMENCEMENT		85
10-7100-5900	PLANT ADMINISTRATION		114,680
10-7200-5900	BUILDING MAINT.		16,723
10-7210-5900	CARPENTRY SHOP		50,542
10-7215-5900	ELECTRICAL SHOP		21,161
10-7225-5900	PAINT SHOP		22,739

## SOUTHERN ARKANSAS UNIVERSITY E & G AND AUXILIARY EXPENSE REPORT FRINGE BENEFITS FOR THE YEAR ENDED JUNE 30, 2020

Account #	Department	Account Title	Amount
10-7230-5900	PLUMBING SHOP		17,105
10-7300-5900	CUSTODIAL		15,826
10-7500-5900	GROUNDS MAINT.		 72,647
TOTAL FOR ED	DUCATIONAL & GENERAL		 6,278,236
20-1010-5900	ATHLETIC ADMINISTRATION	ALLOCATED FRINGES	109,340
20-1011-5900	SPORTS INFORMATION		21,942
20-1012-5900	FOOTBALL		52,090
20-1013-5900	MEN'S BASKETBALL		16,632
20-1014-5900	BASEBALL		24,060
20-1016-5900	WOMEN'S BASKETBALL		16,152
20-1017-5900	VOLLEYBALL		7,619
20-1018-5900	MEN'S TENNIS		7,619
20-1019-5900	MEN'S GOLF		3,045
20-1020-5900	ATHLETIC TRAINER		10,895
20-1022-5900	RODEO		5,042
20-1023-5900	MEN'S CROSS COUNTRY/TRACK		11,205
20-1027-5900	SOFTBALL		23,267
20-1029-5900	WOMEN'S CROSS COUNTRY/TRACK		20,348
20-1032-5900	WOMEN'S GOLF		3,045
20-1035-5900	WOMEN'S TENNIS		7,619
20-1036-5900	JV SOFTBALL		9,143
20-2000-5900	STUDENT HOUSING		111,486
20-5021-5900	REYNOLDS CENTER		15,117
20-5030-5900	STORY ARENA		11,048
20-7011-5900	POST OFFICE		14,046
20-8011-5900	HEALTH SERVICES		59,243
20-9011-5900	BRAY		610
20-9012-5900	MULERIDER		101
20-9082-5900	BAND CAMP		2,201
20-9405-5900	TRAP SHOOTING		6,095
58-2023-5900	COLUMBIA RESIDENCE HALL		1,829
58-2025-5900	MAGNOLIA RESIDENCE HALL		1,829
58-2027-5900	ARKANSAS HALL		 1,829
			 574,497
TOTAL FOR AL	LOCATED FRINGES		\$ 6,852,733
10-0000-5920	CURRENT E & G	FAC/STAFF TUITION WAIVER	\$ 660,000
TOTAL FOR ST	AFF BENEFITS		\$ 7,512,733

Account #	Department	Account Title		Amount
10-1110-6000	RANKIN COLLEGE OF BUSINESS	SUPPLIES & SERVICES	\$	6,984
10-1113-6000	ACCOUNTING/ECON/FINANCE		·	4,396
10-1114-6000	MANAGEMENT/MARKETING/MIS			7,200
10-1210-6000	COLLEGE OF EDUCATION			4,886
10-1211-6000	TEACHER EDUCATION			6,984
10-1212-6000	ADMISS, FIELD EXP, & LICENSURE			23,012
10-1214-6000	COUNSELING & PROF STUDIES			3,127
10-1221-6000	HKR			10,593
10-1223-6000	ATHLETIC TRAINING			1,659
10-1310-6000	COLLEGE OF LIBERAL & PERF ARTS			2,619
10-1311-6000	ART			8,197
10-1313-6000	ENCORE			2,488
10-1314-6000	PERFORMING ARTS & MASS COMM			15,232
10-1316-6000	THEATRE PRODUCTION			30,758
10-1318-6000	BAND			26,500
10-1319-6000	CHOIR			2,794
10-1321-6000	LANGUAGES			9,668
10-1322-6000	YOUTH WRITING FEST.			2,385
10-1323-6000	WRITING CENTER			633
10-1324-6000	TRANSITIONAL STUDIES			2,706
10-1325-6000	ESL-ENGLISH AS A 2ND LANGUAGE			3,600
10-1331-6000	HISTORY			5,729
10-1332-6000	BEHAVIORAL/SOCIAL SCIENCES			7,923
10-1333-6000	PUBLIC ADMINISTRATION			995
10-1336-6000	ANTHROPOLOGY			369
10-1337-6000	ARCHEOLOGY/ANTHROPOLOGY			10,215
10-1410-6000	COLLEGE OF SCI & ENGINEERING			4,068
10-1411-6000	AGRICULTURE			6,592
10-1412-6000	BIOLOGY			18,252
10-1413-6000	NURSING			20,952
10-1414-6000	VO AGRI			2,322
10-1415-6000	AG JUDGING			2,488
10-1420-6000	ENGINEERING & PHYSICS			19,800
10-1421-6000	BIOCHEMISTRY & CHEMISTRY			11,620
10-1422-6000	NATURAL RESOURCE RESEARCH CTR			10,476
10-1432-6000	MATH & COMPUTER SCIENCE			21,600
10-1433-6000	FRESH. RETENTION COURSES			3,874
10-1450-6000	HONORS COLLEGE			5,104
10-1453-6000	FACULTY RECRUITING			28,916
10-1454-6000	INTERNATIONAL PROCESS. SERVICE			30,000
10-1461-6000	CONTINUING EDUCATION			1,282
10-1463-6000	CENTER FOR ECONOMIC EDUCATION			332
10-1510-6000	SCHOOL OF GRADUATE STUDIES			8,787
10-1520-6000	UNIVERSITY STUDIES			1,800
10-2005-6000	GRANTS ADMIN.			1,571
10-2006-6000	C/S GRANTS			22,857
10-2220-6000	BUS INTELLECTUAL CONTR/RES			678
10-2600-6000	CLASSROOM TECHNOLOGY			6,790
10-2800-6000	FACULTY RESEARCH			96,139
10-2900-6000	TEACHING TECH. RESEARCH			7,760
10-2975-6000	STUDENT RESEARCH			10,000
10-3020-6000	MBITC			900
10-3022-6000	MAKING MAGNOLIA BLOSSOM			2,700
10-3150-6000	MAGNOLIA CHRB-HUD			873
10-3195-6000	COMMUNITY ENRICHMENT			14,215

Account #	Department	Account Title	Amount
10-3196-6000	SAU ON THE SQUARE		15,000
10-3421-6000	SCIENCE FAIR		995
10-3461-6000	COMMUNITY EDUCATION		13,914
10-3500-6000	COMMUNITY SERVICE INCUBATOR		349
10-4010-6000	LIBRARY		16,861
10-4014-6000	REMEDIATION TESTING		2,500
10-4015-6000	LIVE TEXT SUBSCRIPTIONS		192,100
10-4110-6000	MULTIMEDIA TECHNOLOGY		2,679
10-4195-6000	FACULTY ENRICHMENT		3,686
10-4197-6000	FACULTY SENATE		461
10-4300-6000	FARM/DAIRY		124,000
10-4301-6000	MONROE FARM		139,720
10-4350-6000	SAU AQUATIC CENTER		2,587
10-4432-6000	MATH LAB		262
10-4510-6000	FACULTY DEVELOPMENT		12,000
10-4512-6000	HONOR PROFESSOR AWARDS		3,880
10-4515-6000	FACULTY EVALUATIONS		6,000
10-4516-6000	FAC EVAL/ADMIN		461
10-4517-6000			63,000
10-4518-6000	INSTITUTIONAL EFFECTIVENESS		1,800
10-4519-6000			8,500
10-4521-6000			4,050
10-4523-6000			53,629
10-4530-6000	TECHNOLOGY COMPUTER LAB ADVISING CENTER		51,685
10-4570-6000 10-4572-6000	ACADEMIC ADVISORS		8,820 2,700
10-4575-6000	DISTANCE LEARNING		108,441
10-4580-6000	BLACKBOARD		83,271
10-4380-6000	OFFICE OF STUDENT LIFE		24,261
10-5110-6000	STUDENT ACTIVITIES		10,741
10-5115-6000	STUDENT ORIENTATION		6,274
10-5116-6000	RESIDENTIAL LEARNING COMMUN.		2,123
10-5120-6000	PROJECT PAL		933
10-5125-6000	MULTICULTURAL SERVICES		17,199
10-5190-6000	PRESIDENT'S AMBASSADORS		19,926
10-5195-6000	STUDENT ENRICHMENT		1,410
10-5200-6000	INTRAMURALS		2,488
10-5210-6000	STUDENT/FACULTY EXCHANGE		6,944
10-5220-6000	CHEERLEADERS		8,250
10-5221-6000	SPIRIT SQUAD		4,300
10-5225-6000	MULERIDER ACTIVITY CENTER		18,000
10-5300-6000	DEPARTMENT OF CAREER SERVICES		2,182
10-5310-6000	TESTING/DISABILITY SERVICES		8,100
10-5311-6000	COUNSELING SERVICES		4,500
10-5312-6000	ADA		778
10-5315-6000	ADAPT		1,848
10-5318-6000	EARLY INTERVENTION SERVICES		1,309
10-5320-6000	ASSESSMENT FEE (VPAA)		25,200
10-5400-6000			13,638
10-5425-6000	BUSINESS OFFICE		15,000
10-5500-6000	ENROLLMENT SERVICES		77,186
10-5504-6000			27,000
10-5505-6000	OFFICE OF INTERNATIONAL STU		7,081
10-5510-6000 10-5515-6000	CATALOGS & SCHEDULES		9,778 46 562
10-0010-0000	PUBLICATIONS		46,562

10-5516-6000         MARKETING           10-5550-6000         STUDENT SUCCESS           10-5560-6000         FRESHMEN ORIENTATION (BAM)           10-5600-6000         REGISTRAR           10-5601-6000         REGISTRAR-VETERAN'S ADMIN	255,000 74,300 27,000 11,340 384 13,250 8,940 1,000
10-5550-6000STUDENT SUCCESS10-5560-6000FRESHMEN ORIENTATION (BAM)10-5600-6000REGISTRAR	74,300 27,000 11,340 384 13,250 8,940 1,000
10-5560-6000 FRESHMEN ORIENTATION (BAM) 10-5600-6000 REGISTRAR	27,000 11,340 384 13,250 8,940 1,000
10-5600-6000 REGISTRAR	11,340 384 13,250 8,940 1,000
	384 13,250 8,940 1,000
	13,250 8,940 1,000
10-5610-6000 STUDENT DATA IMAGING	8,940 1,000
10-5611-6000 STUDENT MESSAGING SERVICE	1,000
10-6100-6000 BOARD OF TRUSTEES	
10-6110-6000 PRESIDENT	20,000
10-6111-6000 PRESIDENT CONTINGENCY	5,000
10-6116-6000 EXTERNAL RELATIONS	26,000
10-6120-6000 VP ACADEMIC AFFAIRS	12,500
10-6121-6000 VPAA-CONTINGENCY	5,000
10-6130-6000 VP ADMIN/LEGAL COUNSEL	5,000
10-6131-6000 VP ADMIN (CONTINGENCY)	5,000
10-6135-6000 VP FINANCE	5,000
10-6136-6000 VP FINANCE (CONTINGENCY)	5,000
10-6137-6000 UNIVERSITY RESERVES	71,868
10-6140-6000 VP STUDENT AFFAIRS	20,000
10-6141-6000 VP STUD AFFAIRS (CONTINGENCY)	15,000
10-6160-6000 INSTITUTIONAL RESEARCH	3,360
10-6175-6000 INSTITUTIONAL MEMBERSHIP	78,510
10-6180-6000 OVERSTREET	2,250
10-6190-6000 LEGAL/COLLECTIONS	40,000
10-6195-6000 OFFICIAL FUNCTIONS	25,000
10-6198-6000 STAFF SENATE	360
10-6205-6000 BAD DEBTS	225,000
10-6230-6000 VISA/MASTERCARD	200,000
10-6300-6000 HUMAN RESOURCES	5,990
10-6305-6000 OFFICE OF PURCHASING/PAYROLL	16,000
10-6310-6000 TELEPHONE	2,700
10-6312-6000 TELEPHONE - ENROLLMENT	2,869
10-6320-6000 MOTOR POOL	19,000
10-6321-6000 MOTOR POOL-COST ALLOCATION	(40,000)
10-6330-6000 UNIVERSITY POLICE	26,210
10-6345-6000 STAFF RECRUITMENT	15,000
10-6350-6000 STAFF DEVELOPMENT	24,608
10-6400-6000 ADMINISTRATIVE TECHNOLOGY	9,629
10-6410-6000 ALUMNI	30,000
10-6411-6000 ALUMNI/DEVELOPMENT PUBLICATION	66,190
10-6421-6000 DEVELOPMENT	52,000
10-6430-6000 MEDIA RELATIONS	11,422
10-6439-6000 COMMUNICATIONS (WEB)	4,050
10-6440-6000 COMMUNICATIONS CENTER	1,800
10-6442-6000 COPY CENTER	74,500
10-6443-6000 COPY CENTER-COST ALLOCATION	(300,000)
10-6444-6000 UNIVERSITY STORE	8,550
10-6445-6000 PHOTO/VIDEO	2,078
10-6446-6000 SATELLITE COPIERS	28,800
10-6450-6000 COMMENCEMENT	90,000
10-7100-6000 PLANT ADMINISTRATION	14,550
10-7102-6000 ALLOCATED TO ATHLETICS	(147,500)
10-7105-6000 PROPERTY INSURANCE AND TAXES	6,600
10-7200-6000 BUILDING MAINT.	132,616
10-7202-6000 BUILDING MAINT-PRESIDENT/EVENT	1,000

Account #	Department	Account Title	Amount
10-7205-6000	CAP IMPROVE/RESERVES		50,000
10-7210-6000	CARPENTRY SHOP		29,566
10-7215-6000	ELECTRICAL SHOP		39,955
10-7220-6000	HVAC SHOP		41,734
10-7225-6000	PAINT SHOP		14,853
10-7230-6000	PLUMBING SHOP		21,910
10-7300-6000	CUSTODIAL		18,269
10-7400-6000	UTILITIES		21,437
10-7500-6000	GROUNDS MAINT.		19,594
10-7503-6000	PEST CONTROL		20,665
10-7504-6000	LANDSCAPING		6,000
10-7505-6000	SAFETY/SPECIAL PROJECTS		70,000
TOTAL FOR ED	DUCATIONAL & GENERAL		3,524,469
20-1010-6000	ATHLETIC ADMINISTRATION	SUPPLIES & SERVICES	12,215
20-1011-6000	SPORTS INFORMATION		4,725
20-1012-6000	FOOTBALL		78,325
20-1013-6000	MEN'S BASKETBALL		11,050
20-1014-6000	BASEBALL		29,500
20-1016-6000	WOMEN'S BASKETBALL		11,050
20-1017-6000	VOLLEYBALL		12,525
20-1018-6000	MEN'S TENNIS		10,000
20-1019-6000	MEN'S GOLF		7,900
20-1020-6000			21,350
20-1021-6000	ATHLETIC TRAINER-MEDICAL		21,350
20-1022-6000			12,125
20-1023-6000 20-1025-6000	MEN'S CROSS COUNTRY/TRACK CONCESSIONS		18,925 25,000
20-1025-6000	SOFTBALL		23,000 24,925
20-1027-6000	WOMEN'S CROSS COUNTRY/TRACK		24,925
20-1029-0000	ATHLETIC RECRUITING		2,910
20-1030-0000	WOMEN'S GOLF		8,200
20-1035-6000	WOMEN'S TENNIS		10,000
20-1036-6000	JV SOFTBALL		3,000
20-1050-6000	ATHLETIC ALLOCATION		147,500
20-2000-6000	STUDENT HOUSING		9,842
20-2001-6000	UNIVERSITY COURT		4,365
20-2002-6000	MULERIDER POINTE APARTMENTS		1,000
20-2009-6000	UNIVERSITY HALL		9,000
20-2010-6000	HONORS HALL-NORTH		1,610
20-2011-6000	GREENE HALL		2,144
20-2012-6000	TALBOT HALL		2,144
20-2013-6000	TALLEY HALL		2,144
20-2014-6000	HONORS HALL-SOUTH		1,730
20-2015-6000	BUSSEY HALL		2,144
20-2016-6000	HARROD HALL		2,144
20-2018-6000	RESIDENCE HALL-D. ALLEN		260,270
20-2019-6000	FINCHER HALL		2,144
20-2027-6000	EICHENBERGER HALL		2,250
20-2028-6000	BURNS HARSH HALL		2,250
20-2030-6000	UNIVERSITY VILLAGE		18,000
20-2034-6000	RH CABLE TV		163,000
20-3011-6000	FACULTY HOUSING		3,483
20-4011-6000	CAFETERIA		35,000

Account #	Department	Account Title	Amount
20-4012-6000 20-5021-6000 20-5030-6000 20-5114-6000 20-5115-6000 20-7011-6000 20-9011-6000 20-9012-6000 20-9013-6000 20-9014-6000 58-2023-6000 58-2025-6000	FOOD SERVICE-CONTRACT REYNOLDS CENTER STORY ARENA INTERNATIONAL STUDENTS CENTER BRUCE CENTER ACTIVITY CENTER MULERIDER SPORTS CLUB POST OFFICE HEALTH SERVICES BRAY MULERIDER STUDENT ACTIVITIES ACTIVITY ENRICHMENT FEE COLUMBIA RESIDENCE HALL MAGNOLIA RESIDENCE HALL ARKANSAS HALL		4,109,664 8,293 9,000 8,965 4,238 2,074 122,222 17,500 8,442 20,515 50,000 55,268 2,250 2,250 2,250 2,250 5,445,095
TOTAL FOR SU	JPPLIES & SERVICES		\$ 8,969,564
10-4300-6001	FARM/DAIRY	TRANSFERS TO AGENCIES	\$ 25,000
20-9013-6001	STUDENT ACTIVITIES		290,000
20-9014-6001	ACTIVITY ENRICHMENT FEE		57,732
TOTAL TRANS	FERS TO AGENCIES		\$ 372,732
10-9995-6004	DEBT SERVICE	ACCOUNTING/PROF FEES	\$ 35,000
10-3196-6005 10-6330-6005 10-6421-6005 10-7500-6005	SAU ON THE SQUARE UNIVERSITY POLICE DEVELOPMENT GROUNDS MAINT.	OTHER SUPPLIES	60,000 15,000 35,000 6,200
20-2000-6005 20-5030-6005	STUDENT HOUSING STORY ARENA		<u>116,200</u> 125,000 <u>8,100</u> 133,100
TOTAL FOR OT	THER SUPPLIES		\$ 249,300

Account #	Department	Account Title	Amount
10-6410-6008 10-7202-6008	ALUMNI BUILDING MAINT-PRESIDENT/EVENT	BLDG/GROUNDS EXPENSES	9,000 5,000
			14,000
20-2030-6008	UNIVERSITY VILLAGE		44,550
TOTAL BUILDI	NG/GROUNDS EXPENSES		\$ 58,550
10-5310-6009	TESTING/DISABILITY SERVICES	GENERAL TESTING FEES	\$ 1,500
10-1110-6011 10-1210-6011 10-1310-6011 10-1410-6011 10-1510-6011	RANKIN COLLEGE OF BUSINESS COLLEGE OF EDUCATION COLLEGE OF LIBERAL & PERF ARTS COLLEGE OF SCI & ENGINEERING SCHOOL OF GRADUATE STUDIES	CONTINGENCY	1,500 1,500 1,500 1,500 1,500
TOTAL FOR CO	DNTINGENCY		\$ 7,500
20-1012-6014 20-1013-6014 20-1014-6014 20-1016-6014 20-1017-6014 20-1027-6014 20-1036-6014	FOOTBALL MEN'S BASKETBALL BASEBALL WOMEN'S BASKETBALL VOLLEYBALL SOFTBALL JV SOFTBALL	OFFICIALS	8,640 9,340 10,300 10,660 6,350 4,720 2,500
TOTAL FOR OF	FICIALS		\$ 52,510
20-2000-6015	STUDENT HOUSING	CONTRIBUTIONS	\$ 75,000
TOTAL FOR SU	JPPLIES & SERVICES		\$ 9,821,656

### SOUTHERN ARKANSAS UNIVERSITY E & G AND AUXILIARY EXPENSE REPORT MAINTENANCE / SERVICE CONTRACTS FOR THE YEAR ENDED JUNE 30, 2020

Account #	Department	Account Title	Amount
10-3020-6060 10-4523-6060 10-4530-6060 10-5505-6060 10-5610-6060	MBITC INFORMATION TECH SERVICES TECHNOLOGY COMPUTER LAB OFFICE OF INTERNATIONAL STU STUDENT DATA IMAGING	MNTCE/SERVICE CONTRACTS MNTCE/SERVICE CONTRACTS MNTCE/SERVICE CONTRACTS MNTCE/SERVICE CONTRACTS MNTCE/SERVICE CONTRACTS	\$ 18,000 326,434 236,001 20,400 23,216
10-6310-6060 10-6400-6060 10-7110-6060 10-7201-6060 10-7220-6060 10-7300-6060	TELEPHONE ADMINISTRATIVE TECHNOLOGY ENERGY MANAGEMENT BLDG MNTCE-SERVICE CONTRACTS HVAC SHOP CUSTODIAL	MNTCE/SERVICE CONTRACTS MNTCE/SERVICE CONTRACTS MNTCE/SERVICE CONTRACTS MNTCE/SERVICE CONTRACTS MNTCE/SERVICE CONTRACTS MNTCE/SERVICE CONTRACTS	 35,275 150,966 235,000 166,000 400,000 1,644,000
TOTAL FOR E	DUCATIONAL & GENERAL		 3,255,292
20-7011-6060	POST OFFICE		 5,550
TOTAL FOR AU	JXILIARY		 5,550
TOTAL FOR M	AINTENANCE AND SERVICE CONTRACTS		\$ 3,260,842

#### SOUTHERN ARKANSAS UNIVERSITY E &G AND AUXILIARY EXPENSE REPORT TRAVEL FOR THE YEAR ENDED JUNE 30, 2020

Account #	Department	Account Title	ļ	Amount
10-1110-6180	RANKIN COLLEGE OF BUSINESS	TRAVEL	\$	1,484
10-1113-6180	ACCOUNTING/ECON/FINANCE			3,152
10-1114-6180	MANAGEMENT/MARKETING/MIS			5,850
10-1210-6180	COLLEGE OF EDUCATION			2,831
10-1211-6180	TEACHER EDUCATION			12,000
10-1212-6180	ADMISS, FIELD EXP, & LICENSURE			10,000
10-1214-6180	COUNSELING & PROF STUDIES			7,147
10-1221-6180	HKR			8,000
10-1223-6180	ATHLETIC TRAINING			2,533
10-1310-6180	COLLEGE OF LIBERAL & PERF ARTS			6,220
10-1311-6180	ART			3,000
10-1313-6180	ENCORE			3,220
10-1314-6180	PERFORMING ARTS & MASS COMM			6,414
10-1316-6180	THEATRE PRODUCTION			14,000
10-1318-6180	BAND			22,166
10-1319-6180	CHOIR			2,000
10-1321-6180				5,894
10-1323-6180	WRITING CENTER			1,746
10-1324-6180	TRANSITIONAL STUDIES			1,541
10-1325-6180	ESL-ENGLISH AS A 2ND LANGUAGE HISTORY			5,820
10-1331-6180 10-1332-6180	BEHAVIORAL/SOCIAL SCIENCES			2,060 3,100
10-1332-6180	PUBLIC ADMINISTRATION			2,423
10-1410-6180	COLLEGE OF SCI & ENGINEERING			2,423
10-1411-6180	AGRICULTURE			2,073
10-1412-6180	BIOLOGY			4,275
10-1413-6180	NURSING			6,535
10-1414-6180	VO AGRI			3,649
10-1420-6180	ENGINEERING & PHYSICS			4,532
10-1421-6180	BIOCHEMISTRY & CHEMISTRY			2,691
10-1422-6180	NATURAL RESOURCE RESEARCH CTR			873
10-1432-6180	MATH & COMPUTER SCIENCE			2,000
10-1450-6180	HONORS COLLEGE			13,731
10-1453-6180	FACULTY RECRUITING			25,000
10-1461-6180	CONTINUING EDUCATION			2,400
10-1463-6180	CENTER FOR ECONOMIC EDUCATION			1,244
10-1485-6180	CONCURRENT			2,500
10-1510-6180	SCHOOL OF GRADUATE STUDIES			6,000
10-2005-6180	GRANTS ADMIN.			4,835
10-2310-6180	C/S UPWARD BOUND			796
10-2360-6180	C/S SMALL BUSINESS DEV-FY19			2,250
10-2361-6180	C/S SMALL BUSINESS DEV-FY20			2,250
10-2975-6180	STUDENT RESEARCH			5,000
10-2980-6180	SPECIAL STUDENT TRAVEL			5,985
10-3195-6180	COMMUNITY ENRICHMENT			332
10-3461-6180	COMMUNITY EDUCATION			1,845
10-4010-6180				1,161
10-4300-6180				4,850
10-4510-6180 10-4517-6180	FACULTY DEVELOPMENT ACADEMIC ACCREDITATION			7,238
10-4517-6180	INSTITUTIONAL EFFECTIVENESS			9,500 1,000
10-4518-6180	CQI CONTINUOUS IMPROVEMENT			1,000 7,500
10-4519-6180	TITLE IX			7,500 3,500
10-4523-6180	INFORMATION TECH SERVICES			3,300 9,700
10-4570-6180	ADVISING CENTER			9,700 777
				~ ~ ~ ~

#### SOUTHERN ARKANSAS UNIVERSITY E &G AND AUXILIARY EXPENSE REPORT TRAVEL FOR THE YEAR ENDED JUNE 30, 2020

Account #	Department	Account Title	Amount
10-4572-6180	ACADEMIC ADVISORS		1,000
10-4575-6180	DISTANCE LEARNING		6,000
10-5100-6180	OFFICE OF STUDENT LIFE		2,074
10-5110-6180	STUDENT ACTIVITIES		1,617
10-5115-6180	STUDENT ORIENTATION		389
10-5116-6180	RESIDENTIAL LEARNING COMMUN.		25,000
10-5125-6180	MULTICULTURAL SERVICES		4,500
10-5190-6180	PRESIDENT'S AMBASSADORS		959
10-5200-6180	INTRAMURALS		291
10-5210-6180	STUDENT/FACULTY EXCHANGE		21,569
10-5220-6180	CHEERLEADERS		15,000
10-5221-6180	SPIRIT SQUAD		3,000
10-5225-6180	MULERIDER ACTIVITY CENTER		2,500
10-5300-6180	DEPARTMENT OF CAREER SERVICES		970
10-5310-6180	TESTING/DISABILITY SERVICES		1,400
10-5311-6180	COUNSELING SERVICES		2,000
10-5315-6180	ADAPT		590
10-5318-6180	EARLY INTERVENTION SERVICES		1,455
10-5400-6180	FINANCIAL AID		2,903
10-5425-6180	BUSINESS OFFICE		2,500
10-5500-6180	ENROLLMENT SERVICES		51,703
10-5505-6180	OFFICE OF INTERNATIONAL STU		9,215
10-5507-6180	INTL STUDENT RECRUITING		5,000
10-5550-6180	STUDENT SUCCESS		7,032
10-5600-6180	REGISTRAR		2,000
10-5601-6180	REGISTRAR-VETERAN'S ADMIN		243
10-6100-6180	BOARD OF TRUSTEES		1,000
10-6110-6180	PRESIDENT		9,400
10-6114-6180	PRESIDENT EMERITUS		3,000
10-6116-6180	EXTERNAL RELATIONS		1,800
10-6120-6180	VP ACADEMIC AFFAIRS		8,365
10-6130-6180	VP ADMIN/LEGAL COUNSEL		3,733
10-6135-6180	VP FINANCE		4,000
10-6140-6180	VP STUDENT AFFAIRS		4,862
10-6160-6180	INSTITUTIONAL RESEARCH		4,000
10-6200-6180	OFFICE OF ACCOUNTING		5,500
10-6300-6180	HUMAN RESOURCES		2,000
10-6305-6180	OFFICE OF PURCHASING/PAYROLL		3,000
10-6330-6180	UNIVERSITY POLICE		7,954
10-6345-6180	STAFF RECRUITMENT		3,317
10-6410-6180	ALUMNI		5,820
10-6420-6180	SAU FOUNDATION		2,000
10-6421-6180	DEVELOPMENT		22,000
10-6439-6180	COMMUNICATIONS (WEB)		3,956
10-6440-6180	COMMUNICATIONS CENTER		2,953
10-6445-6180	PHOTO/VIDEO		1,000
10-7100-6180	PLANT ADMINISTRATION		3,090
10-7200-6180	BUILDING MAINT.		370
TOTAL FOR E	DUCATIONAL & GENERAL		556,262
20-1010-6180	ATHLETIC ADMINISTRATION	TRAVEL	9,000
20-1011-6180	SPORTS INFORMATION		4,000
20-1012-6180	FOOTBALL		70,000
20-1013-6180	MEN'S BASKETBALL		55,000

#### SOUTHERN ARKANSAS UNIVERSITY E &G AND AUXILIARY EXPENSE REPORT TRAVEL FOR THE YEAR ENDED JUNE 30, 2020

Account #	Department	Account Title	Amount
20-1014-6180	BASEBALL		75,000
20-1016-6180	WOMEN'S BASKETBALL		55,000
20-1017-6180	VOLLEYBALL		25,000
20-1018-6180	MEN'S TENNIS		10,000
20-1019-6180	MEN'S GOLF		23,700
20-1020-6180	ATHLETIC TRAINER		8,000
20-1022-6180	RODEO		52,750
20-1023-6180	MEN'S CROSS COUNTRY/TRACK		29,000
20-1027-6180	SOFTBALL		90,000
20-1029-6180	WOMEN'S CROSS COUNTRY/TRACK		37,000
20-1030-6180	ATHLETIC RECRUITING		2,700
20-1032-6180	WOMEN'S GOLF		23,700
20-1034-6180	POST SEASON PLAY		65,000
20-1035-6180	WOMEN'S TENNIS		10,000
20-1036-6180	JV SOFTBALL		3,400
20-2000-6180	STUDENT HOUSING		11,879
20-5021-6180	REYNOLDS CENTER		2,329
20-7011-6180	POST OFFICE		500
20-8011-6180	HEALTH SERVICES		 2,331
TOTAL FOR AU	JXILIARY		 665,289
TOTAL FOR TR	RAVEL		\$ 1,221,551

Account #	Department	Account Title	Amount
10-7402-6450	ALLOCATED UTILITIES	ALLOCATED UTILITIES	\$ (949,561)
10-3020-6451 10-3196-6451 10-7400-6451	MBITC SAU ON THE SQUARE UTILITIES	ELECTRIC	22,900 5,000 1,348,000
			1,375,900
10-3196-6452 10-7400-6452	SAU ON THE SQUARE UTILITIES	GAS	1,000 448,853
			449,853
10-3020-6453 10-3196-6453 10-7400-6453	MBITC SAU ON THE SQUARE UTILITIES	WATER	1,127 1,250 210,000
			212,377
10-7400-6454	UTILITIES	SOLID WASTE	60,000
10-7400-6455	UTILITIES	WASTEWATER	225,000
10-3020-6457 10-3196-6457	MBITC SAU ON THE SQUARE	TELEPHONE	3,500 1,250
			4,750
TOTAL FOR CURRE	NT E & G		1,378,319
20-2001-6451 20-2002-6451 20-5114-6451	UNIVERSITY COURT MULERIDER POINTE APARTMENTS INTERNATIONAL STUDENTS CENTER	ELECTRIC	24,218 26,400 3,700 54,318
20-5114-6452	INTERNATIONAL STUDENTS CENTER	GAS	2,100
20-2001-6453 20-2002-6453 20-5114-6453	UNIVERSITY COURT MULERIDER POINTE APARTMENTS INTERNATIONAL STUDENTS CENTER	WATER	7,200 5,500 1,500
			14,200
20-2001-6456 20-2002-6456	UNIVERSITY COURT MULERIDER POINTE APARTMENTS	CABLE	8,650 11,700
			20,350
TOTAL FOR AUXILIA	ARY ENTERPRISES		90,968
TOTAL FOR UTILITI	ES		\$ 1,469,287

Account #	Department	Account Title	Am	ount
10-1413-6460 10-3020-6460 10-6320-6460 10-6340-6460 10-7105-6460	NURSING MBITC MOTOR POOL GENERAL INSURANCE PROPERTY INSURANCE AND TAXES	INSURANCE	\$	2,500 4,850 54,684 70,500 231,600
10-7106-6460	ALLOCATED INSURANCE			(125,209)
TOTAL FOR EDUCATION & GENER	RAL			238,925
20-1010-6460 20-1022-6460	ATHLETIC ADMINISTRATION RODEO			65,000 1,000
TOTAL FOR AUXILIARY				66,000
TOTAL FOR INSURANCE			\$	304,925

Account #	Department	Account Title	Amount
10-7405-6610 10-7405-6620 10-7405-6630	PERFORMANCE CONTRACTING	PRINCIPAL ON DEBT RETIREMENT INTEREST ON DEBT RETIREMENT PAYING AGENT FEE ON DEBT RET.	\$ 107,991 4,785 1,200
			113,976
10-9911-6610	REVOLVING LOAN FUND #01	PRINCIPAL ON DEBT RETIREMENT	99,999
10-9912-6610	REVOLVING LOAN FUND #2	PRINCIPAL ON DEBT RETIREMENT	59,668
10-9913-6610 10-9913-6620 10-9913-6630	2013 BOND ISSUE (SERIES A)	PRINCIPAL ON DEBT RETIREMENT INTEREST ON DEBT RETIREMENT PAYING AGENT FEE ON DEBT RET.	215,000 198,982 2,600
			416,582
10-9914-6610 10-9914-6620 10-9914-6630	2013 BOND ISSUE (SERIES B)	PRINCIPAL ON DEBT RETIREMENT INTEREST ON DEBT RETIREMENT PAYING AGENT FEE ON DEBT RET.	20,000 26,384 650
			47,034
10-9915-6610 10-9915-6620 10-9915-6630	2015 BOND ISSUE	PRINCIPAL ON DEBT RETIREMENT INTEREST ON DEBT RETIREMENT PAYING AGENT FEE ON DEBT RET.	225,000 234,100 1,750
			460,850
10-9917-6610 10-9917-6620 10-9917-6630	2016B BOND ISSUE	PRINCIPAL ON DEBT RETIREMENT INTEREST ON DEBT RETIREMENT PAYING AGENT FEE ON DEBT RET.	85,000 196,412 3,941
			285,353
10-9919-6610 10-9919-6620 10-9919-6630	2018A BOND ISSUE	PRINCIPAL ON DEBT RETIREMENT INTEREST ON DEBT RETIREMENT PAYING AGENT FEE ON DEBT RET.	380,000 661,694 4,500
			1,046,194
TOTAL FOR EDUC	CATION & GENERAL		2,529,656

Account #	Department	Account Title	Amount
20-9908-6610 20-9908-6620 20-9908-6630	2016 BOND ISSUE	PRINCIPAL ON DEBT RETIREMENT INTEREST ON DEBT RETIREMENT PAYING AGENT FEE ON DEBT RET.	300,000 263,698 3,500
			567,198
20-9915-6610 20-9915-6620 20-9915-6630	2017 BOND ISSUE	PRINCIPAL ON DEBT RETIREMENT INTEREST ON DEBT RETIREMENT PAYING AGENT FEE ON DEBT RET.	170,000 294,144 3,500
			467,644
20-9916-6620 20-9916-6630	2018B BOND ISSUE	INTEREST ON DEBT RETIREMENT PAYING AGENT FEE ON DEBT RET.	304,288 2,850
			307,138
20-9917-6610 20-9917-6620	UNIVERSITY COURT LOAN	PRINCIPAL ON DEBT RETIREMENT INTEREST ON DEBT RETIREMENT	59,161 13,326
			72,487
20-9918-6610 20-9918-6620	MULERIDER POINTE APT LOAN	PRINCIPAL ON DEBT RETIREMENT INTEREST ON DEBT RETIREMENT	14,480 4,860
			19,340
TOTAL FOR AUXI	LIARY		1,433,807
TOTAL DEBT SER	VICE		\$ 3,963,463

Account #	Department	Account Title		Amount
10-1313-6800	ENCORE	SCHOLARSHIPS & WAIVERS	\$	9,700
10-1450-6800	HONORS COLLEGE		Ψ	105,300
10-5115-6800	STUDENT ORIENTATION			12,354
10-5190-6800	PRESIDENT'S AMBASSADORS			100,800
10-5220-6800	CHEERLEADERS			37,200
10-5221-6800	SPIRIT SQUAD			20,000
10-8000-6800	ACADEMIC SCHOLARSHIP			7,500,000
10-8100-6800	MUSIC SCHOLARSHIPS			114,100
10-8102-6800	BAND SCHOLARSHIPS			485,000
10-8110-6800	THEATRE SCHOLARSHIPS			55,000
10-8120-6800	ART SCHOLARSHIPS			7,500
10-8130-6800	AGRICULTURE SCHOLARSHIPS			95,000
10-8200-6800	OVER 60 WAIVERS			105,000
10-8209-6800	LA PARISH WAIVER			679,000
10-8210-6800	OUT-OF-STATE WAIVERS			1,327,000
10-8211-6800	ARKANSAS TAX WAIVERS			7,114
10-8212-6800	MILITARY WAIVERS			17,300
10-8213-6800	FACULTY/STAFF WELLNESS WAIVER			57,000
10-8215-6800	CONCURRENT WAIVER			292,749
10-8217-6800	HIGH SCHOOL WAIVERS			279,097
10-8218-6800	BOWIE COUNTY WAIVER			722,000
10-8220-6800	ALUMNI WAIVER			10,725
10-8300-6800	STUDENT LEADERSHIP SCHOLARSHIP			122,700
10-8320-6800	COMMUNITY COLLEGE SCHOLARSHIP			409,000
10-8321-6800	TRANSFER SCHOLARSHIPS			180,000
10-8330-6800	NON-TRADITIONAL SCHOLARSHIPS			75,000
10-8335-6800	DEPARTMENTAL SCHOLARSHIPS			105,000
10-8340-6800	RECRUITMENT SCHOLARSHIP			37,000
10-8345-6800	RECRUITMENT/RETENTION SCHOL			107,000
TOTAL FOR EDU	CATIONAL & GENERAL			13,074,639
20-1012-6800	FOOTBALL	SCHOLARSHIPS & WAIVERS		519,992
20-1013-6800	MEN'S BASKETBALL			165,000
20-1014-6800	BASEBALL			128,000
20-1016-6800	WOMEN'S BASKETBALL			185,000
20-1017-6800	VOLLEYBALL			110,000
20-1018-6800	MEN'S TENNIS			50,000
20-1019-6800	MEN'S GOLF			40,000
20-1022-6800	RODEO			90,000
20-1023-6800	MEN'S CROSS COUNTRY/TRACK			95,000
20-1027-6800	SOFTBALL			128,000
20-1029-6800	WOMEN'S CROSS COUNTRY/TRACK			95,000
20-1032-6800	WOMEN'S GOLF			42,000
20-1035-6800	WOMEN'S TENNIS			65,000
20-1036-6800	JV SOFTBALL			10,000
20-2000-6800	STUDENT HOUSING			475,000
20-2030-6800	UNIVERSITY VILLAGE			16,300
20-8011-6800	HEALTH SERVICES			5,000
20-9011-6800	BRAY			3,000
TOTAL FOR AUXI	ILIARY			2,222,292
TOTAL FOR SCH	OLARSHIPS AND WAIVERS		\$	15,296,931

## SOUTHERN ARKANSAS UNIVERSITY E & G AND AUXILIARY EXPENSE REPORT MAINTENANCE (ALLOCATED UTILITIES, PLANT AND INSURANCE) FOR THE YEAR ENDED JUNE 30, 2020

Account #	Department	Account Title		Amount
20-2001-6900	UNIVERSITY COURT	UTIL & INS ALLOCATION	\$	35,368
20-2009-6900	UNIVERSITY HALL		Ŧ	32,232
20-2010-6900	HONORS HALL-NORTH			74,051
20-2011-6900	GREENE HALL			95,174
20-2012-6900	TALBOT HALL			95,174
20-2013-6900	TALLEY HALL			95,174
20-2014-6900	HONORS HALL-SOUTH			42,433
20-2015-6900	BUSSEY HALL			111,081
20-2016-6900	HARROD HALL			84,803
20-2019-6900	FINCHER HALL			71,715
20-2027-6900	EICHENBERGER HALL			44,180
20-2028-6900	BURNS HARSH HALL			54,980
20-3011-6900	FACULTY HOUSING			3,673
20-4011-6900	CAFETERIA			32,709
20-5021-6900	REYNOLDS CENTER			4,467
20-6011-6900	BOOKSTORE			11,836
20-7011-6900	POST OFFICE			3,422
20-8011-6900	HEALTH SERVICES			5,314
58-2023-6900	COLUMBIA RESIDENCE HALL			88,492
58-2025-6900	MAGNOLIA RESIDENCE HALL			88,492
TOTAL FOR M	AINTENANCE		\$	1,074,770

# SOUTHERN ARKANSAS UNIVERSITY E & G AND AUXILIARY EXPENSE REPORT EQUIPMENT AND LIBRARY HOLDINGS FOR THE YEAR ENDED JUNE 30, 2020

Account #	Department	Account Title	Amount
10-1422-7000 10-4010-7000 10-4515-7000 10-4523-7000 10-4530-7000 10-4560-7000 10-4570-7000 10-5220-7000 10-5221-7000 10-5516-7000	NATURAL RESOURCE RESEARCH CTR LIBRARY FACULTY EVALUATIONS INFORMATION TECH SERVICES TECHNOLOGY COMPUTER LAB CLASSROOM TECHNOLOGY FEE ADVISING CENTER CHEERLEADERS SPIRIT SQUAD MARKETING	EQUIPMENT PURCHASES	\$ $\begin{array}{c} 10,000\\ 56,300\\ 2,000\\ 62,699\\ 144,864\\ 112,600\\ 7,000\\ 12,000\\ 6,571\\ 4,486\end{array}$
TOTAL FOR ED	DUCATIONAL & GENERAL		 418,520
20-2000-7000 20-8011-7000	STUDENT HOUSING HEALTH SERVICES	EQUIPMENT PURCHASES	 200,000
TOTAL FOR AU	JXILIARY		 312,600
TOTAL FOR SM	IALL EQUIPMENT		 731,120
10-1455-7010	INSTRUCTIONAL LABS	LAB FEE EQUIPMENT PURCHASES	 191,200
TOTAL FOR EC	QUIPMENT PURCHASES		\$ 922,320
10-4010-7450	LIBRARY	LIBRARY HOLDINGS	\$ 135,000
10-4010-7451	LIBRARY	LIBRARY HOLDINGS-SUB	\$ 328,869
10-4010-7452	LIBRARY	SUBCRIPTIONS OTHER	\$ 184,337
TOTAL FOR EC	QUIPMENT AND LIBRARY HOLDINGS		\$ 1,570,526

Account #	Department	Account Title	Amount
10-6330-8100 10-6331-8100	UNIVERSITY POLICE POLICE - PUBLIC SAFETY FEE	INTRAFUND TRANSFERS	\$ (19,124) 19,124
TOTAL FOR INTRA	AFUND TRANSFERS		\$ 
10-5225-8200 10-7202-8200 20-2001-8200 20-2009-8200 20-2028-8200 20-2030-8200 20-2030-8200 20-4310-8200	MULERIDER ACTIVITY CENTER BUILDING MAINT-PRESIDENT/EVENT CAP IMPROVE/RESERVES UNIVERSITY COURT UNIVERSITY HALL BURNS HARSH HALL UNIVERSITY VILLAGE RODEO ARENA	M & O TRANSFERS	\$ 43,500 10,573 82,945 17,340 43,750 30,470 97,375 8,000
TOTAL FOR M & C	TRANSFERS		\$ 333,953
10-0000-8300 10-1450-8300 10-6410-8300 10-6450-8300	CURRENT E & G HONORS COLLEGE ALUMNI COMMENCEMENT	INTERFUND TRANSFERS	\$ 1,362,789 9,700 25,000 5,000
TOTAL FOR EDUC	ATIONAL & GENERAL		 1,402,489
20-1010-8300 20-4016-8300 58-2023-8300 58-2025-8300 58-2027-8300 TOTAL FOR PRIVA	ATHLETIC ADMINISTRATION VENDING-COKE/PEPSI COLUMBIA RESIDENCE HALL MAGNOLIA RESIDENCE HALL ARKANSAS HALL		 (1,362,789) 15,600 468,085 468,085 316,225 (94,794)
TOTAL FOR INTER	RFUND TRANSFERS		\$ 1,307,695

Account #	Department	Account Title	Amount
10-0000-5010 10-0000-5015 10-0000-5019 10-0000-5020 10-0000-5040 10-0000-5140 10-0000-5920 10-0000-5920 10-0000-8300	CURRENT E & G	TEACHING SALARIES CLASSIFIED SALARIES CAREER SERVICE BONUS ADMINISTRATIVE SALARIES SALARY CONTINGENCY SAU CWSP ALLOCATED FRINGES FAC/STAFF TUITION WAIVER INTERFUND TRANSFERS	\$ 112,000 46,000 60,000 94,000 75,000 1,108 69,449 660,000 1,362,789
TOTAL FOR NO	DN-CLASSIFIED CURRENT E & G		2,480,346
10-1110-5011 10-1110-5012 10-1110-5013 10-1110-5014 10-1110-5015 10-1110-5045 10-1110-5045 10-1110-5048 10-1110-5130 10-1110-5140 10-1110-5140 10-1110-6000 10-1110-6011 10-1110-6180	RANKIN COLLEGE OF BUSINESS	SUMMER TEACHING-S1 SUMMER TEACHING-S2 OVERLOAD PAY-FALL OVERLOAD PAY-SPRING CLASSIFIED SALARIES ADMINISTRATIVE SALARIES ADJUNCTS-FALL ADJUNCTS-SPRING ADJUNCTS-S2 FED CWSP SAU CWSP ALLOCATED FRINGES SUPPLIES & SERVICES CONTINGENCY TRAVEL	43,804 43,804 8,500 26,823 118,575 13,465 17,700 7,400 4,829 1,074 78,792 6,984 1,500 1,484 383,234
10-1113-5010 10-1113-5020 10-1113-5130 10-1113-5140 10-1113-5900 10-1113-6000 10-1113-6180	ACCOUNTING/ECON/FINANCE	TEACHING SALARIES ADMINISTRATIVE SALARIES FED CWSP SAU CWSP ALLOCATED FRINGES SUPPLIES & SERVICES TRAVEL	642,155 4,500 4,852 2,992 197,069 4,396 3,152 859,116
10-1114-5010 10-1114-5020 10-1114-5130 10-1114-5140 10-1114-5900 10-1114-6000 10-1114-6180	MANAGEMENT/MARKETING/MIS	TEACHING SALARIES ADMINISTRATIVE SALARIES FED CWSP SAU CWSP ALLOCATED FRINGES SUPPLIES & SERVICES TRAVEL	956,763 13,500 4,769 2,385 295,689 7,200 5,850 1,286,156

Account #	Department	Account Title	Amount
10-1210-5011	COLLEGE OF EDUCATION	SUMMER TEACHING-S1	44,846
10-1210-5012		SUMMER TEACHING-S2	44,846
10-1210-5013		OVERLOAD PAY-FALL	15,000
10-1210-5014		OVERLOAD PAY-SPRING	15,000
10-1210-5015		CLASSIFIED SALARIES	28,773
10-1210-5020		ADMINISTRATIVE SALARIES	58,750
10-1210-5045		ADJUNCTS-FALL	91,945
10-1210-5046		ADJUNCTS-SPRING	100,700
10-1210-5047		ADJUNCTS-S1	19,845
10-1210-5048		ADJUNCTS-S2	35,130
10-1210-5130		FED CWSP	4,310
10-1210-5140		SAU CWSP	4,460
10-1210-5900		ALLOCATED FRINGES	79,859
10-1210-6000		SUPPLIES & SERVICES	4,886
10-1210-6011		CONTINGENCY	1,500
10-1210-6180		TRAVEL	2,831
			552,681
10-1211-5010	TEACHER EDUCATION	TEACHING SALARIES	352,914
10-1211-5015		CLASSIFIED SALARIES	13,680
10-1211-5020		ADMINISTRATIVE SALARIES	4,500
10-1211-5130		FED CWSP	4,383
10-1211-5900		ALLOCATED FRINGES	113,091
10-1211-6000		SUPPLIES & SERVICES	6,984
10-1211-6180		TRAVEL	12,000
			507,552
10-1212-5015	ADMISS, FIELD EXP, & LICENSURE	CLASSIFIED SALARIES	22,264
10-1212-5900		ALLOCATED FRINGES	6,785
10-1212-6000		SUPPLIES & SERVICES	23,012
10-1212-6180		TRAVEL	10,000
			62,061
10-1214-5010	COUNSELING & PROF STUDIES	TEACHING SALARIES	440,020
10-1214-5015		CLASSIFIED SALARIES	13,680
10-1214-5020		ADMINISTRATIVE SALARIES	15,000
10-1214-5130		FED CWSP	1,908
10-1214-5140		SAU CWSP	1,192
10-1214-5900		ALLOCATED FRINGES	142,837
10-1214-6000		SUPPLIES & SERVICES	3,127
10-1214-6180		TRAVEL	7,147
			624,911

Account #	Department	Account Title	Amount
10-1221-5010 10-1221-5015 10-1221-5020 10-1221-5130 10-1221-5140 10-1221-5900 10-1221-6000 10-1221-6180	HKR	TEACHING SALARIES CLASSIFIED SALARIES ADMINISTRATIVE SALARIES FED CWSP SAU CWSP ALLOCATED FRINGES SUPPLIES & SERVICES TRAVEL	687,319 21,252 12,000 3,122 3,018 219,595 10,593 8,000
			964,899
10-1223-5130 10-1223-6000 10-1223-6180	ATHLETIC TRAINING	FED CWSP SUPPLIES & SERVICES TRAVEL	2,474 1,659 2,533
			6,666
10-1225-5020 10-1225-5900	COLLEGE OF EDU-ASSESS-NCATE	ADMINISTRATIVE SALARIES ALLOCATED FRINGES	2,500 762
			3,262
10-1310-5011 10-1310-5012 10-1310-5013 10-1310-5014 10-1310-5015 10-1310-5020 10-1310-5030 10-1310-5045 10-1310-5047 10-1310-5140 10-1310-5140 10-1310-5140 10-1310-5900 10-1310-6001 10-1310-6180	COLLEGE OF LIBERAL & PERF ARTS	SUMMER TEACHING-S1 SUMMER TEACHING-S2 OVERLOAD PAY-FALL OVERLOAD PAY-SPRING CLASSIFIED SALARIES ADMINISTRATIVE SALARIES EXTRA HELP SALARIES ADJUNCTS-FALL ADJUNCTS-SPRING ADJUNCTS-S1 ADJUNCTS-S2 FED CWSP SAU CWSP ALLOCATED FRINGES SUPPLIES & SERVICES CONTINGENCY TRAVEL	76,836 76,836 12,650 15,050 27,104 91,161 500 87,300 104,270 6,270 12,370 4,233 358 105,534 2,619 1,500 6,220 630,811
10-1311-5010 10-1311-5020 10-1311-5130 10-1311-5140 10-1311-5900 10-1311-6000 10-1311-6180	ART	TEACHING SALARIES ADMINISTRATIVE SALARIES FED CWSP SAU CWSP ALLOCATED FRINGES SUPPLIES & SERVICES TRAVEL	341,748 4,500 3,506 1,503 105,520 8,197 3,000 467,974

Account #	Department	Account Title	Amount
10-1313-6000	ENCORE	SUPPLIES & SERVICES	2,488
10-1313-6180		TRAVEL	3,220
10-1313-6800		SCHOLARSHIPS & WAIVERS	9,700
			15,408
10-1314-5010	PERFORMING ARTS & MASS COMM	TEACHING SALARIES	688,706
10-1314-5020		ADMINISTRATIVE SALARIES	55,000
10-1314-5030		EXTRA HELP SALARIES	6,900
10-1314-5900		ALLOCATED FRINGES	227,111
10-1314-6000		SUPPLIES & SERVICES	15,232
10-1314-6180		TRAVEL	6,414
			999,363
10-1316-5130	THEATRE PRODUCTION	FED CWSP	11,463
10-1316-5140		SAU CWSP	16,948
10-1316-6000		SUPPLIES & SERVICES	30,758
10-1316-6180		TRAVEL	14,000
			73,169
10-1318-5030	BAND	EXTRA HELP SALARIES	2,500
10-1318-5130		FED CWSP	6,243
10-1318-5140		SAU CWSP	6,243
10-1318-5900		ALLOCATED FRINGES	169
10-1318-6000		SUPPLIES & SERVICES	26,500
10-1318-6180		TRAVEL	22,166
			63,821
10-1319-5130	CHOIR	FED CWSP	765
10-1319-5140	CHOIR	SAU CWSP	1,130
10-1319-6000		SUPPLIES & SERVICES	2,794
10-1319-6180		TRAVEL	2,794 2,000
			6,689
10-1320-5130 10-1320-5140	JAZZ BAND	FED CWSP SAU CWSP	510 753
10 1020 0110			1,263
			1,205
10-1321-5010	LANGUAGES	TEACHING SALARIES	679,716
10-1321-5020		ADMINISTRATIVE SALARIES	4,500
10-1321-5130		FED CWSP	14,084
10-1321-5140		SAU CWSP	4,696
10-1321-5900		ALLOCATED FRINGES	208,516
10-1321-6000		SUPPLIES & SERVICES	9,668
10-1321-6180		TRAVEL	5,894
			927,074
10-1322-6000	YOUTH WRITING FEST.	SUPPLIES & SERVICES	2,385

Account #	Department	Account Title	Amount
10-1323-5020 10-1323-5130 10-1323-5140 10-1323-5900 10-1323-6000 10-1323-6180	WRITING CENTER	ADMINISTRATIVE SALARIES FED CWSP SAU CWSP ALLOCATED FRINGES SUPPLIES & SERVICES TRAVEL	27,894 5,068 10,040 8,501 633 1,746
			53,882
10-1324-5015 10-1324-5020 10-1324-5900 10-1324-6000 10-1324-6180	TRANSITIONAL STUDIES	CLASSIFIED SALARIES ADMINISTRATIVE SALARIES ALLOCATED FRINGES SUPPLIES & SERVICES TRAVEL	9,620 8,000 5,370 2,706 1,541
			27,237
10-1325-5020 10-1325-5130 10-1325-5140 10-1325-5900 10-1325-6000 10-1325-6180	ESL-ENGLISH AS A 2ND LANGUAGE	ADMINISTRATIVE SALARIES FED CWSP SAU CWSP ALLOCATED FRINGES SUPPLIES & SERVICES TRAVEL	36,204 555 555 11,033 3,600 5,820
			57,767
10-1331-5010 10-1331-5020 10-1331-5130 10-1331-5140 10-1331-5900 10-1331-6000 10-1331-6180	HISTORY	TEACHING SALARIES ADMINISTRATIVE SALARIES FED CWSP SAU CWSP ALLOCATED FRINGES SUPPLIES & SERVICES TRAVEL	435,443 2,500 14,355 3,590 133,464 5,729 2,060
			597,141
10-1332-5010 10-1332-5015 10-1332-5020 10-1332-5130 10-1332-5140 10-1332-5900 10-1332-6000 10-1332-6180	BEHAVIORAL/SOCIAL SCIENCES	TEACHING SALARIES CLASSIFIED SALARIES ADMINISTRATIVE SALARIES FED CWSP SAU CWSP ALLOCATED FRINGES SUPPLIES & SERVICES TRAVEL	485,018 20,016 4,500 7,346 6,424 155,281 7,923 3,100
			689,608
10-1333-6000 10-1333-6180	PUBLIC ADMINISTRATION	SUPPLIES & SERVICES TRAVEL	995 2,423
			3,418
10-1336-6000	ANTHROPOLOGY	SUPPLIES & SERVICES	369

Account #	Department	Account Title	Amount
10-1337-6000	ARCHEOLOGY/ANTHROPOLOGY	SUPPLIES & SERVICES	10,215
10-1410-5011 10-1410-5012 10-1410-5013 10-1410-5014 10-1410-5015	COLLEGE OF SCI & ENGINEERING	SUMMER TEACHING-S1 SUMMER TEACHING-S2 OVERLOAD PAY-FALL OVERLOAD PAY-SPRING CLASSIFIED SALARIES	52,802 52,802 11,500 11,500 46,460
10-1410-5020 10-1410-5030 10-1410-5045 10-1410-5046 10-1410-5047		ADMINISTRATIVE SALARIES EXTRA HELP SALARIES ADJUNCTS-FALL ADJUNCTS-SPRING ADJUNCTS-S1	100,000 11,244 160,685 267,045 105,190
10-1410-5048 10-1410-5130 10-1410-5140 10-1410-5900 10-1410-6000 10-1410-6011		ADJUNCTS-S2 FED CWSP SAU CWSP ALLOCATED FRINGES SUPPLIES & SERVICES CONTINGENCY	52,385 2,216 5,539 124,082 4,068 1,500
10-1410-6180		TRAVEL	1,011,091
10-1411-5010 10-1411-5015 10-1411-5020 10-1411-5130 10-1411-5140 10-1411-5900 10-1411-6000 10-1411-6180	AGRICULTURE	TEACHING SALARIES CLASSIFIED SALARIES ADMINISTRATIVE SALARIES FED CWSP SAU CWSP ALLOCATED FRINGES SUPPLIES & SERVICES TRAVEL	431,443 21,012 3,000 3,527 4,356 138,801 6,592 3,609
10-1412-5010 10-1412-5020 10-1412-5130 10-1412-5140 10-1412-5900 10-1412-6000 10-1412-6180	BIOLOGY	TEACHING SALARIES ADMINISTRATIVE SALARIES FED CWSP SAU CWSP ALLOCATED FRINGES SUPPLIES & SERVICES TRAVEL	612,340 587,901 4,500 13,115 8,197 180,535 18,252 4,275
10-1413-5010 10-1413-5015 10-1413-5020 10-1413-5130 10-1413-5140 10-1413-5900 10-1413-6000 10-1413-6180 10-1413-6460	NURSING	TEACHING SALARIES CLASSIFIED SALARIES ADMINISTRATIVE SALARIES FED CWSP SAU CWSP ALLOCATED FRINGES SUPPLIES & SERVICES TRAVEL INSURANCE	816,775 949,257 22,250 64,619 9,539 3,255 315,761 20,952 6,535 2,500

1,394,668

Account #	Department	Account Title	Amount
10-1414-5130	VO AGRI	FED CWSP	596
10-1414-5140		SAU CWSP	596
10-1414-6000		SUPPLIES & SERVICES	2,322
10-1414-6180		TRAVEL	3,649
			7,163
10-1415-6000	AG JUDGING	SUPPLIES & SERVICES	2,488
10-1417-5010	PUBLIC HEALTH	TEACHING SALARIES	60,000
10-1417-5900		ALLOCATED FRINGES	18,285
			78,285
10-1420-5010	ENGINEERING & PHYSICS	TEACHING SALARIES	516,708
10-1420-5020		ADMINISTRATIVE SALARIES	46,500
10-1420-5046		ADJUNCTS-SPRING	5,400
10-1420-5130		FED CWSP	1,561
10-1420-5140		SAU CWSP	4,162
10-1420-5900		ALLOCATED FRINGES	172,003
10-1420-6000		SUPPLIES & SERVICES	19,800
10-1420-6180		TRAVEL	4,532
			770,666
10-1421-5010	BIOCHEMISTRY & CHEMISTRY	TEACHING SALARIES	303,475
10-1421-5020		ADMINISTRATIVE SALARIES	2,500
10-1421-5130		FED CWSP	2,385
10-1421-5140		SAU CWSP	4,769
10-1421-5900		ALLOCATED FRINGES	93,246
10-1421-6000		SUPPLIES & SERVICES	11,620
10-1421-6180		TRAVEL	2,691
			420,686
10-1422-5020	NATURAL RESOURCE RESEARCH CTR	ADMINISTRATIVE SALARIES	47,096
10-1422-5130		FED CWSP	5,203
10-1422-5140		SAU CWSP	11,684
10-1422-5900		ALLOCATED FRINGES	14,353
10-1422-6000		SUPPLIES & SERVICES	10,476
10-1422-6180		TRAVEL	873
10-1422-7000		EQUIPMENT PURCHASES	10,000
			99,685

Account #	Department	Account Title	Amount
10-1432-5010 10-1432-5015 10-1432-5020 10-1432-5130 10-1432-5130 10-1432-5140 10-1432-5900 10-1432-6000 10-1432-6180	MATH & COMPUTER SCIENCE	TEACHING SALARIES CLASSIFIED SALARIES ADMINISTRATIVE SALARIES EXTRA HELP SALARIES FED CWSP SAU CWSP ALLOCATED FRINGES SUPPLIES & SERVICES TRAVEL	1,028,688 21,827 11,500 1,000 3,577 4,704 323,718 21,600 2,000
			1,418,614
10-1433-5010 10-1433-5045 10-1433-5046 10-1433-5047 10-1433-5130 10-1433-5140 10-1433-5900 10-1433-6000	FRESH. RETENTION COURSES	TEACHING SALARIES ADJUNCTS-FALL ADJUNCTS-SPRING ADJUNCTS-S1 FED CWSP SAU CWSP ALLOCATED FRINGES SUPPLIES & SERVICES	21,507 72,000 42,100 440 2,385 14,096 14,284 3,874
10-1450-5020 10-1450-5140 10-1450-5900 10-1450-6000 10-1450-6180 10-1450-6800	HONORS COLLEGE	ADMINISTRATIVE SALARIES SAU CWSP ALLOCATED FRINGES SUPPLIES & SERVICES TRAVEL SCHOLARSHIPS & WAIVERS	170,686 74,712 1,108 22,769 5,104 13,731 105,300
10-1450-8300		INTERFUND TRANSFERS	9,700
10-1453-6000 10-1453-6180	FACULTY RECRUITING	SUPPLIES & SERVICES TRAVEL	232,424 28,916 25,000 53,916
10-1454-6000	INTERNATIONAL PROCESS. SERVICE	SUPPLIES & SERVICES	30,000
10-1455-7010	INSTRUCTIONAL LABS	LAB FEE EQUIPMENT	191,200
10-1461-5020 10-1461-5030 10-1461-5900 10-1461-6000 10-1461-6180	CONTINUING EDUCATION	ADMINISTRATIVE SALARIES EXTRA HELP SALARIES ALLOCATED FRINGES SUPPLIES & SERVICES TRAVEL	35,000 1,275 10,752 1,282 2,400 50,709

Account #	Department	Account Title	Amount
10-1463-5020 10-1463-5900 10-1463-6000 10-1463-6180	CENTER FOR ECONOMIC EDUCATION	ADMINISTRATIVE SALARIES ALLOCATED FRINGES SUPPLIES & SERVICES TRAVEL	18,983 5,785 332 1,244
			26,344
10-1485-5020 10-1485-5900 10-1485-6180	CONCURRENT	ADMINISTRATIVE SALARIES ALLOCATED FRINGES TRAVEL	45,000 13,714 2,500
			61,214
10-1510-5015 10-1510-5020 10-1510-5025 10-1510-5900 10-1510-6000 10-1510-6011 10-1510-6180	SCHOOL OF GRADUATE STUDIES	CLASSIFIED SALARIES ADMINISTRATIVE SALARIES GRADUATE ASSISTANTS ALLOCATED FRINGES SUPPLIES & SERVICES CONTINGENCY TRAVEL	20,000 188,589 516,560 63,568 8,787 1,500 6,000
			805,004
10-1520-5020 10-1520-5900 10-1520-6000	UNIVERSITY STUDIES	ADMINISTRATIVE SALARIES ALLOCATED FRINGES SUPPLIES & SERVICES	12,750 3,886 1,800
			18,436
TOTAL FOR IN	STRUCTION		18,150,526
10-2005-6000 10-2005-6180	GRANTS ADMIN.	SUPPLIES & SERVICES TRAVEL	1,571 4,835
			6,406
10-2006-6000	C/S GRANTS	SUPPLIES & SERVICES	22,857
10-2220-6000	BUS INTELLECTUAL CONTR/RES	SUPPLIES & SERVICES	678
10-2310-5140 10-2310-6180	C/S UPWARD BOUND	SAU CWSP TRAVEL	3,348 796
			4,144
10-2360-5020 10-2360-5900 10-2360-6180	C/S SMALL BUSINESS DEV-FY19	ADMINISTRATIVE SALARIES ALLOCATED FRINGES TRAVEL	18,197 17,246 2,250
			37,693

Account #	Department	Account Title	Amount
10-2361-5020 10-2361-5900 10-2361-6180	C/S SMALL BUSINESS DEV-FY20	ADMINISTRATIVE SALARIES ALLOCATED FRINGES TRAVEL	18,197 17,246 2,250
			37,693
10-2600-6000	CLASSROOM TECHNOLOGY	SUPPLIES & SERVICES	6,790
10-2800-5900 10-2800-6000	FACULTY RESEARCH	ALLOCATED FRINGES SUPPLIES & SERVICES	28,842 96,139
			124,981
10-2900-6000	TEACHING TECH. RESEARCH	SUPPLIES & SERVICES	7,760
10-2975-6000 10-2975-6180	STUDENT RESEARCH	SUPPLIES & SERVICES TRAVEL	10,000 5,000
			15,000
10-2980-6180	SPECIAL STUDENT TRAVEL	TRAVEL	5,985
TOTAL FOR RE	ESEARCH		269,987
10-3010-5020 10-3010-5130 10-3010-5900	GOLDEN TRIANGLE	ADMINISTRATIVE SALARIES FED CWSP ALLOCATED FRINGES	36,000 596 10,971
			47,567
10-3020-6000 10-3020-6060 10-3020-6451 10-3020-6453 10-3020-6457 10-3020-6460	MBITC	SUPPLIES & SERVICES MNTCE/SERVICE CONTRACTS ELECTRIC WATER TELEPHONE INSURANCE	900 18,000 22,900 1,127 3,500 4,850
			51,277
10-3022-6000	MAKING MAGNOLIA BLOSSOM	SUPPLIES & SERVICES	2,700
10-3050-5020 10-3050-5900	ECONOMIC DEVELOPMENT	ADMINISTRATIVE SALARIES ALLOCATED FRINGES	10,200 3,108
			13,308
10-3150-5130 10-3150-6000	MAGNOLIA CHRB-HUD	FED CWSP SUPPLIES & SERVICES	596 873
			1,469

Department	Account Title	Amount
COMMUNITY ENRICHMENT	SUPPLIES & SERVICES TRAVEL	14,215 
		14,547
SAU ON THE SQUARE	EXTRA HELP SALARIES FED CWSP SAU CWSP ALLOCATED FRINGES SUPPLIES & SERVICES OTHER SUPPLIES ELECTRIC GAS WATER TELEPHONE	2,500 6,764 11,966 169 15,000 60,000 5,000 1,000 1,250 1,250
		104,899
SCIENCE FAIR	SUPPLIES & SERVICES	995
COMMUNITY EDUCATION	EXTRA HELP SALARIES FED CWSP SAU CWSP ALLOCATED FRINGES SUPPLIES & SERVICES TRAVEL	14,000 6,915 6,915 945 13,914 1,845 44,534
COMMUNITY SERVICE INCUBATOR	SUPPLIES & SERVICES	349
JBLIC SERVICE		281,645
ACADEMIC SUPPORT	ADMINISTRATIVE SALARIES ALLOCATED FRINGES	43,657 13,305
		56,962
LIBRARY	CLASSIFIED SALARIES ADMINISTRATIVE SALARIES FED CWSP SAU CWSP ALLOCATED FRINGES SUPPLIES & SERVICES TRAVEL EQUIPMENT PURCHASES LIBRARY HOLDINGS LIBRARY HOLDINGS-SUB SUBCRIPTIONS OTHER	98,017 261,982 49,744 36,021 109,710 16,861 1,161 56,300 135,000 328,869 184,337 1,278,002
	COMMUNITY ENRICHMENT SAU ON THE SQUARE SCIENCE FAIR COMMUNITY EDUCATION COMMUNITY SERVICE INCUBATOR JBLIC SERVICE ACADEMIC SUPPORT	COMMUNITY ENRICHMENT     SUPPLIES & SERVICES       SAU ON THE SQUARE     EXTRA HELP SALARIES FED CWSP SAU CWSP ALLOCATED FRINGES SUPPLIES & SERVICES OTHER SUPPLIES ELECTRIC GAS WATER TELEPHONE       SCIENCE FAIR     SUPPLIES & SERVICES       COMMUNITY EDUCATION     EXTRA HELP SALARIES FED CWSP SAU CWSP ALLOCATED FRINGES SUPPLIES & SERVICES       COMMUNITY EDUCATION     EXTRA HELP SALARIES FED CWSP SAU CWSP ALLOCATED FRINGES SUPPLIES & SERVICES       COMMUNITY SERVICE INCUBATOR     SUPPLIES & SERVICES       JBLIC SERVICE     ACADEMIC SUPPORT       ACADEMIC SUPPORT     ADMINISTRATIVE SALARIES FED CWSP SAU CWSP SAU CWSP ALLOCATED FRINGES       LIBRARY     CLASSIFIED SALARIES ADMINISTRATIVE SALARIES FED CWSP SAU CWSP ALLOCATED FRINGES SUPPLIES & SERVICES       LIBRARY     CLASSIFIED SALARIES ADMINISTRATIVE SALARIES FED CWSP SAU CWSP ALLOCATED FRINGES SUPPLIES & SERVICES TRAVEL

Account #	Department	Account Title	Amount
10-4014-6000	REMEDIATION TESTING	SUPPLIES & SERVICES	2,500
10-4015-6000	LIVE TEXT SUBSCRIPTIONS	SUPPLIES & SERVICES	192,100
10-4110-5130 10-4110-5140 10-4110-6000	MULTIMEDIA TECHNOLOGY	FED CWSP SAU CWSP SUPPLIES & SERVICES	1,053 1,157 2,679
10-4110-0000		SUT LIES & SERVICES	4,889
10-4195-6000	FACULTY ENRICHMENT	SUPPLIES & SERVICES	3,686
10-4197-6000	FACULTY SENATE	SUPPLIES & SERVICES	461
$\begin{array}{c} 10-4300-5015\\ 10-4300-5020\\ 10-4300-5030\\ 10-4300-5130\\ 10-4300-5140\\ 10-4300-5900\\ 10-4300-6000\\ 10-4300-6001\\ 10-4300-6180\\ \end{array}$	FARM/DAIRY	CLASSIFIED SALARIES ADMINISTRATIVE SALARIES EXTRA HELP SALARIES FED CWSP SAU CWSP ALLOCATED FRINGES SUPPLIES & SERVICES TRANSFERS TO AGENCIES TRAVEL	12,022 141,840 34,100 44,307 44,307 49,191 124,000 25,000 4,850
			479,617
10-4301-5020 10-4301-5030 10-4301-5130 10-4301-5140 10-4301-5900 10-4301-6000	MONROE FARM	ADMINISTRATIVE SALARIES EXTRA HELP SALARIES FED CWSP SAU CWSP ALLOCATED FRINGES SUPPLIES & SERVICES	40,800 5,000 5,539 5,539 12,771 139,720
			209,369
10-4350-5015 10-4350-5030 10-4350-5130 10-4350-5140 10-4350-5900 10-4350-6000	SAU AQUATIC CENTER	CLASSIFIED SALARIES EXTRA HELP SALARIES FED CWSP SAU CWSP ALLOCATED FRINGES SUPPLIES & SERVICES	23,377 8,000 23,845 8,346 7,664 2,587
			73,819
10-4432-5130 10-4432-5140 10-4432-6000	MATH LAB	FED CWSP SAU CWSP SUPPLIES & SERVICES	1,432 1,432 262
			3,126

Account #	Department	Account Title	Amount
10-4510-6000 10-4510-6180	FACULTY DEVELOPMENT	SUPPLIES & SERVICES TRAVEL	12,000 7,238
			19,238
10-4512-6000	HONOR PROFESSOR AWARDS	SUPPLIES & SERVICES	3,880
10-4515-6000 10-4515-7000	FACULTY EVALUATIONS	SUPPLIES & SERVICES EQUIPMENT PURCHASES	6,000 2,000
			8,000
10-4516-6000	FAC EVAL/ADMIN	SUPPLIES & SERVICES	461
10-4517-5020 10-4517-5900 10-4517-6000 10-4517-6180	ACADEMIC ACCREDITATION	ADMINISTRATIVE SALARIES ALLOCATED FRINGES SUPPLIES & SERVICES TRAVEL	5,000 1,524 63,000 9,500
			79,024
10-4518-5020 10-4518-5030 10-4518-5900 10-4518-6000 10-4518-6180	INSTITUTIONAL EFFECTIVENESS	ADMINISTRATIVE SALARIES EXTRA HELP SALARIES ALLOCATED FRINGES SUPPLIES & SERVICES TRAVEL	75,949 18,000 24,360 1,800 1,000
			121,109
10-4519-5020 10-4519-5900 10-4519-6000 10-4519-6180	CQI CONTINUOUS IMPROVEMENT	ADMINISTRATIVE SALARIES ALLOCATED FRINGES SUPPLIES & SERVICES TRAVEL	25,000 7,619 8,500 7,500
			48,619
10-4521-5020 10-4521-5030 10-4521-5140 10-4521-5900 10-4521-6000 10-4521-6180	TITLE IX	ADMINISTRATIVE SALARIES EXTRA HELP SALARIES SAU CWSP ALLOCATED FRINGES SUPPLIES & SERVICES TRAVEL	5,000 9,500 1,353 2,165 4,050 3,500
			25,568
10-4523-5015 10-4523-5020 10-4523-5900 10-4523-6000 10-4523-6060 10-4523-6180 10-4523-7000	INFORMATION TECH SERVICES	CLASSIFIED SALARIES ADMINISTRATIVE SALARIES ALLOCATED FRINGES SUPPLIES & SERVICES MNTCE/SERVICE CONTRACTS TRAVEL EQUIPMENT PURCHASES	142,216 204,114 105,545 53,629 326,434 9,700 62,699 904,337

Account #	Department	Account Title	Amount
10-4530-5015 10-4530-5020 10-4530-5130 10-4530-5130 10-4530-5140 10-4530-5900 10-4530-6000 10-4530-6060 10-4530-7000	TECHNOLOGY COMPUTER LAB	CLASSIFIED SALARIES ADMINISTRATIVE SALARIES EXTRA HELP SALARIES FED CWSP SAU CWSP ALLOCATED FRINGES SUPPLIES & SERVICES MNTCE/SERVICE CONTRACTS EQUIPMENT PURCHASES	47,213 107,132 2,902 4,242 15,450 47,233 51,685 236,001 144,864
			656,722
10-4560-7000	CLASSROOM TECHNOLOGY FEE	EQUIPMENT PURCHASES	112,600
10-4570-5015 10-4570-5020 10-4570-5130 10-4570-5140 10-4570-5900 10-4570-6000 10-4570-6180 10-4570-7000	ADVISING CENTER	CLASSIFIED SALARIES ADMINISTRATIVE SALARIES FED CWSP SAU CWSP ALLOCATED FRINGES SUPPLIES & SERVICES TRAVEL EQUIPMENT PURCHASES	26,247 163,565 8,558 10,413 57,846 8,820 777 7,000 283,226
10-4572-5020 10-4572-5900 10-4572-6000 10-4572-6180	ACADEMIC ADVISORS	ADMINISTRATIVE SALARIES ALLOCATED FRINGES SUPPLIES & SERVICES TRAVEL	108,528 33,074 2,700 1,000 145,302
10-4575-5020 10-4575-5900 10-4575-6000 10-4575-6180	DISTANCE LEARNING	ADMINISTRATIVE SALARIES ALLOCATED FRINGES SUPPLIES & SERVICES TRAVEL	39,096 11,915 108,441 6,000 165,452
10-4580-6000	BLACKBOARD	SUPPLIES & SERVICES	83,271
TOTAL FOR AC	CADEMIC SUPPORT		4,961,340
10-5100-5015 10-5100-5020 10-5100-5130 10-5100-5140 10-5100-5900 10-5100-6000 10-5100-6180	OFFICE OF STUDENT LIFE	CLASSIFIED SALARIES ADMINISTRATIVE SALARIES FED CWSP SAU CWSP ALLOCATED FRINGES SUPPLIES & SERVICES TRAVEL	25,268 80,700 7,029 5,097 32,294 24,261 2,074 176,723

Account #	Department	Account Title	Amount
10-5110-5015 10-5110-5020 10-5110-5130 10-5110-5140 10-5110-5900 10-5110-6000 10-5110-6180	STUDENT ACTIVITIES	CLASSIFIED SALARIES ADMINISTRATIVE SALARIES FED CWSP SAU CWSP ALLOCATED FRINGES SUPPLIES & SERVICES TRAVEL	26,247 135,713 9,108 3,669 49,358 10,741 1,617
			236,453
10-5115-6000 10-5115-6180	STUDENT ORIENTATION	SUPPLIES & SERVICES TRAVEL	6,274 389
10-5115-6800		SCHOLARSHIPS & WAIVERS	12,354
			19,017
10-5116-5010 10-5116-5020 10-5116-5900 10-5116-6000 10-5116-6180	RESIDENTIAL LEARNING COMMUN.	TEACHING SALARIES ADMINISTRATIVE SALARIES ALLOCATED FRINGES SUPPLIES & SERVICES TRAVEL	5,100 1,200 1,920 2,123 25,000
			35,343
10-5120-5130 10-5120-5140 10-5120-6000	PROJECT PAL	FED CWSP SAU CWSP SUPPLIES & SERVICES	12,758 10,283 933
			23,974
10-5125-5020 10-5125-5130 10-5125-5140 10-5125-5900 10-5125-6000 10-5125-6180	MULTICULTURAL SERVICES	ADMINISTRATIVE SALARIES FED CWSP SAU CWSP ALLOCATED FRINGES SUPPLIES & SERVICES TRAVEL	59,783 9,251 2,892 18,219 17,199 4,500
			111,844
10-5130-5030 10-5130-5130 10-5130-5140 10-5130-5900	ACTIVITIES SET UP	EXTRA HELP SALARIES FED CWSP SAU CWSP ALLOCATED FRINGES	500 1,682 1,682 34
			3,898
10-5190-6000 10-5190-6180 10-5190-6800	PRESIDENT'S AMBASSADORS	SUPPLIES & SERVICES TRAVEL SCHOLARSHIPS & WAIVERS	19,926 959 100,800
			121,685
10-5195-6000	STUDENT ENRICHMENT	SUPPLIES & SERVICES	1,410

Account #	Department	Account Title	Amount
10-5200-5130	INTRAMURALS	FED CWSP	15,380
10-5200-5140		SAU CWSP	4,174
10-5200-6000		SUPPLIES & SERVICES	2,488
10-5200-6180		TRAVEL	291
			22,333
10-5210-6000	STUDENT/FACULTY EXCHANGE	SUPPLIES & SERVICES	6,944
10-5210-6180		TRAVEL	21,569
			28,513
10-5220-5020	CHEERLEADERS	ADMINISTRATIVE SALARIES	4,000
10-5220-5030		EXTRA HELP SALARIES	4,000
10-5220-5900		ALLOCATED FRINGES	1,489
10-5220-6000		SUPPLIES & SERVICES	8,250
10-5220-6180		TRAVEL	15,000
10-5220-6800		SCHOLARSHIPS & WAIVERS	37,200
10-5220-7000		EQUIPMENT PURCHASES	12,000
			81,939
10-5221-5020	SPIRIT SQUAD	ADMINISTRATIVE SALARIES	6,000
10-5221-5030		EXTRA HELP SALARIES	6,000
10-5221-5900		ALLOCATED FRINGES	1,829
10-5221-6000		SUPPLIES & SERVICES	4,300
10-5221-6180			3,000
10-5221-6800 10-5221-7000		SCHOLARSHIPS & WAIVERS EQUIPMENT PURCHASES	20,000 6,571
10 0221 7000			
			47,700
10-5225-5020	MULERIDER ACTIVITY CENTER	ADMINISTRATIVE SALARIES	68,036
10-5225-5130		FED CWSP	94,152
10-5225-5140		SAU CWSP	86,399
10-5225-5900		ALLOCATED FRINGES	20,734
10-5225-6000		SUPPLIES & SERVICES	18,000
10-5225-6180 10-5225-8200		TRAVEL M & O TRANSFER	2,500 43,500
10-5225-6266			333,321
			333,321
10-5300-5015	DEPARTMENT OF CAREER SERVICES	CLASSIFIED SALARIES	11,000
10-5300-5020		ADMINISTRATIVE SALARIES	45,198
10-5300-5130		FED CWSP	4,198
10-5300-5140		SAU CWSP	1,499
10-5300-5900			17,126
10-5300-6000 10-5300-6180		SUPPLIES & SERVICES TRAVEL	2,182 970
			82,173
			- , -

Account #	Department	Account Title	Amount
$\begin{array}{c} 10\text{-}5310\text{-}5015\\ 10\text{-}5310\text{-}5020\\ 10\text{-}5310\text{-}5030\\ 10\text{-}5310\text{-}5130\\ 10\text{-}5310\text{-}5140\\ 10\text{-}5310\text{-}5900\\ 10\text{-}5310\text{-}6000\\ 10\text{-}5310\text{-}6009\\ 10\text{-}5310\text{-}6180\\ \end{array}$	TESTING/DISABILITY SERVICES	CLASSIFIED SALARIES ADMINISTRATIVE SALARIES EXTRA HELP SALARIES FED CWSP SAU CWSP ALLOCATED FRINGES SUPPLIES & SERVICES GENERAL TESTING FEES TRAVEL	30,600 69,707 6,000 7,517 1,192 30,974 8,100 1,500 1,400
10-5311-5015 10-5311-5020 10-5311-5130 10-5311-5140 10-5311-5900 10-5311-6000 10-5311-6180	COUNSELING SERVICES	CLASSIFIED SALARIES ADMINISTRATIVE SALARIES FED CWSP SAU CWSP ALLOCATED FRINGES SUPPLIES & SERVICES TRAVEL	156,990 20,000 166,114 1,561 1,561 56,719 4,500 2,000 252,455
10-5312-5130 10-5312-5140 10-5312-6000	ADA	FED CWSP SAU CWSP SUPPLIES & SERVICES	1,987 1,410 778 4,175
10-5315-5130 10-5315-6000 10-5315-6180	ADAPT	FED CWSP SUPPLIES & SERVICES TRAVEL	1,157 1,848 590 3,595
10-5318-5015 10-5318-5020 10-5318-5030 10-5318-5130 10-5318-5140 10-5318-5900 10-5318-6000 10-5318-6180	EARLY INTERVENTION SERVICES	CLASSIFIED SALARIES ADMINISTRATIVE SALARIES EXTRA HELP SALARIES FED CWSP SAU CWSP ALLOCATED FRINGES SUPPLIES & SERVICES TRAVEL	11,000 60,150 6,400 2,081 15,608 22,115 1,309 1,455 120,118
10-5320-6000	ASSESSMENT FEE (VPAA)	SUPPLIES & SERVICES	25,200

Account #	Department	Account Title	Amount
$\begin{array}{c} 10\text{-}5400\text{-}5015\\ 10\text{-}5400\text{-}5020\\ 10\text{-}5400\text{-}5030\\ 10\text{-}5400\text{-}5130\\ 10\text{-}5400\text{-}5140\\ 10\text{-}5400\text{-}5900\\ 10\text{-}5400\text{-}6000\\ 10\text{-}5400\text{-}6180 \end{array}$	FINANCIAL AID	CLASSIFIED SALARIES ADMINISTRATIVE SALARIES EXTRA HELP SALARIES FED CWSP SAU CWSP ALLOCATED FRINGES SUPPLIES & SERVICES TRAVEL	241,301 93,392 30,000 28,614 7,700 104,023 13,638 2,903 521,571
10-5425-5015 10-5425-5020 10-5425-5900 10-5425-6000 10-5425-6180	BUSINESS OFFICE	CLASSIFIED SALARIES ADMINISTRATIVE SALARIES ALLOCATED FRINGES SUPPLIES & SERVICES TRAVEL	133,135 47,305 54,989 15,000 2,500 252,929
10-5450-5020 10-5450-5900	STUDENT AID COMPLIANCE	ADMINISTRATIVE SALARIES ALLOCATED FRINGES	6,000 1,829
10-5500-5015 10-5500-5020 10-5500-5030 10-5500-5130 10-5500-5140 10-5500-5900 10-5500-6000 10-5500-6180	ENROLLMENT SERVICES	CLASSIFIED SALARIES ADMINISTRATIVE SALARIES EXTRA HELP SALARIES FED CWSP SAU CWSP ALLOCATED FRINGES SUPPLIES & SERVICES TRAVEL	7,829 74,957 407,678 17,000 5,962 14,036 148,231 77,186 51,703
10-5504-5020 10-5504-5900 10-5504-6000	UNIVERSITY OUTREACH-TEXARKANA	ADMINISTRATIVE SALARIES ALLOCATED FRINGES SUPPLIES & SERVICES	796,753 40,647 12,387 27,000
10-5505-5015 10-5505-5020 10-5505-5140 10-5505-5900 10-5505-6000 10-5505-6060 10-5505-6180	OFFICE OF INTERNATIONAL STU	CLASSIFIED SALARIES ADMINISTRATIVE SALARIES SAU CWSP ALLOCATED FRINGES SUPPLIES & SERVICES MNTCE/SERVICE CONTRACTS TRAVEL	80,034 25,773 109,140 8,248 41,115 7,081 20,400 9,215 220,972
10-5507-6180	INTL STUDENT RECRUITING	TRAVEL	5,000
10-5510-6000	CATALOGS & SCHEDULES	SUPPLIES & SERVICES	9,778

Account #	Department	Account Title	Amount
10-5515-6000	PUBLICATIONS	SUPPLIES & SERVICES	46,562
10-5516-6000 10-5516-7000	MARKETING	SUPPLIES & SERVICES EQUIPMENT PURCHASES	255,000 4,486
			259,486
10-5550-5020 10-5550-5030 10-5550-5130 10-5550-5140 10-5550-5900 10-5550-6000 10-5550-6180	STUDENT SUCCESS	ADMINISTRATIVE SALARIES EXTRA HELP SALARIES FED CWSP SAU CWSP ALLOCATED FRINGES SUPPLIES & SERVICES TRAVEL	79,500 890 3,434 3,948 24,288 74,300 7,032 193,392
10-5560-5030 10-5560-5130 10-5560-5140 10-5560-5900 10-5560-6000	FRESHMEN ORIENTATION (BAM)	EXTRA HELP SALARIES FED CWSP SAU CWSP ALLOCATED FRINGES SUPPLIES & SERVICES	6,000 2,216 2,216 405 27,000 37,837
10-5600-5015 10-5600-5020 10-5600-5030 10-5600-5130 10-5600-5140 10-5600-5900 10-5600-6000 10-5600-6180	REGISTRAR	CLASSIFIED SALARIES ADMINISTRATIVE SALARIES EXTRA HELP SALARIES FED CWSP SAU CWSP ALLOCATED FRINGES SUPPLIES & SERVICES TRAVEL	94,479 124,993 1,500 16,599 5,380 66,986 11,340 2,000
			323,277
10-5601-6000 10-5601-6180	REGISTRAR-VETERAN'S ADMIN	SUPPLIES & SERVICES TRAVEL	384 243
			627
10-5610-6000 10-5610-6060	STUDENT DATA IMAGING	SUPPLIES & SERVICES MNTCE/SERVICE CONTRACTS	13,250 23,216
			36,466
10-5611-6000	STUDENT MESSAGING SERVICE	SUPPLIES & SERVICES	8,940
TOTAL FOR ST	4,690,312		

Account #	Department	Account Title	Amount
10-6001-5015 10-6001-5900	AGENCY TRANSFERS	CLASSIFIED SALARIES ALLOCATED FRINGES	22,500 6,857
			29,357
10-6100-6000 10-6100-6180	BOARD OF TRUSTEES	SUPPLIES & SERVICES TRAVEL	1,000 1,000
			2,000
10-6110-5015 10-6110-5020 10-6110-5030 10-6110-5130 10-6110-5140 10-6110-5900 10-6110-6000 10-6110-6180	PRESIDENT	CLASSIFIED SALARIES ADMINISTRATIVE SALARIES EXTRA HELP SALARIES FED CWSP SAU CWSP ALLOCATED FRINGES SUPPLIES & SERVICES TRAVEL	45,071 235,000 600 7,989 6,939 85,393 20,000 9,400
			410,392
10-6111-6000	PRESIDENT CONTINGENCY	SUPPLIES & SERVICES	5,000
10-6114-6180	PRESIDENT EMERITUS	TRAVEL	3,000
10-6116-5020 10-6116-5900 10-6116-6000 10-6116-6180	EXTERNAL RELATIONS	ADMINISTRATIVE SALARIES ALLOCATED FRINGES SUPPLIES & SERVICES TRAVEL	76,500 23,313 26,000 1,800 127,613
10-6120-5015 10-6120-5020 10-6120-5030 10-6120-5130 10-6120-5140 10-6120-5900 10-6120-6000 10-6120-6180	VP ACADEMIC AFFAIRS	CLASSIFIED SALARIES ADMINISTRATIVE SALARIES EXTRA HELP SALARIES FED CWSP SAU CWSP ALLOCATED FRINGES SUPPLIES & SERVICES TRAVEL	44,290 171,666 1,000 5,485 3,577 65,880 12,500 8,365
			312,763
10-6121-6000	VPAA-CONTINGENCY	SUPPLIES & SERVICES	5,000
10-6130-5020 10-6130-5900 10-6130-6000 10-6130-6180	VP ADMIN/LEGAL COUNSEL	ADMINISTRATIVE SALARIES ALLOCATED FRINGES SUPPLIES & SERVICES TRAVEL	136,962 41,739 5,000 3,733
			187,434
10-6131-6000	VP ADMIN (CONTINGENCY)	SUPPLIES & SERVICES	5,000

Account #	Department	Account Title	Amount
10-6135-5015 10-6135-5020 10-6135-5900	VP FINANCE	CLASSIFIED SALARIES ADMINISTRATIVE SALARIES ALLOCATED FRINGES	29,838 135,469 50,378
10-6135-6000 10-6135-6180		SUPPLIES & SERVICES TRAVEL	5,000 4,000
			224,685
10-6136-6000	VP FINANCE (CONTINGENCY)	SUPPLIES & SERVICES	5,000
10-6137-6000	UNIVERSITY RESERVES	SUPPLIES & SERVICES	71,868
10-6140-5015 10-6140-5020 10-6140-5900 10-6140-6000 10-6140-6180	VP STUDENT AFFAIRS	CLASSIFIED SALARIES ADMINISTRATIVE SALARIES ALLOCATED FRINGES SUPPLIES & SERVICES TRAVEL	80,239 176,599 78,272 20,000 4,862 359,972
10-6141-6000	VP STUD AFFAIRS (CONTINGENCY)	SUPPLIES & SERVICES	15,000
10-6160-5020 10-6160-5900 10-6160-6000 10-6160-6180	INSTITUTIONAL RESEARCH	ADMINISTRATIVE SALARIES ALLOCATED FRINGES SUPPLIES & SERVICES TRAVEL	66,300 20,205 3,360 4,000
			93,865
10-6175-6000	INSTITUTIONAL MEMBERSHIP	SUPPLIES & SERVICES	78,510
10-6180-5130 10-6180-5140 10-6180-6000	OVERSTREET	FED CWSP SAU CWSP SUPPLIES & SERVICES	10,209 10,209 2,250 22,668
10-6190-6000	LEGAL/COLLECTIONS	SUPPLIES & SERVICES	40,000
10-6195-6000	OFFICIAL FUNCTIONS	SUPPLIES & SERVICES	25,000
10-6198-6000	STAFF SENATE	SUPPLIES & SERVICES	360
10-6200-5015	OFFICE OF ACCOUNTING	CLASSIFIED SALARIES	77,616
10-6200-5020 10-6200-5030 10-6200-5130 10-6200-5140 10-6200-5900 10-6200-6180		ADMINISTRATIVE SALARIES EXTRA HELP SALARIES FED CWSP SAU CWSP ALLOCATED FRINGES TRAVEL	70,380 36,000 2,623 2,385 47,531 5,500
			242,035
10-6205-6000	BAD DEBTS	SUPPLIES & SERVICES	225,000

Account #	Department	Account Title	Amount
10-6230-6000	VISA/MASTERCARD	SUPPLIES & SERVICES	200,000
10-6300-5015 10-6300-5020 10-6300-5030 10-6300-5130 10-6300-5140 10-6300-5900 10-6300-6000 10-6300-6180	HUMAN RESOURCES	CLASSIFIED SALARIES ADMINISTRATIVE SALARIES EXTRA HELP SALARIES FED CWSP SAU CWSP ALLOCATED FRINGES SUPPLIES & SERVICES TRAVEL	28,728 58,038 20,000 6,776 6,776 27,792 5,990 2,000
10-6305-5015 10-6305-5020 10-6305-5130 10-6305-5140 10-6305-5900 10-6305-6000 10-6305-6180	OFFICE OF PURCHASING/PAYROLL	CLASSIFIED SALARIES ADMINISTRATIVE SALARIES FED CWSP SAU CWSP ALLOCATED FRINGES SUPPLIES & SERVICES TRAVEL	156,100 142,972 55,000 6,647 2,216 60,332 16,000 3,000
10-6310-6000 10-6310-6060	TELEPHONE	SUPPLIES & SERVICES MNTCE/SERVICE CONTRACTS	286,167 2,700 35,275
10-6312-5015 10-6312-5030 10-6312-5130 10-6312-5140 10-6312-5900 10-6312-6000	TELEPHONE - ENROLLMENT	CLASSIFIED SALARIES EXTRA HELP SALARIES FED CWSP SAU CWSP ALLOCATED FRINGES SUPPLIES & SERVICES	37,975 20,226 2,900 1,192 3,577 6,360 2,869
10-6320-5015 10-6320-5130 10-6320-5140 10-6320-5900 10-6320-6000 10-6320-6460	MOTOR POOL	CLASSIFIED SALARIES FED CWSP SAU CWSP ALLOCATED FRINGES SUPPLIES & SERVICES INSURANCE	37,124 38,589 1,045 1,384 11,760 19,000 54,684 126,462
10-6321-6000	MOTOR POOL-COST ALLOCATION	SUPPLIES & SERVICES	(40,000)

Account #	Department	Account Title	Amount
10-6330-5015 10-6330-5020	UNIVERSITY POLICE	CLASSIFIED SALARIES ADMINISTRATIVE SALARIES	266,224 139,845
10-6330-5030		EXTRA HELP SALARIES	14,950
10-6330-5130		FED CWSP	14,307
10-6330-5140		SAU CWSP	2,981
10-6330-5900		ALLOCATED FRINGES	124,759
10-6330-6000		SUPPLIES & SERVICES	26,210
10-6330-6005		OTHER SUPPLIES	15,000
10-6330-6180		TRAVEL INTRAFUND TRANSFERS	7,954
10-6330-8100		INTRAFUND TRANSFERS	(19,124)
			593,106
10-6331-5015	POLICE - PUBLIC SAFETY FEE	CLASSIFIED SALARIES	34,680
10-6331-5900		ALLOCATED FRINGES	10,569
10-6331-8100		INTRAFUND TRANSFERS	19,124
			64,373
10-6340-6460	GENERAL INSURANCE	INSURANCE	70,500
10-6345-6000	STAFF RECRUITMENT	SUPPLIES & SERVICES	15,000
10-6345-6180		TRAVEL	3,317
			18,317
10-6350-6000	STAFF DEVELOPMENT	SUPPLIES & SERVICES	24,608
10-6400-5015	ADMINISTRATIVE TECHNOLOGY	CLASSIFIED SALARIES	49,854
10-6400-5020		ADMINISTRATIVE SALARIES	43,657
10-6400-5900		ALLOCATED FRINGES	28,498
10-6400-6000		SUPPLIES & SERVICES	9,629
10-6400-6060		MNTCE/SERVICE CONTRACTS	150,966
			282,604
10-6410-5015	ALUMNI	CLASSIFIED SALARIES	22,500
10-6410-5020		ADMINISTRATIVE SALARIES	116,460
10-6410-5130		FED CWSP	5,366
10-6410-5140		SAU CWSP	2,892
10-6410-5900		ALLOCATED FRINGES	42,348
10-6410-6000		SUPPLIES & SERVICES	30,000
10-6410-6008		BLDG/GROUNDS EXPENSES	9,000
10-6410-6180 10-6410-8300		TRAVEL INTERFUND TRANSFERS	5,820 25,000
			259,386
10-6411-6000	ALUMNI/DEVELOPMENT PUBLICATION	SUPPLIES & SERVICES	66,190
10-0411-0000	ALOWIN/DEVELOI WENT FUDLICATION		00,190

Account #	Department	Account Title	Amount
10-6420-5015 10-6420-5020 10-6420-5130 10-6420-5140 10-6420-5900 10-6420-6180	SAU FOUNDATION	CLASSIFIED SALARIES ADMINISTRATIVE SALARIES FED CWSP SAU CWSP ALLOCATED FRINGES TRAVEL	66,225 79,560 2,504 1,790 44,428 2,000
			196,507
$\begin{array}{c} 10-6421-5015\\ 10-6421-5020\\ 10-6421-5030\\ 10-6421-5130\\ 10-6421-5140\\ 10-6421-5900\\ 10-6421-6000\\ 10-6421-6005\\ 10-6421-6180\\ \end{array}$	DEVELOPMENT	CLASSIFIED SALARIES ADMINISTRATIVE SALARIES EXTRA HELP SALARIES FED CWSP SAU CWSP ALLOCATED FRINGES SUPPLIES & SERVICES OTHER SUPPLIES TRAVEL	27,440 280,755 40,000 2,216 96,622 52,000 35,000 22,000
			558,249
10-6430-5130 10-6430-5140 10-6430-6000	MEDIA RELATIONS	FED CWSP SAU CWSP SUPPLIES & SERVICES	596 596 11,422
			12,614
10-6439-5015 10-6439-5020 10-6439-5130 10-6439-5140 10-6439-5900 10-6439-6000 10-6439-6180	COMMUNICATIONS (WEB)	CLASSIFIED SALARIES ADMINISTRATIVE SALARIES FED CWSP SAU CWSP ALLOCATED FRINGES SUPPLIES & SERVICES TRAVEL	24,684 67,320 3,101 2,981 28,038 4,050 3,956
			134,130
10-6440-5015 10-6440-5020 10-6440-5900 10-6440-6000 10-6440-6180	COMMUNICATIONS CENTER	CLASSIFIED SALARIES ADMINISTRATIVE SALARIES ALLOCATED FRINGES SUPPLIES & SERVICES TRAVEL	80,581 232,311 95,354 1,800 2,953
			412,999
10-6442-5030 10-6442-5130 10-6442-5140 10-6442-5900 10-6442-6000	COPY CENTER	EXTRA HELP SALARIES FED CWSP SAU CWSP ALLOCATED FRINGES SUPPLIES & SERVICES	12,127 7,500 6,976 818 74,500
			101,921
10-6443-6000	COPY CENTER-COST ALLOCATION	SUPPLIES & SERVICES	(300,000)

Account #	Department	Account Title	Amount
10-6444-6000	UNIVERSITY STORE	SUPPLIES & SERVICES	8,550
10-6445-5130 10-6445-5140 10-6445-6000 10-6445-6180	PHOTO/VIDEO	FED CWSP SAU CWSP SUPPLIES & SERVICES TRAVEL	1,192 1,192 2,078 1,000 5,462
10-6446-5130 10-6446-6000	SATELLITE COPIERS	FED CWSP SUPPLIES & SERVICES	1,908 28,800
			30,708
10-6450-5030 10-6450-5900 10-6450-6000 10-6450-8300	COMMENCEMENT	EXTRA HELP SALARIES ALLOCATED FRINGES SUPPLIES & SERVICES INTERFUND TRANSFERS	1,265 85 90,000 5,000 96,350
TOTAL FOR IN	STITUTIONAL SUPPORT		5,931,924
10-7100-5015 10-7100-5020 10-7100-5030 10-7100-5130 10-7100-5140 10-7100-5900 10-7100-6000 10-7100-6180	PLANT ADMINISTRATION	CLASSIFIED SALARIES ADMINISTRATIVE SALARIES EXTRA HELP SALARIES FED CWSP SAU CWSP ALLOCATED FRINGES SUPPLIES & SERVICES TRAVEL	114,060 258,306 17,800 6,640 5,502 114,680 14,550 3,090
			534,628
10-7102-6000	ALLOCATED TO ATHLETICS	SUPPLIES & SERVICES	(147,500)
10-7105-6000 10-7105-6460	PROPERTY INSURANCE AND TAXES	SUPPLIES & SERVICES INSURANCE	6,600 
			238,200
10-7106-6460	ALLOCATED INSURANCE	INSURANCE	(125,209)
10-7110-6060	ENERGY MANAGEMENT	MNTCE/SERVICE CONTRACTS	235,000
10-7200-5015 10-7200-5030 10-7200-5900 10-7200-6000 10-7200-6180	BUILDING MAINT.	CLASSIFIED SALARIES EXTRA HELP SALARIES ALLOCATED FRINGES SUPPLIES & SERVICES TRAVEL	44,909 45,000 16,723 132,616 370 239,618

Account #	Department	Account Title	Amount
10-7201-6060	BLDG MNTCE-SERVICE CONTRACTS	MNTCE/SERVICE CONTRACTS	166,000
10-7202-6000 10-7202-6008 10-7202-8200	BUILDING MAINT-PRESIDENT/EVENT	SUPPLIES & SERVICES BUILDING/GROUNDS EXPENSES M & O TRANSFER	1,000 5,000 10,573
		-	16,573
10-7205-6000 10-7205-8200	CAP IMPROVE/RESERVES	SUPPLIES & SERVICES M & O TRANSFER	50,000 82,945
			132,945
10-7210-5015 10-7210-5130 10-7210-5140 10-7210-5900 10-7210-6000	CARPENTRY SHOP	CLASSIFIED SALARIES FED CWSP SAU CWSP ALLOCATED FRINGES SUPPLIES & SERVICES	165,846 2,588 2,322 50,542 29,566
		-	250,864
10-7215-5015 10-7215-5130 10-7215-5140 10-7215-5900 10-7215-6000	ELECTRICAL SHOP	CLASSIFIED SALARIES FED CWSP SAU CWSP ALLOCATED FRINGES SUPPLIES & SERVICES	69,436 1,873 1,864 21,161 39,955
			134,289
10-7220-5130 10-7220-5140 10-7220-6000 10-7220-6060	HVAC SHOP	FED CWSP SAU CWSP SUPPLIES & SERVICES MNTCE/SERVICE CONTRACTS	1,432 1,542 41,734 400,000
			444,708
10-7225-5015 10-7225-5130 10-7225-5140 10-7225-5900 10-7225-6000	PAINT SHOP	CLASSIFIED SALARIES FED CWSP SAU CWSP ALLOCATED FRINGES SUPPLIES & SERVICES	74,616 2,917 3,729 22,739 14,853 118,854
10-7230-5015 10-7230-5130 10-7230-5140 10-7230-5900 10-7230-6000	PLUMBING SHOP	CLASSIFIED SALARIES FED CWSP SAU CWSP ALLOCATED FRINGES SUPPLIES & SERVICES	56,129 1,873 691 17,105 21,910 97,708

Account #	Department	Account Title	Amount
10-7300-5015 10-7300-5030 10-7300-5130 10-7300-5140 10-7300-5900 10-7300-6000 10-7300-6060	CUSTODIAL	CLASSIFIED SALARIES EXTRA HELP SALARIES FED CWSP SAU CWSP ALLOCATED FRINGES SUPPLIES & SERVICES MNTCE/SERVICE CONTRACTS	51,171 3,427 4,096 2,935 15,826 18,269 1,644,000
10-7400-6000 10-7400-6451 10-7400-6452 10-7400-6453 10-7400-6454 10-7400-6455	UTILITIES	SUPPLIES & SERVICES ELECTRIC GAS WATER SOLID WASTE WASTEWATER	1,739,724 21,437 1,348,000 448,853 210,000 60,000 225,000
10-7402-6450	ALLOCATED UTILITIES	ALLOCATED UTILITIES	2,313,290 (949,561)
10-7405-6610 10-7405-6620 10-7405-6630	PERFORMANCE CONTRACTING	PRINCIPAL INTEREST PAYING AGENT FEE	107,991 4,785 1,200 113,976
10-7500-5015 10-7500-5030 10-7500-5130 10-7500-5140 10-7500-5900 10-7500-6000 10-7500-6005	GROUNDS MAINT.	CLASSIFIED SALARIES EXTRA HELP SALARIES FED CWSP SAU CWSP ALLOCATED FRINGES SUPPLIES & SERVICES OTHER SUPPLIES	237,791 2,670 9,197 8,641 72,647 19,594 6,200
10-7501-5130 10-7501-5140	LITTER CONTROL	FED CWSP SAU CWSP	356,740 2,601 2,601
10-7503-6000	PEST CONTROL	SUPPLIES & SERVICES	5,202
10-7504-6000	LANDSCAPING	SUPPLIES & SERVICES	20,665
10-7505-6000	SAFETY/SPECIAL PROJECTS	SUPPLIES & SERVICES	70,000
TOTAL FOR M	AINTENANCE & OPERATION		6,012,714
10-8000-6800	ACADEMIC SCHOLARSHIP	SCHOLARSHIPS & WAIVERS	7,500,000

Account #	Department	Account Title	Amount
10-8100-6800	MUSIC SCHOLARSHIPS	SCHOLARSHIPS & WAIVERS	114,100
10-8102-6800	BAND SCHOLARSHIPS	SCHOLARSHIPS & WAIVERS	485,000
10-8110-6800	THEATRE SCHOLARSHIPS	SCHOLARSHIPS & WAIVERS	55,000
10-8120-6800	ART SCHOLARSHIPS	SCHOLARSHIPS & WAIVERS	7,500
10-8130-6800	AGRICULTURE SCHOLARSHIPS	SCHOLARSHIPS & WAIVERS	95,000
10-8200-6800	OVER 60 WAIVERS	SCHOLARSHIPS & WAIVERS	105,000
10-8209-6800	LA PARISH WAIVER	SCHOLARSHIPS & WAIVERS	679,000
10-8210-6800	OUT-OF-STATE WAIVERS	SCHOLARSHIPS & WAIVERS	1,327,000
10-8211-6800	ARKANSAS TAX WAIVERS	SCHOLARSHIPS & WAIVERS	7,114
10-8212-6800	MILITARY WAIVERS	SCHOLARSHIPS & WAIVERS	17,300
10-8213-6800	FACULTY/STAFF WELLNESS WAIVER	SCHOLARSHIPS & WAIVERS	57,000
10-8215-6800	CONCURRENT WAIVER	SCHOLARSHIPS & WAIVERS	292,749
10-8217-6800	HIGH SCHOOL WAIVERS	SCHOLARSHIPS & WAIVERS	279,097
10-8218-6800	BOWIE COUNTY WAIVER	SCHOLARSHIPS & WAIVERS	722,000
10-8220-6800	ALUMNI WAIVER	SCHOLARSHIPS & WAIVERS	10,725
10-8300-6800	STUDENT LEADERSHIP SCHOLARSHIP	SCHOLARSHIPS & WAIVERS	122,700
10-8320-6800	COMMUNITY COLLEGE SCHOLARSHIP	SCHOLARSHIPS & WAIVERS	409,000
10-8321-6800	TRANSFER SCHOLARSHIPS	SCHOLARSHIPS & WAIVERS	180,000
10-8330-6800	NON-TRADITIONAL SCHOLARSHIPS	SCHOLARSHIPS & WAIVERS	75,000
10-8335-6800	DEPARTMENTAL SCHOLARSHIPS	SCHOLARSHIPS & WAIVERS	105,000
10-8340-6800	RECRUITMENT SCHOLARSHIP	SCHOLARSHIPS & WAIVERS	37,000
10-8345-6800	RECRUITMENT/RETENTION SCHOL	SCHOLARSHIPS & WAIVERS	107,000
TOTAL FOR SO	CHOLARSHIPS & WAIVERS		12,789,285
10-9911-6610	REVOLVING LOAN FUND #01	PRINCIPAL	99,999
10-9912-6610	REVOLVING LOAN FUND #2	PRINCIPAL	59,668

Account #	Department	Account Title	Amount
10-9913-6610 10-9913-6620 10-9913-6630	2013 BOND ISSUE (SERIES A)	PRINCIPAL INTEREST PAYING AGENT FEE	215,000 198,982 2,600
			416,582
10-9914-6610	2013 BOND ISSUE (SERIES B)	PRINCIPAL	20,000
10-9914-6620		INTEREST	26,384
10-9914-6630		PAYING AGENT FEE	650
			47,034
10-9915-6610	2015 BOND ISSUE	PRINCIPAL	225,000
10-9915-6620 10-9915-6630		INTEREST PAYING AGENT FEE	234,100 1,750
10-9915-0050		PATING AGENT FEE	<u>_</u>
			460,850
10-9917-6610	2016B BOND ISSUE	PRINCIPAL	85,000
10-9917-6620			196,412
10-9917-6630		PAYING AGENT FEE	3,941
			285,353
10-9919-6610	2018A BOND ISSUE	PRINCIPAL	380,000
10-9919-6620			661,694
10-9919-6630		PAYING AGENT FEE	4,500
			1,046,194
10-9995-6004	DEBT SERVICE	ACCOUNTING/PROF FEES	35,000
TOTAL FOR DE	EBT SERVICES		2,450,680
TOTAL FOR CU	JRRENT E & G		\$ 58,018,759
20-1010-5015	ATHLETIC ADMINISTRATION	CLASSIFIED SALARIES	\$ 30,499
20-1010-5020		ADMINISTRATIVE SALARIES	328,285
20-1010-5025		GRADUATE ASSISTANTS	167,840
20-1010-5130			71,536
20-1010-5140 20-1010-5900		SAU CWSP ALLOCATED FRINGES	55,276 109,340
20-1010-6000		SUPPLIES & SERVICES	12,215
20-1010-6180		TRAVEL	9,000
20-1010-6460		INSURANCE	65,000
20-1010-8300		INTERFUND TRANSFERS	(1,362,789)
			(513,798)

20-1011-500 20-1011-5000 20-1011-5000 20-1011-6000         SPORTS INFORMATION         ADMINISTRATIVE SALARIES SUPPLIES & SERVICES         7,200 21,4725           20-1011-6180         FOOTBALL         ADMINISTRATIVE SALARIES 20-1012-5000         102,667           20-1012-5020         FOOTBALL         ADMINISTRATIVE SALARIES 20-1012-6000         170,926           20-1012-5000         SUPPLIES & SERVICES 20-1012-6000         78,325           20-1012-6000         SUPPLIES & SERVICES 20-1012-6140         70,000           20-1012-6000         SCHOLARSHIPS & WAIVERS         519,992           20-1012-6100         SCHOLARSHIPS & WAIVERS         519,992           20-1013-500         MEN'S BASKETBALL         ADMINISTRATIVE SALARIES SUPPLIES & SERVICES         11,050           20-1013-6000         SUPPLIES & SERVICES         11,050           20-1013-6000         SUPPLIES & SERVICES         11,050           20-1013-6000         SUPPLIES & SERVICES         116,600           20-1013-6000         SCHOLARSHIPS & WAIVERS         165,000           20-1014-6000         SUPPLIES & SERVICES         11,050           20-1014-6000         SCHOLARSHIPS & WAIVERS         165,000           20-1014-6000         SCHOLARSHIPS & WAIVERS         165,000           20-1016-61800         TRAVEL         75,000	Account #	Department	Account Title	Amount
20-1011-6180         TRAVEL         4,000           102,667         102,667         102,667           20-1012-5020         FOOTBALL         ADMINISTRATIVE SALARIES         170,926           20-1012-6000         SUPPLIES & SERVICES         78,325           20-1012-6014         OFFICIALS         8,640           20-1012-6000         SCHOLARSHIPS & WAIVERS         519,992           20-1012-6800         SCHOLARSHIPS & WAIVERS         519,992           20-1013-5020         MEN'S BASKETBALL         ADMINISTRATIVE SALARIES         54,575           20-1013-5020         MEN'S BASKETBALL         SAU CWSP         5,203           20-1013-6000         SUPPLIES & SERVICES         11,550           20-1013-6000         SUPPLIES & SERVICES         11,550           20-1013-6014         OFFICIALS         9,340           20-1013-6800         SCHOLARSHIPS & WAIVERS         165,000           20-1013-6800         SCHOLARSHIPS & WAIVERS         165,000           20-1013-6800         SCHOLARSHIPS & WAIVERS         165,000           20-1014-6900         SCHOLARSHIPS & WAIVERS         165,000           20-1014-6900         SCHOLARSHIPS & SERVICES         29,500           20-1014-6900         SUPPLIES & SERVICES         29,500 <td>20-1011-5900</td> <td>SPORTS INFORMATION</td> <td>ALLOCATED FRINGES</td> <td>21,942</td>	20-1011-5900	SPORTS INFORMATION	ALLOCATED FRINGES	21,942
20-1012-5020 20-1012-5000         FOOTBALL         ADMINISTRATIVE SALARIES ALLOCATED FRINGES         170,926 52,000           20-1012-6000         SUPPLIES & SERVICES         78,325           20-1012-6100         OFFICIALS         8,640           20-1012-6100         TRAVEL         70,000           20-1012-6100         SCHOLARSHIPS & WAIVERS         519,992           20-1013-5020         MEN'S BASKETBALL         ADMINISTRATIVE SALARIES         54,575           20-1013-6000         ALLOCATED FRINGES         16,632           20-1013-6000         SUPPLIES & SERVICES         11,050           20-1013-6000         SUPPLIES & SERVICES         11,050           20-1013-6000         SUPPLIES & SERVICES         11,050           20-1013-6000         SUPPLIES & SERVICES         9,340           20-1013-6140         TRAVEL         55,000           20-1014-6000         SCHOLARSHIPS & WAIVERS         165,000           20-1014-6000         SUPPLIES & SERVICES         24,060           20-1014-6000         SUPPLIES & SERVICES         24,060           20-1014-6000         SUPPLIES & SERVICES         24,060           20-1014-6000         SCHOLARSHIPS & WAIVERS         128,000           20-1016-6000         SCHOLARSHIPS & WAIVERS         128,				
20-1012-5900         ALLOCATED FRINGES         52,090           20-1012-6000         SUPPLIES & SERVICES         78,325           20-1012-614         OFFICIALS         8,640           20-1012-6180         TRAVEL         70,000           20-1012-6180         SCHOLARSHIPS & WAIVERS         519,992           20-1013-5020         MEN'S BASKETBALL         ADMINISTRATIVE SALARIES         54,575           20-1013-5140         SAU CWSP         5,203           20-1013-6000         SUPPLIES & SERVICES         11,050           20-1013-6000         SUPPLIES & SERVICES         11,050           20-1013-6000         SUPPLIES & SERVICES         11,050           20-1013-6000         SCHOLARSHIPS & WAIVERS         55,000           20-1013-6800         SCHOLARSHIPS & WAIVERS         165,000           20-1014-5020         BASEBALL         ADMINISTRATIVE SALARIES         76,735           20-1014-5020         BASEBALL         ADMINISTRATIVE SALARIES         76,735           20-1014-5020         BASEBALL         ADMINISTRATIVE SALARIES         76,735           20-1014-6000         SUPPLIES & SERVICES         10,600           20-1014-6000         SUPPLIES & SERVICES         10,500           20-1014-6140         OFFICIALS				102,667
20-1012-6000         SUPPLIES & SERVICES         78,325           20-1012-6014         OFFICIALS         8,840           20-1012-6800         TRAVEL         70,000           20-1012-6800         SCHOLARSHIPS & WAIVERS         519,992           20-1012-6800         SCHOLARSHIPS & WAIVERS         519,992           20-1013-5020         MEN'S BASKETBALL         ADMINISTRATIVE SALARIES         54,575           20-1013-5000         ALLOCATED FRINGES         16,632           20-1013-6000         SUPPLIES & SERVICES         11,050           20-1013-6000         SCHOLARSHIPS & WAIVERS         165,000           20-1014-5020         BASEBALL         ADMINISTRATIVE SALARIES         76,735           20-1014-5030         EXTRA HELP SALARIES         10,000         165,000           20-1014-5030         ALLOCATED FRINGES         10,300           20-1014-6040         SUPPLIES & SERVICES         29,500           20-1014-6014         OFFICIALS         10,300           20-1014-6014         OFFICIALS         10,300 <tr< td=""><td></td><td>FOOTBALL</td><td></td><td></td></tr<>		FOOTBALL		
20-1012-6014         OFFICIALS         8,640           20-1012-6180         TRAVEL         70,000           20-1012-6800         SCHOLARSHIPS & WAIVERS         519,992           20-1013-5020         MEN'S BASKETBALL         ADMINISTRATIVE SALARIES         54,575           20-1013-5000         ALLOCATED FRINGES         16,632           20-1013-6000         SUPPLIES & SERVICES         11,050           20-1013-6000         SUPPLIES & SERVICES         11,050           20-1013-6014         OFFICIALS         9,340           20-1013-6000         SCHOLARSHIPS & WAIVERS         166,000           20-1013-6140         OFFICIALS         9,340           20-1013-6000         SCHOLARSHIPS & WAIVERS         166,000           20-1014-5020         BASEBALL         ADMINISTRATIVE SALARIES         76,735           20-1014-5030         EXTRA HELP SALARIES         10,000           20-1014-6010         SUPPLIES & SERVICES         29,500           20-1014-6014         OFFICIALS         10,300           20-1014-6014         OFFICIALS         10,300           20-1014-6014         OFFICIALS         10,300           20-1016-6014         OFFICIALS         10,500           20-1016-6130         SCHOLARSHIPS & WAIVER				
20-1012-6180         TRAVEL         70,000           20-1012-6800         SCHOLARSHIPS & WAIVERS         519,992           20-1013-5020         MEN'S BASKETBALL         ADMINISTRATIVE SALARIES         54,575           20-1013-5140         SAU CWSP         5,203           20-1013-6000         SUPPLIES & SERVICES         11,050           20-1013-6014         OFFICIALS         9,340           20-1013-6014         OFFICIALS         9,340           20-1013-6000         SCHOLARSHIPS & WAIVERS         166,000           20-1013-6180         TRAVEL         55,000           20-1013-6000         SCHOLARSHIPS & WAIVERS         166,000           20-1014-5020         BASEBALL         ADMINISTRATIVE SALARIES         76,735           20-1014-5020         BASEBALL         ADMINISTRATIVE SALARIES         26,500           20-1014-5030         Child-CATED FRINGES         24,660           20-1014-6040         SUPPLIES & SERVICES         29,500           20-1014-6010         SUPPLIES & SERVICES         29,500           20-1014-6010         SUPPLIES & SERVICES         29,500           20-1014-6014         TRAVEL         75,000           20-1014-6130         TRAVEL         52,033           20-1016-6130				
20-1012-6800         SCHOLARSHIPS & WAIVERS         519,992           20-1013-5020         MEN'S BASKETBALL         ADMINISTRATIVE SALARIES         54,575           20-1013-5140         SAU CWSP         5,203           20-1013-5900         ALLOCATED FRINGES         16,632           20-1013-6000         SUPPLIES & SERVICES         11,050           20-1013-6014         OFFICIALS         9,340           20-1013-6014         OFFICIALS         9,340           20-1013-6180         TRAVEL         55,000           20-1013-6800         SCHOLARSHIPS & WAIVERS         166,000           20-1014-5020         BASEBALL         ADMINISTRATIVE SALARIES         76,735           20-1014-5030         EXTRA HELP SALARIES         10,000           20-1014-6014         OFFICIALS         10,000           20-1014-6014         OFFICIALS         10,000           20-1014-614         OFFICIALS         10,300           20-1014-614         OFFICIALS         10,300           20-1014-6300         TRAVEL         52,000           20-1014-614         OFFICIALS         10,300           20-1016-6014         TRAVEL         53,000           20-1016-6020         WOMEN'S BASKETBALL         ADMINISTRATIVE SALARIES				
20-1013-5020         MEN'S BASKETBALL         ADMINISTRATIVE SALARIES         54,575           20-1013-5140         SAU CWSP         5,203           20-1013-6000         SUPPLIES & SERVICES         11,050           20-1013-6014         OFFICIALS         9,340           20-1013-6800         SCHOLARSHIPS & WAIVERS         165,000           20-1013-6800         SCHOLARSHIPS & WAIVERS         165,000           20-1014-6180         SCHOLARSHIPS & WAIVERS         165,000           20-1014-5020         BASEBALL         ADMINISTRATIVE SALARIES         76,735           20-1014-5020         BASEBALL         ADMINISTRATIVE SALARIES         76,735           20-1014-5020         BASEBALL         ADMINISTRATIVE SALARIES         76,735           20-1014-6000         SUPPLIES & SERVICES         29,500           20-1014-6014         OFFICIALS         10,300           20-1014-6014         OFFICIALS         10,300           20-1014-6800         TRAVEL         50,000           20-1014-6800         WOMEN'S BASKETBALL         ADMINISTRATIVE SALARIES         53,000           20-1016-5020         WOMEN'S BASKETBALL         ADMINISTRATIVE SALARIES         53,000           20-1016-6000         FED CWSP         5,203         20,103 <td></td> <td></td> <td></td> <td></td>				
20-1013-5140         SAU CWSP         5,203           20-1013-5900         ALLOCATED FRINGES         16,632           20-1013-6000         SUPPLIES & SERVICES         11,050           20-1013-6014         OFFICIALS         9,340           20-1013-6180         TRAVEL         55,000           20-1013-6800         SCHOLARSHIPS & WAIVERS         165,000           20-1014-5020         BASEBALL         ADMINISTRATIVE SALARIES         76,735           20-1014-5030         EXTRA HELP SALARIES         10,000           20-1014-6000         SUPPLIES & SERVICES         24,060           20-1014-6000         SUPPLIES & SERVICES         29,500           20-1014-6000         SUPPLIES & SERVICES         29,500           20-1014-6014         OFFICIALS         10,300           20-1014-6800         TRAVEL         75,000           20-1014-6800         SCHOLARSHIPS & WAIVERS         128,000           20-1014-6800         SCHOLARSHIPS & WAIVERS         128,000           20-1016-6130         FED CWSP         5,203           20-1016-5130         FED CWSP         5,203           20-1016-6000         ALLOCATED FRINGES         16,152           20-1016-6130         GOFFICIALS         10,660				899,973
20-1013-5900         ALLOCATED FRINGES         16,632           20-1013-6000         SUPPLIES & SERVICES         11,050           20-1013-614         OFFICIALS         9,340           20-1013-6180         TRAVEL         55,000           20-1013-6800         SCHOLARSHIPS & WAIVERS         165,000           20-1013-6800         SCHOLARSHIPS & WAIVERS         165,000           20-1014-5020         BASEBALL         ADMINISTRATIVE SALARIES         76,735           20-1014-5030         EXTRA HELP SALARIES         10,000           20-1014-6000         SUPPLIES & SERVICES         29,500           20-1014-6010         SUPPLIES & SERVICES         29,500           20-1014-6010         SUPPLIES & WAIVERS         128,000           20-1014-6180         TRAVEL         75,000           20-1016-5020         WOMEN'S BASKETBALL         ADMINISTRATIVE SALARIES         53,000           20-1016-5020         WOMEN'S BASKETBALL         ADMINISTRATIVE SALARIES         53,000           20-1016-5020         WOMEN'S BASKETBALL         ADMINISTRATIVE SALARIES         52,033           20-1016-5020         WOMEN'S BASKETBALL         ADMINISTRATIVE SALARIES         52,033           20-1016-6130         FED CWSP         5,203           20-1016		MEN'S BASKETBALL		
20-1013-6000         SUPPLIES & SERVICES         11,050           20-1013-6014         OFFICIALS         9,340           20-1013-6180         TRAVEL         55,000           20-1013-6800         SCHOLARSHIPS & WAIVERS         165,000           20-1013-6800         SCHOLARSHIPS & WAIVERS         165,000           20-1014-5020         BASEBALL         ADMINISTRATIVE SALARIES         76,735           20-1014-5030         EXTRA HELP SALARIES         10,000           20-1014-5030         EXTRA HELP SALARIES         10,000           20-1014-6010         SUPPLIES & SERVICES         29,500           20-1014-6014         OFFICIALS         10,300           20-1014-6800         TRAVEL         75,000           20-1014-6800         TRAVEL         75,000           20-1014-6800         TRAVEL         75,000           20-1016-5020         WOMEN'S BASKETBALL         ADMINISTRATIVE SALARIES         53,000           20-1016-5020         WOMEN'S BASKETBALL         ADMINISTRATIVE SALARIES         52,033           20-1016-5020         WOMEN'S BASKETBALL         ADMINISTRATIVE SALARIES         52,033           20-1016-6000         ALLOCATED FRINGES         16,152           20-1016-6000         SUPPLIES & SERVICES         11,				
20-1013-6014         OFFICIALS         9,340           20-1013-6180         TRAVEL         55,000           20-1013-6800         SCHOLARSHIPS & WAIVERS         165,000           20-1014-5020         BASEBALL         ADMINISTRATIVE SALARIES         76,735           20-1014-5030         EXTRA HELP SALARIES         10,000           20-1014-5030         ALLOCATED FRINGES         24,060           20-1014-6010         SUPPLIES & SERVICES         29,500           20-1014-6014         OFFICIALS         10,300           20-1014-6180         TRAVEL         75,000           20-1014-6800         SCHOLARSHIPS & WAIVERS         128,000           20-1014-6180         TRAVEL         75,000           20-1016-5020         WOMEN'S BASKETBALL         ADMINISTRATIVE SALARIES         53,000           20-1016-5020         WOMEN'S BASKETBALL         ADMINISTRATIVE SALARIES         53,000           20-1016-5020         WOMEN'S BASKETBALL         ADMINISTRATIVE SALARIES         53,000           20-1016-5020         WOMEN'S BASKETBALL         ADMINISTRATIVE SALARIES         52,033           20-1016-6100         FED CWSP         5,203         16,152           20-1016-6100         GERVICES         11,050         10,660				
20-1013-6180         TRAVEL         55,000           20-1013-6800         SCHOLARSHIPS & WAIVERS         165,000           20-1014-5020         BASEBALL         ADMINISTRATIVE SALARIES         76,735           20-1014-5030         EXTRA HELP SALARIES         10,000           20-1014-5040         ALLOCATED FRINGES         24,060           20-1014-6010         SUPPLIES & SERVICES         29,500           20-1014-614         OFFICIALS         10,300           20-1014-6180         TRAVEL         75,000           20-1014-6300         SCHOLARSHIPS & WAIVERS         128,000           20-1014-6180         TRAVEL         75,000           20-1016-5020         WOMEN'S BASKETBALL         ADMINISTRATIVE SALARIES         53,000           20-1016-5030         ALLOCATED FRINGES         16,152           20-1016-6040         SUPPLIES & SERVICES         11,050           20-1016-6014         OFFICIALS         10,600           20-1016-6014         OFFICIALS         10,600           20-1016-6180         TRAVEL         55,000           20-1016-6800         SCHOLARSHIPS & WAIVERS         165,000				
20-1013-6800         SCHOLARSHIPS & WAIVERS         165,000           20-1014-5020         BASEBALL         ADMINISTRATIVE SALARIES         76,735           20-1014-5030         EXTRA HELP SALARIES         10,000           20-1014-5090         ALLOCATED FRINGES         24,060           20-1014-6000         SUPPLIES & SERVICES         29,500           20-1014-614         OFFICIALS         10,300           20-1014-6180         TRAVEL         75,000           20-1014-6180         SCHOLARSHIPS & WAIVERS         128,000           20-1016-5020         WOMEN'S BASKETBALL         ADMINISTRATIVE SALARIES         53,000           20-1016-5020         WOMEN'S BASKETBALL         ADMINISTRATIVE SALARIES         53,000           20-1016-6000         SUPPLIES & SERVICES         11,050           20-1016-6000         SUPPLIES & SERVICES         11,050           20-1016-6014         OFFICIALS         10,660           20-1016-6140         OFFICIALS         10,660           20-1016-6800         SCHOLARSHIPS & WAIVERS         185,000				
20-1014-5020         BASEBALL         ADMINISTRATIVE SALARIES         76,735           20-1014-5030         EXTRA HELP SALARIES         10,000           20-1014-5000         ALLOCATED FRINGES         24,060           20-1014-6000         SUPPLIES & SERVICES         29,500           20-1014-6014         OFFICIALS         10,300           20-1014-6180         TRAVEL         75,000           20-1014-6800         SCHOLARSHIPS & WAIVERS         128,000           20-1016-5020         WOMEN'S BASKETBALL         ADMINISTRATIVE SALARIES         53,000           20-1016-5020         WOMEN'S BASKETBALL         ADMINISTRATIVE SALARIES         53,000           20-1016-5020         WOMEN'S BASKETBALL         ADMINISTRATIVE SALARIES         53,000           20-1016-6030         FED CWSP         5,203           20-1016-6130         FED CWSP         5,203           20-1016-6014         OFFICIALS         10,660           20-1016-6014         OFFICIALS         10,660           20-1016-6180         TRAVEL         55,000           20-1016-6800         SCHOLARSHIPS & WAIVERS         185,000				
20-1014-5020         BASEBALL         ADMINISTRATIVE SALARIES         76,735           20-1014-5030         EXTRA HELP SALARIES         10,000           20-1014-5000         ALLOCATED FRINGES         24,060           20-1014-6000         SUPPLIES & SERVICES         29,500           20-1014-6014         OFFICIALS         10,300           20-1014-6180         TRAVEL         75,000           20-1014-6800         SCHOLARSHIPS & WAIVERS         128,000           20-1016-5020         WOMEN'S BASKETBALL         ADMINISTRATIVE SALARIES         53,000           20-1016-5020         WOMEN'S BASKETBALL         ADMINISTRATIVE SALARIES         53,000           20-1016-5020         WOMEN'S BASKETBALL         ADMINISTRATIVE SALARIES         53,000           20-1016-6000         FED CWSP         5,203           20-1016-6000         SUPPLIES & SERVICES         11,050           20-1016-6014         OFFICIALS         10,660           20-1016-6180         TRAVEL         55,000           20-1016-6800         SCHOLARSHIPS & WAIVERS         185,000	20-1013-0000		SCHOLARSHIPS & WAIVERS	
20-1014-5030       EXTRA HELP SALARIES       10,000         20-1014-5900       ALLOCATED FRINGES       24,060         20-1014-6000       SUPPLIES & SERVICES       29,500         20-1014-6014       OFFICIALS       10,300         20-1014-6180       TRAVEL       75,000         20-1014-6800       SCHOLARSHIPS & WAIVERS       128,000         SCHOLARSHIPS & WAIVERS         20-1016-5020       WOMEN'S BASKETBALL       ADMINISTRATIVE SALARIES       53,000         20-1016-5020       WOMEN'S BASKETBALL       ADMINISTRATIVE SALARIES       53,000         20-1016-5020       WOMEN'S BASKETBALL       ADMINISTRATIVE SALARIES       53,000         20-1016-5020       WOMEN'S BASKETBALL       ADMINISTRATIVE SALARIES       52,033         20-1016-5020       WOMEN'S BASKETBALL       ADMINISTRATIVE SALARIES       53,000         20-1016-5020       WOMEN'S BASKETBALL       ADMINISTRATIVE SALARIES       52,033         20-1016-6130       FED CWSP       5,203       16,152         20-1016-6000       SUPPLIES & SERVICES       11,050         20-1016-6140       OFFICIALS       10,660         20-1016-6180       TRAVEL       55,000         20-1016-6800       SCHOLARSHIPS & WAIVERS       185,000				316,800
20-1014-5900       ALLOCATED FRINGES       24,060         20-1014-6000       SUPPLIES & SERVICES       29,500         20-1014-6014       OFFICIALS       10,300         20-1014-6180       TRAVEL       75,000         20-1014-6800       SCHOLARSHIPS & WAIVERS       128,000         20-1016-5020         WOMEN'S BASKETBALL       ADMINISTRATIVE SALARIES       53,000         20-1016-5130       FED CWSP       5,203         20-1016-6000       SUPPLIES & SERVICES       11,050         20-1016-6014       OFFICIALS       10,660         20-1016-6180       TRAVEL       55,000         20-1016-6800       SCHOLARSHIPS & WAIVERS       185,000		BASEBALL		
20-1014-6000       SUPPLIES & SERVICES       29,500         20-1014-6014       OFFICIALS       10,300         20-1014-6180       TRAVEL       75,000         20-1014-6800       SCHOLARSHIPS & WAIVERS       128,000         20-1016-5020         WOMEN'S BASKETBALL       ADMINISTRATIVE SALARIES       53,000         20-1016-5130       FED CWSP       5,203         20-1016-6900       ALLOCATED FRINGES       16,152         20-1016-6014       OFFICIALS       10,660         20-1016-6180       TRAVEL       55,000         20-1016-6800       SCHOLARSHIPS & WAIVERS       185,000				
20-1014-6014       OFFICIALS       10,300         20-1014-6180       TRAVEL       75,000         20-1014-6800       SCHOLARSHIPS & WAIVERS       128,000         353,595         20-1016-5020       WOMEN'S BASKETBALL       ADMINISTRATIVE SALARIES       53,000         20-1016-5130       FED CWSP       5,203         20-1016-5900       ALLOCATED FRINGES       16,152         20-1016-6000       SUPPLIES & SERVICES       11,050         20-1016-6014       OFFICIALS       10,660         20-1016-6180       TRAVEL       55,000         20-1016-6800       SCHOLARSHIPS & WAIVERS       185,000				
20-1014-6180       TRAVEL       75,000         20-1014-6800       SCHOLARSHIPS & WAIVERS       128,000         353,595       353,595         20-1016-5020       WOMEN'S BASKETBALL       ADMINISTRATIVE SALARIES       53,000         20-1016-5130       FED CWSP       5,203         20-1016-5900       ALLOCATED FRINGES       16,152         20-1016-6000       SUPPLIES & SERVICES       11,050         20-1016-6014       OFFICIALS       10,660         20-1016-6180       TRAVEL       55,000         20-1016-6800       SCHOLARSHIPS & WAIVERS       185,000				
20-1014-6800         SCHOLARSHIPS & WAIVERS         128,000           353,595         353,595           20-1016-5020         WOMEN'S BASKETBALL         ADMINISTRATIVE SALARIES         53,000           20-1016-5130         FED CWSP         5,203           20-1016-5900         ALLOCATED FRINGES         16,152           20-1016-6000         SUPPLIES & SERVICES         11,050           20-1016-6014         OFFICIALS         10,660           20-1016-6180         TRAVEL         55,000           20-1016-6800         SCHOLARSHIPS & WAIVERS         185,000				
20-1016-5020         WOMEN'S BASKETBALL         ADMINISTRATIVE SALARIES         53,000           20-1016-5130         FED CWSP         5,203           20-1016-5900         ALLOCATED FRINGES         16,152           20-1016-6000         SUPPLIES & SERVICES         11,050           20-1016-6014         OFFICIALS         10,660           20-1016-6180         TRAVEL         55,000           20-1016-6800         SCHOLARSHIPS & WAIVERS         185,000				
20-1016-5130         FED CWSP         5,203           20-1016-5900         ALLOCATED FRINGES         16,152           20-1016-6000         SUPPLIES & SERVICES         11,050           20-1016-6014         OFFICIALS         10,660           20-1016-6180         TRAVEL         55,000           20-1016-6800         SCHOLARSHIPS & WAIVERS         185,000				353,595
20-1016-5900         ALLOCATED FRINGES         16,152           20-1016-6000         SUPPLIES & SERVICES         11,050           20-1016-6014         OFFICIALS         10,660           20-1016-6180         TRAVEL         55,000           20-1016-6800         SCHOLARSHIPS & WAIVERS         185,000		WOMEN'S BASKETBALL		
20-1016-6000         SUPPLIES & SERVICES         11,050           20-1016-6014         OFFICIALS         10,660           20-1016-6180         TRAVEL         55,000           20-1016-6800         SCHOLARSHIPS & WAIVERS         185,000				•
20-1016-6014         OFFICIALS         10,660           20-1016-6180         TRAVEL         55,000           20-1016-6800         SCHOLARSHIPS & WAIVERS         185,000				
20-1016-6180         TRAVEL         55,000           20-1016-6800         SCHOLARSHIPS & WAIVERS         185,000				
20-1016-6800 SCHOLARSHIPS & WAIVERS 185,000				
336,065				
				336,065
20-1017-5020VOLLEYBALLADMINISTRATIVE SALARIES25,000	20-1017-5020	VOLLEYBALL	ADMINISTRATIVE SALARIES	25,000
20-1017-5900         ALLOCATED FRINGES         7,619				
20-1017-6000         SUPPLIES & SERVICES         12,525				
20-1017-6014 OFFICIALS 6,350				
20-1017-6180         TRAVEL         25,000           20-1017-6800         SCHOLARSHIPS & WAIVERS         110,000				
186,494				

Account #	Department	Account Title	Amount
20-1018-5020 20-1018-5900 20-1018-6000 20-1018-6180 20-1018-6800	MEN'S TENNIS	ADMINISTRATIVE SALARIES ALLOCATED FRINGES SUPPLIES & SERVICES TRAVEL SCHOLARSHIPS & WAIVERS	25,000 7,619 10,000 10,000 50,000
			102,619
20-1019-5020 20-1019-5900 20-1019-6000 20-1019-6180 20-1019-6800	MEN'S GOLF	ADMINISTRATIVE SALARIES ALLOCATED FRINGES SUPPLIES & SERVICES TRAVEL SCHOLARSHIPS & WAIVERS	9,993 3,045 7,900 23,700 40,000
			84,638
20-1020-5020 20-1020-5900 20-1020-6000 20-1020-6180	ATHLETIC TRAINER	ADMINISTRATIVE SALARIES ALLOCATED FRINGES SUPPLIES & SERVICES TRAVEL	35,752 10,895 21,350 8,000
			75,997
20-1021-6000	ATHLETIC TRAINER-MEDICAL	SUPPLIES & SERVICES	21,350
20-1022-5020 20-1022-5900 20-1022-6000 20-1022-6180 20-1022-6460 20-1022-6800	RODEO	ADMINISTRATIVE SALARIES ALLOCATED FRINGES SUPPLIES & SERVICES TRAVEL INSURANCE SCHOLARSHIPS & WAIVERS	16,544 5,042 12,125 52,750 1,000 90,000 177,461
20-1023-5020 20-1023-5900 20-1023-6000 20-1023-6180 20-1023-6800	MEN'S CROSS COUNTRY/TRACK	ADMINISTRATIVE SALARIES ALLOCATED FRINGES SUPPLIES & SERVICES TRAVEL SCHOLARSHIPS & WAIVERS	36,769 11,205 18,925 29,000 95,000 190,899
20-1025-6000	CONCESSIONS	SUPPLIES & SERVICES	25,000
20-1027-5020 20-1027-5900 20-1027-6000 20-1027-6014 20-1027-6180 20-1027-6800	SOFTBALL	ADMINISTRATIVE SALARIES ALLOCATED FRINGES SUPPLIES & SERVICES OFFICIALS TRAVEL SCHOLARSHIPS & WAIVERS	76,348 23,267 24,925 4,720 90,000 128,000 347,260

Account #	Department	Account Title	Amount
20-1029-5020 20-1029-5900 20-1029-6000 20-1029-6180 20-1029-6800	WOMEN'S CROSS COUNTRY/TRACK	ADMINISTRATIVE SALARIES ALLOCATED FRINGES SUPPLIES & SERVICES TRAVEL SCHOLARSHIPS & WAIVERS	66,769 20,348 24,925 37,000 95,000
			244,042
20-1030-6000 20-1030-6180	ATHLETIC RECRUITING	SUPPLIES & SERVICES TRAVEL	2,910 2,700
			5,610
20-1032-5020 20-1032-5900 20-1032-6000 20-1032-6180 20-1032-6800	WOMEN'S GOLF	ADMINISTRATIVE SALARIES ALLOCATED FRINGES SUPPLIES & SERVICES TRAVEL SCHOLARSHIPS & WAIVERS	9,993 3,045 8,200 23,700 42,000 86,938
20-1034-6180	POST SEASON PLAY	TRAVEL	65,000
20-1035-5020 20-1035-5900 20-1035-6000 20-1035-6180 20-1035-6800	WOMEN'S TENNIS	ADMINISTRATIVE SALARIES ALLOCATED FRINGES SUPPLIES & SERVICES TRAVEL SCHOLARSHIPS & WAIVERS	25,000 7,619 10,000 10,000 65,000
20-1036-5020 20-1036-5900 20-1036-6000 20-1036-6014 20-1036-6180 20-1036-6800	JV SOFTBALL	ADMINISTRATIVE SALARIES ALLOCATED FRINGES SUPPLIES & SERVICES OFFICIALS TRAVEL SCHOLARSHIPS & WAIVERS	117,619 30,000 9,143 3,000 2,500 3,400 10,000
00 4050 0000			58,043
20-1050-6000	ATHLETIC ALLOCATION	SUPPLIES & SERVICES	147,500
TOTAL FOR IN	TERCOLLEGIATE ATHLETICS		3,431,772

Account #	Department	Account Title	Amount
20-2000-5015 20-2000-5020 20-2000-5025 20-2000-5030 20-2000-5130 20-2000-5140	STUDENT HOUSING	CLASSIFIED SALARIES ADMINISTRATIVE SALARIES GRADUATE ASSISTANTS EXTRA HELP SALARIES FED CWSP SAU CWSP	28,481 320,295 39,920 77,000 13,746 10,624
20-2000-5900 20-2000-6000 20-2000-6005		ALLOCATED FRINGES SUPPLIES & SERVICES OTHER SUPPLIES	111,486 9,842 125,000
20-2000-6015 20-2000-6180 20-2000-6800		CONTRIBUTION TRAVEL SCHOLARSHIPS & WAIVERS	75,000 11,879 475,000
20-2000-7000		EQUIPMENT PURCHASES	200,000
			1,498,273
20-2001-6000 20-2001-6451 20-2001-6453 20-2001-6456 20-2001-6900	UNIVERSITY COURT	SUPPLIES & SERVICES ELECTRIC WATER CABLE UTIL & INS ALLOCATION	4,365 24,218 7,200 8,650 35,368
20-2001-8200		M & O TRANSFER	17,340
			97,141
20-2002-5130 20-2002-5140 20-2002-6000 20-2002-6451 20-2002-6453 20-2002-6456	MULERIDER POINTE APARTMENTS	FED CWSP SAU CWSP SUPPLIES & SERVICES ELECTRIC WATER CABLE	1,561 4,162 1,000 26,400 5,500 11,700
			50,323
20-2009-5130 20-2009-5140 20-2009-6000 20-2009-6900 20-2009-8200	UNIVERSITY HALL	FED CWSP SAU CWSP SUPPLIES & SERVICES UTIL & INS ALLOCATION M & O TRANSFER	12,382 17,689 9,000 32,232 43,750
			115,053
20-2010-5130 20-2010-5140 20-2010-6000 20-2010-6900	HONORS HALL-NORTH	FED CWSP SAU CWSP SUPPLIES & SERVICES UTIL & INS ALLOCATION	1,457 8,741 1,610 74,051
			85,859
20-2011-5130 20-2011-5140 20-2011-6000 20-2011-6900	GREENE HALL	FED CWSP SAU CWSP SUPPLIES & SERVICES UTIL & INS ALLOCATION	20,291 14,672 2,144 95,174 132,281
			102,201

Account #	Department	Account Title	Amount
20-2012-5130	TALBOT HALL	FED CWSP	20,603
20-2012-5140		SAU CWSP	21,643
20-2012-6000		SUPPLIES & SERVICES	2,144
20-2012-6900		UTIL & INS ALLOCATION	95,174
			139,564
20-2013-5130	TALLEY HALL	FED CWSP	21,019
20-2013-5140		SAU CWSP	8,324
20-2013-6000		SUPPLIES & SERVICES	2,144
20-2013-6900		UTIL & INS ALLOCATION	95,174
			126,661
20-2014-5130	HONORS HALL-SOUTH	FED CWSP	20,811
20-2014-5140		SAU CWSP	15,296
20-2014-6000		SUPPLIES & SERVICES	1,730
20-2014-6900		UTIL & INS ALLOCATION	42,433
			80,270
20-2015-5130	BUSSEY HALL	FED CWSP	16,441
20-2015-5130	DUGGETTIALL	SAU CWSP	13,943
20-2015-6000		SUPPLIES & SERVICES	2,144
20-2015-6900		UTIL & INS ALLOCATION	111,081
			143,609
20-2016-5130	HARROD HALL	FED CWSP	20,915
20-2016-5130	HARROD HALL	SAU CWSP	7,908
20-2016-6000		SUPPLIES & SERVICES	2,144
20-2016-6900		UTIL & INS ALLOCATION	84,803
			115,770
20-2018-6000	RESIDENCE HALL-D. ALLEN	SUPPLIES & SERVICES	260,270
20 2040 5420		FED CWSP	
20-2019-5130 20-2019-5140	FINCHER HALL	SAU CWSP	24,141 14,672
20-2019-5140		SUPPLIES & SERVICES	2,144
20-2019-6900		UTIL & INS ALLOCATION	71,715
			112,672
00 0007 5400			
20-2027-5130	EICHENBERGER HALL	FED CWSP	17,273
20-2027-5140			15,296
20-2027-6000 20-2027-6900		SUPPLIES & SERVICES UTIL & INS ALLOCATION	2,250 44,180
			78,999
			- , - 2 0

Account #	Department	Account Title	Amount
20-2028-5130 20-2028-5140 20-2028-6000 20-2028-6900 20-2028-8200	BURNS HARSH HALL	FED CWSP SAU CWSP SUPPLIES & SERVICES UTIL & INS ALLOCATION M & O TRANSFER	22,684 9,677 2,250 54,980 30,470
		-	120,061
20-2030-5130 20-2030-5140 20-2030-6000 20-2030-6008 20-2030-6800 20-2030-8200	UNIVERSITY VILLAGE	FED CWSP SAU CWSP SUPPLIES & SERVICES BUILDING/GROUNDS EXPENSES SCHOLARSHIPS & WAIVERS M & O TRANSFER	13,631 6,139 18,000 44,550 16,300 97,375
		-	195,995
20-2034-6000	RH CABLE TV	SUPPLIES & SERVICES	163,000
TOTAL FOR ST	UDENT HOUSING	-	3,515,801
20-3011-6000 20-3011-6900	FACULTY HOUSING	SUPPLIES & SERVICES UTIL & INS ALLOCATION	3,483 3,673
TOTAL FOR FA	CULTY HOUSING	-	7,156
20-4011-6000 20-4011-6900	CAFETERIA	SUPPLIES & SERVICES UTIL & INS ALLOCATION	35,000 32,709
		-	67,709
20-4012-6000	FOOD SERVICE-CONTRACT	SUPPLIES & SERVICES	4,109,664
20-4016-8300	VENDING-COKE/PEPSI	INTERFUND TRANSFERS	15,600
20-4310-8200	RODEO ARENA	M & O TRANSFER	8,000
TOTAL FOR FO	OOD SERVICE	-	4,200,973
20-5021-5020 20-5021-5030 20-5021-5130 20-5021-5140 20-5021-5900 20-5021-6000 20-5021-6180 20-5021-6900	REYNOLDS CENTER	ADMINISTRATIVE SALARIES EXTRA HELP SALARIES FED CWSP SAU CWSP ALLOCATED FRINGES SUPPLIES & SERVICES TRAVEL UTIL & INS ALLOCATION	49,429 795 36,578 26,008 15,117 8,293 2,329 4,467 143,016

Account #	Department	Account Title	Amount
20-5030-5020 20-5030-5030 20-5030-5130 20-5030-5140 20-5030-5900 20-5030-6000 20-5030-6005	STORY ARENA	ADMINISTRATIVE SALARIES EXTRA HELP SALARIES FED CWSP SAU CWSP ALLOCATED FRINGES SUPPLIES & SERVICES OTHER SUPPLIES	35,700 2,500 2,216 5,539 11,048 9,000 8,100
			74,103
20-5114-5130 20-5114-5140 20-5114-6000 20-5114-6451 20-5114-6452 20-5114-6453	INTERNATIONAL STUDENTS CENTER	FED CWSP SAU CWSP SUPPLIES & SERVICES ELECTRIC GAS WATER	2,961 4,033 8,965 3,700 2,100 1,500
			23,259
20-5115-5025 20-5115-5130 20-5115-5140 20-5115-6000	BRUCE CENTER ACTIVITY CENTER	GRADUATE ASSISTANTS FED CWSP SAU CWSP SUPPLIES & SERVICES	13,280 10,135 8,883 4,238
20-5116-6000	MULERIDER SPORTS CLUB	SUPPLIES & SERVICES	2,074
TOTAL FOR ST	UDENT ACTIVITIES		278,988
20-6011-6900	BOOKSTORE	UTIL & INS ALLOCATION	11,836
TOTAL FOR BO	DOKSTORE		11,836
20-7011-5015 20-7011-5030 20-7011-5130 20-7011-5140 20-7011-5900 20-7011-6000 20-7011-6060 20-7011-6180 20-7011-6900	POST OFFICE	CLASSIFIED SALARIES EXTRA HELP SALARIES FED CWSP SAU CWSP ALLOCATED FRINGES SUPPLIES & SERVICES MNTCE/SERVICE CONTRACTS TRAVEL UTIL & INS ALLOCATION	41,662 20,000 10,405 9,365 14,046 122,222 5,550 500 3,422
TOTAL FOR PO	OST OFFICE		227,172

Account #	Department	Account Title	Amount
20-8011-5015 20-8011-5020	HEALTH SERVICES	CLASSIFIED SALARIES ADMINISTRATIVE SALARIES	22,264 169,475
20-8011-5030		EXTRA HELP SALARIES	12,000
20-8011-5130 20-8011-5140		FED CWSP SAU CWSP	3,038 2,892
20-8011-5140		ALLOCATED FRINGES	59,243
20-8011-6000		SUPPLIES & SERVICES	17,500
20-8011-6180		TRAVEL	2,331
20-8011-6800		SCHOLARSHIPS & WAIVERS	5,000
20-8011-6900		UTIL & INS ALLOCATION	5,314
20-8011-7000		EQUIPMENT PURCHASES	112,600
TOTAL FOR ST	UDENT HEALTH SERVICES		411,657
20-9011-5015	BRAY	CLASSIFIED SALARIES	2,000
20-9011-5130		FED CWSP	8,942
20-9011-5140		SAU CWSP	11,923
20-9011-5900		ALLOCATED FRINGES	610
20-9011-6000		SUPPLIES & SERVICES	8,442
20-9011-6800		SCHOLARSHIPS & WAIVERS	3,000
			34,917
20-9012-5030	MULERIDER	EXTRA HELP SALARIES	1,500
20-9012-5130		FED CWSP	1,192
20-9012-5140		SAU CWSP	1,192
20-9012-5900			101
20-9012-6000		SUPPLIES & SERVICES	20,515
			24,500
20-9013-5025	STUDENT ACTIVITIES	GRADUATE ASSISTANTS	21,280
20-9013-6000		SUPPLIES & SERVICES	50,000
20-9013-6001		TRANSFERS TO AGENCIES	290,000
			361,280
20-9014-6000	ACTIVITY ENRICHMENT FEE	SUPPLIES & SERVICES	55,268
20-9014-6001		TRANSFERS TO AGENCIES	57,732
			113,000
20-9082-5020	BAND CAMP	ADMINISTRATIVE SALARIES	7,221
20-9082-5900		ALLOCATED FRINGES	2,201
			9,422
20-9405-5020	TRAP SHOOTING	ADMINISTRATIVE SALARIES	20,000
20-9405-5900		ALLOCATED FRINGES	6,095
			26,095
TOTAL FOR ST	LIDENT ACTIVITIES AND PUBLICATIONS		569 214

TOTAL FOR STUDENT ACTIVITIES AND PUBLICATIONS

569,214

Account #	Department	Account Title	Amount
20-9908-6610 20-9908-6620 20-9908-6630	2016 BOND ISSUE	PRINCIPAL INTEREST PAYING AGENT FEE	300,000 263,698 3,500
			567,198
20-9915-6610 20-9915-6620 20-9915-6630	2017 BOND ISSUE	PRINCIPAL INTEREST PAYING AGENT FEE	170,000 294,144 3,500
			467,644
20-9916-6620 20-9916-6630	2018B BOND ISSUE	INTEREST PAYING AGENT FEE	304,288 2,850
			307,138
20-9917-6610 20-9917-6620	UNIVERSITY COURT LOAN	PRINCIPAL INTEREST	59,161 13,326
			72,487
20-9918-6610 20-9918-6620	MULERIDER POINTE APT LOAN	PRINCIPAL INTEREST	14,480 4,860
			19,340
TOTAL FOR DE	EBT SERVICE		1,433,807
TOTAL FOR AU	JXILARY ENTERPRISES		14,088,376
58-2023-5020 58-2023-5130 58-2023-5140 58-2023-5900 58-2023-6900 58-2023-6900 58-2023-8300	COLUMBIA RESIDENCE HALL	ADMINISTRATIVE SALARIES FED CWSP SAU CWSP ALLOCATED FRINGES SUPPLIES & SERVICES UTIL & INS ALLOCATION INTERFUND TRANSFERS	6,000 17,897 12,591 1,829 2,250 88,492 468,085 597,144
58-2025-5020 58-2025-5130 58-2025-5140 58-2025-5900 58-2025-6000 58-2025-6900 58-2025-8300	MAGNOLIA RESIDENCE HALL	ADMINISTRATIVE SALARIES FED CWSP SAU CWSP ALLOCATED FRINGES SUPPLIES & SERVICES UTIL & INS ALLOCATION INTERFUND TRANSFERS	6,000 23,204 9,469 1,829 2,250 88,492 468,085 599,329

Account #	Department	Account Title	Amount
58-2027-5020	ARKANSAS HALL	ADMINISTRATIVE SALARIES	6,000
58-2027-5130		FED CWSP	16,206
58-2027-5140		SAU CWSP	17,028
58-2027-5900		ALLOCATED FRINGES	1,829
58-2027-6000		SUPPLIES & SERVICES	2,250
58-2027-8300		INTERFUND TRANSFERS	 316,225
			 359,538
TOTAL FOR PF	RIVATIZED HOUSING		 1,556,011
TOTAL FOR E	& G AND AUXILIARY AND PRIVATIZED F	HOUSING	\$ 73,663,146

Department	Name	Account # / Position	<u>%</u>	Tenure	<u>Salary</u>
College of Bu		10 1110 5010			
Accounting/FI	nance/Economics	10-1113-5010		NITT	<u>ф</u> <u>го оо</u>
	Logan, Brian	Assistant Professor		NTT	\$ 56,23
	Logan, Jennifer	Professor/Puterbaugh Prof.	75	T	68,38
	Nations, Jody	Instructor		NTT	58,03
	Ortiz, Dennis	Assistant Professor		TT	110,00
	Warrick, Shane	Associate Professor/Freeman Prof.		Т	104,67
	Whitehead, Megan	Instructor		NTT	56,10
	Zhao, Xiaofeng	Associate Professor/Chair/Rankin Prof.		Т	98,17
	Zia, Mujtaba	Assistant Professor		TT	90,55
					642,15
Management/	/Marketing/MIS	10-1114-5010			
	Clark, James	Associate Professor	_	Т	86,15
	Givens, Lindsay	Instructor		NTT	57,22
	Green, Kenneth	Professor/LeMay Professorship		T	104,67
	Hough, Christie	Associate Professor/Phillips Dir of MBA		T	87,15
	Hughes, Traci	Instructor		NTT	51,08
	Pearson, Sheila	Associate Professor		T	69,74
	Plumlee, Gerald				
		Associate Professor	05	TT	72,48
	Sronce, Robin	Professor/Dean	25	T	39,52
	Trout, James	Instructor		NTT	50,00
	Watson, Ronald K	Assistant Professor		NTT	78,09
	Wise, Timothy	Professor/Chair/Turner Professorship		T	92,68
	Wright, Alan	Professor		Т	87,29
	Unfilled	Assistant Professor			80,63
					956,76
Teacher Educ	cation	10-1211-5010			
	Anderson, Adam	Instructor/Baseball	43	NTT	14,53
	Louden, Jennifer	Assistant Professor	10	TT	51,36
	Moseley, Denise	Assistant Professor		Т	67,62
	Oden, Lisa	Assistant Professor		TT	48,96
	Petty, Clinton	Assistant Professor		TT	55,00
	Samples, Jessica	Assistant Professor		TT	53,00
	Wilson, Connie			TT	62,42
	Wilson, Connie	Assistant Professor			352,91
					352,91
Counseling ar	nd Prof Studies	10-1214-5010			
-	Bloss, Kim	Professor/Dean	25	Т	37,50
	Boyd, Jamie	Assistant Professor/Dir AFEL		NTT	61,16
	Dobbins, Catherine	Associate Professor/Chair (TE)		Т	57,77
	Guevara, Roger	Assistant Professor/Dir ERZ		NTT	13,23
	Parker, Karen	Assistant Professor		TT	56,79
	Stanford, Angela	Assistant Professor		TT	51,42
	Terrell, Vanda	Assistant Professor (LMIS)		TT	56,79
	Testa, Alec	Associate Professor/Chair		T	58,71
	Toms, Susan	Instructor		NTT	46,61
					440,01
					-+0,02

Department	Name	Account # / Position	<u>%</u>	<b>Tenure</b>	<u>Salary</u>
HKR		10-1221-5010			
	Adams, Chad	Instructor/Football	50	NTT	26,000
	Anderson, Jason	Instructor/Head Coach	50	NTT	37,394
	Baldwin, Stephen	Instructor/Assistant Athletic Trainer		NTT	41,610
	Cole, Kenneth D	Instructor/Head Athletic Trainer	50	NTT	35,752
	Collins, Adam	Instructor/Head Coach	50	NTT	35,500
	Dingman, Steven D	Instructor/Chair		NTT	53,79
	Hart, Peter	Assistant Professor		TT	60,00
	Huang, Jingyang	Assistant Professor		TT	51,424
	Keopple, Bill	Instructor/Head Coach	50	NTT	48,78
	Keopple, Landon	Instructor/Football	50	NTT	26,13
	Kiilsgaard, Jan Marie	Instructor/Director of Ath Training Ed Prog		NTT	53,348
	Partridge, Lindsey	Instructor/Head Coach	50	NTT	25,000
	Pettigrew, Justin	Instructor/Head Coach	50	NTT	36,293
	Pittman, Rashad	Instructor/Football	50	NTT	17,500
	Sharpe, Andrew	Instructor/Head Coach	50	NTT	37,107
	White, George	Associate Professor		Т	57,668
	Unfilled	Instructor			44,000
					687,319
Art		10-1311-5010			
	Coppersmith, Kurt	Assistant Professor		TT	52,500
	Lowther, Rhaelene	Associate Professor		Т	61,61
	Ochs, Steven E	Professor/Chair		Т	69,463
	Stout, R Scotland	Associate Professor		Т	59,678
	Zusman, Anna	Assistant Professor		TT	50,490
	Unfilled	Instructor			48,000
					341,748
Performing Ar	ts & Mass Comm.	10-1314-5010			
	Bara, Brittany	Assistant Professor/Director of Theatre		TT	55,000
	Britt, Michael	Instructor/Asst. Band Director		NTT	52,888
	DeSeguirant, David J	Associate Professor/Choral Director		Т	53,47
	Mickey, Sarah	Instructor/Asst. Band Director/Chair		NTT	55,52
	Murphy, Derald D	Associate Professor		Т	55,98
	Nelson, Justin	Assistant Professor		TT	50,00
	Peeks, Andy	Assistant Professor		TT	49,10
	Reppert, James E	Associate Professor		Т	56,09
	Shirey, Kim	Associate Professor		Т	65,92
	Smith, Brandon	Assistant Professor		NTT	47,94
	Torres, David	Dir of Athletic Bands/High Brass Instructor		NTT	42,00
	Wilson, J P	Assistant Professor/Band Director		NTT	64,98
	Womack, Michael	Accompanist			39,78
	,		+	-	688,70

<u>Department</u>	Name	Account # / Position	<u>%</u>	<u>Tenure</u>	<u>Salary</u>
Languages		10-1321-5010			
	Billings, Corinne	Instructor		NTT	44,880
	Boumtje, Martine	Professor		Т	53,380
	Cooper-Williams, Cassandra	Assistant Professor		NTT	44,465
	Dai, Yonghu	Professor		Т	55,348
	Dipier, Lynn Marie	Associate Professor		Т	51,928
	Djiguimde, Ritassida	Assistant Professor		TT	47,500
	Makia, Japhet N	Instructor		NTT	47,540
	Olson, Asa	Assistant Professor		TT	48,500
	Schroeder, Shannin	Professor/Director	50	T	27,894
	Spelbring, Brandi	Instructor		NTT	43,000
	Tucker, Linda	Associate Professor		Т	50,766
	Ulmer, James	Professor/Chair		T	69,205
	Vernon, Carolyn	Instructor		NTT	43,860
	Wang, Juping	Associate Professor		Т	51,450
	Wang, Juping				679,716
History		10 1331 5010	_		
History	Babbitt, Paul	10-1331-5010 Associate Professor/Chair		т	54,091
	Johnson, Ben	Ragsdale Professor/Chair		T	54,091 8,222
	Johnson, Ben	Professor (Fall)	05	T	42,897
	Langerbein, Helmut	Professor/Dean	25	T	30,387
	McQuiston, James	Assistant Professor		TT	47,940
	Murphy, Natasha	Associate Professor		NTT	43,384
	Overholser, Amber	Assistant Professor		TT	51,000
	Paulson, Svetlana	Professor		Т	57,362
	Schneiderwind, John	Assistant Professor		TT	47,940
	Young, Charles	Associate Professor		Т	52,220 435,443
					-00,0
Behavioral/Sc	cial Sciences	10-1332-5010			
	Adams, Raymond	Assistant Professor		TT	47,501
	Gass, Whitney	Assistant Professor		TT	46,380
	Gloyd, Elizabeth	Assistant Professor Criminal Justice		TT	49,000
	Hawkins, John	Assistant Professor	75/PT	NTT	36,776
	Kardas, Edward P	Distinguished Professor	50	Т	49,699
	Nelson, Krista	Assistant Professor Psychology		TT	48,960
	Turner, Jennifer	Assistant Professor		TT	47,501
	Wilson, Deborah	Associate Professor/Chair		Т	55,743
	Unfilled	Assistant Professor			51,438
	Unfilled	Assistant Professor Social Work			49,470
	Unfilled	Assistant Professor Social Work			2,550
	Onlined				485,018
Agriculture		10-1411-5010			
Agriculture	Boumtio Diorro			т	71 057
	Boumtje, Pierre	Professor	-		71,857
	Bradshaw, Amy	Assistant Professor		NTT	43,646
	Cheatham, Mia	Instructor		NTT	36,720
	Miller, Jeffry	Associate Professor/Chair/Boulware Prof.		T	89,339
	Moore, Copie	Associate Professor		T	59,040
	Sanson, David	Associate Professor	_	T	75,841
	Wells, Kevin	Assistant Professor		TT	55,000
				_	431,443

<u>Department</u>	<u>Name</u>	Account # / Position	<u>%</u>	<u>Tenure</u>	<u>Salary</u>
Biology		10-1412-5010			
	Carlson-Drexler, Kjarstin	Instructor		NTT	38,506
	Carroll, Abigail	Assistant Professor/Logan Professorship		TT	58,000
	Carroll, Rory	Assistant Professor/Logan Professorship		TT	58,000
	Chamberlain, Jeremy	Assistant Professor/Logan Professorship		TT	60,000
	Hyde, James	Assistant Professor/Logan Professorship		TT	60,000
	Marsh, Christa	Assistant Professor		NTT	41,329
	McDermott, Daniel	Assistant Professor/Logan Professorship		TT	60,000
	Odendaal, Antoinette	Assistant Professor/Logan Professorship		TT	59,518
	Peeks, Angela	Instructor		NTT	42,000
	Rasmussen, Mona	Instructor		NTT	43,110
	Tucker, Abraham	Assoc Prof/Embree Professorship/Chair		Т	67,438
	· · ·	• •			587,901
Nursing		10-1413-5010			
. taronig	Almand, Tara	Assistant Professor		ТТ	74,909
	Armwood, Mary D	Assistant Professor	30/PT	NTT	26,784
	Dugger, Theresa	Assistant Professor	00/11	TT	60,724
	Fanning, Alice	Assistant Professor		TT	79,909
	Fincher, Bernadette	Associate Professor		Т	94,254
	Hudgens, Barbara	Assistant Professor		TT	55,210
	Johnson-Deeds, Janet	Assistant Professor		Т	69,002
	Landry, Karen	Professor/Embree Chair		T	119,500
	Nipper, Roslyn			TT	63,000
		Assistant Professor			
	Shirey, Laura	Assistant Professor		T TT	67,705
	Wang, Tao	Assistant Professor			52,000
	Woolfley, Tracy	Instructor		NTT	54,700
	Yates, Holly	Assistant Professor		-	52,000
	Unfilled	Associate Professor		Т	79,560 949,257
Public Health		10-1417-5010			
	Kelton, Jennifer	Assistant Professor		TT	60,000
Engineering &	Physics	10-1420-5010			
ublic Health	Ahmed, Mahbub	Associate Professor		Т	73,791
	Bachri, Abdel	Professor/Dean		Т	30,000
	Chapagain, Puskar	Instructor		NTT	50,939
	Dukes, Phillip	Associate Professor		TT	70,000
	Heintz, Samuel	Associate Professor/Chair/Fac In Res		Т	79,086
	Hewavitharana, Lionel	Associate Professor/Albermarle Prof.		TT	84,670
	Islam, MD Rashedul	Instructor		TT	60,222
	Ismail, Mohamed	Assistant Professor		TT	68,000
					516,708
Biochemistry	& Chemistry	10-1421-5010	_		
Licencinistry	Crapo, Heather	Instructor		NTT	44,000
	Geme, Gija	Professor	50	T	33,796
	Lyubartseva, Ganna	Associate Professor	50	T	58,859
	Schroeder, Tim	Associate Professor/Chair		T	66,846
	Stone, Angela	Instructor/Lab Assistant (10 Month)		NTT	36,933
	-	Associate Professor			
	White, Scott			T	63,041 303,475

Department	Name	Account # / Position	%	Tenure	Salary
Department	Name	Account #/ Position	<u>_/0</u>	Tenure	<u>Salal y</u>
Math & Comp	uter Science	10-1432-5010			
	Alroobi, Rami	Assistant Professor		TT	76,085
	Cheng, Hong	Associate Professor		Т	68,528
	Elamami, Elgaddafi	Assistant Professor		TT	52,020
	Graham, Kimberly	Instructor		NTT	40,721
	Hurdle, Zachariah	Assistant Professor		TT	56,100
	Inakpenu, Richard	Instructor		NTT	37,500
	Karim, MD	Associate Professor/Chair		TT	77,520
	Kim, Jongyeop	Assistant Professor		TT	72,828
	McDowell, Beth	Instructor		NTT	48,749
	Neeley, Dorothy	Instructor		NTT	44,463
	Schrader, Paul	Assistant Professor		TT	52,000
	Shaban, Mohamed	Assistant Professor		TT	72,828
	Shan, Yujiang	Associate Professor		Т	70,892
	Shehada, Hasan A	Professor		Т	75,756
	Stewart, James	Asst Prof (Visiting) CS-Gaming/Simulation		NTT	69,870
	Webb, Darryl	Instructor		NTT	40,000
	Yang, Xin	Assistant Professor		TT	72,828
					1,028,688
Freshman Ret	tention	10-1433-5010			
	Stone, Nancy M	Assistant Director SSS	12.5		6,207
	Unfilled	Tutor Coordinator	50		15,300
					21,507
Residential Le	earning Comm	10-5116-5010			
		Stipends			5,100
Total Educati	ional & General				9,613,881
E La Eurouti					0,010,000
Total Faculty	Salaries				\$ 9,613,881

<u>Department</u>	Name	Account # / Position	<u>%</u>	<u>Tenure</u>		<u>Salary</u>
Denkin Calles		10 1110 5020				
Rankin Colleg	je of Business Sronce, Robin	10-1110-5020 Professor/Dean	75	Т	¢	110 575
	Stonce, Robin	Professor/Dean	75	I	\$	118,575
Accounting/Fi	nance/Economics	10-1113-5020				
Accounting/11	Zhao, Xiaofeng	Chair		Т		4,500
	Zhao, Maoleng			•		7,000
Management/	/Marketing/MIS	10-1114-5020				
	Hough, Christie	Phillips Director of MBA Program		Т		4,500
	Plumlee, Gerald	Director Academic Accreditation		TT		4,500
	Wise, Timothy	Chair		Т		4,500 13,500
0		10 1010 5000				-,
College of Ed		10-1210-5020	27.5	<b>–</b>		50.050
	Bloss, Kim	Professor/Dean	37.5	T T		56,250
	Dobbins, Catherine	CAEP Coordinator		1		2,500 58,750
Teacher Educ		10-1211-5020				
	Dobbins, Catherine	Chair		Т		4,500
	Dobbins, Oddienne			•		4,000
Counseling ar	nd Prof Studies	10-1214-5020				
0	Dobbins, Catherine	Field Experience Supervision		Т		1,500
	Dobbins, Catherine	Director of MAT Program		Т		4,500
	Testa, Alec	Chair		Т		4,500
	Testa, Alec	Graduate Program Director		Т		4,500
						15,000
HKR		10-1221-5020				
	Dingman, Steven D	Chair		NTT		4,500
	Dingman, Steven D	Faculty Athletic Representative		NTT		2,000
	Dingman, Steven D	Graduate Program Director		NTT		2,500
	Dingman, Steven D	Director of Online Kinesiology		NTT		3,000 12,000
Collogo of Ed	u-Assess-NCATE	10-1225-5020				
College of Eu	Moseley, Denise	Live Text Coordinator		т		2,500
	Moseley, Deflise			1		2,300
College of Lib	eral & Perf Arts	10-1310-5020				
	Langerbein, Helmut	Professor/Dean	75	Т		91,161
Art		10-1311-5020				
	Ochs, Steven E	Chair		Т		4,500
Performing Ar	rts & Mass Comm.	10-1314-5020				
5	Eastland, Lloyd	Production Manager/Resident Designer		NTT		45,000
	Jennings, Sarah	Encore Co-Director				1,250
	Mickey, Sarah	Chair		NTT		4,500
	Whaley, Shelly	Encore Co-Director				1,250
	Wilson, J P	Band Director		NTT		3,000
						55,000
Languages		10-1321-5020				
	Ulmer, James	Chair		Т		4,500

Donortmont	Nama	Account # / Position	0/	Tonuro	Salary
<u>Department</u>	Name	Account # / Position	<u>%</u>	<u>Tenure</u>	<u>Salary</u>
Writing Cente	ir	10-1323-5020			
	Schroeder, Shannin	Director	50	Т	27,894
			00		27,001
Transitional S	Studies	10-1324-5020			
	Neeley, Dorothy	Director		NTT	8,000
					- ,
ESL-English a	as a 2nd Language	10-1325-5020			
	Kandidatov, Petr	Director			36,204
History		10-1331-5020			
	Babbitt, Paul	Chair		Т	2,500
Behavioral/Sc	ocial Sciences	10-1332-5020			
	Wilson, Deborah	Chair		Т	4,500
College of Sc	i & Engineering	10-1410-5020			
	Bachri, Abdel	Professor/Dean	75	Т	90,000
	Odendaal, Antoinette	Assistant Dean of CSE for Admin		TT	10,000
					100,000
A		40.4444.5000		<u> </u>	
Agriculture		10-1411-5020			0.000
	Miller, Jeffry	Chair		Т	3,000
Distant		40.4440.5000			
Biology	Tueker Abreham	10-1412-5020 Chair		Т	4 500
	Tucker, Abraham	Chair		-	4,500
Nursing		10-1413-5020			
nursing	Fanning, Alice	Program Director		TT	4,500
	Foshee, Megan	Skills Lab Coordinator		11	4,000
	Foshee, Megan	Simulation Lab Coordinator			48,119
	Johnson-Deeds, Janet	RN to BSN Coordinator		Т	1,500
	Unfilled	Retention Director		T	6,500
					64,619
					,
Engineering 8	Physics	10-1420-5020			
<u> </u>	Ahmed, Mahbub	ABET Coordinator		Т	5,000
	Heintz, Samuel	Chair		Т	4,500
	Islam, MD Rashedul	Director of ETEC and WELD		TT	5,000
	Sumner, Jeffrey	Eng Machinist Lab Technician			32,000
					46,500
Biochemistry		10-1421-5020			
	Schroeder, Tim	Chair		Т	2,500
Natural Reso	urce Research Ctr	10-1422-5020			
	Geme, Gija	Director	50	T	33,796
	Geme, Gija	Director		T	6,400
	Schroeder, Tim	Senior Analyst		Т	6,900
					47,096
		10,1422,5020			
Math & Comp		10-1432-5020			4 500
	Karim, MD	Chair MCIS Director		TT	4,500
	Karim, MD	MCIS Director		TT	4,500
	Shaban, Mohamed	ABET Coordinator		TT	2,500 11,500
			1	i I	

Department	Name	Account # / Position	<u>%</u>	<u>Tenure</u>	<u>Salary</u>
Honors Colle	ne	10-1450-5020			
	Kardas, Edward P	Director		Т	6,000
	Kardas, Edward P	Director	50	T	39,699
	Wingfield, David	Assistant Director			29,013
					74,712
Continuing Ed	ducation	10-1461-5020			
<b>j</b>	Waller, Caroline	Coordinator			35,000
Center for Ec	onomic Education	10-1463-5020			
	Logan, Jennifer	Director	25	Т	18,983
0					
Concurrent		10-1485-5020			45.000
	Gore, John	Director			45,000
School of Gra	aduate Studies	10-1510-5020			
	Bloss, Kim	Professor/Dean	37.5	Т	56,250
	Burton, Talia	Graduate Admissions Coordinator			25,000
	Cole, Kathy	Director of Online Learning			57,339
	Mayo, Melody	Assistant Dean			50,000
					188,589
University Stu	udies	10-1520-5020			
-	Nipper, George	Admissions Counselor	37.5		12,750
		40,0000,5000			
Small Busine	ss Dev Center	10-2360-5020	04		7.500
	Cribb, Kristen	Training Coordinator	21		7,596
	Morton, Janell	Director	19		10,601 18,197
					,
Small Busine	ss Dev Center	10-2361-5020			
	Cribb, Kristen	Training Coordinator	21		7,596
	Morton, Janell	Director	19		10,601
					18,197
Golden Trian	ale	10-3010-5020			
	Clark, Britta	Coordinator			36,000
Economic De		10-3050-5020			
	Rankin, David	President Emeritus/Economic Devel	30/PT		10,200
Academic Su	pport	10-4000-5020			
	Grimmett, Daniel	Asst Dir/Info Sys & Institutional Research	50		43,657
Library		10-4010-5020			
ылагу	Duke, Delton	Director			74,553
	McCloy, Donna M	Assistant Librarian			51,539
	Metro, Julie	Assistant Librarian			44,270
	Pierson, Margrethe M	Associate Librarian			49,505
	Rogers, Peggy	Assistant Librarian			49,303
					261,982
					,

Department	Name	Account # / Position	%	Tenure	Salary
- speciment			<u>~</u>	<u></u>	<u></u>
Farm		10-4300-5020			
	Alford, Anthony	Farm Operation Specialist			39,960
	Emerson, Bart	Associate Director			52,248
	Hayes, William	Director of Farm Operations	75		49,632
					141,840
Monroe Farm		10-4301-5020			
	Crow, James	Assistant Director			40,800
	Crow, James				+0,000
Academic Aco	creditation	10-4517-5020			
	Logan, Brian	Assessment Coordinator		NTT	2,500
	Moseley, Denise	Quality Assurance Coordinator		Т	2,500
					5,000
Institutional E	ffectiveness	10-4518-5020			
	Rowsam, Jennifer	Assoc Provost of Instit. Effect./Strategic Pl			75,949
					70,040
AQIP		10-4519-5020			
	Bloss, Kim	AQIP Stipend		Т	5,000
	Logan, Brian	AQIP Stipend		NTT	5,000
	Plumlee, Gerald	AQIP Stipend		TT	5,000
	Stipends	AQIP System Portfolio			10,000
					25,000
Title IX		10-4521-5020			
	Stipend	Title IX Coordinator			5,000
Information To	echnology Srvcs	10-4523-5020			75.040
	Argo, Mike	Director	75		75,942
	Haney, Joseph	Senior Sys Analyst & VMware Admin	74		39,317
	Hickson, Gary	Asst Dir for ITS for Ntwk & Telecom	50		36,137
	KC, Roshan	Applications Programmer	30		13,622
	Turner, Gordon	Asst Director for Systems Administration	50		39,096
					204,114
Technology C	computer Lab	10-4530-5020			
reennelegy e	Argo, Mike	Director	25		25,963
	Haney, Joseph	Senior Sys Analyst & VMware Admin	26		13,247
	Hickson, Gary	Asst Dir for ITS for Ntwk & Telecom	50		36,137
	KC, Roshan	Applications Programmer	70		31,785
					107,132
Advising Cost		10-4570-5020			
Advising Cent	Advisors	Advisors			23,060
	Kornegay, Mallory	Asst. Director for Advising			38,000
	Norment, Sandra	Academic Advisor			35,000
	Whaley, Shelly	Assoc Dean of Enrollment Services/Advising			67,505
	Whaley, Chony				163,565
Academic Adv		10-4572-5020			
	Shaw, Heather	Professional Academic Advisor			36,414
	Taylor, Gregory	Professional Academic Advisor			36,414
	Womack, Amy	Professional Academic Advisor			35,700
	1		1	1	108,528

<u>Department</u>	<u>Name</u>	Account # / Position	<u>%</u>	<u>Tenure</u>	<u>Salary</u>
Distance Lear	rning	10-4575-5020			
Biotarioo Eoai	Turner, Gordon	Asst Director for Systems Administration	50		39,096
					,
Student Life		10-5100-5020			
	Baker, Carey	Dean of Students for Student Conduct/Ret.			63,200
	Fleming, Danielle	Leadership Development Coordinator	50		17,500
					80,700
Student Activi	ities	10-5110-5020			
	Burrow, Haley	Asst Dir of Campus Activities/Greek Affairs			34,680
	Herron, Kandice	Conduct Assistance			2,500
	Herron, Kandice	Asst Dean for Campus Activities			48,430
	Kornegay, Michael	Asst Dir for Recruiting & Student Engage	50		22,155
	Lindsey, Lydia	Asst Director for Student Activities			27,948
					135,713
Residential L	earning Comm	10-5116-5020			
		Stipends			1,200
					1,200
Multicultural S	Services	10-5125-5020			
	Stuart, Jr., Cledis D	Assoc Dean of Multic Affairs and Diversity			59,783
Cheerleaders		10-5220-5020			
Cheeneaders	Lindsey, Lydia	Head Coach			4,000
	Lindsey, Lydia				4,000
Spirit Squad		10-5221-5020			
	Anderson, Amanda	Spirit Squad			3,000
	Hamilton, Makenzi	Spirit Squad			3,000
					6,000
Muleriders Ac	tivity Center	10-5225-5020			
	Adcox, Sarah	Director			39,437
	Biley, Samuel	Assistant Director	50		28,599
					68,036
Department o	f Career Services	10-5300-5020			
Department	Sands, Anne	Director			45,198
					-10,100
Testing / Disa	bility Services	10-5310-5020			
<u> </u>	Woods, Paula W	Director/Disability Support Services/Career			69,707
Counseling S	envices	10-5311-5020			
Courseiing S	Goodheart, Cheryl	Director of Counseling			65,280
	Johnson, Sylvia	Licensed Professional Counselor			55,000
	Jones, Kasindra	Licensed Professional Counselor			45,834
					166,114
<b>-</b>		10.5010.5000			
Early Interven		10-5318-5020	1		00.000
	Herman, Bradly	Assistant Director	50		39,000
	Stover, Brandon	Retention Specialist	50		21,150 60,150
					60,150

<u>Department</u>	Name	Account # / Position	<u>%</u>	<u>Tenure</u>	<u>Salary</u>
Financial Aid		10-5400-5020			
	Brunson, Marcela	Director			63,39
	Unfilled	Financial Aid Counselor			30,00
					93,39
Business Offic	) Ce	10-5425-5020			
	Jester, Emily	Assistant Controller for Finance			47,305
Student Aid C	ompliance	10-5450-5020			
	Sutton, Stephen W	Coordinator			6,00
Enrollment Se	rvices	10-5500-5020			
	Dodson, Lauren	Admission Data Specialist			30,00
	Espinoza, Vilma	Admissions Counselor/Recruiter			35,00
	Feemster, Julie	Clerical Stipend			1,18
	Hall, Whitney	Scholarship Coordinator	-		3,00
	Jennings, Sarah	Asst VP for Enrollment Services	-		96,00
	Kornegay, Michael	Asst VP for Enrollment Services	50		22,15
	Lawson, Meredith	Satellite Recruitment Specialist	50		22,15
		Admissions Recruiter	44		
	Servis, Timothy		44		25,40
	Stuart, Jr., Cledis D	Admissions Recruiter			1,00
	Sutton, Stephen W	NPCC Outreach Advisor			43,96
	Wilkerson, Laura	Concurrent/Conditional Admission			1,00
	Wilkerson, Laura	Admiss. Transfer & Data Coordinator			36,86
	Unfilled	Director of Recruitment			40,70
	Unfilled	Admissions Counselor			35,70 407,67
		40 5504 5000			,.
University Out	reach-Texarkana	10-5504-5020			40.04
	Hall, Whitney	Director			40,64
Office of Int'l S	Students	10-5505-5020			
	Crump, Lorinda	Asst Dir/Int'l Student Services			38,76
	Grimes, Cynthia	International Student Advisor			30,60
	Martisek, Jason	Assoc. Dir of Int'l Srvcs and Admiss.			39,78
					109,14
Student Succe		10-5550-5020			
	Anderson, Amanda	Director of Enrollment Relations			37,00
	Hamilton, Makenzi	Student Success Coordinator			42,50
					79,50
Pogistror		10 5600 5020			
Registrar	Varbairan Amrita	10-5600-5020	-		40.00
	Verbeiren, Amrita	Associate Registrar			49,98
	Walker, Sandra	Registrar			75,01 124,99
Dessit		40.0440.5000			
President	Berry, Trey	10-6110-5020 President			235,00
_					_200,00
External Relat		10-6116-5020			
	Edwards, Sheryl	Assist to the President / Dir Gov Relations			76,50
	A (( = ) = -	10-6120-5020			
VP Academic	Affairs	10-0120-3020			

<u>Department</u>	Name	Account # / Position	<u>%</u>	<u>Tenure</u>	<u>Salary</u>
VP Admin/Leg	nal Counsel	10-6130-5020			
	Giles, Roger W	VP for Administration/General Counsel			136,962
	Olles, Rogel W				130,302
VP Finance		10-6135-5020			
	Reed, Shawana	VP for Finance			135,469
	,				,
VP Student A	ffairs	10-6140-5020			
	Allen, Donna Y	VP for Student Affairs		Т	137,399
	Taylor, Deana	Campus and Community Welfare Coordinator			39,200
					176,599
Institutional R		10-6160-5020			
	Pacheco, Christine	Director for Institutional Research			66,300
046.000		40,0000,5000			
Office of Acco		10-6200-5020			70.000
	Bond, Jill	Controller			70,380
Human Resou	urces	10-6300-5020			
	Sims, Tammy	HR Manager			58,038
Office of Purc	hasing/Payroll	10-6305-5020			
	Burks, Laurie M	Purchasing Assistant			3,000
	Robertson, Lesley	Asst Controller for Purch/Payroll			52,000
					55,000
Police		10-6330-5020			
	Jester, Jeffrey	SAU System Chief of Police			79,669
	Unfilled	Assistant Chief of Police			60,176
					139,845
Administrative	Technology	10-6400-5020			
/ arminotrative	Grimmett, Daniel	Asst. Director for Information Systems	50		43,657
	Chininota, Banior		00		10,001
Alumni		10-6410-5020			
	Bell, Haley	Alumni Coordinator			42,000
	McCurdy, Megan	Director			74,460
					116,460
SAU Foundat	ion	10-6420-5020			
	Braswell, Macy	Executive Director			79,560
Development		10-6421-5020			
	Baker, Claude	Prof. of Biology & Coord. of Alumni Research		NTT	12,750
	Impson, John	Assistant Director of Annual Giving			40,000
	Kee, Josh R.	Vice President for Development			130,560
	McCurdy, Jackson	External Operations for Development			3,000
	Rankin, Beth Anne	Assoc Dir of Development	E0		74,460
	Sanders, Ben	Development Officer	50		19,985
					280,755
Communicatio	ans (Web)	10-6439-5020			
Communicatio	Jenkins, Josh	Manager of Web Comm/Online Marketing			67,320
	00111113, 00011				07,320

<u>Department</u>	<u>Name</u>	Account # / Position	<u>%</u>	<u>Tenure</u>	<u>Salary</u>
Communicatio	ons Center	10-6440-5020			
	Harman, Bryce	Director of Graphic Designs			49,675
	Moyer, Caleigh	Assistant Director			50,000
	Street, Aaron	Director of Mktg & Creative Services			69,000
	Tan, Su-Ann	University Photographer/Videographer			28,000
	Wallis, Aaron	Asst Dir of Digital and Social Media			35,636
					232,311
Plant Adminis	tration	10-7100-5020			
	Burks, Laurie M	Assistant Director			55,122
	Harwell, Michael	Assistant Director			47,124
	Nash, Robert	Director of Physical Plant			94,860
	Newton, Kyle	Associate Director			61,200
					258,306
Total Educat	ional & General				6,427,974
					0,721,314
Athletic Admir	nistration	20-1010-5020			
	Anderson, David	Life Skills Coordinator	50		17,468
	Biley, Samuel	Facilities Management	50		28,599
	Browning, David	Director			101,284
	McCurdy, Jackson	Asst Dir of Ath for External Relations			47,014
	Richardson, Kasey	Senior Women's Administrator			4,000
	Richardson, Kasey	Assoc. Athletic Dir for Internal Operations			49,920
	Strickland, Darius	Asst Dir Athletics for Facilities & Game Oper			40,000
	Watkins, Marae	Athletic Insurance Admin/Asst Ath Trainer			40,000
					328,285
Sports Inform	ation	20-1011-5020			
Sports morm	Pumphrey, Jacob	Director			42.000
					42,000
	Rackley, Nicholas	Asst Director of Athletic Communications			30,000 72,000
		00 4040 5000			
Football		20-1012-5020	= 0		
	Adams, Chad	Assistant Coach	50	NTT	26,000
	Cunningham, Robert	Assistant Coach	50		17,506
	Keopple, Bill	Head Coach	50	NTT	48,785
	Keopple, Landon	Assistant Coach	50	NTT	26,135
	Moore, Eriq	Assistant Coach			35,000
	Pittman, Rashad	Assistant Coach	50	NTT	17,500 170,926
					170,320
Men's Basket		20-1013-5020			
	Anderson, David	Assistant Coach	50		17,468
	Sharpe, Andrew	Head Coach	50	NTT	37,107
					54,575
Baseball		20-1014-5020			
	Anderson, Adam	Assistant Coach	57	NTT	19,292
	Pettigrew, Justin	Head Coach	50	NTT	36,293
	Stover, Brandon	Assistant Coach	50		21,150
			00		76,735
					10,100

<u>Department</u>	Name	Account # / Position	<u>%</u>	Tenure	<u>Salary</u>
Women's Bas	sketball	20-1016-5020			
	Collins, Adam	Head Coach	50	NTT	35,500
	Fleming, Danielle	Assistant Coach	50		17,500
	riennig, Barnene		00		53,000
Volleyball		20-1017-5020			
Volleyball	Partridge, Lindsey	Head Coach	50	NTT	25,000
	Faitiluge, Linusey		50		25,000
Men's Tennis		20-1018-5020			
	Owen, Joseph	Head Coach	50		25,000
Men's Golf		20-1019-5020			
	Sanders, Ben	Head Coach	25		9,993
	Ganders, Den		20		3,335
Athletic Train		20-1020-5020			
	Cole, Kenneth D	Director	50	NTT	35,752
Rodeo		20-1022-5020			
	Hayes, William	Head Coach	25		16,544
Men's Crosso		20-1023-5020			
	Banks, Alonzo	Assistant Coach	50		19,100
	Servis, Timothy	Coach	28		17,669
					36,769
Softball		20-1027-5020			
001000	Anderson, Jason	Head Coach	50	NTT	37,394
	English, Kayla	Asst Coach/Coord. of Student Engagement		NTT	38,954
					76,348
		20-1029-5020			
women's Cro	sscountry/Track	Assistant Coach	50		10.100
	Banks, Alonzo Servis, Timothy		50 28		19,100 17,669
		Coach Assistant Coach	20		
	Whalen, Chelsen	Assistant Coach			30,000 66,769
					,
Women's Gol		20-1032-5020			
	Sanders, Ben	Head Coach	25		9,993
Women's Ter	inis	20-1035-5020			
	Owen, Joseph	Head Coach	50		25,000
JV Softball		20-1036-5020			
	Goad, Brooke	Assistant Coach			30,000
					30,000
Student Hous	ing	20-2000-5020			
	Boswell, Chris	Assistant Director of Housing for Facilities			45,000
	Cunningham, Robert	Residence Hall Monitor	50		17,506
	Ford, Jennifer	Asst. Dir of Housing for Operations & Events			32,005
	Martin, Sandra	Dean of Students for Housing			81,624
	Stout, Brad	Dir-Univ Emerg Sys/Student Affairs Facilities			59,560
	Walker, Trysta	Assignments & Data Management Coordinator	ſ		30,600
	Various (9)	Hall Director (9)			54,000
					320,295

<u>Department</u>	<u>Name</u>	Account # / Position	<u>%</u>	<u>Tenure</u>	<u>Salary</u>
Reynolds Cer	ater	20-5021-5020			
Reynolds Cel	Duke, Victor	Director			49,429
		Director			49,429
Story Arena		20-5030-5020			
	Springer, Hannah	Story Arena Manager			35,700
Health Servic		20-8011-5020			
Health Servic		Director			70.000
	Hanson, Susan				72,828
	Pletcher, Shelly	Nurse			52,020
	Riggins, Cami	Nurse			44,627
					169,475
Summer Ban	d	20-9082-5020			
	Wilson, J P	Director		NTT	7,221
Trap Shooting	~	20-9405-5020			
Trap Shouling	9 Unfilled				00.000
	Unfilled	Coach (half-time)			20,000
Columbia Res	sidence Hall	58-2023-5020			
	Various	Hall Director			6,000
Magnolia Res	sidanca Hall	58-2025-5020			
Magnolia Res	Various	Hall Director			6,000
	Vallous				0,000
Arkansas Res	sidence Hall	58-2027-5020			
	Various	Hall Director			6,000
Total Auxilia	ry				1,732,809
Total Educat	ional & General and Auxiliary	/			8,160,783
	-				
Assessment S		11-3501-5020			
	Keith, Kim	Training & Evaluation Coordinator		NTT	4,500
Total Educat	ional & General-Designated				4,500
					•

<u>Department</u>	Name	Account # / Position	<u>%</u>	Tenure	<u>Salary</u>
Restricted D	epartments & Grants: *				
	hool Rsrc Grant				
	Brech, Robert	Director of Legal Services			127,000
	Brunell, Nathalie	Finance Specialist			85,500
	Chance, Teresa	Common Core Specialist			108,000
	Gattis, Brenda	Administrative Assistant			49,000
	Hanlon, Kathleen	Finance Specialist			100,000
	Ketcham, Joanna	Administrative Assistant			61,000
	McFarland, Catherine	Communications Director			74,675
	McRae, Scott	Finance Specialist			82,000
	Rich, Kenneth	Director of Finance Services			135,000
	Saracini, Michael	Instructional Technology Specialist			67,310
	Smith, Daniel	Executive Director			200,000
	Todd, Lisa	Director of Education			135,000
	Walter, Alexis	Staff Attorney			100,000
	Walters, Lisa	Office Manager			69,846
	Wells, Jennifer	Staff Attorney			61,800
	Wells, Kendal	Director of Technology			115,360
	Williams, Jeana	Assoc Dir of Education			95,500
					1,666,991
Education Re	enewal Zones				
	Guevara, Roger	Director		NTT	73,765
Small Rusing	ss Dev Center				
	Cribb, Kristen	Business Consultant	58		20,408
	Morton, Janell	Director	62		34,592
	Morton, Janen		02		<u> </u>
Student Supp	ort Services				
Olucent Oupp	Kindle, Lavana	SI Coordinator			32,148
	Stone, Nancy M	Assistant Director	87.5		43,448
	Walker, Eunice	Trio Director	07.5		71,704
	Unfilled	Tutor Coordinator	50		15,300
					162,600
Title IV-E					
	Keith, Kim	Training & Evaluation Coordinator		NTT	56,430
	Perry, Lituania	Field Instructor			41,956
	Phelps, Joannie	Field Instructor			49,191
	Turner, Jennifer	Program Coordinator		TT	10,490
	Wilson, Deborah	Program Liaison		T	1,987
					160,054
Talent Searcl	n				
	Davis, Kizmet	Education Specialist			31,620
	Manning, Stephanie	Director			55,960
	Walton, Jarrin	Education Specialist			32,640
					120,220
					·

Department	Name	Account # / Position	%	Tenure	Salary
Upward Boun	d				
	Iverson, Mary	Student Dev. Coordinator			34,629
	Oston, Simeon	Tutor Coordinator			35,012
	Standoak, Dorothy	Assistant Director			41,820
	Williamson, Carla	Director			54,707
					166,168
Upward Boun	id II				
	Collier, Jamie	Assistant Director			44,859
	Iverson, Mary	Student Dev. Coordinator			1,823
	Williamson, Carla	Director			5,470
	Willis, Khadejah	Outreach Counselor			30,600
					82,752
Total Restric	ted Departments & Grants	3			2,487,550
*Contracts su	bject to grant approval.				
*Contracts in	the Restricted Departments	may have different fiscal years.			
*Contracts als	so subject to grant continuar	nce.			
Total Admini	strative Salaries				\$ 10,652,833

<u>Department</u>	<u>Name</u>	Account # / Position	<u>%</u>	<u>Salary</u>
Rankin College	e of Business	10-1110-5015		
	Underwood, Tami	Administrative Specialist III		\$ 26,823
		40.4040.5045		
College of Edu	Blake, Cynthia	10-1210-5015 Administrative Specialist III		28,773
	Diake, Cynthia			20,773
Teacher Educa		10-1211-5015		
	White, Mary	Administrative Specialist III	50	13,680
Admiss, Field	Exp, & Licensure	10-1212-5015		
	Labit, Leigh Ann	Administrative Specialist II		22,264
Counseling an	d Prof Studies	10-1214-5015		
	White, Mary	Administrative Specialist III	50	13,680
HKR		10-1221-5015		
	Woodard, Marianne	Administrative Specialist I		21,252
College of Libe	eral & Perf Arts	10-1310-5015		
	McLaughlin, Angela	Administrative Specialist III		27,104
		•		
Transitional St		10-1324-5015		
	Childs, Ember	Administrative Specialist I	50	9,620
Behavioral/Soc	cial Sciences	10-1332-5015		
	Collins, Angela	Administrative Specialist I		20,016
College of Sci		10-1410-5015		
	Hickson, Stacey	Administrative Specialist III		26,824
	Talley, Virginia	Administrative Specialist I		19,636 46,460
				10,100
Agriculture		10-1411-5015		
	Unfilled	Agriculture Technician		21,012
Nursing		10-1413-5015		
. tai oin ig	Durham, Danielle	Administrative Specialist II		22,250
		10 1 100 5015		
Math & Compu	Sargent, Scharlicia	10-1432-5015 Administrative Specialist II		04.007
	Sargent, Schanicia			21,827
School of Grad	duate Studies	10-1510-5015		
	Fries, Ashley	Administrative Specialist I		20,000
Library		10-4010-5015		
Library	Howard, Holli	Instruction/Public Services Librarian		28,032
	Knight, Tanya	Library Technician		23,882
	Lee, Elizabeth	Library Technician		22,932
	Rasberry, Kayla	Library Technician		23,171
				98,017
Farm/Dairy		10-4300-5015		
. Shiri Duny	Kelley, Rita	Administrative Specialist I	50/PT	12,022
				_,

<u>Department</u>	<u>Name</u>	Account # / Position	<u>%</u>	<u>Salary</u>
SAU Aquatic C		10-4350-5015		00.077
	Ray, Terry	Aquatic Center Coordinator		23,377
Information Te	ch Srvcs M&S	10-4523-5015		
	Childs, Daniel	Desktop Services Technician	75	24,269
	Gardner, William	Desktop Services Technician	50	16,410
	Gray, John	Applications Programmer		36,265
	Lamb, Kenneth	PC/Telecommunications Technician		42,560
	McDonald, Matthew	Senior Desktop Analyst	50	22,712
				142,216
Technology Co	omputer Lab	10-4530-5015		
Technology Co	Childs, Daniel	Desktop Services Technician	25	8,090
	Gardner, William	Desktop Services Technician	50	16,411
	McDonald, Matthew	Senior Desktop Analyst	50	22,712
			50	47,213
				<b>,</b> –
Advising Cente		10-4570-5015		
	Hall, Elizabeth	Administrative Specialist II		26,247
Student Life		10-5100-5015		
	England, Jennifer	Administrative Specialist III		25,268
				20,200
Student Activit	ies	10-5110-5015		
	Carrothers, Kathy	Administrative Specialist II		26,247
Department of	Career Services	10-5300-5015		
Department of	Dunham, Jake	Career Services/Early Intervention Specialist	50	11,000
	Dunnann, bako		00	11,000
Testing / Disat		10-5310-5015		
	Keith, Kristen	Testing Coordinator		30,600
Counseling Se		10-5311-5015		
	Basinger, Rhonda	Administrative Specialist I		20,000
	Dasinger, Khohaa			20,000
Early Intervent	tion Services	10-5318-5015		
	Dunham, Jake	Career Services/Early Intervention Specialist	50	11,000
Financial Aid		10-5400-5015	_	
i mancial Alu	Berry, Sharee	Financial Aid Analyst		29,836
	Cassidy, Shelley	Administrative Specialist II		29,830
	Moore, Essie	Fiscal Support Supervisor		29,836
	Moore, Kimberly	Financial Aid Counselor		32,640
	Mullins, Vicki	Financial Aid Analyst		29,836
	O'Neal, Jodi	Financial Aid Analyst		32,180
	Prater, Kimberly	Financial Aid Analyst		29,836
	Tinnell, Ellen	Financial Aid Specialist		29,251
				241,301
			-   -  -	, ,

<u>Department</u>	Name	Account # / Position	<u>%</u>	<u>Salary</u>
Business Offic	e	10-5425-5015		
	Richardson, Tara	Fiscal Support Specialist		29,779
	Snowden, Bria	Fiscal Support Technician/Cashier		23,562
	Watson, Ashala	Fiscal Support Specialist		27,000
	White, Michael	Student Account Specialist		30,294
	Unfilled	Fiscal Support Specialist		22,500
				133,135
Enrollment Sei	vices	10-5500-5015		
	Feemster, Julie	Administrative Specialist I		20,400
	Malone, Alta	Administrative Specialist I		23,882
	Watson, Karen	Administrative Specialist III		30,675
				74,957
Office of Int'l S	tudente.			
Since of Int I S		10-5505-5015		05 770
	Barnes, Rebekah	Administrative Specialist III		25,773
Registrar		10-5600-5015		
-	Grippo, Marisa	Registrar Assistant II		34,000
	Sharpe, Amanda	Assistant Registrar		34,919
	White, Jill	Administrative Specialist III		25,560
				94,479
Agency Transf		10-6001-5015		
	Gorman, Heather	Administrative Specialist II		22,500
President		10-6110-5015		
	Davis, La'Tricia	Assistant to the President		45,071
VP Academic	Affairs	10-6120-5015		
	Childs, Ember	Administrative Specialist I	50	9,620
	Crisp, Keisha	Assistant to the VPAA		34,670
				44,290
VP Finance		10-6135-5015		
VI I IIIalice	Torrence, Barbara	Accounting Tech/Adm Spec III		29,838
		Accounting Tech/Adm Spec m		29,030
VP Student Affairs		10-6140-5015		
	Askew, Arvia L	Administrative Assistant II		54,899
	Plummer, Amy	Admin Specialist II/Stud Affairs Proj. Coord.	75/PT	25,340
				80,239
Office of Accou	unting	10-6200-5015		
	Haltom, Jeanne	Grant Accountant		36,960
	Johnson, LeShan	Accountant		40,656
				77,616
Human Resou		10-6300-5015		
i iuiiiaii Resou	Williams, Patricia	HR Specialist		28,728
				20,720
Office of Purch		10-6305-5015		
	Austin, Phyllis	Fiscal Support Specialist		30,328
	Banks, Debra D	Purchasing Specialist		47,972
	Campbell, Halee	Purchasing Specialist		32,032
	Pennington, Kristy	Purchasing Asst/DPS Manager		32,640
				142,972

<u>Department</u>	<u>Name</u>	Account # / Position	<u>%</u>	<u>Salary</u>
Talankana Fa		40.0040.5045		
Telephone-En		10-6312-5015		00.000
	Moore, Verna	Switchboard Operator		20,226
Motor Pool		10-6320-5015		
	Richerson, Neal	Skilled Tradesman (Mechanic)		38,589
				00,000
Police		10-6330-5015		
	Austin, William	MCIS Bldg Fac./Bldg Security Spec.		25,773
	Avery, James	Public Safety Officer		48,445
	Crudup, Arvie	Public Safety Officer		35,700
	McMahen, Charles	Public Safety Officer/Detective		43,245
	O'Dell, Gary R	Administrative Specialist III		36,458
	Phillips, Clint	Public Safety Officer		36,915
	Rasberry, Rodney	Public Safety Officer		39,688
				266,224
Deline Dublin (	Defet:	10 0224 5045		
Police-Public S		10-6331-5015		04.000
	Unfilled	Public Safety Officer		34,680
Administrative	Technology	10-6400-5015		
	Riggins, Pam	Software Support Specialist/Programmer		49,854
				.0,001
Alumni		10-6410-5015		
	Unfilled	Administrative Specialist I		22,500
SAU Foundation		10-6420-5015		
	Owen, Patricia	Accounting Tech		35,512
	Williams, Brooke	Data Base Manager		30,713
				66,225
Development		10-6421-5015		
Development	Waters, Angie	Administrative Specialist II		27,440
	Waters, Angle			27,440
Communicatio	ns (Web)	10-6439-5015		
	Unfilled	Social Media Coordinator		24,684
				,
Communicatio	n Center	10-6440-5015		
	Hall, Derek	Administrative Specialist I		22,693
	Marsh, Daniel	Communication Assistant		36,608
	Unfilled	Graphic Design Specialist		21,280
				80,581
Diant Astroits' (	ration	10 7100 5015		
Plant Administ	Almond, Betty	10-7100-5015		25 260
	Finney, Charles	Administrative Specialist III Special Assistant		25,268
	Plafcan, Penny	Administrative Specialist III		32,861 25,268
	Williams, Kerri	Shipping/Receiving Coordinator		30,663
				114,060
				11 <del>1</del> ,000
Building Maint.		10-7200-5015		
<u></u>	Labit, Keith	Skilled Trades Supervisor		44,909

Department	Name	Account # / Position	%	<u>Salary</u>
Carpentry		10-7210-5015		
	Butcher, Justin	Apprentice Carpenter		25,268
	Garrison, Troy	Skilled Tradesman		29,836
	Johnson, Edgar	Maintenance Coordinator		44,909
	Stohler, Aaron	Journeyman Tradesman		36,582
	Walker, Adrian	Skilled Tradesman		29,251
				165,846
Electrical		10-7215-5015		
	Goodner, Thomas	Electrical Specialist		29,836
	Marlar, Jay	Skilled Trades Supervisor		39,600
				69,436
		10 7005 50/5		
Painting		10-7225-5015		00.054
	Callahan, Mark	Skilled Tradesman		29,251
	Jones, Robert	Skilled Trades Supervisor		45,365 74,616
				74,010
Plumbing		10-7230-5015		
ag	Bailey, Eric	Maintenance Assistant		33,210
	McKamie, Robert	Equipment Mechanic		22,919
				56,129
				,
Custodial		10-7300-5015		
	Hudman, Brenda	Skilled Trades Supervisor		30,713
	Whatley, Mary Ann	Institutional Services Assistant		20,458
				51,171
Grounds		10-7500-5015		
	Fantini, Carmen	Maintenance Assistant		24,951
	Hicks, Natarsha	Maintenance Assistant		20,788
	Merrell, Kelly A	Heavy Equipment Operator		32,384
	Pressley, John	Maintenance Assistant		20,788
	Taylor, Steven	Skilled Trades Supervisor		33,252
	Tripp, Delmer	Landscape Assistant		19,240
	Wallace, Brent	Maintenance Assistant		24,024
	Wilkerson, Brian	Maintenance Assistant		20,788
	Williamson, Douglas	Maintenance Assistant		20,788
	Unfilled	Equipment Operator		20,788
				237,791
I otal Education	onal & General			3,273,828
Athletic Admin	istration	20-1010-5015		
	Disotell, Lynn	Fiscal Support Technician		30,499
				00,100
Student Housi	ng	20-2000-5015		
	Wright, Lillie	Student Housing Specialist		28,481
Post Office		20-7011-5015		
	Goodwin, Kathy	Mail Services Coordinator		21,662
	Smith, Lea	Administrative Specialist I		20,000
				41,662

Department	Name	Account # / Position	%	Salary
Department	Manne		<u></u>	<u>Oalary</u>
Health Services		20-8011-5015		
	Carter, Jonni	Administrative Specialist II		22,264
Bray		20-9011-5015		
	Marsh, Daniel	Advisor		2,000
<b>Total Auxiliary</b>	,			124,906
<b>Total Educatio</b>	nal & General and Auxilia	iry		3,398,734
Assessment So		11-3501-5015		
	Bragg, Lindsay	Administrative Specialist II		4,500
Total Educatio	nal & General-Designated	1		4,500
Grants: *				
Education Rene				
	Jenkins, Rachel	Administrative Specialist II		22,000
Student Suppor				
	Rogers, Connie	Administrative Specialist II		22,932
Title IV-E	Des est d'a de su			45.055
	Bragg, Lindsay	Administrative Specialist II		15,355
Talent Search				
Taleni Search	Smith, Sandra	Administrative Specialist I		20,226
	Siniuri, Sanura			20,220
Upward Bound	1			
opward bound	Morris, Peggy	Administrative Specialist II	87	19,977
	Morris, r eggy		0/	10,077
Upward Bound				
-price Bound	Morris, Peggy	Administrative Specialist II	13	2,985
				_,000
Total Grants:				103,475
*Contracts subj	ect to grant approval.			, -
		nay have different fiscal years.		
	subject to grant continuand			
Total Classifie	d Salaries			\$ 3,506,709
				· · ·