



Office of the President

MEMORANDUM

TO: Board of Trustees

FROM: Dr. Trey Berry, President

DATE: May 17, 2018

RE: 2018 - 2019 Operating Budget Overview

The budget for the Southern Arkansas University Magnolia campus is submitted for your review and approval.

Tuition is \$3,420 per semester for full-time undergraduate students, enrolled in 15 hours, plus a \$12.50 per credit hour computer technology fee, a \$5 assessment fee, a \$5 publication fee, a \$4 per credit hour activity fee, an \$8 document fee, a \$3 per credit hour health fee, a \$19 per credit hour facility fee, a \$2.50 per credit hour library fee, a \$5 per credit hour student recreation fee, a \$1 per credit hour student activity enrichment fee, a \$10 per credit hour public safety fee, and a \$3 per credit hour academic enrichment fee. The \$3,420 includes an \$18 per semester hour athletic fee for all full time and part time, on campus students. Students enrolled in over 15 credit hours will be assessed a per credit hour rate of \$100 on the additional credit hours.

The in-state tuition increase for 2018-19 includes a:

No increase in undergraduate tuition and an 2.82% per credit hour increase in graduate tuition

These tuition/fee rate changes result in a 3.95% increase for students taking 15 credit hours per semester.

The requested room and board charges for 2018-19 will be \$3,070 per semester for traditional housing and a continuous dining meal plan, which is a 4.03% increase.

The room portion of these revenues will help fund student housing renovations and the increased costs of operation. The board increase is a reflection of the increased cost to the university from our food service contractor.

Memorandum/Board of Trustees May 17, 2018 Page 2

Based on the above requests the total cost of attendance for students enrolled in 15 credit hours a semester will increase by:

3.95% Tuition/Fees (Off-Campus students)

3.99% Tuition/Fees / Room and Board (On-Campus students)

Budget income estimates employ the following data and assumptions:

- 1. Tuition and student fee projections are based on current enrollment with the full amount of the tuition computed in the figures.
- 2. The total state funding for fiscal year 2018-19 is anticipated to be \$17,411,720, which includes one-time amount of 332,121.
- 3. Auxiliary revenues reflect additional funds from cafeteria sales due to increased residence hall capacity.
- 4. Other revenues remain relatively constant.

Budget expenditures are driven by:

- A reserve to fund a one-time salary adjustment of 2% for classified and non-classified employees has been included. A limited amount of funds have been budgeted to fund promotions and tenure.
- 2. Fringe benefits have been adjusted to reflect current year savings from our self-funded insurance plan.
- 3. Other major enrollment-based changes were found in scholarships and food service contracts.
- 4. The University makes up the difference between the endowed income and the actual amount of tuition from the endowed scholarship program.
- Debt service decreased due to the consolidation and restructuring of the 2005B, 2007, 2012, and 2013C issues.
- 6. The remaining changes are small adjustments based on changing conditions in specific departments and in efforts to streamline operations.

The total proposed operating budget for Educational & General and Auxiliary funds for Southern Arkansas University in Magnolia is \$70,715,899.

1010011 2010 2010		
Undergraduate Tuition (per hour)	In-state \$228	Out-of-state \$365
Total Full-time Undergraduate Student (15 hours) Tuition Rate for Each Hour Above 15	\$3,420	\$5,475 \$100
Graduate Tuition (per hour)	\$285	\$437

All tuition fees for the fall and spring semesters include an athletic fee of \$18 per credit hour. Students are considered full-time when taking 12 hours - fee based on hourly rate.

The following fees apply to both in-state and out-of-state students:

Transaction Fee\$2

Undergraduate Application Fee\$15

Tuition 2018-2019

Mandaton: Foca (nor hour)		Summer
Mandatory Fees (per hour) Academic Excellence Fee	Fall/Spring	\$3
	* *	* -
Activity Fee^		\$4 \$1
Activity Enrichment Fee^ Computer Technology Fee^		\$12.50
Facility Fee^		\$12.50 \$19
Library Fee^		\$2.50
Public Safety Fee^		\$2.50 \$10
Recreation Fee^		
Student Health Fee^	* * *	\$5 \$3
Student Health Feer	φο	φο
Flat Rate Mandatory Fees	Fall/Spring	Summer
Assessment Fee		N/A
Document Fee^	\$8	\$8
Publication Fee^	\$5	N/A
Flat Rate Non-Mandatory Fees	Fall/Spring	Summer
Course Change Fee (per transaction)		\$10
Late Registration Fee (per semester)^		\$50
Vehicle Registration Fee (annual)^		\$15*
Student Teaching Fee		N/A
Other Student Initiated Fees	Fall/Spring	Summer
Applied Music Fee - 1 hour		\$40
Applied Music Fee - 2 hours		\$60
Career Class Assessment Fee	The state of the s	N/A
Choir Fee (choir members only)		N/A
Compressed Video Fee		\$50
Deferred Payment Plan Fee		\$40
Engineering Course (per hour)		\$25
Freshman Orientation (BAM registration)		\$60
Graduate School Counseling Fee		\$30
Graduate School Application Fee		\$25
Graduate School Late Application Fee		\$100
Graduation Fee (graduate)		\$110
Graduation Fee (undergraduate)		\$100
Graduation Late Fee^	•	\$50
International Student Admission Fee		\$90
Laboratory Fee (per lab, non-science)		\$10
Laboratory Fee (per lab, science)		\$30
Late Payment Fee^		\$60
Live Text Fee (one time)^		at cost
	\$35	\$35
Musical Instrument Usage Fee		A = -
Nursing Course Fee (per hour)	\$20	\$20
Nursing Course Fee (per hour)	\$20 \$100	\$100
Nursing Course Fee (per hour)	\$20 \$100 \$4	\$100 N/A
Nursing Course Fee (per hour)	\$20 \$100 \$4 \$45	\$100

Refund Percentage Brackets

Fall	
80%	August 25 - September 5
60%	September 6 - September 12
40%	September 13 - September 19
20%	September 20 - September 26

Spring

80%	. January 12 - January 23
60%	. January 24 - January 30
40%	January 31 - February 6
20%	February 7 - February 13

Winter and Spring Intersessions

100%	. 1st day of class
50%	.2 nd day of class
No refund after 2 nd day of class	8

Summer and Long Summer

80%	1st - 2nd day of class
60%	3rd - 4th day of class
40%	5 th - 6 th day of class
20%	7th - 8th day of class

Sub Terms with Fall and Spring

100%	1st - 3rd day of class
80%	4 th - 6 th day of class
60%	7 th - 9 th day of class
40%	10th - 12th day of class
20%	13th - 15th day of class

Registration Fees

Tuition and Fees are not payable in installments for summer or intersession terms.

Fall Term

All registration and course fees for those advance registering for Fall 2018 are due by August 29, 2018.

Spring Term

All registration and course fees for those advance registering for Spring 2019 are due by January 16, 2019.

Notice

\$15

The University reserves the right to change the amounts of fees, on-campus meals, and housing charges or to add new charges at any time such action is deemed necessary.

Book charges are not included in the above fees.



SOUTHERN ARKANSAS UNIVERSITY™ Housing and Board Rates

Housing Rates 2018-2019

Traditional Residence Halls	Fall / Spring (per term)	Summer (per term)
Bussey Hall	\$1,555	\$502
Greene Hall	\$1,555	\$502
Harrod Hall	\$1,555	\$502
Honors Hall South	\$1,555	\$502
Talbot Hall	\$1,555	\$502
Talley Hall	\$1,555	\$502

Fall and spring semesters - Private rooms are an additional \$550 per semester when available. Summer semester - Private rooms are an additional \$175 per ive-week session when available.

Suite-style Residence Halls Fincher Hall	Fall / Spring (per term) \$1,939	Summer (per term) \$625
Honors Hall North	\$1,939	\$625
University Hall	\$1,939	\$625
Hybrid-style Residence Halls	Fall / Spring (per term)	Summer (per term)
Columbia Hall	\$1,994	\$643
Magnolia Hall	\$1,994	\$643
Eichenberger Hall	\$1,994	\$643
Burns-Harsh Hall	\$1,994	\$643
Apartments	Fall / Spring (per term)	Summer (per term)
University Court	\$4,228	\$1,112
University Village (per bed)		
2 bdrm / 9 month lease	\$3,361	\$1,067
	+-,	Ψ1,001
2 bdrm / 12 month lease	\$3,011	\$1,029
2 bdrm / 12 month lease 2 bdrm Early (12 in 9)		
	\$3,011	\$1,029
2 bdrm Early (12 in 9)	\$3,011 \$3,715	\$1,029 N/A
2 bdrm Early (12 in 9) 4 bdrm / 9 month lease	\$3,011 \$3,715 \$3,029	\$1,029 N/A \$961
2 bdrm Early (12 in 9) 4 bdrm / 9 month lease 4 bdrm / 12 month lease	\$3,011 \$3,715 \$3,029 \$2,679	\$1,029 N/A \$961 \$916
2 bdrm Early (12 in 9) 4 bdrm / 9 month lease 4 bdrm / 12 month lease 4 bdrm Early (12 in 9)	\$3,011 \$3,715 \$3,029 \$2,679 \$3,265	\$1,029 N/A \$961 \$916 N/A

Deferred Payment Plan Dates Fall 2018

by August 29, 2018** by September 14, 2018 by October 12, 2018 by November 9, 2018

Spring 2019

by January 16, 2019*** by February 15, 2019 by March 15, 2019 by April 12, 2019

Board Options 2018-2019

(Students living in residence halls and apartments must choose a board plan.)

Residence Halls Board Options:

Traditional and suite-style residents must choose one of the following:

Platinum Total Access	Fall/Spring (Per Term) \$1.565	Summer (Per Term) N/A
(Unlimited plus \$150 DB)	φ1,505	N/A
Gold	\$1,515	N/A
(10 meals per week plus \$165 DB)		
Silver Total Access	\$1,515	\$400
(Unlimited plus \$100 DB - fall/spring only)		

University Village and University Court Board Options:

UV and UC residents must choose one of the	following:	
Option 1	.\$450	N/A
(All DB)		
Option 2	.\$550	N/A
(All DB; additional \$25 added to account for	total of \$575 l	DB)
Option 3	.\$814	N/A
(5 meals per week plus \$185 DB)		

Option 4

Any of the Residence Halls Board Options listed above

Commuter Meal Options

Commuter 50	MP w/\$10	0 DB	. \$468
Commuter 30	MP w/\$50	DB	.\$277
Commuter 20	MP w/\$25	DB	.\$180

Declining Balance (DB)

Declining Balance dollars work on the same principle as bank debit cards. Each time you make a food purchase with your DB card, the total cost of your food purchase is subtracted from the dollar balance in your account. DB dollars carry over from the fall to the spring semester.

For dining hours, visit our website: www.SAUmag.CampusDish.com



SAU Residence Halls

SAU residence halls are available for housing full-time students during the fall and spring semesters and summer sessions in which they are enrolled. As requested by the students, the plan allows students to have the privilege of continuous dining during the fall and spring semesters. Continuous dining allows a student to eat in the dining hall during the time from 7 a.m. to 9 p.m. (except for two brief periods reserved for cleaning).

Temporary housing is provided during holidays and between semesters and terms for international students, for students who are unable to travel to their homes, and for students working locally for a fee of \$15 per night.

Students may pay the entire room and board costs at the beginning of each semester or in five installments, the first of which is due at the beginning of each semester. Room and board for each summer session is due at the beginning of each summer session.

100 East University | Magnolia, AR 71753 | (870) 235-4040 | (800) 332-7286 | www.**SAU**mag.edu

^{**} Advance registered students must pay by August 29, 2018

^{***} Advance registered students must pay by January 16, 2019

SOUTHERN ARKANSAS UNIVERSITY COMPARISON OF PRIOR YEAR TO CURRENT YEAR (BUDGET) -27 LINE REPORT FOR THE YEAR ENDED JUNE 30, 2019

		2017-2018		2018-2019	Difference	% of Total
	REVENUE:					_
1	TUITION	\$ 31,695,616	\$	30,410,734	\$ (1,284,882)	-4.05%
2	OTHER STUDENT FEES	6,202,750		7,420,887	1,218,137	19.64%
3	STATE APPROPRIATIONS	16,923,749		17,411,720	487,971	2.88%
4	GIFTS AND GRANTS	1,155,923		1,313,860	157,937	13.66%
5	SALES AND SERVICES	370,460		369,750	(710)	-0.19%
6	OTHER	 144,000		234,050	90,050	62.53%
7	TOTAL E&G REVENUE	56,492,498		57,161,001	668,503	1.18%
8	AUXILIARY REVENUE	 12,598,978		13,554,898	955,920	7.59%
9	TOTAL OPERATING REVENUE	 69,091,476		70,715,899	1,624,423	2.35%
	EXPENDITURES:					
10	SALARIES	23,094,218		23,630,024	535,806	2.32%
11	GRADUATE ASSISTANTS	814,605		753,520	(61,085)	-7.50%
12	STUDENT LABOR	2,124,413		2,070,019	(54,394)	-2.56%
13	EXTRA HELP	378,269		483,745	105,476	27.88%
14	FRINGE BENEFITS	8,542,597		7,604,992	(937,605)	-10.98%
15	SUPPLIES AND SERVICES	8,163,606		9,596,480	1,432,874	17.55%
16	TRAVEL	1,001,671		1,047,688	46,017	4.59%
17	UTILITIES	2,364,945		2,416,753	51,808	2.19%
18	INSURANCE	321,172		260,995	(60,177)	-18.74%
19	SCHOLARSHIPS	11,984,370		13,558,331	1,573,961	13.13%
20	EQUIPMENT	986,988		1,096,163	109,175	11.06%
21	LIBRARY HOLDINGS	557,137		544,537	(12,600)	-2.26%
22	TRANSFER TO (FROM) OTHER FUNDS	1,173,805		1,272,680	98,875	8.42%
23	DEBT SERVICE	4,555,869		3,494,184	(1,061,685)	-23.30%
24	MAINTENANCE & SERVICE CONTRACTS	2,821,974		2,810,788	(11,186)	-0.40%
25	TRUSTEE (HOUSING PROJECT)	 205,177		75,000	(130,177)	-63.45%
26	TOTAL OPERATING EXPENDITURES	 69,090,816		70,715,899	1,625,083	2.35%
27	SURPLUS/(DEFICIT)	\$ 660	\$	_		
		 	<u> </u>			

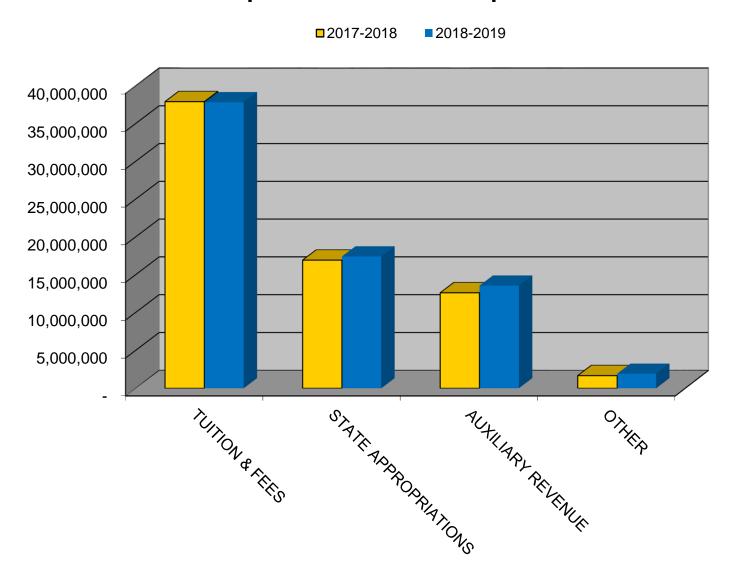
Note: Athletic Fees included in Tuition Revenue.

Line#

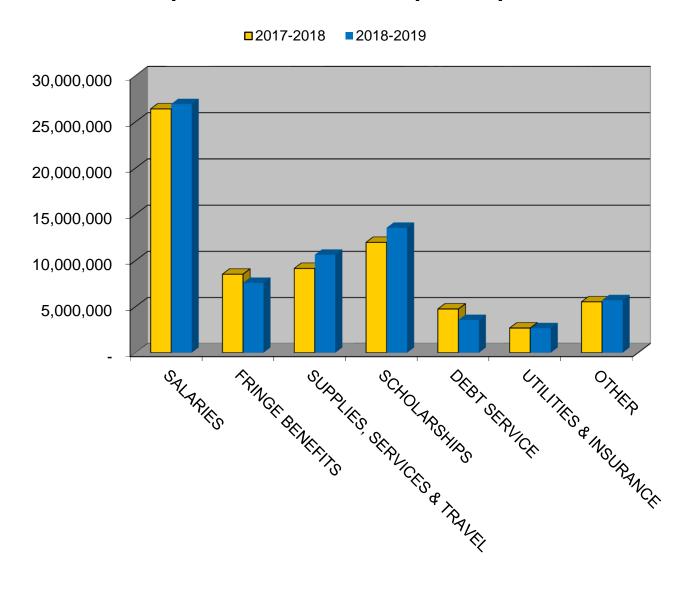
NOTES TO THE 27-LINE REPORT

- 1 Tuition revenue reflects the changing demographic of current students. The decline in the graduate population was offset by an increase in undergraduate students. The shift resulted in a decline in tuition revenue.
- 2 Student fee increases include a technology fee of \$1, a public safety fee of \$7 and an academic enrichment fee of \$3 per credit hour.
- 3 State appropriations from the General Operating Fund is anticipated to increase from the prior year's budgeted amount based on the performance funding model which incentivizes institutions of higher education to improve upon strategic areas for the state's growth. \$155,850 was added to the university's base and \$332,121 will be distributed as one-time funding.
- 5 Gifts and grants increased due to foundation scholarships and changes in award processes.
- Auxiliary revenue reflects a 4% increase in traditional, suite, and hybrid style residence hall rates. Apartment rates have remained constant over the past 10 years, but were adjusted to restructure lease payments to correspond with the length of terms.
- A one-time salary reserve of 2.0% was included in the budget for faculty, administrative, and classified employees. A limited amount of funds have been budgeted to fund promotions and tenure.
- Fringe benefits have been adjusted to reflect current year savings from our self-funded insurance plan.
- The increase in supplies and services is attributable to food service contracts which are generated by enrollment. These expenses were offset by an increase in board rates.
- Scholarships were adjusted to reflect actual expenditures reported during the current fiscal year. As a result of increased undergraduate enrollment, the major change was reflected in Academic Scholarships.
- Debt service decreased due to the consolidation and restructuring of the 2005B, 2007, 2012, and 2013C issues. New educational and general funds will finance the expansion of the education building and band hall. New auxiliary funds will finance renovations in athletic facilities, residence halls and parking lots. Additionally, critical HVAC needs will be addressed.

Comparison of 27-Line Report Revenues



Comparison of 27-Line Report Expenditures

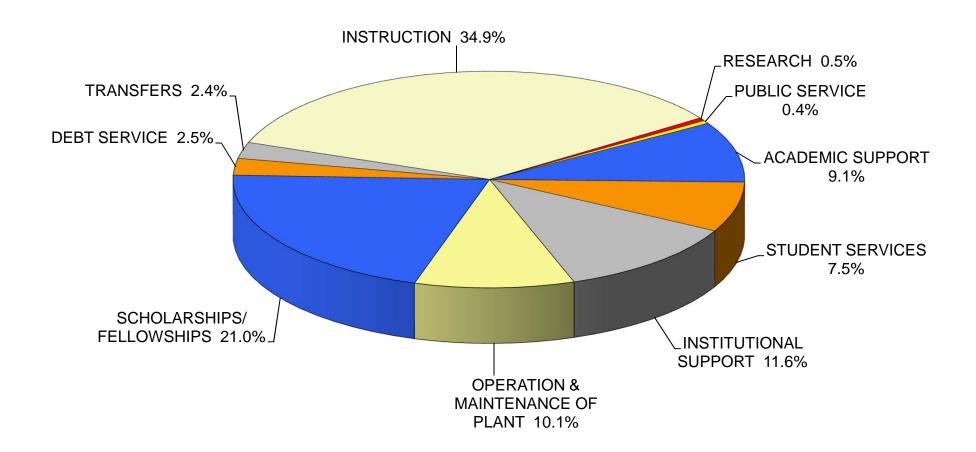


SOUTHERN ARKANSAS UNIVERSITY CURRENT FUND EXPENDITURES -- UNRESTRICTED EDUCATIONAL & GENERAL (BUDGET) MAJOR OBJECT CLASSIFICATION FOR THE YEAR ENDED JUNE 30, 2019

		ı	EXTRA		Е	XPENSE		DEBT	(CAPITAL			
	SALARIES		HELP	BENEFITS	S	UPPLIES	(SERVICE	(OUTLAY	TF	RANSFERS	TOTAL
INSTRUCTION													
TEACHING SALARIES	\$ 11,739,039			\$ 3,893,746									\$ 15,632,785
DEPT. OPERATING EXPENSE	1,592,384	\$	805,765	125,897	\$	646,733			\$	271,300	\$	9,700	3,451,779
OFF-CAMPUS CREDIT	21,908			7,493		3,825		_					33,226
TOTAL INSTRUCTION	13,353,331		805,765	4,027,136		650,558				271,300		9,700	19,117,790
RESEARCH	36,394		3,218	61,715		154,885							256,212
PUBLIC SERVICE	64,108		47,938	23,224		114,943							250,213
ACADEMIC SUPPORT													
LIBRARIES	360,241		82,424	121,572		19,896				600,837			1,184,970
ORGANIZED ACTIVITIES	218,039		173,845	77,233		296,445				25,220			790,782
OTHER ACADEMIC SUPPORT	1,038,924		73,735	352,966		1,234,452		_		322,163	_		3,022,240
TOTAL ACADEMIC SUPPORT	1,617,204		330,004	551,771		1,550,793	,			948,220			4,997,992
STUDENT SERVICES	2,048,106		412,417	694,462		912,638	,	_				43,500	4,111,123
INSTITUTIONAL SUPPORT	3,459,029		262,759	1,177,319		1,570,156	,					5,000	6,474,263
OPERATION & MAINTENANCE OF PLANT								•					
UTILITIES						1,374,251							1,374,251
OTHER OPERATION & MAINTENANCE	1,086,051		129,485	371,854		2,317,215	\$	115,429		40,000			4,060,034
TOTAL OPERATION & MAINTENANCE OF PLANT	1,086,051		129,485	371,854		3,691,466		115,429		40,000		82,945	5,517,230
SCHOLARSHIPS/FELLOWSHIPS					•	11,480,039							11,480,039
DEBT SERVICE						35,000		1,337,715					1,372,715
SUB-TOTAL	21,664,223		1,991,586	6,907,481	2	20,160,478		1,453,144		1,259,520			53,436,432
TRANSFERS													
MANDATORY													
NON-MANDATORY												1,333,453	1,333,453
TOTAL EXPENDITURES & TRANSFERS	\$ 21,664,223	\$	1,991,586	\$ 6,907,481	\$ 2	20,160,478	\$	1,453,144	\$	1,259,520	\$	1,474,598	\$ 54,911,030

EDUCATIONAL & GENERAL EXPENDITURES

For the year ended June 30, 2019

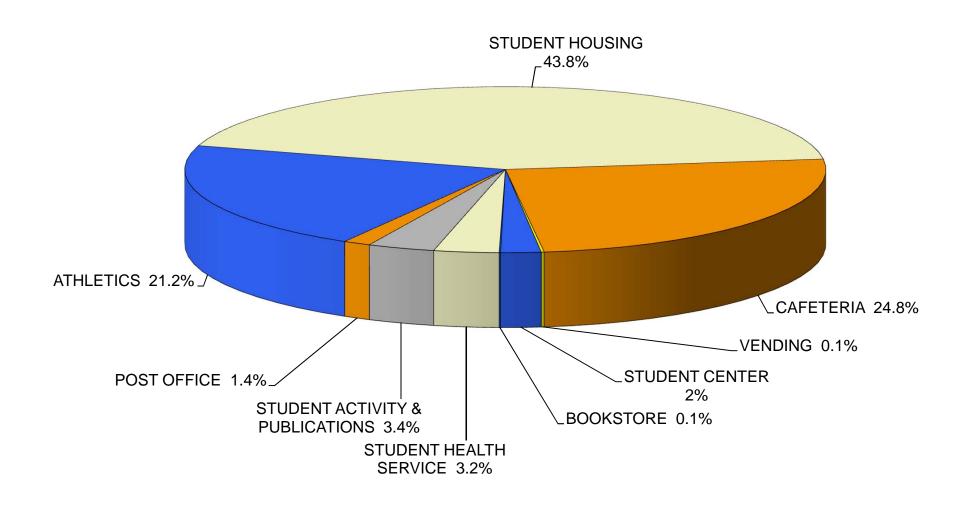


SOUTHERN ARKANSAS UNIVERSITY CURRENT FUND EXPENDITURES -- AUXILIARY (BUDGET) MAJOR OBJECT CLASSIFICATION FOR THE YEAR ENDED JUNE 30, 2019

			EXTRA				EXPENSE		DEBT	CAPITAL			
	SA	ALARIES	HELP	E	BENEFITS	9	SUPPLIES		SERVICE	OUTLAY	TF	RANSFERS	TOTAL
ATHLETICS	\$	1,187,651	\$ 341,711	\$	416,455	\$	2,685,187	\$	-	\$ 68,580	\$	(1,333,453)	\$ 3,366,131
STUDENT HOUSING		372,466	757,940		136,331		2,233,240		2,041,040	200,000		1,107,935	6,848,952
FACULTY HOUSING							7,542	_				_	7,542
CAFETERIA							3,961,565	_				_	3,961,565
VENDING												23,600	23,600
STUDENT CENTER		111,376	109,175		39,237		58,879	_					318,667
BOOKSTORE							11,421	_				_	11,421
STUDENT HEALTH SERVICE		263,425	17,699		93,129		29,959	_		112,600	_	_	516,812
STUDENT ACTIVITY & PUBLICATIONS		9,221	43,624		3,227		477,412	_					533,484
POST OFFICE		21,662	45,549		9,132		140,352	_				_	216,695
SUB-TOTAL		1,965,801	1,315,698		697,511		9,605,557		2,041,040	381,180		(201,918)	15,804,869
TRANSFERS													
TOTAL EXPENDITURES & TRANSFERS	\$	1,965,801	\$ 1,315,698	\$	697,511	\$	9,605,557	\$	2,041,040	\$ 381,180	\$	(201,918)	\$ 15,804,869

AUXILIARY EXPENDITURES

For the year ended June 30, 2019



Account #	Account Title	Amount
10-0000-4000	TUITION-UG-RESSEMESTER	\$ 15,736,744
10-0000-4001	TUITION-UG-RESSUMMER	726,636
10-0000-4002	TUITION-UG-NONRESSEMESTER	6,532,200
10-0000-4003	TUITION-UG-NONRESSUMMER	282,510
10-0000-4004	TUITION-GRADRESSEMESTER	1,621,580
10-0000-4005	TUITION-GRADRESSUMMER	672,600
10-0000-4006	TUITION-GRADNONRESSEMESTER	3,085,657
10-0000-4007	TUITION-GRAD-NONRESSUMMER	1,752,807
10-0000-4090	ATHLETIC FEE	(2,026,800)
TOTAL TUITION		28,383,934
40,0000,4404	0011005 555 1111010	44.000
10-0000-4101 10-0000-4102	COURSE FEE MONOREDIT COURSES	11,900
10-0000-4102	COURSE FEE-NONCREDIT COURSES COURSE FEE-STUDENT TEACHING	17,300
10-0000-4103	COURSE FEE-STUDENT TEACHING COURSE FEE-CHOIR	5,400
10-0000-4104	COURSE FEE-CHOIR COURSE FEE-NURSING	1,400
10-0000-4106	COURSE FEE-NORSING COURSE FEE-GRADUATE COUNSELING	22,300 1,000
10-0000-4108	COURSE FEE-GRADUATE COUNSELING COURSE FEE-LIVE TEXT	192,100
10-0000-4112	SCIENCE LAB FEE	152,100
10-0000-4114	LAB REMEDIATION FEE	2,500
10-0000-4117	ART LAB FEES	1,500
10-0000-4148	OTHER FEE-OFF CAMPUS	11,300
10-0000-4150	OTHER FEE-COURSE CHANGE	31,900
10-0000-4151	OTHER FEE-GRADUATION	162,500
10-0000-4152	OTHER FEE-LATE REGISTRATION	22,400
10-0000-4155	COMPUTER/TECHNOLOGY FEE	1,294,900
10-0000-4157	OTHER FEE-ASSESSMENT FEE	54,495
10-0000-4158	OTHER FEE-LABS	39,000
10-0000-4162	COMPUTER/TECH LIBRARY	56,300
10-0000-4163	COMPUTER/TECH CLASSROOM	112,600
10-0000-4164	DEFERRED PAYMENT PLAN	35,100
10-0000-4165	LATE PAYMENT FEE	37,500
10-0000-4166	OTHER FEE-FACILITY FEE	281,500
10-0000-4167	OTHER FEE-DOCUMENT FEE	87,192
10-0000-4168	OTHER FEE-LIBRARY FEE	225,200
10-0000-4170	FACILITY FEE - CAPITAL IMP	1,857,900
10-0000-4172	STUDENT RECREATION FEE	563,000
10-0000-4175	FRESH ORIENTATION FEES	19,700
10-0000-4177	NURSING COURSE FEE	62,300
10-0000-4178	GRADUATE APPLICATIONS FEES	19,400
10-0000-4179	ENGINEERING COURSE FEE	28,700
10-0000-4180	PUBLIC SAFETY FEE	1,126,000
10-0000-4181	ON-LINE COURSE FEE	534,500
10-0000-4182	REINSTATEMENT FEE	12,100
10-0000-4183	ACADEMIC EXCELLENCE FEE	337,800
TOTAL OTHER	STUDENT FEES	7,420,887

Account #	Account Title	Amount
10-0000-4200	STATE APPRGENERAL OPER.	16,072,947
10-0000-4206	STATE APPREDUC EXCELLENCE	1,338,773
TOTAL STATE A	APPROPRIATIONS	17,411,720
10-0000-4303	FOUNDATION GIFT/GRANT	55,000
10-0000-4305	MAGALE-LIBRARY TRUST	43,225
10-0000-4306	FOUNDATION SCHOLARSHIPS	566,000
10-0000-4310	FEDERAL CWSP	320,000
10-0000-4315	SAU ENDOWMENT INCOME	3,000
10-0000-4316	PROFESSORSHIPS	100,000
10-0000-4340	INDIRECT COST-FEDERAL PROG	160,000
10-0000-4342	INDIRECT COST RECOVERY-OTHER	60,000
10-0000-4344	PELL ADMINSTRATION	6,635
TOTAL GIFTS A	ND GRANTS	1,313,860
10-0000-4405	RENT- EDUC PROP	1,000
10-0000-4435	SALES-AUTO STICKERS	70,000
10-0000-4440	SALES-DISCARDED PROPERTY	2,500
10-0000-4446	SALES-ID REPLACEMENT	7,000
10-0000-4448	REVENUE-COPY SERVICE(NON DEPT)	4,000
10-0000-4459	SALES-MONROE FARM CROPS	130,000
10-0000-4460	SALES-BEEF CATTLE	75,000
10-0000-4466	SALES-MISC, FARM	15,000
10-0000-4480	FINGERPRINT FEE	250
10-0000-4491	INTEREST-INSURANCE	5,000
10-0000-4493	INTEREST-OTHER	60,000
TOTAL SALES A	AND SERVICES	369,750
		<u> </u>
10-0000-4500	FINES-TRAFFIC	30,000
10-0000-4501	FINES-LIBRARY	1,000
10-0000-4502	FINES-RETURNED CHECK	500
10-0000-4503	FINES-LOST LIBRARY BOOKS	750
10-0000-4575	TESTING FEE	3,300
10-0000-4591	SALES TAX REBATES	125,000
10-0000-4599	OTHER INCOME	65,000
10-1422-4530	NATURAL RESOURCE RESEARCH CTR	8,500
TOTAL OTHER	INCOME	234,050
TOTAL OTTILI	TOOME	257,050
TOTAL EDUCAT	TIONAL & GENERAL REVENUE	\$ 55,134,201

Account #	Department	Account Title	Amount
20-0000-4310	AUXILIARY	FEDERAL CWSP	\$ 147,973
20-1010-4090	ATHLETIC ADMINISTRATION	ATHLETIC FEE	2,026,800
20-1012-4477	FOOTBALL	GATE RECEIPTS	20,000
20-1013-4477	MEN'S BASKETBALL	GATE RECEIPTS	3,000
20-1014-4477	BASEBALL	GATE RECEIPTS	5,000
20-1025-4425	CONCESSIONS	SALES-CONCESSION	25,000
20-1027-4477	SOFTBALL	GATE RECEIPTS	2,000
20-2000-4173 20-2000-4427 20-2000-4510 20-2000-4579	STUDENT HOUSING	UV SERVICE FEE CAMPS AND CONFERENCES DEPOSIT FORFEITS HOUSING TERMINATION FEE	106,000 20,000 7,000 5,000
20-2001-4173 20-2001-4411	UNIVERSITY COURT	UV SERVICE FEE RENT-STUDENT APARTMENT	2,500 141,000 143,500
20-2009-4410 20-2009-4413	UNIVERSITY HALL	RENT-RESIDENT HALL RENT-RESIDENCE HALL (SUMMER)	376,000 2,500 378,500
20-2010-4410	HONORS HALL-NORTH	RENT-RESIDENT HALL	264,000
20-2011-4410 20-2011-4413	GREENE HALL	RENT-RESIDENT HALL RENT-RESIDENCE HALL (SUMMER)	480,000 2,500 482,500
20-2012-4410	TALBOT HALL	RENT-RESIDENT HALL	454,000

Account #	Department	Account Title	Amount
20-2013-4410	TALLEY HALL	RENT-RESIDENT HALL	530,000
20-2014-4410	HONORS HALL-SOUTH	RENT-RESIDENT HALL	256,000
20-2015-4410 20-2015-4413	BUSSEY HALL	RENT-RESIDENT HALL RENT-RESIDENCE HALL (SUMMER)	537,000 8,000
			545,000
20-2016-4410 20-2016-4413	HARROD HALL	RENT-RESIDENT HALL RENT-RESIDENCE HALL (SUMMER)	493,000 2,500
			495,500
20-2019-4410 20-2019-4413	FINCHER HALL	RENT-RESIDENT HALL RENT-RESIDENCE HALL (SUMMER)	320,000 28,000
			348,000
20-2022-4410	EFFICIENCY QUAD	RENT-RESIDENT HALL	3,000
20-2027-4410	EICHENBERGER HALL	RENT-RESIDENT HALL	184,000
20-2028-4410	BURNS HARSH HALL	RENT-RESIDENT HALL	320,000
20-2030-4173 20-2030-4411 20-2030-4579	UNIVERSITY VILLAGE	UV SERVICE FEE RENT-STUDENT APARTMENT HOUSING TERMINATION FEE	27,000 1,510,000 5,000
			1,542,000
20-3011-4412	FACULTY HOUSING	RENT-FACULTY HOUSING	15,000
20-4011-4426 20-4011-4428 20-4011-4437	CAFETERIA	SALES-STUDENT MEALS CAFETERIA COMMISSIONS CONTRACT MAINTENANCE REIMBURSE	4,765,280 119,600 51,000 4,935,880
20-4014-4431	VENDING-SNACK	SALES-VENDING SNACKS	4,000

Account #	Department	Account Title	Amount
20-4016-4430	VENDING-COKE/PEPSI	SALES-VENDING DRINKS	50,000
20-5030-4408 20-5030-4425	STORY ARENA	RENT - STORY ARENA SALES-CONCESSION	3,500 4,000
			7,500
20-6011-4420	BOOKSTORE	COMMISSION SALES	240,000
20-7011-4402 20-7011-4478 20-7011-4599	POST OFFICE	RENT - POST OFFICE POSTAGE SALES OTHER INCOME	5,500 120,000 1,250
			126,750
20-8011-4147 20-8011-4471	HEALTH SERVICES	OTHER FEE-STUDENT HEALTH FEE REVENUE-HEALTH SERVICES	337,800 4,000
			341,800
20-9011-4092	BRAY	STUDENT PUBLICATION FEE	54,495
20-9013-4091	STUDENT ACTIVITIES	STUDENT ACTIVITY FEE	450,400
20-9014-4091	ACTIVITY ENRICHMENT FEE	STUDENT ACTIVITY FEE	112,600
TOTAL AUXILIA	ARY REVENUES		\$ 14,652,198
58-0000-4493	PRIVATIZED HOUSING	INTEREST-OTHER	\$ 1,500
58-2023-4410	COLUMBIA RESIDENCE HALL	RENT-RESIDENT HALL	482,000
58-2025-4410	MAGNOLIA RESIDENCE HALL	RENT-RESIDENT HALL	446,000
TOTAL FOR PF	RIVATIZED HOUSING		\$ 929,500
TOTAL E&G AN	ND AUXILIARY AND PRIVATIZED H	OUSING REVENUES	\$ 70,715,899

Account #	Department	Account Title	Amount	
10-0000-5010 10-1113-5010 10-1114-5010 10-1211-5010 10-1221-5010 10-1311-5010 10-1314-5010 10-1331-5010 10-1332-5010 10-1411-5010 10-1413-5010 10-1417-5010 10-1420-5010 10-1425-5010 10-1432-5010 10-1432-5010 10-1433-5010 10-1433-5010 10-1433-5010 10-1433-5010 10-1433-5010 10-1431-5010	CURRENT E & G ACCOUNTING/ECON/FINANCE MANAGEMENT/MARKETING/MIS TEACHER EDUCATION COUNSELING & PROF STUDIES HKR ART PERFORMING ARTS & MASS COMM LANGUAGES HISTORY BEHAVIORAL/SOCIAL SCIENCES AGRICULTURE BIOLOGY NURSING PUBLIC HEALTH ENGINEERING & PHYSICS BIOCHEMISTRY & CHEMISTRY MATH & COMPUTER SCIENCE FRESH. RETENTION COURSES RESIDENTIAL LEARNING COMMUN.	TEACHING SALARIES	\$ 145,50 649,05 954,28 360,68 579,23 674,90 341,95 658,37 805,83 478,33 522,89 415,50 569,43 972,16 65,00 449,02 253,22 1,032,45 21,50 5,10	54 52 53 53 54 55 57 57 58 59 57 58 59 59 59 59 59 59 59 59 59 59
10-1110-5011 10-1210-5011 10-1310-5011 10-1410-5011	RANKIN COLLEGE OF BUSINESS COLLEGE OF EDUCATION COLLEGE OF LIBERAL & PERF ARTS COLLEGE OF SCI & ENGINEERING	SUMMER TEACHING-1ST SUMMER	\$ 43,80 44,84 76,83 52,80 218,28	16 36 02
10-1110-5012 10-1210-5012 10-1310-5012 10-1410-5012	RANKIN COLLEGE OF BUSINESS COLLEGE OF EDUCATION COLLEGE OF LIBERAL & PERF ARTS COLLEGE OF SCI & ENGINEERING	SUMMER TEACHING-2ND SUMMER	\$ 43,80 44,84 76,83 52,80	16 36 02
TOTAL FOR SU	JMMER TEACHING SALARIES		\$ 436,57	
10-1110-5013 10-1210-5013 10-1310-5013 10-1410-5013	RANKIN COLLEGE OF BUSINESS COLLEGE OF EDUCATION COLLEGE OF LIBERAL & PERF ARTS COLLEGE OF SCI & ENGINEERING	OVERLOAD PAY-FALL	\$ 8,500 15,000 12,650 11,500 47,650	00 00 00

Account #	Department	Account Title	ļ	Amount
10-1110-5014 10-1210-5014 10-1310-5014	RANKIN COLLEGE OF BUSINESS COLLEGE OF EDUCATION COLLEGE OF LIBERAL & PERF ARTS	OVERLOAD PAY-SPRING	\$	8,500 15,000 15,050
10-1410-5014	COLLEGE OF SCI & ENGINEERING			11,500
				50,050
TOTAL FOR O	VERLOAD PAY		\$	97,700
		01.400/5/50.041.40/50	•	
10-0000-5015 10-1110-5015	CURRENT E & G RANKIN COLLEGE OF BUSINESS	CLASSIFIED SALARIES	\$	56,250 30,837
10-1210-5015	COLLEGE OF EDUCATION			28,773
10-1211-5015	TEACHER EDUCATION			13,680
10-1212-5015	ADMISS, FIELD EXP, & LICENSURE			22,264
10-1214-5015	COUNSELING & PROF STUDIES			13,680
10-1221-5015	HKR			21,252
10-1310-5015	COLLEGE OF LIBERAL & PERF ARTS			27,104
10-1324-5015	TRANSITIONAL STUDIES			9,616
10-1332-5015	BEHAVIORAL/SOCIAL SCIENCES			20,226
10-1410-5015	COLLEGE OF SCI & ENGINEERING			46,995
10-1411-5015	AGRICULTURE			21,012
10-1413-5015	NURSING			22,264
10-1432-5015	MATH & COMPUTER SCIENCE			18,855
10-1510-5015	SCHOOL OF GRADUATE STUDIES			19,232
10-4010-5015	LIBRARY			98,259
10-4300-5015	FARM/DAIRY			12,022
10-4350-5015	SAU AQUATIC CENTER			23,377
10-4518-5015	INSTITUTIONAL EFFECTIVENESS			19,232
10-4523-5015	INFORMATION TECH SERVICES			136,855
10-4530-5015	TECHNOLOGY COMPUTER LAB			45,721
10-4570-5015	ADVISING CENTER			26,247
10-5100-5015	OFFICE OF STUDENT LIFE			19,232
10-5110-5015	STUDENT ACTIVITIES			27,948
10-5300-5015	EMPLOYMENT RESOURCE CENTER			25,500
10-5310-5015	TESTING/DISABILITY SERVICES			30,600
10-5311-5015	COUNSELING SERVICES			20,000
10-5400-5015	FINANCIAL AID			238,766
10-5500-5015	ENROLLMENT SERVICES			137,599
10-5505-5015	OFFICE OF INTERNATIONAL STU			25,773
10-5600-5015	REGISTRAR			115,060
10-6001-5015	AGENCY TRANSFERS			22,500
10-6110-5015	PRESIDENT			45,071
10-6120-5015	VP ACADEMIC AFFAIRS			44,287
10-6135-5015	VP FINANCE			29,838
10-6140-5015	VP STUDENT AFFAIRS			119,439
10-6200-5015	OFFICE OF ACCOUNTING			303,891
10-6300-5015	HUMAN RESOURCES			28,728
10-6305-5015	OFFICE OF PURCHASING/PAYROLL			140,060
10-6312-5015	TELEPHONE - ENROLLMENT			20,226
10-6320-5015	MOTOR POOL			38,589
10-6330-5015	UNIVERSITY POLICE			321,996
10-6331-5015	POLICE - PUBLIC SAFETY FEE			34,680
10-6400-5015	ADMINISTRATIVE TECHNOLOGY			45,322
10-6410-5015	ALUMNI			19,232
10-6420-5015	SAU FOUNDATION			66,225

Account #	Department	Account Title	Amount	
10-6421-5015	DEVELOPMENT		58,15	53
10-6439-5015	COMMUNICATIONS (WEB)		24,68	
10-6440-5015	COMMUNICATIONS CENTER		55,23	
10-7100-5015	PLANT ADMINISTRATION		114,56	
10-7200-5015	BUILDING MAINT.		44,90	
10-7210-5015	CARPENTRY SHOP		162,52	
10-7215-5015	ELECTRICAL SHOP		69,43	
10-7225-5015	PAINT SHOP		77,03	
10-7230-5015	PLUMBING SHOP		56,12	29
10-7300-5015	CUSTODIAL		61,57	76
10-7500-5015	GROUNDS MAINT.		241,5	73
TOTAL FOR E	DUCATIONAL & GENERAL CLASSIFIED SAL	ARIES	3,620,13	35
20-1010-5015	ATHLETIC ADMINISTRATION		100,13	39
20-2000-5015	STUDENT HOUSING		28,48	
20-5021-5015	REYNOLDS CENTER		26,24	47
20-7011-5015	POST OFFICE		21,66	62
20-8011-5015	HEALTH SERVICES		22,26	64
TOTAL FOR AL	JXILIARY CLASSIFIED SALARIES		198,79	93
TOTAL FOR CL	LASSIFIED SALARIES		_\$ 3,818,92	28
				_
10-0000-5019	CURRENT E & G	CAREER SERVICE BONUS	\$ 60,00	00
10-0000-5020	CURRENT E & G	ADMINISTRATIVE SALARIES	\$ 113,25	50
10-1110-5020	RANKIN COLLEGE OF BUSINESS	ADMINISTRATIVE SALARIES	118,57	
10-1113-5020	ACCOUNTING/ECON/FINANCE		4,50	
10-1114-5020	MANAGEMENT/MARKETING/MIS		9,00	
10-1210-5020	COLLEGE OF EDUCATION		20,00	
10-1211-5020	TEACHER EDUCATION		4,50	
10-1214-5020	COUNSELING & PROF STUDIES		15,00	
10-1221-5020	HKR		12,00	
10-1225-5020	COLLEGE OF EDU-ASSESS-NCATE		2,50	
10-1310-5020	COLLEGE OF LIBERAL & PERF ARTS		91,16	
10-1311-5020	ART		4,50	00
10-1314-5020	PERFORMING ARTS & MASS COMM		50,00	
10-1321-5020	LANGUAGES		4,50	
10-1323-5020	WRITING CENTER		26,64	
10-1324-5020	TRANSITIONAL STUDIES		8,00	00
10-1325-5020	ESL-ENGLISH AS A 2ND LANGUAGE		36,20	04
10-1331-5020	HISTORY		2,50	00
10-1332-5020	BEHAVIORAL/SOCIAL SCIENCES		4,50	00
10-1410-5020	COLLEGE OF SCI & ENGINEERING		131,00	00
10-1411-5020	AGRICULTURE		3,00	00
10-1412-5020	BIOLOGY		4,50	00
10-1413-5020	NURSING		89,6	
10-1420-5020	ENGINEERING & PHYSICS		9,50	
10-1421-5020	BIOCHEMISTRY & CHEMISTRY		7,50	
10-1422-5020	NATURAL RESOURCE RESEARCH CTR		45,84	
10-1432-5020	MATH & COMPUTER SCIENCE		9,00	
10-1450-5020	HONORS COLLEGE		84,7	12

Account #	Department	Account Title	Amount
10-1461-5020	CONTINUING EDUCATION		21,908
10-1463-5020	CENTER FOR ECONOMIC EDUCATION		18,983
10-1510-5020	SCHOOL OF GRADUATE STUDIES		216,600
10-1520-5020	UNIVERSITY STUDIES		12,750
10-2359-5020	C/S-SMALL BUSINESS DEV-FY18		18,197
10-2360-5020	C/S SMALL BUSINESS DEV-FY19		18,197
10-3010-5020	GOLDEN TRIANGLE		32,000
10-3050-5020	ECONOMIC DEVELOPMENT		10,200
10-3461-5020	COMMUNITY EDUCATION		21,908
10-4000-5020	ACADEMIC SUPPORT		43,657
10-4010-5020	LIBRARY		261,982
10-4300-5020	FARM/DAIRY		141,840
10-4301-5020	MONROE FARM		40,800
10-4517-5020	ACADEMIC ACCREDITATION		5,000
10-4518-5020	INSTITUTIONAL EFFECTIVENESS		75,949
10-4519-5020	AQIP		25,000
10-4521-5020	TITLE IX		5,000
10-4523-5020	INFORMATION TECH SERVICES		204,114
10-4530-5020	TECHNOLOGY COMPUTER LAB		107,132
10-4570-5020	ADVISING CENTER		160,979
10-4572-5020	ACADEMIC ADVISORS		144,942
10-4575-5020	DISTANCE LEARNING		39,096
10-5100-5020	OFFICE OF STUDENT LIFE		80,367
10-5110-5020	STUDENT ACTIVITIES		85,610
10-5116-5020	RESIDENTIAL LEARNING COMMUN.		1,200
10-5125-5020	MULTICULTURAL SERVICES		59,783
10-5220-5020	CHEERLEADERS		4,000
10-5225-5020	MULERIDER ACTIVITY CENTER		68,036
10-5310-5020	TESTING/DISABILITY SERVICES		202,541
10-5311-5020	COUNSELING SERVICES		65,280
10-5318-5020	EARLY INTERVENTION SERVICES		61,660
10-5400-5020	FINANCIAL AID		108,590
10-5450-5020	STUDENT AID COMPLIANCE		6,000
10-5500-5020 10-5504-5020	ENROLLMENT SERVICES UNIVERSITY OUTREACH-TEXARKANA		346,174
10-5504-5020	OFFICE OF INTERNATIONAL STU		40,647 109,140
10-5550-5020	STUDENT SUCCESS		38,507
10-5600-5020	REGISTRAR		124,993
10-6110-5020	PRESIDENT		235,000
10-6116-5020	EXTERNAL RELATIONS		76,500
10-6120-5020	VP ACADEMIC AFFAIRS		171,666
10-6130-5020	VP ADMIN/LEGAL COUNSEL		136,962
10-6135-5020	VP FINANCE		135,469
10-6140-5020	VP STUDENT AFFAIRS		137,399
10-6160-5020	INSTITUTIONAL RESEARCH		66,300
10-6200-5020	OFFICE OF ACCOUNTING		70,380
10-6300-5020	HUMAN RESOURCES		58,038
10-6305-5020	OFFICE OF PURCHASING/PAYROLL		55,000
10-6330-5020	UNIVERSITY POLICE		79,669
10-6400-5020	ADMINISTRATIVE TECHNOLOGY		43,657
10-6410-5020	ALUMNI		121,445
10-6420-5020	SAU FOUNDATION		79,560
10-6421-5020	DEVELOPMENT		293,194
10-6439-5020	COMMUNICATIONS (WEB)		67,320
10-6440-5020	COMMUNICATIONS CENTER		213,311
10-7100-5020	PLANT ADMINISTRATION		258,306
TOTAL FOR E	DUCATIONAL & GENERAL ADMINISTRATIVE SALA	ARIES	6,239,949

Account #	Department	Account Title	Amount
20-1010-5020	ATHLETIC ADMINISTRATION		267,475
20-1010-0020	SPORTS INFORMATION		78,430
20-1012-5020	FOOTBALL		171,248
20-1013-5020	MEN'S BASKETBALL		54,575
20-1014-5020	BASEBALL		73,880
20-1016-5020	WOMEN'S BASKETBALL		52,928
20-1017-5020	VOLLEYBALL		20,808
20-1018-5020	MEN'S TENNIS		25,000
20-1019-5020	MEN'S GOLF		9,993
20-1020-5020	ATHLETIC TRAINER		35,752
20-1022-5020	RODEO		16,544
20-1023-5020	MEN'S CROSS COUNTRY/TRACK		34,019
20-1027-5020	SOFTBALL		72,848
20-1029-5020	WOMEN'S CROSS COUNTRY/TRACK		64,019
20-1032-5020	WOMEN'S GOLF		9,993
20-1035-5020	WOMEN'S TENNIS		25,000
20-1036-5020	JV SOFTBALL		30,000
20-1037-5020	MEN'S SOCCER		22,500
20-1038-5020	WOMEN'S SOCCER		22,500
20-2000-5020	STUDENT HOUSING		331,985
20-5021-5020	REYNOLDS CENTER		49,429
20-5030-5020	STORY ARENA		35,700
20-8011-5020	HEALTH SERVICES		241,161
20-9011-5020	BRAY		2,000
20-9082-5020	BAND CAMP		7,221
58-2023-5020	COLUMBIA RESIDENCE HALL		6,000
58-2025-5020	MAGNOLIA RESIDENCE HALL		6,000
TOTAL FOR A	DMINISTRATIVE SALARIES		1,767,008
TOTAL FOR AI	DMINISTRATIVE SALARIES		\$ 8,006,957
10-0000-5040	CURRENT E & G	SALARY CONTINGENCY	\$ 100,000
10-1110-5045	RANKIN COLLEGE OF BUSINESS	ADJUNCTS-FALL	\$ 13,465
10-1210-5045	COLLEGE OF EDUCATION		91,945
10-1310-5045	COLLEGE OF LIBERAL & PERF ARTS		87,300
10-1410-5045	COLLEGE OF SCI & ENGINEERING		160,685
10-1433-5045	FRESH. RETENTION COURSES		45,845
			399,240
10-1110-5046	RANKIN COLLEGE OF BUSINESS	ADJUNCTS-SPRING	\$ 17,700
10-1210-5046	COLLEGE OF EDUCATION	-	100,700
10-1310-5046	COLLEGE OF LIBERAL & PERF ARTS		104,270
10-1410-5046	COLLEGE OF SCI & ENGINEERING		267,045
10-1420-5046	ENGINEERING & PHYSICS		5,400
10-1433-5046	FRESH. RETENTION COURSES		21,995
			517,110

Account #	Department	Account Title	Amount
10-1210-5047 10-1310-5047 10-1410-5047 10-1433-5047	COLLEGE OF EDUCATION COLLEGE OF LIBERAL & PERF ARTS COLLEGE OF SCI & ENGINEERING FRESH. RETENTION COURSES	ADJUNCTS-1ST SUMMER	\$ 19,845 6,270 105,190 440
			 131,745
10-1110-5048 10-1210-5048 10-1310-5048 10-1410-5048	RANKIN COLLEGE OF BUSINESS COLLEGE OF EDUCATION COLLEGE OF LIBERAL & PERF ARTS COLLEGE OF SCI & ENGINEERING	ADJUNCTS-2ND SUMMER	\$ 7,400 35,130 12,370 52,385
TOTAL FOR AL	DJUNCTS		\$ 1,155,380
TOTAL FOR RE	EGULAR SALARIES		\$ 23,630,024

SOUTHERN ARKANSAS UNIVERSITY E & G AND AUXILIARY EXPENSE REPORT GRADUATE ASSISTANTS AND EXTRA HELP FOR THE YEAR ENDED JUNE 30, 2019

Account #	Department	Account Title		Amount
10-1510-5025	SCHOOL OF GRADUATE STUDIES	GRADUATE ASSISTANTS	\$	519,200
20-1010-5025	ATHLETIC ADMINISTRATION	GRADUATE ASSISTANTS		159,840
20-2000-5025	STUDENT HOUSING			39,920
20-5115-5025	BRUCE CENTER ACTIVITY CENTER			13,280
20-9013-5025	STUDENT ACTIVITIES			21,280
TOTAL FOR AL	JXILIARY - GRADUATE ASSISTANTS			234,320
TOTAL FOR GI	RADUATE ASSISTANTS		\$	753,520
10-1310-5030	COLLEGE OF LIBERAL & PERF ARTS	EXTRA HELP SALARIES	\$	500
10-1314-5030	PERFORMING ARTS & MASS COMM		•	6,900
10-1318-5030	BAND			2,500
10-1410-5030	COLLEGE OF SCI & ENGINEERING			11,244
10-1432-5030	MATH & COMPUTER SCIENCE			1,000
10-1461-5030	CONTINUING EDUCATION			1,275
10-3196-5030	SAU ON THE SQUARE			6,500
10-3461-5030	COMMUNITY EDUCATION			14,000
10-4300-5030	FARM/DAIRY			34,100
10-4301-5030	MONROE FARM			5,000
10-4350-5030	SAU AQUATIC CENTER			8,000
10-4518-5030	INSTITUTIONAL EFFECTIVENESS			18,000
10-4521-5030	TITLE IX			9,500
10-4530-5030	TECHNOLOGY COMPUTER LAB			2,902
10-5130-5030	ACTIVITIES SET UP			500
10-5220-5030	CHEERLEADERS			4,000
10-5310-5030	TESTING/DISABILITY SERVICES			6,000
10-5318-5030	EARLY INTERVENTION SERVICES			6,400
10-5500-5030	ENROLLMENT SERVICES			17,000
10-5550-5030	STUDENT SUCCESS			890
10-5560-5030	FRESHMEN ORIENTATION (BAM)			6,000
10-5600-5030	REGISTRAR			1,500
10-6110-5030	PRESIDENT			600
10-6120-5030	VP ACADEMIC AFFAIRS			1,000
10-6200-5030	OFFICE OF ACCOUNTING			36,000
10-6300-5030	HUMAN RESOURCES			20,000
10-6312-5030	TELEPHONE - ENROLLMENT			2,900
10-6330-5030	UNIVERSITY POLICE			14,950
10-6421-5030	DEVELOPMENT			40,000
10-6442-5030	COPY CENTER			12,127
10-6450-5030	COMMENCEMENT			1,265
10-7100-5030	PLANT ADMINISTRATION			17,800
10-7200-5030	BUILDING MAINT.			45,000
10-7300-5030	CUSTODIAL			3,427
10-7500-5030	GROUNDS MAINT.		-	2,670
TOTAL FOR E	& G - EXTRA HELP SALARIES			361,450

SOUTHERN ARKANSAS UNIVERSITY E & G AND AUXILIARY EXPENSE REPORT GRADUATE ASSISTANTS AND EXTRA HELP FOR THE YEAR ENDED JUNE 30, 2019

Account #	Department	Account Title	Amount
20-1014-5030	BASEBALL	EXTRA HELP SALARIES	10,000
20-2000-5030	STUDENT HOUSING	_,,,,,,,,,,,,,,,,,,,,,,,,,,,,,,,,,,,,,,	77,000
20-5021-5030	REYNOLDS CENTER		795
20-5030-5030	STORY ARENA		2,500
20-7011-5030	POST OFFICE		20,000
20-8011-5030	HEALTH SERVICES		 12,000
TOTAL FOR AL	JXILIARY - EXTRA HELP SALARIES		 122,295
TOTAL FOR EX	KTRA HELP SALARIES		\$ 483,745
TOTAL FOR GI	RADUATE ASSISTANTS AND EXTRA HEL	P SALARIES	\$ 1,237,265

FOR THE YEAR ENDED JUNE 30, 2019

Account #	Department	Account Title		Amount
10-1110-5130	RANKIN COLLEGE OF BUSINESS	FED CWSP	\$	4,641
10-1113-5130	ACCOUNTING/ECON/FINANCE		•	4,663
10-1114-5130	MANAGEMENT/MARKETING/MIS			4,583
10-1210-5130	COLLEGE OF EDUCATION			4,142
10-1211-5130	TEACHER EDUCATION			4,212
10-1214-5130	COUNSELING & PROF STUDIES			1,834
10-1221-5130	HKR			3,000
10-1223-5130	ATHLETIC TRAINING			2,378
10-1310-5130	COLLEGE OF LIBERAL & PERF ARTS			4,068
10-1311-5130	ART			3,369
10-1314-5130	PERFORMING ARTS & MASS COMM			12,242
10-1318-5130	BAND			6,000
10-1321-5130	LANGUAGES			13,535
10-1323-5130	WRITING CENTER			4,871
10-1325-5130	ESL-ENGLISH AS A 2ND LANGUAGE			533
10-1331-5130	HISTORY			13,796
10-1332-5130	BEHAVIORAL/SOCIAL SCIENCES			7,060
10-1410-5130 10-1411-5130	COLLEGE OF SCI & ENGINEERING			2,130
	AGRICULTURE BIOLOGY			3,390
10-1412-5130 10-1413-5130	NURSING			12,604 9,167
10-1413-5130	VO AGRI			573
10-1414-5130	ENGINEERING & PHYSICS			1,500
10-1421-5130	BIOCHEMISTRY & CHEMISTRY			2,292
10-1422-5130	NATURAL RESOURCE RESEARCH CTR			5,000
10-1432-5130	MATH & COMPUTER SCIENCE			3,438
10-1433-5130	FRESH. RETENTION COURSES			2,292
10-3010-5130	GOLDEN TRIANGLE			573
10-3150-5130	MAGNOLIA CHRB-HUD			573
10-3196-5130	SAU ON THE SQUARE			6,500
10-3461-5130	COMMUNITY EDUCATION			6,646
10-4010-5130	LIBRARY			47,806
10-4110-5130	MULTIMEDIA TECHNOLOGY			1,012
10-4300-5130	FARM/DAIRY			42,581
10-4301-5130	MONROE FARM			5,323
10-4350-5130	SAU AQUATIC CENTER			22,916
10-4432-5130	MATH LAB			1,376
10-4530-5130	TECHNOLOGY COMPUTER LAB			4,077
10-4570-5130	ADVISING CENTER			8,225
10-5100-5130	OFFICE OF STUDENT LIFE			6,755
10-5110-5130	STUDENT ACTIVITIES			8,753
10-5120-5130	PROJECT PAL			12,261
10-5125-5130	MULTICULTURAL SERVICES			8,891
10-5130-5130	ACTIVITIES SET UP			1,616
10-5200-5130	INTRAMURALS			14,781
10-5225-5130 10-5300-5130	MULERIDER ACTIVITY CENTER EMPLOYMENT RESOURCE CENTER			90,484
	TESTING/DISABILITY SERVICES			4,034
10-5310-5130 10-5312-5130	ADA			7,224 1,910
10-5312-5130	ADAPT			1,112
10-5315-5130	FINANCIAL AID			27,499
10-5500-5130	ENROLLMENT SERVICES			5,730
10-5550-5130	STUDENT SUCCESS			3,300
10-5560-5130	FRESHMEN ORIENTATION (BAM)			2,130
10-5600-5130	REGISTRAR			15,952
10-6110-5130	PRESIDENT			7,678
				- ,

FOR THE YEAR ENDED JUNE 30, 2019 Account # Department Account Title **Amount VP ACADEMIC AFFAIRS** 10-6120-5130 5,271 10-6180-5130 **OVERSTREET** 9,811 OFFICE OF ACCOUNTING 10-6200-5130 2,521 **HUMAN RESOURCES** 10-6300-5130 6,512 10-6305-5130 OFFICE OF PURCHASING/PAYROLL 6.388 **TELEPHONE - ENROLLMENT** 1,146 10-6312-5130 10-6320-5130 MOTOR POOL 1,004 10-6330-5130 UNIVERSITY POLICE 13.750 10-6410-5130 **ALUMNI** 5,157 10-6420-5130 SAU FOUNDATION 2,406 10-6421-5130 DEVELOPMENT 2,130 10-6430-5130 MEDIA RELATIONS 573 10-6439-5130 COMMUNICATIONS (WEB) 2,980 10-6442-5130 **COPY CENTER** 7,208 WORD PROCESSING 10-6445-5130 1,146 10-6446-5130 SATELLITE COPIERS 1,834 10-7100-5130 PLANT ADMINISTRATION 6,381 **CARPENTRY SHOP** 10-7210-5130 2,487 10-7215-5130 **ELECTRICAL SHOP** 1.800 **HVAC SHOP** 1,376 10-7220-5130 10-7225-5130 PAINT SHOP 2,803 10-7230-5130 PLUMBING SHOP 1.800 10-7300-5130 **CUSTODIAL** 3,936 10-7500-5130 GROUNDS MAINT. 8,839 10-7501-5130 LITTER CONTROL 2,500 **TOTAL FOR EDUCATIONAL & GENERAL** 606,790 20-1010-5130 ATHLETIC ADMINISTRATION FED CWSP 68.749 STUDENT HOUSING 18,195 20-2000-5130 20-2009-5130 UNIVERSITY HALL 34,376 HONORS HALL-NORTH 15.658 20-2010-5130 20-2011-5130 **GREENE HALL** 24,845 20-2012-5130 **TALBOT HALL** 28,405 20-2013-5130 TALLEY HALL 24,346 20-2014-5130 HONORS HALL-SOUTH 25,539 20-2015-5130 **BUSSEY HALL** 28,076 20-2016-5130 HARROD HALL 29,015 20-2019-5130 FINCHER HALL 20,967 20-2027-5130 EICHENBERGER HALL 24,692 **BURNS HARSH HALL** 24,692 20-2028-5130 9.740 20-2030-5130 UNIVERSITY VILLAGE 20-5021-5130 REYNOLDS CENTER 35.153 2,130 20-5030-5130 STORY ARENA INTERNATIONAL STUDENTS CENTER 20-5114-5130 2,846 20-5115-5130 BRUCE CENTER ACTIVITY CENTER 9,740 20-7011-5130 **POST OFFICE** 15,968

Account #	FOR THE YEAR Department	R ENDED JUNE 30, 2019 Account Title	Amount
20-8011-5130 20-9011-5130 20-9012-5130	HEALTH SERVICES BRAY MULERIDER		 2,920 8,594 1,146
TOTAL FOR AL	JXILIARY		 455,792
58-2023-5130 58-2025-5130	COLUMBIA RESIDENCE HALL MAGNOLIA RESIDENCE HALL	FED CWSP	 24,692 24,692
			 49,384
TOTAL FOR FE	EDERAL CWSP		\$ 1,111,966
10-0000-5140 10-1110-5140 10-1113-5140 10-1210-5140 10-1214-5140 10-1221-5140 10-1310-5140 10-1311-5140 10-1314-5140 10-1321-5140 10-1325-5140 10-1325-5140 10-1325-5140 10-1325-5140 10-1410-5140 10-1412-5140 10-1412-5140 10-1412-5140 10-1412-5140 10-1420-5140 10-1422-5140 10-1433-5140 10-1433-5140 10-14350-5140 10-1430-5140 10-3461-5140 10-3461-5140 10-3461-5140 10-4300-5140 10-4300-5140 10-430-5140 10-430-5140 10-430-5140 10-4521-5140 10-4525-5140 10-4521-5140 10-4520-5140 10-450-5140 10-450-5140 10-450-5140 10-450-5140 10-450-5140 10-450-5140 10-450-5140 10-450-5140	CURRENT E & G RANKIN COLLEGE OF BUSINESS ACCOUNTING/ECON/FINANCE MANAGEMENT/MARKETING/MIS COLLEGE OF EDUCATION COUNSELING & PROF STUDIES HKR COLLEGE OF LIBERAL & PERF ARTS ART PERFORMING ARTS & MASS COMM BAND LANGUAGES WRITING CENTER ESL-ENGLISH AS A 2ND LANGUAGE HISTORY BEHAVIORAL/SOCIAL SCIENCES COLLEGE OF SCI & ENGINEERING AGRICULTURE BIOLOGY NURSING VO AGRI ENGINEERING & PHYSICS BIOCHEMISTRY & CHEMISTRY NATURAL RESOURCE RESEARCH CTI MATH & COMPUTER SCIENCE FRESH. RETENTION COURSES HONORS COLLEGE C/S UPWARD BOUND SAU ON THE SQUARE COMMUNITY EDUCATION LIBRARY MULTIMEDIA TECHNOLOGY FARM/DAIRY MONROE FARM SAU AQUATIC CENTER MATH LAB TITLE IX TECHNOLOGY COMPUTER LAB ADVISING CENTER OFFICE OF STUDENT LIFE STUDENT ACTIVITIES PROJECT PAL	R SAU CWSP	\$ 1,065 1,032 2,875 2,292 4,286 1,146 2,900 344 1,444 18,097 6,000 4,513 9,649 533 3,450 6,174 5,323 4,186 7,878 3,128 573 4,000 4,583 11,229 4,521 13,547 1,065 3,218 6,500 6,646 34,618 1,112 42,581 5,323 8,021 1,376 1,300 14,848 10,007 4,898 3,526 9,882

FOR THE YEAR ENDED JUNE 30, 2019

Account Title Account # Department Amount 10-5125-5140 MULTICULTURAL SERVICES 2,779 10-5130-5140 **ACTIVITIES SET UP** 1,616 10-5200-5140 **INTRAMURALS** 4,011 MULERIDER ACTIVITY CENTER 83,033 10-5225-5140 10-5300-5140 EMPLOYMENT RESOURCE CENTER 1.441 1,146 TESTING/DISABILITY SERVICES 10-5310-5140 10-5312-5140 ADA 1,355 10-5318-5140 **EARLY INTERVENTION SERVICES** 4.098 10-5400-5140 FINANCIAL AID 7,400 10-5500-5140 **ENROLLMENT SERVICES** 13,489 10-5505-5140 OFFICE OF INTERNATIONAL STU 7.927 STUDENT SUCCESS 3,794 10-5550-5140 10-5560-5140 FRESHMEN ORIENTATION (BAM) 2,130 10-5600-5140 **REGISTRAR** 5,170 **PRESIDENT** 10-6110-5140 6,669 10-6120-5140 VP ACADEMIC AFFAIRS 3,438 **OVERSTREET** 9,811 10-6180-5140 OFFICE OF ACCOUNTING 2,292 10-6200-5140 **HUMAN RESOURCES** 6.512 10-6300-5140 10-6305-5140 OFFICE OF PURCHASING/PAYROLL 2,130 10-6312-5140 **TELEPHONE - ENROLLMENT** 3.438 10-6320-5140 MOTOR POOL 1.330 10-6330-5140 **UNIVERSITY POLICE** 2,865 10-6410-5140 **ALUMNI** 2,779 10-6420-5140 SAU FOUNDATION 1.720 **DEVELOPMENT** 10-6421-5140 2,130 10-6430-5140 MEDIA RELATIONS 573 COMMUNICATIONS (WEB) 2,865 10-6439-5140 **COPY CENTER** 10-6442-5140 6,704 WORD PROCESSING 1.146 10-6445-5140 10-7100-5140 PLANT ADMINISTRATION 5,288 10-7210-5140 CARPENTRY SHOP 2.232 10-7215-5140 **ELECTRICAL SHOP** 1.791 **HVAC SHOP** 10-7220-5140 1,482 10-7225-5140 PAINT SHOP 3,584 10-7230-5140 PLUMBING SHOP 664 10-7300-5140 **CUSTODIAL** 2,821 10-7500-5140 GROUNDS MAINT. 8,304 10-7501-5140 LITTER CONTROL 2,500 **TOTAL FOR EDUCATIONAL & GENERAL** 504,146 20-1010-5140 ATHLETIC ADMINISTRATION SAU CWSP 103,122 STUDENT HOUSING 20-2000-5140 11,962 20-2009-5140 UNIVERSITY HALL 16,035 20-2010-5140 HONORS HALL-NORTH 13,810 20-2011-5140 **GREENE HALL** 15,373 20-2012-5140 **TALBOT HALL** 20,067 20-2013-5140 TALLEY HALL 17,147 HONORS HALL-SOUTH 20-2014-5140 34,613 **BUSSEY HALL** 16,907 20-2015-5140 20-2016-5140 HARROD HALL 15,968 20-2019-5140 FINCHER HALL 26,304 20-2027-5140 EICHENBERGER HALL 21,291 **BURNS HARSH HALL** 21,291 20-2028-5140 20-2030-5140 UNIVERSITY VILLAGE 9,740

Account #	FOR THE YEAR E Department	NDED JUNE 30, 2019 Account Title	 Amount
20-5021-5140	REYNOLDS CENTER		24,995
20-5030-5140	STORY ARENA		5,323
20-5114-5140	INTERNATIONAL STUDENTS CENTER		3,876
20-5115-5140	BRUCE CENTER ACTIVITY CENTER		8,537
20-7011-5140	POST OFFICE		9,581
20-8011-5140	HEALTH SERVICES		2,779
20-9011-5140	BRAY		11,458
20-9012-5140	MULERIDER		1,146
58-2023-5140	COLUMBIA RESIDENCE HALL	SAU CWSP	21,291
58-2025-5140	MAGNOLIA RESIDENCE HALL		 21,291
			 453,907
TOTAL FOR SA	AU CWSP		\$ 958,053
TOTAL FOR ST	UDENT LABOR		\$ 2,070,019

SOUTHERN ARKANSAS UNIVERSITY E & G AND AUXILIARY EXPENSE REPORT FRINGE BENEFITS

FOR THE YEAR ENDED JUNE 30, 2019 Department Account Title

		NDED JUNE 30, 2019		
Account #	Department	Account Title		Amount
10-0000-5900	CLIBRENT E & C	ALLOCATED FRINGES	\$	92.650
10-0000-5900	CURRENT E & G RANKIN COLLEGE OF BUSINESS	ALLOCATED FRINGES	Ф	83,650 91,896
10-1110-5900	ACCOUNTING/ECON/FINANCE			
10-1113-5900	MANAGEMENT/MARKETING/MIS			228,744 337,149
10-1114-5900	COLLEGE OF EDUCATION			78,153
10-1210-5900	TEACHER EDUCATION			132,604
10-1211-5900	ADMISS, FIELD EXP, & LICENSURE			7,792
10-1212-5900	COUNSELING & PROF STUDIES			212,770
10-1214-5900	HKR			247,855
10-1221-5900	COLLEGE OF EDU-ASSESS-NCATE			247,833 875
10-1223-3900	COLLEGE OF LIBERAL & PERF ARTS			121,203
10-1311-5900	ART			121,259
10-1311-5900	PERFORMING ARTS & MASS COMM			248,467
10-1314-5900	BAND			194
10-1310-5900	LANGUAGES			283,617
10-1323-5900	WRITING CENTER			9,325
10-1323-5900	TRANSITIONAL STUDIES			6,166
10-1325-5900	ESL-ENGLISH AS A 2ND LANGUAGE			12,671
10-1331-5900	HISTORY			168,294
10-1332-5900	BEHAVIORAL/SOCIAL SCIENCES			191,668
10-1410-5900	COLLEGE OF SCI & ENGINEERING			153,542
10-1411-5900	AGRICULTURE			153,831
10-1412-5900	BIOLOGY			200,876
10-1413-5900	NURSING			379,416
10-1417-5900	PUBLIC HEALTH			22,750
10-1420-5900	ENGINEERING & PHYSICS			160,903
10-1421-5900	BIOCHEMISTRY & CHEMISTRY			91,254
10-1422-5900	NATURAL RESOURCE RESEARCH CTR			16,046
10-1432-5900	MATH & COMPUTER SCIENCE			371,187
10-1433-5900	FRESH. RETENTION COURSES			12,819
10-1450-5900	HONORS COLLEGE			29,649
10-1461-5900	CONTINUING EDUCATION			7,767
10-1463-5900	CENTER FOR ECONOMIC EDUCATION			6,644
10-1510-5900	SCHOOL OF GRADUATE STUDIES			82,541
10-1520-5900	UNIVERSITY STUDIES			4,463
10-2359-5900	C/S-SMALL BUSINESS DEV-FY18			16,372
10-2360-5900	C/S SMALL BUSINESS DEV-FY19			16,372
10-2800-5900	FACULTY RESEARCH			29,427
10-3010-5900	GOLDEN TRIANGLE			11,200
10-3050-5900	ECONOMIC DEVELOPMENT			3,570
10-3196-5900	SAU ON THE SQUARE			504
10-3461-5900	COMMUNITY EDUCATION			8,753
10-4000-5900	ACADEMIC SUPPORT			15,280
10-4010-5900	LIBRARY			126,084
10-4300-5900	FARM/DAIRY			56,494
10-4301-5900	MONROE FARM			14,668
10-4350-5900	SAU AQUATIC CENTER			8,802
10-4517-5900	ACADEMIC ACCREDITATION			1,750
10-4518-5900	INSTITUTIONAL EFFECTIVENESS			34,708
10-4519-5900	AQIP			8,750
10-4521-5900	TITLE IX			2,486
10-4523-5900	INFORMATION TECH SERVICES			119,339
10-4530-5900	TECHNOLOGY COMPUTER LAB			53,723
10-4570-5900	ADVISING CENTER			65,529
10-4572-5900	ACADEMIC ADVISORS			50,730
10-4575-5900	DISTANCE LEARNING			13,684

SOUTHERN ARKANSAS UNIVERSITY E & G AND AUXILIARY EXPENSE REPORT FRINGE BENEFITS

FOR THE YEAR ENDED JUNE 30, 2019

Account #	Department	Account Title	Amount
10-5100-5900	OFFICE OF STUDENT LIFE		34,860
10-5110-5900	STUDENT ACTIVITIES		39,745
10-5116-5900	RESIDENTIAL LEARNING COMMUN.		2,205
10-5125-5900	MULTICULTURAL SERVICES		20,924
10-5130-5900	ACTIVITIES SET UP		39
10-5220-5900	CHEERLEADERS		1,710
10-5225-5900	MULERIDER ACTIVITY CENTER		23,813
10-5300-5900	EMPLOYMENT RESOURCE CENTER		8,925
10-5310-5900	TESTING/DISABILITY SERVICES		82,064
10-5311-5900	COUNSELING SERVICES		29,848
10-5318-5900	EARLY INTERVENTION SERVICES		22,077
10-5400-5900	FINANCIAL AID		121,575
10-5450-5900	STUDENT AID COMPLIANCE		2,100
10-5500-5900	ENROLLMENT SERVICES		170,638
10-5504-5900	UNIVERSITY OUTREACH-TEXARKANA		14,226
10-5505-5900	OFFICE OF INTERNATIONAL STU		47,220
10-5550-5900	STUDENT SUCCESS		13,546
10-5560-5900	FRESHMEN ORIENTATION (BAM)		465
10-5600-5900	REGISTRAR		84,135
10-6001-5900	AGENCY TRANSFERS		7,875
10-6110-5900	PRESIDENT		98,071
10-6116-5900	EXTERNAL RELATIONS		26,775
10-6120-5900	VP ACADEMIC AFFAIRS		75,661
10-6130-5900	VP ADMIN/LEGAL COUNSEL		47,937
10-6135-5900	VP FINANCE		57,857
10-6140-5900	VP STUDENT AFFAIRS		89,893
10-6160-5900	INSTITUTIONAL RESEARCH		23,205
10-6200-5900	OFFICE OF ACCOUNTING		133,785
10-6300-5900	HUMAN RESOURCES		31,918
10-6305-5900	OFFICE OF PURCHASING/PAYROLL		68,271
10-6312-5900	TELEPHONE - ENROLLMENT		7,304
10-6320-5900	MOTOR POOL		13,506
10-6330-5900	UNIVERSITY POLICE		141,741
10-6331-5900	POLICE - PUBLIC SAFETY FEE		12,138
10-6400-5900	ADMINISTRATIVE TECHNOLOGY		31,143
10-6410-5900	ALUMNI		49,237
10-6420-5900	SAU FOUNDATION		51,025
10-6421-5900	DEVELOPMENT		126,071
10-6439-5900	COMMUNICATIONS (WEB)		32,201
10-6440-5900	COMMUNICATIONS CENTER		93,992
10-6442-5900	COPY CENTER		940
10-6450-5900	COMMENCEMENT		98
10-7100-5900	PLANT ADMINISTRATION		131,884
10-7200-5900	BUILDING MAINT.		19,206
10-7210-5900	CARPENTRY SHOP		56,882
10-7215-5900	ELECTRICAL SHOP		24,303
10-7225-5900	PAINT SHOP		26,963
10-7230-5900	PLUMBING SHOP		19,645
10-7300-5900	CUSTODIAL		21,817
10-7500-5900	GROUNDS MAINT.		84,757
TOTAL FOR E	DUCATIONAL & GENERAL		7,262,481
20-1010-5900	ATHLETIC ADMINISTRATION	ALLOCATED FRINGES	128,665
20-1011-5900	SPORTS INFORMATION		27,451
20-1012-5900	FOOTBALL		59,937

SOUTHERN ARKANSAS UNIVERSITY E & G AND AUXILIARY EXPENSE REPORT FRINGE BENEFITS

FOR THE YEAR ENDED JUNE 30, 2019 Department Account Title

Account #	FOR THE YEAR E Department	ENDED JUNE 30, 2019 Account Title		Amount
	·			
20-1013-5900	MEN'S BASKETBALL			19,101
20-1014-5900	BASEBALL			26,633
20-1016-5900	WOMEN'S BASKETBALL			18,525
20-1017-5900	VOLLEYBALL			7,283
20-1018-5900	MEN'S TENNIS			8,750
20-1019-5900	MEN'S GOLF			3,498
20-1020-5900	ATHLETIC TRAINER			12,513
20-1022-5900	RODEO			5,790
20-1023-5900	MEN'S CROSS COUNTRY/TRACK			11,907
20-1027-5900	SOFTBALL			25,497
20-1029-5900	WOMEN'S CROSS COUNTRY/TRACK			22,407
20-1032-5900	WOMEN'S GOLF			3,498
20-1035-5900	WOMEN'S TENNIS			8,750
20-1036-5900	JV SOFTBALL			10,500
20-1037-5900	MEN'S SOCCER			7,875
20-1038-5900	WOMEN'S SOCCER			7,875
20-2000-5900	STUDENT HOUSING			132,131
20-5021-5900	REYNOLDS CENTER			26,548
20-5030-5900	STORY ARENA			12,689
20-7011-5900	POST OFFICE			9,132
20-8011-5900	HEALTH SERVICES			93,129
20-9011-5900	BRAY			700
20-9082-5900	BAND CAMP			2,527
58-2023-5900	COLUMBIA RESIDENCE HALL	ALLOCATED FRINGES		2,100
58-2025-5900	MAGNOLIA RESIDENCE HALL			2,100
				697,511
				001,011
TOTAL FOR AL	LOCATED FRINGES		\$	7,959,992
10-0000-5900	CURRENT E & G	SELF INSURANCE SAVINGS	\$	(1,000,000)
10-0000-5920	CURRENT E & G	FAC/STAFF TUITION WAIVER	\$	645,000
			·	
TOTAL FOR ST	TAFF BENEFITS		\$	7,604,992

SOUTHERN ARKANSAS UNIVERSITY E & G AND AUXILIARY EXPENSE REPORT SUPPLIES AND SERVICES

FOR THE YEAR ENDED JUNE 30, 2019

	TOK THE TEAK E	11525 00112 00, 2010		
Account #	Department	Account Title		Amount
10 1110 6000	DANIZIN COLLECE OF DURINESS	SUPPLIES & SERVICES	¢	7 760
10-1110-6000 10-1113-6000	RANKIN COLLEGE OF BUSINESS ACCOUNTING/ECON/FINANCE	SUPPLIES & SERVICES	\$	7,760
10-1114-6000	MANAGEMENT/MARKETING/MIS			4,884 8,000
10-1114-6000	COLLEGE OF EDUCATION			
10-1211-6000				5,429
10-1211-6000	TEACHER EDUCATION ADMISS, FIELD EXP, & LICENSURE			7,760
				25,569
10-1214-6000	COUNSELING & PROF STUDIES			3,474
10-1221-6000 10-1223-6000	HKR ATHLETIC TRAINING			11,770
10-1223-6000	COLLEGE OF LIBERAL & PERF ARTS			1,843
10-1311-6000	ART			2,910 9,108
10-1311-6000	ENCORE			2,765
10-1313-6000	PERFORMING ARTS & MASS COMM			
10-1314-6000	THEATRE PRODUCTION			16,924 34,176
10-1318-6000	BAND			25,000
10-1319-6000	CHOIR			25,000 3,104
10-1319-6000	LANGUAGES			10,742
10-1321-6000	YOUTH WRITING FEST.			2,650
10-1323-6000	WRITING CENTER			703
10-1323-6000	TRANSITIONAL STUDIES			3,007
10-1325-6000	ESL-ENGLISH AS A 2ND LANGUAGE			4,000
10-1323-6000	HISTORY			6,366
10-1331-6000	BEHAVIORAL/SOCIAL SCIENCES			8,803
10-1332-6000	PUBLIC ADMINISTRATION			1,106
10-1336-6000	ANTHROPOLOGY			410
10-1337-6000	ARCHEOLOGY/ANTHROPOLOGY			11,350
10-1337-0000	COLLEGE OF SCI & ENGINEERING			4,520
10-1411-6000	AGRICULTURE			7,325
10-1412-6000	BIOLOGY			20,280
10-1413-6000	NURSING			23,280
10-1414-6000	VO AGRI			2,580
10-1415-6000	AG JUDGING			2,765
10-1420-6000	ENGINEERING & PHYSICS			22,000
10-1421-6000	BIOCHEMISTRY & CHEMISTRY			12,911
10-1422-6000	NATURAL RESOURCE RESEARCH CTR			11,640
10-1432-6000	MATH & COMPUTER SCIENCE			24,000
10-1433-6000	FRESH. RETENTION COURSES			4,304
10-1450-6000	HONORS COLLEGE			5,671
10-1453-6000	FACULTY RECRUITING			28,916
10-1454-6000	INTERNATIONAL PROCESS, SERVICE			30,000
10-1461-6000	CONTINUING EDUCATION			1,425
10-1463-6000	CENTER FOR ECONOMIC EDUCATION			369
10-1510-6000	SCHOOL OF GRADUATE STUDIES			9,763
10-1520-6000	UNIVERSITY STUDIES			2,000
10-2005-6000	GRANTS ADMIN.			1,746
10-2006-6000	C/S GRANTS			8,730
10-2220-6000	BUS INTELLECTUAL CONTR/RES			753
10-2600-6000	CLASSROOM TECHNOLOGY			6,790
10-2800-6000	FACULTY RESEARCH			98,090
10-2900-6000	TEACHING TECH. RESEARCH			7,760
10-2975-6000	STUDENT RESEARCH			10,000
10-3020-6000	MBITC			1,000
10-3022-6000	MAKING MAGNOLIA BLOSSOM			3,000
10-3150-6000	MAGNOLIA CHRB-HUD			970
10-3195-6000	COMMUNITY ENRICHMENT			14,215
10-3421-6000	SCIENCE FAIR			1,106
	•			.,

SOUTHERN ARKANSAS UNIVERSITY E & G AND AUXILIARY EXPENSE REPORT SUPPLIES AND SERVICES

FOR THE YEAR ENDED JUNE 30, 2019

Account #	Department	Account Title	Amount
10-3461-6000	COMMUNITY EDUCATION		15,460
10-3500-6000	COMMUNITY SERVICE INCUBATOR		388
10-4010-6000	LIBRARY		18,735
10-4014-6000	REMEDIATION TESTING		2,500
10-4015-6000	LIVE TEXT SUBSCRIPTIONS		192,100
10-4110-6000	MULTIMEDIA TECHNOLOGY		2,977
10-4195-6000	FACULTY ENRICHMENT		3,686
10-4197-6000	FACULTY SENATE		461
10-4300-6000	FARM/DAIRY		124,000
10-4301-6000	MONROE FARM		139,720
10-4350-6000	SAU AQUATIC CENTER		2,875
10-4432-6000	MATH LAB		291
10-4510-6000	FACULTY DEVELOPMENT		12,000
10-4512-6000	HONOR PROFESSOR AWARDS		3,880
10-4515-6000	FACULTY EVALUATIONS		6,000
10-4516-6000	FAC EVAL/ADMIN		461
10-4517-6000	ACADEMIC ACCREDITATION		63,000
10-4518-6000	INSTITUTIONAL EFFECTIVENESS		2,000
10-4519-6000	AQIP		16,000
10-4521-6000	TITLE IX		4,500
10-4523-6000	INFORMATION TECH SERVICES		53,629
10-4530-6000	TECHNOLOGY COMPUTER LAB		51,685
10-4570-6000	ADVISING CENTER		9,800
10-4572-6000	ACADEMIC ADVISORS		3,000
10-4575-6000	DISTANCE LEARNING		120,490
10-4580-6000	BLACKBOARD		83,271
10-5100-6000	OFFICE OF STUDENT LIFE		26,957
10-5110-6000	STUDENT ACTIVITIES		11,935
10-5115-6000	STUDENT ORIENTATION		6,971
10-5116-6000	RESIDENTIAL LEARNING COMMUN.		2,359
10-5120-6000	PROJECT PAL		1,037
10-5125-6000	MULTICULTURAL SERVICES		19,110
10-5190-6000	PRESIDENT'S AMBASSADORS		19,926
10-5195-6000	STUDENT ENRICHMENT		1,567
10-5200-6000	INTRAMURALS		2,765
10-5210-6000	STUDENT/FACULTY EXCHANGE		7,716
10-5220-6000	CHEERLEADERS		4,123
10-5225-6000	MULERIDER ACTIVITY CENTER		20,000
10-5300-6000	EMPLOYMENT RESOURCE CENTER		2,425
10-5310-6000	TESTING/DISABILITY SERVICES		9,000
10-5311-6000	COUNSELING SERVICES		5,000
10-5312-6000	ADA		865
10-5315-6000	ADAPT		2,053
10-5318-6000	EARLY INTERVENTION SERVICES		1,455
10-5320-6000	ASSESSMENT FEE (VPAA)		28,000
10-5400-6000	FINANCIAL AID		13,638
10-5500-6000	ENROLLMENT SERVICES		77,186
10-5504-6000	UNIVERSITY OUTREACH-TEXARKANA		30,000
10-5505-6000	OFFICE OF INTERNATIONAL STU		7,081
10-5510-6000	CATALOGS & SCHEDULES		10,864
10-5515-6000	PUBLICATIONS		36,562
10-5516-6000	MARKETING		255,000
10-5550-6000	STUDENT SUCCESS		64,300
10-5560-6000	FRESHMEN ORIENTATION (BAM)		27,000
10-5600-6000	REGISTRAR VETERANIS ADMIN		12,600
10-5601-6000	REGISTRAR-VETERAN'S ADMIN		427

Account #	Department	Account Title	Amount
10-5610-6000	STUDENT DATA IMAGING		13,250
10-5611-6000	STUDENT MESSAGING SERVICE		8,940
10-6100-6000	BOARD OF TRUSTEES		1,000
10-6110-6000	PRESIDENT		20,000
10-6111-6000	PRESIDENT CONTINGENCY		20,000
10-6116-6000	EXTERNAL RELATIONS		36,000
10-6120-6000	VP ACADEMIC AFFAIRS		12,500
10-6121-6000	VPAA-CONTINGENCY		10,000
10-6130-6000	VP ADMIN/LEGAL COUNSEL		5,000
10-6131-6000	VP ADMIN (CONTINGENCY)		2,500
10-6135-6000	VP FINANCE		5,000
10-6136-6000	VP FINANCE (CONTINGENCY)		2,500
10-6137-6000	UNIVERSITY RESERVES		140,504
10-6140-6000	VP STUDENT AFFAIRS		20,000
10-6141-6000	VP STUD AFFAIRS (CONTINGENCY)		5,000
10-6160-6000	INSTITUTIONAL RESEARCH		3,733
10-6175-6000	INSTITUTIONAL MEMBERSHIP		78,510
10-6180-6000	OVERSTREET		2,500
10-6190-6000	LEGAL/COLLECTIONS		50,000
10-6195-6000	OFFICIAL FUNCTIONS		25,000
10-6198-6000	STAFF SENATE		400
10-6200-6000	OFFICE OF ACCOUNTING		15,000
10-6205-6000	BAD DEBTS		330,000
10-6230-6000	VISA/MASTERCARD		220,000
10-6300-6000	HUMAN RESOURCES		5,990
10-6305-6000	OFFICE OF PURCHASING/PAYROLL		16,000
10-6310-6000	TELEPHONE		3,000
10-6312-6000	TELEPHONE - ENROLLMENT		3,188
10-6320-6000	MOTOR POOL		10,177
10-6321-6000	MOTOR POOL-COST ALLOCATION		(40,000)
10-6330-6000	UNIVERSITY POLICE		26,210
10-6345-6000	STAFF RECRUITMENT		15,000
10-6350-6000	STAFF DEVELOPMENT		4,608
10-6400-6000	ADMINISTRATIVE TECHNOLOGY		10,699
10-6410-6000	ALUMNI		19,812
10-6411-6000	ALUMNI/DEVELOPMENT PUBLICATION		56,190
10-6421-6000	DEVELOPMENT		52,000
10-6430-6000	MEDIA RELATIONS		12,691
10-6439-6000	COMMUNICATIONS (WEB)		4,500
10-6440-6000	COMMUNICATIONS CENTER		2,000
10-6442-6000	COPY CENTER		74,500
10-6443-6000	COPY CENTER-COST ALLOCATION		(300,000)
10-6444-6000	UNIVERSITY STORE		9,500
10-6445-6000	WORD PROCESSING		922
10-6446-6000	SATELLITE COPIERS		32,000
10-6450-6000	COMMENCEMENT		90,000
10-7100-6000	PLANT ADMINISTRATION		14,550
10-7102-6000	ALLOCATED TO ATHLETICS		(125,000)
10-7105-6000	PROPERTY INSURANCE AND TAXES		6,600
10-7200-6000	BUILDING MAINT.		128,616
10-7205-6000	CAP IMPROVE/RESERVES		19,678
10-7210-6000	CARPENTRY SHOP		29,566
10-7215-6000	ELECTRICAL SHOP		39,955
10-7220-6000	HVAC SHOP		41,734
10-7225-6000	PAINT SHOP		14,853
10-7230-6000	PLUMBING SHOP		21,910

Account #	Department	Account Title	Amount
10-7300-6000	CUSTODIAL		18,269
10-7400-6000	UTILITIES		21,437
10-7500-6000	GROUNDS MAINT.		19,594
10-7503-6000	PEST CONTROL		15,506
10-7504-6000	LANDSCAPING		6,000
10-7505-6000	SAFETY/SPECIAL PROJECTS		90,000
10-7600-6000	CAMPUS BEAUTIFICATION		10,000
TOTAL FOR E	DUCATIONAL & GENERAL		3,737,945
20-1010-6000	ATHLETIC ADMINISTRATION	SUPPLIES & SERVICES	10,215
20-1011-6000	SPORTS INFORMATION		4,725
20-1012-6000	FOOTBALL		71,150
20-1013-6000	MEN'S BASKETBALL		11,050
20-1014-6000	BASEBALL		29,500
20-1016-6000	WOMEN'S BASKETBALL		11,050
20-1017-6000	VOLLEYBALL		12,525
20-1018-6000	MEN'S TENNIS		10,000
20-1019-6000	MEN'S GOLF		7,900
20-1020-6000	ATHLETIC TRAINER		21,350
20-1021-6000	ATHLETIC TRAINER-MEDICAL		21,350
20-1022-6000	RODEO		12,125
20-1023-6000 20-1025-6000	MEN'S CROSS COUNTRY/TRACK CONCESSIONS		18,925 15,520
20-1025-6000	SOFTBALL		24,925
20-1027-0000	WOMEN'S CROSS COUNTRY/TRACK		24,925
20-1030-6000	ATHLETIC RECRUITING		2,910
20-1032-6000	WOMEN'S GOLF		8,200
20-1035-6000	WOMEN'S TENNIS		10,000
20-1036-6000	JV SOFTBALL		3,000
20-1050-6000	ATHLETIC ALLOCATION		125,000
20-2000-6000	STUDENT HOUSING		9,842
20-2001-6000	UNIVERSITY COURT		4,850
20-2009-6000	UNIVERSITY HALL		10,000
20-2010-6000	HONORS HALL-NORTH		1,789
20-2011-6000	GREENE HALL		2,382
20-2012-6000	TALBOT HALL		2,382
20-2013-6000	TALLEY HALL		2,382
20-2014-6000	HONORS HALL-SOUTH		1,922
20-2015-6000 20-2016-6000	BUSSEY HALL HARROD HALL		2,382 2,382
20-2018-6000	RESIDENCE HALL-D. ALLEN		260,270
20-2019-6000	FINCHER HALL		2,382
20-2027-6000	EICHENBERGER HALL		2,500
20-2028-6000	BURNS HARSH HALL		2,500
20-2030-6000	UNIVERSITY VILLAGE		20,000
20-2034-6000	RH CABLE TV		163,000
20-3011-6000	FACULTY HOUSING		3,870
20-4011-6000	CAFETERIA		30,000
20-4012-6000	FOOD SERVICE-CONTRACT		3,900,000
20-5021-6000	REYNOLDS CENTER		9,215
20-5030-6000	STORY ARENA		10,000
20-5114-6000	INTERNATIONAL STUDENTS CENTER		9,961
20-5115-6000	BRUCE CENTER ACTIVITY CENTER		4,709
20-5116-6000	MULERIDER SPORTS CLUB		2,304

Department Account Title Amount		_	,	
20-8011-6000 BEALTH SERVICES 17,500 20-9011-6000 BRAY 9,380 20-9013-6000 MULERIDER 22,795 20-9013-6000 ACTIVITY ENRICHMENT FEE 55,268 58-2023-6000 COLUMBIA RESIDENCE HALL SUPPLIES & SERVICES 2,500 58-2023-6000 MAGNOLIA RESIDENCE HALL SUPPLIES & SERVICES 2,500 TOTAL SUPPLIES & SERVICES \$ 8,946.257 \$ 8,946.257 10-4300-6001 FARM/DAIRY TRANSFERS TO AGENCIES \$ 25,000.00 20-9013-6001 STUDENT ACTIVITIES 276.291 20-9014-6001 ACTIVITY ENRICHMENT FEE 57,732 TOTAL TRANSFERS TO AGENCIES \$ 361,023 10-9995-6004 DEBT SERVICE ACCOUNTING/PROFESSIONAL FEES \$ 35,000 10-9995-6004 DEBT SERVICE OTHER SUPPLIES 15,000 20-2000-6005 STUDENT HOUSING 122,000 20-2000-6005 STUDENT HOUSING 125,000 20-5030-6005 STUDENT HOUSING 134,000 TOTAL OTHER SUPPLIES \$ 155,200 TOTAL OTHER SUPPLIES <td< td=""><td>Account #</td><td>Department</td><td>Account Title</td><td>Amount</td></td<>	Account #	Department	Account Title	Amount
TOTAL SUPPLIES & SERVICES \$ 8,946,257	20-8011-6000 20-9011-6000 20-9012-6000 20-9013-6000 20-9014-6000 58-2023-6000	HEALTH SERVICES BRAY MULERIDER STUDENT ACTIVITIES ACTIVITY ENRICHMENT FEE COLUMBIA RESIDENCE HALL	SUPPLIES & SERVICES	17,500 9,380 22,795 50,000 55,268 2,500
10-4300-6001 FARM/DAIRY TRANSFERS TO AGENCIES \$ 25,000.00 20-9013-6001 STUDENT ACTIVITIES 278,291 20-9014-6001 ACTIVITY ENRICHMENT FEE 57,732 TOTAL TRANSFERS TO AGENCIES \$ 361,023 10-9995-6004 DEBT SERVICE ACCOUNTING/PROFESSIONAL FEES \$ 35,000 10-6330-6005 UNIVERSITY POLICE GROUNDS MAINT. OTHER SUPPLIES 15,000 20-2000-6005 STUDENT HOUSING STORY ARENA 125,000 TOTAL OTHER SUPPLIES \$ 155,200 10-6410-6008 ALUMNI UNIVERSITY VILLAGE BUILDING/GROUNDS EXPENSES 10,000 49,500 TOTAL BUILDING/GROUNDS EXPENSES \$ 59,500			-	5,208,312
20-9013-6001 STUDENT ACTIVITIES 278,291 20-9014-6001 ACTIVITY ENRICHMENT FEE 57,732 TOTAL TRANSFERS TO AGENCIES \$ 361,023 10-9995-6004 DEBT SERVICE ACCOUNTING/PROFESSIONAL FEES \$ 35,000 10-6330-6005 UNIVERSITY POLICE GROUNDS MAINT. OTHER SUPPLIES 15,000 6,200 20-2000-6005 STUDENT HOUSING STORY ARENA 125,000 9,000 20-5030-6005 STORY ARENA 9,000 TOTAL OTHER SUPPLIES \$ 155,200 10-6410-6008 ALUMNI UNIVERSITY VILLAGE BUILDING/GROUNDS EXPENSES 10,000 49,500 TOTAL BUILDING/GROUNDS EXPENSES \$ 59,500	TOTAL SUPPL	IES & SERVICES	=	\$ 8,946,257
20-9014-6001 ACTIVITY ENRICHMENT FEE 57,732 TOTAL TRANSFERS TO AGENCIES \$ 361,023 10-9995-6004 DEBT SERVICE ACCOUNTING/PROFESSIONAL FEES \$ 35,000 10-6330-6005 UNIVERSITY POLICE OTHER SUPPLIES 15,000 6,200 20-2000-6005 GROUNDS MAINT. 6,200 20-2000-6005 STUDENT HOUSING 125,000 20-5030-6005 STORY ARENA 9,000 TOTAL OTHER SUPPLIES \$ 155,200 10-6410-6008 ALUMNI BUILDING/GROUNDS EXPENSES 10,000 20-2030-6008 UNIVERSITY VILLAGE \$ 49,500 TOTAL BUILDING/GROUNDS EXPENSES \$ 59,500	10-4300-6001	FARM/DAIRY	TRANSFERS TO AGENCIES	\$ 25,000.00
TOTAL TRANSFERS TO AGENCIES \$ 361,023 10-9995-6004 DEBT SERVICE ACCOUNTING/PROFESSIONAL FEES \$ 35,000 10-6330-6005 UNIVERSITY POLICE GROUNDS MAINT. OTHER SUPPLIES 15,000 6,200 20-2000-6005 STUDENT HOUSING 9,000 21,200 20-5030-6005 STORY ARENA 9,000 TOTAL OTHER SUPPLIES \$ 155,200 10-6410-6008 ALUMNI UNIVERSITY VILLAGE BUILDING/GROUNDS EXPENSES 10,000 49,500 TOTAL BUILDING/GROUNDS EXPENSES \$ 59,500	20-9013-6001	STUDENT ACTIVITIES	<u>-</u>	278,291
10-9995-6004 DEBT SERVICE ACCOUNTING/PROFESSIONAL FEES \$ 35,000 10-6330-6005 UNIVERSITY POLICE GROUNDS MAINT. 20-2000-6005 GROUNDS MAINT. 20-2000-6005 STUDENT HOUSING 20-5030-6005 STORY ARENA TOTAL OTHER SUPPLIES \$ 155,200 10-6410-6008 ALUMNI UNIVERSITY VILLAGE TOTAL BUILDING/GROUNDS EXPENSES \$ 59,500	20-9014-6001	ACTIVITY ENRICHMENT FEE	<u>-</u>	57,732
10-6330-6005 UNIVERSITY POLICE 15,000 10-7500-6005 GROUNDS MAINT. 20-2000-6005 STUDENT HOUSING 20-5030-6005 STORY ARENA TOTAL OTHER SUPPLIES 15,000 21,200 125,000 9,000 134,000 10-6410-6008 ALUMNI 20-2030-6008 UNIVERSITY VILLAGE TOTAL BUILDING/GROUNDS EXPENSES \$ 59,500	TOTAL TRANS	FERS TO AGENCIES	=	\$ 361,023
10-7500-6005 GROUNDS MAINT. 6,200 20-2000-6005 STUDENT HOUSING 20-5030-6005 STORY ARENA 125,000 9,000 134,000 TOTAL OTHER SUPPLIES \$ 155,200 10-6410-6008 ALUMNI UNIVERSITY VILLAGE BUILDING/GROUNDS EXPENSES 10,000 20-2030-6008 UNIVERSITY VILLAGE \$ 59,500	10-9995-6004	DEBT SERVICE	ACCOUNTING/PROFESSIONAL FEES	\$ 35,000
20-2000-6005 20-5030-6005 STUDENT HOUSING 9,000 20-5030-6005 STORY ARENA 134,000 TOTAL OTHER SUPPLIES \$ 155,200 10-6410-6008 20-2030-6008 ALUMNI UNIVERSITY VILLAGE BUILDING/GROUNDS EXPENSES 10,000 49,500 TOTAL BUILDING/GROUNDS EXPENSES \$ 59,500			OTHER SUPPLIES	
20-5030-6005 STORY ARENA 9,000 134,000 TOTAL OTHER SUPPLIES \$ 155,200 10-6410-6008 ALUMNI BUILDING/GROUNDS EXPENSES 10,000 49,500 TOTAL BUILDING/GROUNDS EXPENSES \$ 59,500			-	21,200
TOTAL OTHER SUPPLIES \$ 155,200 10-6410-6008 ALUMNI BUILDING/GROUNDS EXPENSES 10,000 20-2030-6008 UNIVERSITY VILLAGE \$ 49,500 TOTAL BUILDING/GROUNDS EXPENSES \$ 59,500			-	
10-6410-6008 ALUMNI BUILDING/GROUNDS EXPENSES 10,000 49,500 TOTAL BUILDING/GROUNDS EXPENSES \$ 59,500			-	134,000
20-2030-6008 UNIVERSITY VILLAGE 49,500 TOTAL BUILDING/GROUNDS EXPENSES \$ 59,500	TOTAL OTHER	SUPPLIES	=	\$ 155,200
		_	BUILDING/GROUNDS EXPENSES	
10-5310-6009 TESTING/DISABILITY SERVICES GENERAL TESTING FEES \$ 1,500.00	TOTAL BUILDII	NG/GROUNDS EXPENSES	-	\$ 59,500
	10-5310-6009	TESTING/DISABILITY SERVICES	GENERAL TESTING FEES	\$ 1,500.00

Account #	Department	Account Title	Amount
10-1110-6011 10-1210-6011 10-1310-6011 10-1410-6011 10-1510-6011	RANKIN COLLEGE OF BUSINESS COLLEGE OF EDUCATION COLLEGE OF LIBERAL & PERF ARTS COLLEGE OF SCI & ENGINEERING SCHOOL OF GRADUATE STUDIES	CONTINGENCY	 1,500 1,500 1,500 1,500 1,500
TOTAL FOR CO	ONTINGENCY		\$ 7,500
20-1013-6014 20-1014-6014 20-1016-6014 20-1027-6014 20-1036-6014	MEN'S BASKETBALL BASEBALL WOMEN'S BASKETBALL SOFTBALL JV SOFTBALL	OFFICIALS	9,000 3,500 9,000 6,500 2,500
TOTAL FOR OF	FFICIALS		\$ 30,500
20-2000-6015	STUDENT HOUSING	CONTRIBUTION	\$ 75,000
TOTAL FOR SU	JPPLIES & SERVICES		\$ 9,671,480

SOUTHERN ARKANSAS UNIVERSITY E & G AND AUXILIARY EXPENSE REPORT MAINTENANCE / SERVICE CONTRACTS FOR THE YEAR ENDED JUNE 30, 2019

Account #	Department	Account Title	Amount
10-3020-6060 10-4523-6060 10-4530-6060 10-5505-6060 10-5610-6060 10-6310-6060 10-6421-6060 10-6421-6060	MBITC INFORMATION TECH SERVICES TECHNOLOGY COMPUTER LAB OFFICE OF INTERNATIONAL STU STUDENT DATA IMAGING TELEPHONE ADMINISTRATIVE TECHNOLOGY DEVELOPMENT BLDG MNTCE-SERVICE CONTRACTS	MNTCE/SERVICE CONTRACTS	\$ 18,000 326,434 236,001 20,400 23,216 35,275 150,966 47,000 144,567
10-7220-6060 10-7300-6060	HVAC SHOP CUSTODIAL		375,955 1,292,604
10-7400-6060 TOTAL FOR EI	UTILITIES DUCATIONAL & GENERAL		 2,701,618
20-2001-6060 20-7011-6060	UNIVERSITY COURT POST OFFICE	MNTCE/SERVICE CONTRACTS	 103,620 5,550
TOTAL FOR AL	JXILIARY		 109,170
TOTAL FOR MA	AINTENANCE AND SERVICE CONTRACTS		\$ 2,810,788

SOUTHERN ARKANSAS UNIVERSITY E & G AND AUXILIARY EXPENSE REPORT TRAVEL

Account #	Department	Account Title	,	Amount
10-1110-6180	RANKIN COLLEGE OF BUSINESS	TRAVEL	\$	1,484
10-1113-6180	ACCOUNTING/ECON/FINANCE		•	3,152
10-1114-6180	MANAGEMENT/MARKETING/MIS			5,850
10-1210-6180	COLLEGE OF EDUCATION			2,831
10-1211-6180	TEACHER EDUCATION			12,000
10-1212-6180	ADMISS, FIELD EXP, & LICENSURE			10,000
10-1214-6180	COUNSELING & PROF STUDIES			7,147
10-1221-6180	HKR			8,000
10-1223-6180	ATHLETIC TRAINING			2,533
10-1310-6180	COLLEGE OF LIBERAL & PERF ARTS			6,220
10-1311-6180	ART			3,000
10-1313-6180	ENCORE			3,220
10-1314-6180	PERFORMING ARTS & MASS COMM			6,414
10-1316-6180	THEATRE PRODUCTION			14,000
10-1318-6180	BAND			22,166
10-1319-6180	CHOIR			2,000
10-1321-6180	LANGUAGES			5,894
10-1323-6180	WRITING CENTER			1,746
10-1324-6180	TRANSITIONAL STUDIES			1,541
10-1325-6180	ESL-ENGLISH AS A 2ND LANGUAGE			5,820
10-1331-6180	HISTORY			2,060
10-1332-6180	BEHAVIORAL/SOCIAL SCIENCES			3,100
10-1333-6180	PUBLIC ADMINISTRATION			2,423
10-1410-6180	COLLEGE OF SCI & ENGINEERING			2,073
10-1411-6180 10-1412-6180	AGRICULTURE BIOLOGY			3,609
10-1413-6180	NURSING			4,275 6,535
10-1414-6180	VO AGRI			6,535 3,649
10-1414-6180	ENGINEERING & PHYSICS			3,049 4,532
10-1420-6180	BIOCHEMISTRY & CHEMISTRY			4,532 2,691
10-1421-6180	NATURAL RESOURCE RESEARCH CTR			873
10-1422-6180	MATH & COMPUTER SCIENCE			2,000
10-1450-6180	HONORS COLLEGE			13,731
10-1453-6180	FACULTY RECRUITING			20,983
10-1461-6180	CONTINUING EDUCATION			2,400
10-1463-6180	CENTER FOR ECONOMIC EDUCATION			1,244
10-1510-6180	SCHOOL OF GRADUATE STUDIES			6,000
10-2005-6180	GRANTS ADMIN.			4,835
10-2310-6180	C/S UPWARD BOUND			796
10-2359-6180	C/S-SMALL BUSINESS DEV-FY18			2,200
10-2360-6180	C/S SMALL BUSINESS DEV-FY19			2,200
10-2975-6180	STUDENT RESEARCH			5,000
10-2980-6180	SPECIAL STUDENT TRAVEL			5,985
10-3195-6180	COMMUNITY ENRICHMENT			332
10-3461-6180	COMMUNITY EDUCATION			1,845
10-4010-6180	LIBRARY			1,161
10-4300-6180	FARM/DAIRY			4,850
10-4510-6180	FACULTY DEVELOPMENT			7,238
10-4517-6180	ACADEMIC ACCREDITATION			11,071
10-4518-6180	INSTITUTIONAL EFFECTIVENESS			1,000
10-4521-6180	TITLE IX			3,500
10-4523-6180	INFORMATION TECH SERVICES			9,700
10-4570-6180	ADVISING CENTER			777
10-4572-6180	ACADEMIC ADVISORS			1,000
10-4575-6180	DISTANCE LEARNING			6,000
10-5100-6180	OFFICE OF STUDENT LIFE			2,074

SOUTHERN ARKANSAS UNIVERSITY E & G AND AUXILIARY EXPENSE REPORT TRAVEL

Account #	FOR THE YEAR Department	R ENDED JUNE 30, 2019 Account Title	Amount
10-5110-6180	STUDENT ACTIVITIES		1,617
10-5115-6180	STUDENT ORIENTATION		389
10-5116-6180	RESIDENTIAL LEARNING COMMUN.		25,000
10-5125-6180	MULTICULTURAL SERVICES		4,500
10-5190-6180	PRESIDENT'S AMBASSADORS		959
10-5200-6180 10-5210-6180	INTRAMURALS STUDENT/FACULTY EXCHANGE		291 21,569
10-5210-6180	CHEERLEADERS		9,000
10-5225-6180	MULERIDER ACTIVITY CENTER		2,500
10-5300-6180	EMPLOYMENT RESOURCE CENTER		970
10-5310-6180	TESTING/DISABILITY SERVICES		1,400
10-5311-6180	COUNSELING SERVICES		2,000
10-5315-6180	ADAPT		590
10-5318-6180	EARLY INTERVENTION SERVICES		1,455
10-5400-6180	FINANCIAL AID		2,903
10-5500-6180	ENROLLMENT SERVICES		41,703
10-5505-6180	OFFICE OF INTERNATIONAL STU		9,215
10-5507-6180	INTL STUDENT RECRUITING		5,000
10-5550-6180	STUDENT SUCCESS		2,032
10-5600-6180	REGISTRAR		2,000
10-5601-6180	REGISTRAR-VETERAN'S ADMIN		243
10-6100-6180	BOARD OF TRUSTEES		1,000
10-6110-6180	PRESIDENT		10,137
10-6114-6180	PRESIDENT EMERITUS		3,000
10-6120-6180	VP ACADEMIC AFFAIRS		8,365
10-6130-6180	VP ADMIN/LEGAL COUNSEL		3,733
10-6135-6180	VP FINANCE		4,000
10-6140-6180	VP STUDENT AFFAIRS		4,862
10-6160-6180 10-6200-6180	INSTITUTIONAL RESEARCH OFFICE OF ACCOUNTING		4,000 8,000
10-6300-6180	HUMAN RESOURCES		2,000
10-6305-6180	OFFICE OF PURCHASING/PAYROLL		3,000
10-6330-6180	UNIVERSITY POLICE		7,954
10-6345-6180	STAFF RECRUITMENT		3,317
10-6410-6180	ALUMNI		5,820
10-6420-6180	SAU FOUNDATION		2,000
10-6421-6180	DEVELOPMENT		22,000
10-6439-6180	COMMUNICATIONS (WEB)		3,956
10-6440-6180	COMMUNICATIONS CENTER		2,953
10-7100-6180	PLANT ADMINISTRATION		3,090
10-7200-6180	BUILDING MAINT.		370
TOTAL FOR ED	DUCATIONAL & GENERAL		517,653
20-1010-6180	ATHLETIC ADMINISTRATION	TRAVEL	9,000
20-1011-6180	SPORTS INFORMATION		4,000
20-1012-6180	FOOTBALL		53,000
20-1013-6180	MEN'S BASKETBALL		51,400
20-1014-6180	BASEBALL		40,000
20-1016-6180	WOMEN'S BASKETBALL		51,400
20-1017-6180 20-1018-6180	VOLLEYBALL MEN'S TENNIS		19,950 15,000
20-1018-6180	MEN'S GOLF		15,000 13,000
20-1019-6180	ATHLETIC TRAINER		6,500
20-1020-6180	RODEO		44,500
20-1022-0100	MEN'S CROSS COUNTRY/TRACK		25,000
			23,300

SOUTHERN ARKANSAS UNIVERSITY E & G AND AUXILIARY EXPENSE REPORT TRAVEL

Account #	Department	Account Title	Amount
00 4007 0400	00570444		04.000
20-1027-6180	SOFTBALL		61,600
20-1029-6180	WOMEN'S CROSS COUNTRY/TRACK		37,000
20-1030-6180	ATHLETIC RECRUITING		2,700
20-1032-6180	WOMEN'S GOLF		13,000
20-1034-6180	POST SEASON PLAY		45,000
20-1035-6180	WOMEN'S TENNIS		15,000
20-1036-6180	JV SOFTBALL		5,000
20-2000-6180	STUDENT HOUSING		11,879
20-5021-6180	REYNOLDS CENTER		2,329
20-7011-6180	POST OFFICE		500
20-8011-6180	HEALTH SERVICES		2,331
20-9011-6180	BRAY		461
20-9012-6180	MULERIDER		 485
TOTAL FOR A	UXILIARY		 530,035
TOTAL FOR T	RAVEL		\$ 1,047,688

SOUTHERN ARKANSAS UNIVERSITY E & G AND AUXILIARY EXPENSE REPORT UTILITIES

Account #	Department	Account Title	Amount
10-7402-6450	ALLOCATED UTILITIES	ALLOCATED UTILITIES	\$ (831,568)
10-3020-6451 10-3196-6451 10-7400-6451	MBITC SAU ON THE SQUARE UTILITIES	ELECTRIC	22,900 20,000 1,326,816
			1,369,716
10-3196-6452 10-7400-6452	SAU ON THE SQUARE UTILITIES	GAS	2,500 441,753
			444,253
10-3020-6453 10-3196-6453 10-7400-6453	MBITC SAU ON THE SQUARE UTILITIES	WATER	1,127 1,250 210,000
			212,377
10-7400-6454	UTILITIES	SOLID WASTE	40,000
10-7400-6455	UTILITIES	WASTEWATER	187,250
10-3020-6457 10-3196-6457	MBITC SAU ON THE SQUARE	TELEPHONE	3,500 2,500
			6,000
TOTAL FOR C	JRRENT E & G		1,428,028
20-2001-6451 20-5114-6451	UNIVERSITY COURT INTERNATIONAL STUDENTS CENTER	ELECTRIC	24,218 3,700
			27,918
20-5114-6452	INTERNATIONAL STUDENTS CENTER	GAS	2,100
20-2001-6453 20-5114-6453	UNIVERSITY COURT INTERNATIONAL STUDENTS CENTER	WATER	7,200 1,250
			8,450
20-2001-6456	UNIVERSITY COURT	CABLE	8,650
TOTAL FOR AL	JXILIARY ENTERPRISES		47,118
TOTAL FOR U	TILITIES		\$ 1,475,146

SOUTHERN ARKANSAS UNIVERSITY E & G AND AUXILIARY EXPENSE REPORT INSURANCE FOR THE YEAR ENDED JUNE 30, 2019

Account #	Department	Account Title	Am	ount
10-1413-6460	NURSING	INSURANCE	\$	2,500.00
10-3020-6460	MBITC			4,850
10-6320-6460	MOTOR POOL			54,684
10-6340-6460	GENERAL INSURANCE			43,000
10-7105-6460	PROPERTY INSURANCE AND TAXES			200,000
10-7106-6460	ALLOCATED INSURANCE			(110,039)
TOTAL FOR EDUCATION & GE	NERAL			194,995
20-1010-6460	ATHLETIC ADMINISTRATION			65,000
20-1022-6460	RODEO			1,000
TOTAL FOR AUXILIARY				66,000
TOTAL FOR INSURANCE			\$	260,995

SOUTHERN ARKANSAS UNIVERSITY E & G AND AUXILIARY EXPENSE REPORT DEBT SERVICE FOR THE YEAR ENDED JUNE 30, 2019

Account #	Department	Account Title	Amount
10-7405-6610 10-7405-6620 10-7405-6630	PERFORMANCE CONTRACTING	PRINCIPAL ON DEBT RETIREMENT INTEREST ON DEBT RETIREMENT PAYING AGENT FEE ON DEBT RET.	\$ 100,325 13,904 1,200
			115,429
10-9908-6610	STATE REVOLVING LOAN	PRINCIPAL ON DEBT RETIREMENT	159,667
10-9913-6610 10-9913-6620 10-9913-6630	2013 BOND ISSUE (SERIES A)	PRINCIPAL ON DEBT RETIREMENT INTEREST ON DEBT RETIREMENT PAYING AGENT FEE ON DEBT RET.	215,000 203,282 2,600
			420,882
10-9914-6610 10-9914-6620 10-9914-6630	2013 BOND ISSUE (SERIES B)	PRINCIPAL ON DEBT RETIREMENT INTEREST ON DEBT RETIREMENT PAYING AGENT FEE ON DEBT RET.	20,000 26,958 650
			47,608
10-9915-6610 10-9915-6620 10-9915-6630	2015 BOND ISSUE	PRINCIPAL ON DEBT RETIREMENT INTEREST ON DEBT RETIREMENT PAYING AGENT FEE ON DEBT RET.	220,000 238,550 1,750
			460,300
10-9917-6620 10-9917-6630	2016B BOND ISSUE	INTEREST ON DEBT RETIREMENT PAYING AGENT FEE ON DEBT RET.	197,049 3,941
			200,990
10-9918-6610 10-9918-6620	PRESIDENTS HOME	PRINCIPAL ON DEBT RETIREMENT INTEREST ON DEBT RETIREMENT	35,393 12,875
			48,268
TOTAL FOR ED	DUCATION & GENERAL		1,453,144

SOUTHERN ARKANSAS UNIVERSITY E & G AND AUXILIARY EXPENSE REPORT DEBT SERVICE FOR THE YEAR ENDED JUNE 30, 2019

Account #	Department	Account Title	Amount
20-9015-6610 20-9015-6620	2017 LOAN-UC	PRINCIPAL ON DEBT RETIREMENT INTEREST ON DEBT RETIREMENT	47,190 17,166
			64,356
20-9907-6610 20-9907-6620	2014 BOND ISSUE	PRINCIPAL ON DEBT RETIREMENT INTEREST ON DEBT RETIREMENT	415,000 289,843
20-9907-6630		PAYING AGENT FEE ON DEBT RET.	708,543
20-9908-6610 20-9908-6620 20-9908-6630	2016 BOND ISSUE	PRINCIPAL ON DEBT RETIREMENT INTEREST ON DEBT RETIREMENT PAYING AGENT FEE ON DEBT RET.	295,000 269,598 3,500
			568,098
20-9915-6610 20-9915-6620 20-9915-6630	2017 BOND ISSUE	PRINCIPAL ON DEBT RETIREMENT INTEREST ON DEBT RETIREMENT PAYING AGENT FEE ON DEBT RET.	165,000 297,650 3,500
			466,150
20-9916-6620	2018 BOND ISSUE	INTEREST ON DEBT RETIREMENT	233,893
TOTAL FOR AL	JXILIARY		2,041,040
TOTAL DEBT S	SERVICE		\$ 3,494,184

SOUTHERN ARKANSAS UNIVERSITY E & G AND AUXILIARY EXPENSE REPORT SCHOLARSHIPS AND WAIVERS FOR THE YEAR ENDED JUNE 30, 2019

Account #	Department	Account Title		Amount
10-1313-6800	ENCORE	SCHOLARSHIPS & WAIVERS	\$	9,700
10-1450-6800	HONORS COLLEGE		•	105,300
10-5115-6800	STUDENT ORIENTATION			5,000
10-5190-6800	PRESIDENT'S AMBASSADORS			83,400
10-5220-6800	CHEERLEADERS			33,200
10-8000-6800	ACADEMIC SCHOLARSHIP			6,375,000
10-8100-6800	MUSIC SCHOLARSHIPS			114,100
10-8102-6800	BAND SCHOLARSHIPS			485,000
10-8110-6800	THEATRE SCHOLARSHIPS			55,000
10-8120-6800	ART SCHOLARSHIPS			7,500
10-8130-6800	AGRICULTURE SCHOLARSHIPS			95,000
10-8200-6800	OVER 60 WAIVERS			70,000
10-8209-6800	LA PARISH WAIVER			574,000
10-8210-6800	OUT-OF-STATE WAIVERS			1,100,000
10-8211-6800	ARKANSAS TAX WAIVERS			7,114
10-8212-6800	MILITARY WAIVERS			17,300
10-8213-6800	FACULTY/STAFF WELLNESS WAIVER			57,000
10-8217-6800	HIGH SCHOOL WAIVERS			610,000
10-8218-6800	BOWIE COUNTY WAIVER			722,000
10-8220-6800	ALUMNI WAIVER			10,725
10-8300-6800	STUDENT LEADERSHIP SCHOLARSHIP			122,700
10-8320-6800	COMMUNITY COLLEGE SCHOLARSHIP			409,000
10-8321-6800	TRANSFER SCHOLARSHIPS			180,000
10-8330-6800	NON-TRADITIONAL SCHOLARSHIPS			75,000
10-8335-6800	DEPARTMENTAL SCHOLARSHIPS			100,000
10-8340-6800	RECRUITMENT SCHOLARSHIP			37,000
10-8345-6800	RECRUITMENT/RETENTION SCHOL			20,000
TOTAL FOR ED	DUCATIONAL & GENERAL			11,480,039
20-1012-6800	FOOTBALL	SCHOLARSHIPS & WAIVERS		503,992
20-1013-6800	MEN'S BASKETBALL			135,000
20-1014-6800	BASEBALL			128,000
20-1016-6800	WOMEN'S BASKETBALL			135,000
20-1017-6800	VOLLEYBALL			110,000
20-1018-6800	MEN'S TENNIS			50,000
20-1019-6800	MEN'S GOLF			40,000
20-1022-6800	RODEO			83,300
20-1023-6800	MEN'S CROSS COUNTRY/TRACK			95,000
20-1027-6800	SOFTBALL			128,000
20-1029-6800	WOMEN'S CROSS COUNTRY/TRACK			95,000
20-1032-6800	WOMEN'S GOLF			42,000
20-1035-6800	WOMEN'S TENNIS			65,000
20-1036-6800	JV SOFTBALL			10,000
20-2000-6800	STUDENT HOUSING			394,000
20-2030-6800	UNIVERSITY VILLAGE			56,000
20-8011-6800	HEALTH SERVICES			5,000
20-9011-6800	BRAY			3,000
TOTAL FOR AU	IXILIARY			2,078,292
TOTAL FOR SC	CHOLARSHIPS AND WAIVERS		\$	13,558,331

SOUTHERN ARKANSAS UNIVERSITY E & G AND AUXILIARY EXPENSE REPORT MAINTENANCE (ALLOCATED UTILITIES, PLANT AND INSURANCE) FOR THE YEAR ENDED JUNE 30, 2019

Account #	Department	Account Title	, ,	Amount
20-2001-6900	UNIVERSITY COURT	UTIL & INS ALLOCATION	\$	34,131
20-2009-6900	UNIVERSITY HALL			31,105
20-2010-6900	HONORS HALL-NORTH			71,460
20-2011-6900	GREENE HALL			91,845
20-2012-6900	TALBOT HALL			91,845
20-2013-6900	TALLEY HALL			91,845
20-2014-6900	HONORS HALL-SOUTH			40,949
20-2015-6900	BUSSEY HALL			107,193
20-2016-6900	HARROD HALL			81,836
20-2019-6900	FINCHER HALL			69,207
20-3011-6900	FACULTY HOUSING			3,672
20-4011-6900	CAFETERIA			31,565
20-5021-6900	REYNOLDS CENTER			4,311
20-6011-6900	BOOKSTORE			11,421
20-7011-6900	POST OFFICE			3,302
20-8011-6900	HEALTH SERVICES			5,128
58-2023-6900	COLUMBIA RESIDENCE HALL			85,396
58-2025-6900	MAGNOLIA RESIDENCE HALL			85,396
TOTAL FOR MA	AINTENANCE		<u></u>	941,607
1017 LT OIC W	WITE IV WITE I		Ψ	0.11,007

SOUTHERN ARKANSAS UNIVERSITY E & G AND AUXILIARY EXPENSE REPORT EQUIPMENT AND LIBRARY HOLDINGS FOR THE YEAR ENDED JUNE 30, 2019

Account #	Department	Account Title	Amount
10-0000-7000 10-1422-7000 10-4010-7000 10-4300-7000 10-4515-7000 10-4523-7000 10-4530-7000 10-4560-7000 10-7100-7000	CURRENT E & G NATURAL RESOURCE RESEARCH CTR LIBRARY FARM/DAIRY FACULTY EVALUATIONS INFORMATION TECH SERVICES TECHNOLOGY COMPUTER LAB CLASSROOM TECHNOLOGY FEE PLANT ADMINISTRATION DUCATIONAL & GENERAL	EQUIPMENT PURCHASES	\$ 70,100 10,000 56,300 25,220 2,000 62,699 144,864 112,600 40,000
20-1018-7000 20-1022-7000 20-1029-7000 20-1035-7000 20-2000-7000 20-8011-7000 TOTAL FOR A	MEN'S TENNIS RODEO WOMEN'S CROSS COUNTRY/TRACK WOMEN'S TENNIS STUDENT HOUSING HEALTH SERVICES UXILIARY	EQUIPMENT PURCHASES	22,500 13,580 10,000 22,500 200,000 112,600
TOTAL FOR SI	MALL EQUIPMENT		904,963
10-1455-7010 TOTAL FOR E	INSTRUCTIONAL LABS QUIPMENT PURCHASES	LAB FEE EQUIPMENT PURCHASES	191,200 \$ 1,096,163
10-4010-7450	LIBRARY	LIBRARY HOLDINGS	\$ 135,000
10-4010-7451	LIBRARY	LIBRARY HOLDINGS-SUBSCRIPTIONS	\$ 225,200
10-4010-7452	LIBRARY	SUBCRIPTIONS OTHER	\$ 184,337
TOTAL FOR E	QUIPMENT AND LIBRARY HOLDINGS		\$ 1,640,700

SOUTHERN ARKANSAS UNIVERSITY E & G AND AUXILIARY EXPENSE REPORT TRANSFERS FOR THE YEAR ENDED JUNE 30, 2019

Account #	Department	Account Title	Amount
10-6330-8100 10-6331-8100	UNIVERSITY POLICE POLICE - PUBLIC SAFETY FEE	INTRAFUND TRANSFERS	\$ (19,124) 19,124
TOTAL FOR IN	TRAFUND TRANSFERS		\$ -
10-5225-8200 10-7205-8200 20-2001-8200 20-2009-8200 20-2028-8200 20-2030-8200 20-4310-8200	MULERIDER ACTIVITY CENTER CAP IMPROVE/RESERVES UNIVERSITY COURT UNIVERSITY HALL BURNS HARSH HALL UNIVERSITY VILLAGE RODEO ARENA	M & O TRANSFERS	\$ 43,500 82,945.00 17,340.00 43,750.00 30,470.00 97,375.00 8,000.00
TOTAL FOR M	& O TRANSFERS		\$ 323,380
10-0000-8300 10-1450-8300 10-6450-8300	CURRENT E & G HONORS COLLEGE COMMENCEMENT	INTERFUND TRANSFERS	\$ 1,333,453 9,700 5,000
TOTAL FOR E	DUCATIONAL & GENERAL		 1,348,153
20-1010-8300 20-4016-8300 58-2023-8300 58-2025-8300 TOTAL FOR PF	ATHLETIC ADMINISTRATION VENDING-COKE/PEPSI COLUMBIA RESIDENCE HALL MAGNOLIA RESIDENCE HALL RIVATIZED HOUSING		 (1,333,453) 15,600 477,000 442,000 (398,853)
TOTAL FOR IN	TERFUND TRANSFERS		\$ 1,272,680

Account #		AR ENDED JUNE 30, 2019 Account Title	Amount
Account #	Department	Account Title	Amount
10-0000-5010	CURRENT E & G	TEACHING SALARIES	\$ 145,500
10-0000-5015		CLASSIFIED SALARIES	56,250
10-0000-5019		CAREER SERVICE BONUS	60,000
10-0000-5020		ADMINISTRATIVE SALARIES	113,250
10-0000-5040		SALARY CONTINGENCY	100,000
10-0000-5140		SAU CWSP	1,065
10-0000-5140		ALLOCATED FRINGES	83,650
10-0000-5901		SELF INSURANCE SAVINGS	(1,000,000
10-0000-5920		FAC/STAFF TUITION WAIVER	645,000
10-0000-7000		EQUIPMENT PURCHASES	70,100
10-0000-8300		INTERFUND TRANSFERS	1,333,453
TOTAL FOR NO	DN-CLASSIFIED CURRENT E & G		1,608,268
10-1110-5011	RANKIN COLLEGE OF BUSINESS	SUMMER TEACHING-1ST SUMMER	43,804
10-1110-5012		SUMMER TEACHING-2ND SUMMER	43,804
10-1110-5013		OVERLOAD PAY-FALL	8,500
10-1110-5014		OVERLOAD PAY-SPRING	8,500
10-1110-5015		CLASSIFIED SALARIES	30,837
10-1110-5020		ADMINISTRATIVE SALARIES	118,575
10-1110-5045		ADJUNCTS-FALL	13,465
10-1110-5046		ADJUNCTS-SPRING	17,700
10-1110-5048		ADJUNCTS-2ND SUMMER	7,400
10-1110-5130		FED CWSP	4,641
10-1110-5140		SAU CWSP	1,032
10-1110-5900		ALLOCATED FRINGES	91,896
10-1110-6000		SUPPLIES & SERVICES	7,760
10-1110-6011		CONTINGENCY	1,500
10-1110-6180		TRAVEL	1,484
			400,898
10-1113-5010	ACCOUNTING/ECON/FINANCE	TEACHING SALARIES	649,054
10-1113-5020		ADMINISTRATIVE SALARIES	4,500
10-1113-5130		FED CWSP	4,663
10-1113-5140		SAU CWSP	2,875
10-1113-5900		ALLOCATED FRINGES	228,744
10-1113-6000		SUPPLIES & SERVICES	4,884
10-1113-6180		TRAVEL	3,152
			897,872
10-1114-5010	MANAGEMENT/MARKETING/MIS	TEACHING SALARIES	954,282
10-1114-5010	W. A. V. COLIVILIA I / IVIA I A. L. I II I I I I I I I I I I I I I I I	ADMINISTRATIVE SALARIES	9,000
10-1114-5130		FED CWSP	4,583
10-1114-5140		SAU CWSP	2,292
10-1114-5900		ALLOCATED FRINGES	337,149
10-1114-5900		SUPPLIES & SERVICES	8,000
10-1114-6180		TRAVEL	5,850
			1,321,156

Account #	Department	AR ENDED JUNE 30, 2019 Account Title	Amount
71000unt n	Dopurtment	Account Hills	7 1110 4111
10-1210-5011	COLLEGE OF EDUCATION	SUMMER TEACHING-1ST SUMMER	44,846
10-1210-5012		SUMMER TEACHING-2ND SUMMER	44,846
10-1210-5013		OVERLOAD PAY-FALL	15,000
10-1210-5014		OVERLOAD PAY-SPRING	15,000
10-1210-5015		CLASSIFIED SALARIES	28,773
10-1210-5020		ADMINISTRATIVE SALARIES	20,000
10-1210-5045		ADJUNCTS-FALL	91,945
10-1210-5046		ADJUNCTS-SPRING	100,700
10-1210-5047		ADJUNCTS-1ST SUMMER	19,845
10-1210-5048		ADJUNCTS-2ND SUMMER	35,130
10-1210-5130		FED CWSP	4,142
10-1210-5140		SAU CWSP	4,286
10-1210-5900		ALLOCATED FRINGES	78,153
10-1210-6000		SUPPLIES & SERVICES	5,429
10-1210-6011		CONTINGENCY	1,500
10-1210-6180		TRAVEL	2,831
		<u> </u>	512,426
10-1211-5010	TEACHER EDUCATION	TEACHING SALARIES	360,689
10-1211-5015		CLASSIFIED SALARIES	13,680
10-1211-5020		ADMINISTRATIVE SALARIES	4,500
10-1211-5130		FED CWSP	4,212
10-1211-5900		ALLOCATED FRINGES	132,604
10-1211-6000		SUPPLIES & SERVICES	7,760
10-1211-6180		TRAVEL	12,000
		_	535,445
10-1212-5015	ADMISS, FIELD EXP, & LICENSURE	CLASSIFIED SALARIES	22,264
10-1212-5900		ALLOCATED FRINGES	7,792
10-1212-6000		SUPPLIES & SERVICES	25,569
10-1212-6180		TRAVEL	10,000
		_	65,625
10-1214-5010	COUNSELING & PROF STUDIES	TEACHING SALARIES	579,234
10-1214-5015		CLASSIFIED SALARIES	13,680
10-1214-5020		ADMINISTRATIVE SALARIES	15,000
10-1214-5130		FED CWSP	1,834
10-1214-5140		SAU CWSP	1,146
10-1214-5900		ALLOCATED FRINGES	212,770
10-1214-6000		SUPPLIES & SERVICES	3,474
10-1214-6180		TRAVEL	7,147
		<u>_</u>	834,285

Account #	FOR THE YEAR Department	EENDED JUNE 30, 2019 Account Title	Amount
10-1221-5010 10-1221-5015 10-1221-5020 10-1221-5130 10-1221-5140 10-1221-5900 10-1221-6000 10-1221-6180	HKR	TEACHING SALARIES CLASSIFIED SALARIES ADMINISTRATIVE SALARIES FED CWSP SAU CWSP ALLOCATED FRINGES SUPPLIES & SERVICES TRAVEL	674,906 21,252 12,000 3,000 2,900 247,855 11,770 8,000
10-1223-5130 10-1223-6000 10-1223-6180	ATHLETIC TRAINING	FED CWSP SUPPLIES & SERVICES TRAVEL	2,378 1,843 2,533 6,754
10-1225-5020 10-1225-5900	COLLEGE OF EDU-ASSESS-NCATE	ADMINISTRATIVE SALARIES ALLOCATED FRINGES	2,500 875 3,375
10-1310-5011 10-1310-5012 10-1310-5013 10-1310-5014 10-1310-5015 10-1310-5020 10-1310-5045 10-1310-5046 10-1310-5047 10-1310-5130 10-1310-5140 10-1310-5900 10-1310-6000 10-1310-6011 10-1310-6180	COLLEGE OF LIBERAL & PERF ARTS	SUMMER TEACHING-1ST SUMMER SUMMER TEACHING-2ND SUMMER OVERLOAD PAY-FALL OVERLOAD PAY-SPRING CLASSIFIED SALARIES ADMINISTRATIVE SALARIES EXTRA HELP SALARIES ADJUNCTS-FALL ADJUNCTS-SPRING ADJUNCTS-1ST SUMMER ADJUNCTS-2ND SUMMER FED CWSP SAU CWSP ALLOCATED FRINGES SUPPLIES & SERVICES CONTINGENCY TRAVEL	76,836 76,836 12,650 15,050 27,104 91,161 500 87,300 104,270 6,270 12,370 4,068 344 121,203 2,910 1,500 6,220
10-1311-5010 10-1311-5020 10-1311-5130 10-1311-5140 10-1311-5900 10-1311-6180	ART	TEACHING SALARIES ADMINISTRATIVE SALARIES FED CWSP SAU CWSP ALLOCATED FRINGES SUPPLIES & SERVICES TRAVEL	341,955 4,500 3,369 1,444 121,259 9,108 3,000

Account #	Department	R ENDED JUNE 30, 2019 Account Title	Amount
10-1313-6000	ENCORE	SUPPLIES & SERVICES	2,765
10-1313-6180		TRAVEL	3,220
10-1313-6800		SCHOLARSHIPS & WAIVERS	9,700
			15,685
10-1314-5010	PERFORMING ARTS & MASS COMM	TEACHING SALARIES	658,377
10-1314-5020		ADMINISTRATIVE SALARIES	50,000
10-1314-5030		EXTRA HELP SALARIES	6,900
10-1314-5130		FED CWSP	12,242
10-1314-5140		SAU CWSP	18,097
10-1314-5900		ALLOCATED FRINGES	248,467
10-1314-6000		SUPPLIES & SERVICES	16,924
10-1314-6180		TRAVEL	6,414
			1,017,421
10-1316-6000	THEATRE PRODUCTION	SUPPLIES & SERVICES	34,176
10-1316-6180		TRAVEL	14,000
			48,176
10-1318-5030	BAND	EXTRA HELP SALARIES	2,500
10-1318-5130		FED CWSP	6,000
10-1318-5140		SAU CWSP	6,000
10-1318-5900		ALLOCATED FRINGES	194
10-1318-6000		SUPPLIES & SERVICES	25,000
10-1318-6180		TRAVEL	22,166
			61,860
10-1319-6000	CHOIR	SUPPLIES & SERVICES	3,104
10-1319-6180		TRAVEL	2,000
			5,104
10-1321-5010	LANGUAGES	TEACHING SALARIES	805,835
10-1321-5020		ADMINISTRATIVE SALARIES	4,500
10-1321-5130		FED CWSP	13,535
10-1321-5140		SAU CWSP	4,513
10-1321-5900		ALLOCATED FRINGES	283,617
10-1321-6000 10-1321-6180		SUPPLIES & SERVICES TRAVEL	10,742 5,894
			1,128,636
10-1322-6000	YOUTH WRITING FEST.	SUPPLIES & SERVICES	2,650
10-1323-5020	WRITING CENTER	ADMINISTRATIVE SALARIES	26,644
10-1323-5130		FED CWSP	4,871
10-1323-5140		SAU CWSP	9,649
10-1323-5900 10-1323-6000		ALLOCATED FRINGES SUPPLIES & SERVICES	9,325 703
10-1323-6000		TRAVEL	1,746
			52,938

Account #	Department	Account Title	Amount
10-1324-5015 10-1324-5020 10-1324-5900 10-1324-6000 10-1324-6180	TRANSITIONAL STUDIES	CLASSIFIED SALARIES ADMINISTRATIVE SALARIES ALLOCATED FRINGES SUPPLIES & SERVICES TRAVEL	9,616 8,000 6,166 3,007 1,541
			28,330
10-1325-5020 10-1325-5130 10-1325-5140 10-1325-5900 10-1325-6000 10-1325-6180	ESL-ENGLISH AS A 2ND LANGUAGE	ADMINISTRATIVE SALARIES FED CWSP SAU CWSP ALLOCATED FRINGES SUPPLIES & SERVICES TRAVEL	36,204 533 533 12,671 4,000 5,820
			59,761
10-1331-5010 10-1331-5020 10-1331-5130 10-1331-5140 10-1331-5900 10-1331-6000 10-1331-6180	HISTORY	TEACHING SALARIES ADMINISTRATIVE SALARIES FED CWSP SAU CWSP ALLOCATED FRINGES SUPPLIES & SERVICES TRAVEL	478,339 2,500 13,796 3,450 168,294 6,366 2,060
			674,805
10-1332-5010 10-1332-5015 10-1332-5020 10-1332-5130 10-1332-5140 10-1332-6000 10-1332-6180	BEHAVIORAL/SOCIAL SCIENCES	TEACHING SALARIES CLASSIFIED SALARIES ADMINISTRATIVE SALARIES FED CWSP SAU CWSP ALLOCATED FRINGES SUPPLIES & SERVICES TRAVEL	522,897 20,226 4,500 7,060 6,174 191,668 8,803 3,100
10-1333-6000 10-1333-6180	PUBLIC ADMINISTRATION	SUPPLIES & SERVICES TRAVEL	764,428 1,106 2,423
			3,529
10-1336-6000	ANTHROPOLOGY	SUPPLIES & SERVICES	410
10-1337-6000	ARCHEOLOGY/ANTHROPOLOGY	SUPPLIES & SERVICES	11,350

Account #	FOR THE YEA Department	AR ENDED JUNE 30, 2019 Account Title	Amount
	•	** * * *	
10-1410-5011	COLLEGE OF SCI & ENGINEERING	SUMMER TEACHING-1ST SUMMER	52,802
10-1410-5012		SUMMER TEACHING-2ND SUMMER	52,802
10-1410-5013		OVERLOAD PAY-FALL	11,500
10-1410-5014		OVERLOAD PAY-SPRING	11,500
10-1410-5015		CLASSIFIED SALARIES	46,995
10-1410-5020		ADMINISTRATIVE SALARIES	131,000
10-1410-5030		EXTRA HELP SALARIES	11,244
10-1410-5045		ADJUNCTS-FALL	160,685
10-1410-5046		ADJUNCTS-SPRING	267,045
10-1410-5047		ADJUNCTS-1ST SUMMER	105,190
10-1410-5048		ADJUNCTS-2ND SUMMER	52,385
10-1410-5130		FED CWSP	2,130
10-1410-5140		SAU CWSP	5,323
10-1410-5900		ALLOCATED FRINGES	153,542
10-1410-6000		SUPPLIES & SERVICES	4,520
10-1410-6011		CONTINGENCY	1,500
10-1410-6180		TRAVEL	2,073
		_	1,072,236
10-1411-5010	AGRICULTURE	TEACHING SALARIES	415 504
10-1411-5010	AGRICULTURE	CLASSIFIED SALARIES	415,504
			21,012
10-1411-5020		ADMINISTRATIVE SALARIES	3,000
10-1411-5130		FED CWSP	3,390
10-1411-5140		SAU CWSP	4,186
10-1411-5900		ALLOCATED FRINGES	153,831
10-1411-6000		SUPPLIES & SERVICES	7,325
10-1411-6180		TRAVEL -	3,609
			611,857
10-1412-5010	BIOLOGY	TEACHING SALARIES	569,430
10-1412-5020		ADMINISTRATIVE SALARIES	4,500
10-1412-5130		FED CWSP	12,604
10-1412-5140		SAU CWSP	7,878
10-1412-5900		ALLOCATED FRINGES	200,876
10-1412-6000		SUPPLIES & SERVICES	20,280
10-1412-6180		TRAVEL	4,275
			819,843
10-1413-5010	NURSING	TEACHING SALARIES	972,163
10-1413-5015		CLASSIFIED SALARIES	22,264
10-1413-5020		ADMINISTRATIVE SALARIES	89,619
10-1413-5130		FED CWSP	9,167
10-1413-5140		SAU CWSP	3,128
10-1413-5140		ALLOCATED FRINGES	379,416
10-1413-6000		SUPPLIES & SERVICES	23,280
10-1413-6180		TRAVEL	6,535
10-1413-6460		INSURANCE	2,500
		·	
		-	1,508,072

Account #	Department Department	Account Title	Amount
10-1414-5130	VO AGRI	FED CWSP	573
10-1414-5140	VO AGINI	SAU CWSP	573
10-1414-6000		SUPPLIES & SERVICES	2,580
10-1414-6180		TRAVEL	3,649
10-1414-0100		INAVEL	3,049
			7,375
10-1415-6000	AG JUDGING	SUPPLIES & SERVICES	2,765
10-1417-5010	PUBLIC HEALTH	TEACHING SALARIES	65,000
10-1417-5900	. 62 - 1.6 . 1 - 2 . 1 . 1	ALLOCATED FRINGES	22,750
			97.750
			87,750
10-1420-5010	ENGINEERING & PHYSICS	TEACHING SALARIES	449,028
10-1420-5020		ADMINISTRATIVE SALARIES	9,500
10-1420-5046		ADJUNCTS-SPRING	5,400
10-1420-5130		FED CWSP	1,500
10-1420-5140		SAU CWSP	4,000
10-1420-5900		ALLOCATED FRINGES	160,903
10-1420-6000		SUPPLIES & SERVICES	22,000
10-1420-6180		TRAVEL	4,532
			656,863
10 1101 5010	DIO OLIEMIOTOVA OLIEMIOTOV	TEACHING ON ADIES	252 225
10-1421-5010	BIOCHEMISTRY & CHEMISTRY	TEACHING SALARIES	253,225
10-1421-5020		ADMINISTRATIVE SALARIES	7,500
10-1421-5130		FED CWSP	2,292
10-1421-5140		SAU CWSP	4,583
10-1421-5900		ALLOCATED FRINGES	91,254
10-1421-6000 10-1421-6180		SUPPLIES & SERVICES TRAVEL	12,911 2,691
10 1421 0100		TIVIVEE	2,001
			374,456
10-1422-5020	NATURAL RESOURCE RESEARCH CTR	ADMINISTRATIVE SALARIES	45,846
10-1422-5130		FED CWSP	5,000
10-1422-5140		SAU CWSP	11,229
10-1422-5900		ALLOCATED FRINGES	16,046
10-1422-6000		SUPPLIES & SERVICES	11,640
10-1422-6180		TRAVEL	873
10-1422-7000		EQUIPMENT PURCHASES	10,000
			100,634

Account #	FOR THE YEAR Department	ENDED JUNE 30, 2019 Account Title	Amount
10-1432-5010 10-1432-5015 10-1432-5020 10-1432-5030 10-1432-5130 10-1432-5140 10-1432-5900 10-1432-6000 10-1432-6180	MATH & COMPUTER SCIENCE	TEACHING SALARIES CLASSIFIED SALARIES ADMINISTRATIVE SALARIES EXTRA HELP SALARIES FED CWSP SAU CWSP ALLOCATED FRINGES SUPPLIES & SERVICES TRAVEL	1,032,458 18,855 9,000 1,000 3,438 4,521 371,187 24,000 2,000
			1,466,459
10-1433-5010 10-1433-5045 10-1433-5046 10-1433-5130 10-1433-5140 10-1433-5900 10-1433-6000	FRESH. RETENTION COURSES	TEACHING SALARIES ADJUNCTS-FALL ADJUNCTS-SPRING ADJUNCTS-1ST SUMMER FED CWSP SAU CWSP ALLOCATED FRINGES SUPPLIES & SERVICES	21,507 45,845 21,995 440 2,292 13,547 12,819 4,304
			122,749
10-1450-5020 10-1450-5140 10-1450-5900 10-1450-6000 10-1450-6180 10-1450-6800 10-1450-8300	HONORS COLLEGE	ADMINISTRATIVE SALARIES SAU CWSP ALLOCATED FRINGES SUPPLIES & SERVICES TRAVEL SCHOLARSHIPS & WAIVERS INTERFUND TRANSFERS	84,712 1,065 29,649 5,671 13,731 105,300 9,700
			249,828
10-1453-6000 10-1453-6180	FACULTY RECRUITING	SUPPLIES & SERVICES TRAVEL	28,916 20,983 49,899
40.4454.0000	INTERNATIONAL PROCESS SERVICE	CLIDDLIEC & CEDVICEC	
10-1454-6000	INTERNATIONAL PROCESS. SERVICE	SUPPLIES & SERVICES	30,000
10-1455-7010	INSTRUCTIONAL LABS	LAB FEE EQUIPMENT PURCHASES	191,200
10-1461-5020 10-1461-5030 10-1461-5900 10-1461-6000 10-1461-6180	CONTINUING EDUCATION	ADMINISTRATIVE SALARIES EXTRA HELP SALARIES ALLOCATED FRINGES SUPPLIES & SERVICES TRAVEL	21,908 1,275 7,767 1,425 2,400

Account #	Department Department	Account Title	Amount
10-1463-5020 10-1463-5900 10-1463-6000 10-1463-6180	CENTER FOR ECONOMIC EDUCATION	ADMINISTRATIVE SALARIES ALLOCATED FRINGES SUPPLIES & SERVICES TRAVEL	18,983 6,644 369 1,244
			27,240
10-1510-5015 10-1510-5020 10-1510-5025 10-1510-5900 10-1510-6000 10-1510-6011 10-1510-6180	SCHOOL OF GRADUATE STUDIES	CLASSIFIED SALARIES ADMINISTRATIVE SALARIES GRADUATE ASSISTANTS ALLOCATED FRINGES SUPPLIES & SERVICES CONTINGENCY TRAVEL	19,232 216,600 519,200 82,541 9,763 1,500 6,000
			854,836
10-1520-5020 10-1520-5900 10-1520-6000	UNIVERSITY STUDIES	ADMINISTRATIVE SALARIES ALLOCATED FRINGES SUPPLIES & SERVICES	12,750 4,463 2,000
			19,213
TOTAL FOR IN	STRUCTION		18,853,879
10-2005-6000 10-2005-6180	GRANTS ADMIN.	SUPPLIES & SERVICES TRAVEL	1,746 4,835
			6,581
10-2006-6000	C/S GRANTS	SUPPLIES & SERVICES	8,730
10-2220-6000	BUS INTELLECTUAL CONTR/RES	SUPPLIES & SERVICES	753
10-2310-5140 10-2310-6180	C/S UPWARD BOUND	SAU CWSP TRAVEL	3,218
			4,014
10-2359-5020 10-2359-5900 10-2359-6180	C/S-SMALL BUSINESS DEV-FY18	ADMINISTRATIVE SALARIES ALLOCATED FRINGES TRAVEL	18,197 16,372 2,200
			36,769
10-2360-5020 10-2360-5900 10-2360-6180	C/S SMALL BUSINESS DEV-FY19	ADMINISTRATIVE SALARIES ALLOCATED FRINGES TRAVEL	18,197 16,372 2,200
			36,769
10-2600-6000	CLASSROOM TECHNOLOGY	SUPPLIES & SERVICES	6,790

Account #	FOR THE YE Department	EAR ENDED JUNE 30, 2019 Account Title	Amount
10-2800-5900 10-2800-6000	FACULTY RESEARCH	ALLOCATED FRINGES SUPPLIES & SERVICES	29,427 98,090
			127,517
10-2900-6000	TEACHING TECH. RESEARCH	SUPPLIES & SERVICES	7,760
10-2975-6000 10-2975-6180	STUDENT RESEARCH	SUPPLIES & SERVICES TRAVEL	10,000 5,000
			15,000
10-2980-6180	SPECIAL STUDENT TRAVEL	TRAVEL	5,985
TOTAL FOR RE	ESEARCH		256,668
10-3010-5020 10-3010-5130 10-3010-5900	GOLDEN TRIANGLE	ADMINISTRATIVE SALARIES FED CWSP ALLOCATED FRINGES	32,000 573 11,200
			43,773
10-3020-6000 10-3020-6060 10-3020-6451 10-3020-6453 10-3020-6457 10-3020-6460	MBITC	SUPPLIES & SERVICES MNTCE/SERVICE CONTRACTS ELECTRIC WATER TELEPHONE INSURANCE	1,000 18,000 22,900 1,127 3,500 4,850
			51,377
10-3022-6000	MAKING MAGNOLIA BLOSSOM	SUPPLIES & SERVICES	3,000
10-3050-5020 10-3050-5900	ECONOMIC DEVELOPMENT	ADMINISTRATIVE SALARIES ALLOCATED FRINGES	10,200 3,570
			13,770
10-3150-5130 10-3150-6000	MAGNOLIA CHRB-HUD	FED CWSP SUPPLIES & SERVICES	573 970
			1,543
10-3195-6000 10-3195-6180	COMMUNITY ENRICHMENT	SUPPLIES & SERVICES TRAVEL	14,215 332
			14,547

Account #	Department	Account Title	Amount
10-3196-5030 10-3196-5130 10-3196-5140 10-3196-5900 10-3196-6451 10-3196-6452	SAU ON THE SQUARE	EXTRA HELP SALARIES FED CWSP SAU CWSP ALLOCATED FRINGES ELECTRIC GAS	6,500 6,500 6,500 504 20,000 2,500
10-3196-6453 10-3196-6457		WATER TELEPHONE _	1,250 2,500 46,254
10-3421-6000	SCIENCE FAIR	SUPPLIES & SERVICES	1,106
10-3461-5020 10-3461-5030 10-3461-5130 10-3461-5140 10-3461-5900 10-3461-6000 10-3461-6180	COMMUNITY EDUCATION	ADMINISTRATIVE SALARIES EXTRA HELP SALARIES FED CWSP SAU CWSP ALLOCATED FRINGES SUPPLIES & SERVICES TRAVEL	21,908 14,000 6,646 6,646 8,753 15,460 1,845
10-3500-6000	COMMUNITY SERVICE INCUBATOR	SUPPLIES & SERVICES _	75,258 388
TOTAL FOR PL	JBLIC SERVICE	-	251,016
10-4000-5020 10-4000-5900	ACADEMIC SUPPORT	ADMINISTRATIVE SALARIES ALLOCATED FRINGES	43,657 15,280
		-	58,937
10-4010-5015 10-4010-5020 10-4010-5130 10-4010-5140 10-4010-6900 10-4010-6180 10-4010-7000 10-4010-7450 10-4010-7451 10-4010-7452	LIBRARY	CLASSIFIED SALARIES ADMINISTRATIVE SALARIES FED CWSP SAU CWSP ALLOCATED FRINGES SUPPLIES & SERVICES TRAVEL EQUIPMENT PURCHASES LIBRARY HOLDINGS LIBRARY HOLDINGS-SUBSCRIPTION SUBCRIPTIONS OTHER	98,259 261,982 47,806 34,618 126,084 18,735 1,161 56,300 135,000 225,200 184,337
10-4014-6000	REMEDIATION TESTING	SUPPLIES & SERVICES	2,500
10-4015-6000	LIVE TEXT SUBSCRIPTIONS	SUPPLIES & SERVICES	192,100

Account #	Department Department	Account Title	Amount
10-4110-5130	MULTIMEDIA TECHNOLOGY	FED CWSP	1,012
10-4110-5140		SAU CWSP	1,112
10-4110-6000		SUPPLIES & SERVICES	2,977
			5,101
			3,101
10-4195-6000	FACULTY ENRICHMENT	SUPPLIES & SERVICES	3,686
10-4197-6000	FACULTY SENATE	SUPPLIES & SERVICES	461
10-4300-5015	FARM/DAIRY	CLASSIFIED SALARIES	12,022
10-4300-5020		ADMINISTRATIVE SALARIES	141,840
10-4300-5030		EXTRA HELP SALARIES	34,100
10-4300-5130		FED CWSP	42,581
10-4300-5140		SAU CWSP	42,581
10-4300-5900		ALLOCATED FRINGES	56,494
10-4300-6000		SUPPLIES & SERVICES	124,000
10-4300-6001		TRANSFERS TO AGENCIES	25,000
10-4300-6180		TRAVEL	4,850
10-4300-7000		EQUIPMENT PURCHASES	25,220
			508,688
10-4301-5020	MONROE FARM	ADMINISTRATIVE SALARIES	40,800
10-4301-5030		EXTRA HELP SALARIES	5,000
10-4301-5130		FED CWSP	5,323
10-4301-5140		SAU CWSP	5,323
10-4301-5900		ALLOCATED FRINGES	14,668
10-4301-6000		SUPPLIES & SERVICES	139,720
			210,834
10-4350-5015	SAU AQUATIC CENTER	CLASSIFIED SALARIES	23,377
10-4350-5030		EXTRA HELP SALARIES	8,000
10-4350-5130		FED CWSP	22,916
10-4350-5140		SAU CWSP	8,021
10-4350-5900		ALLOCATED FRINGES	8,802
10-4350-6000		SUPPLIES & SERVICES	2,875
			73,991
10-4432-5130	MATH LAB	FED CWSP	1,376
10-4432-5140		SAU CWSP	1,376
10-4432-6000		SUPPLIES & SERVICES	291
			3,043
10-4510-6000	FACULTY DEVELOPMENT	SUPPLIES & SERVICES	12,000
10-4510-6180		TRAVEL	7,238
			19,238
10-4512-6000	HONOR PROFESSOR AWARDS	SUPPLIES & SERVICES	3,880

Account #	FOR THE YEA	AR ENDED JUNE 30, 2019 Account Title	Amount
	•		
10-4515-6000	FACULTY EVALUATIONS	SUPPLIES & SERVICES	6,000
10-4515-7000		EQUIPMENT PURCHASES	2,000
			8,000
10-4516-6000	FAC EVAL/ADMIN	SUPPLIES & SERVICES	461
10-4517-5020	ACADEMIC ACCREDITATION	ADMINISTRATIVE SALARIES	5,000
10-4517-5900		ALLOCATED FRINGES	1,750
10-4517-6000		SUPPLIES & SERVICES	63,000
10-4517-6180		TRAVEL	11,071
			80,821
10 1510 5015	NOTITUTIONAL EFFOTIVENCE	OLAGOIFIED GALADIEG	40,000
10-4518-5015	INSTITUTIONAL EFFECTIVENESS	CLASSIFIED SALARIES	19,232
10-4518-5020		ADMINISTRATIVE SALARIES	75,949
10-4518-5030 10-4518-5900		EXTRA HELP SALARIES ALLOCATED FRINGES	18,000 34,708
10-4518-6000		SUPPLIES & SERVICES	2,000
10-4518-6180		TRAVEL	1,000
			150,889
	1015		
10-4519-5020	AQIP	ADMINISTRATIVE SALARIES	25,000
10-4519-5900 10-4519-6000		ALLOCATED FRINGES SUPPLIES & SERVICES	8,750
10-4519-6000		SUFFLIES & SERVICES	16,000
			49,750
10-4521-5020	TITLE IX	ADMINISTRATIVE SALARIES	5,000
10-4521-5030		EXTRA HELP SALARIES	9,500
10-4521-5140		SAU CWSP	1,300
10-4521-5900		ALLOCATED FRINGES	2,486
10-4521-6000		SUPPLIES & SERVICES	4,500
10-4521-6180		TRAVEL	3,500
			26,286
10-4523-5015	INFORMATION TECH SERVICES	CLASSIFIED SALARIES	136,855
10-4523-5020		ADMINISTRATIVE SALARIES	204,114
10-4523-5900		ALLOCATED FRINGES	119,339
10-4523-6000		SUPPLIES & SERVICES	53,629
10-4523-6060		MNTCE/SERVICE CONTRACTS	326,434
10-4523-6180		TRAVEL	9,700
10-4523-7000		EQUIPMENT PURCHASES	62,699
			912,770

Account #	Department	AR ENDED JUNE 30, 2019 Account Title	Amount
10-4530-5015 10-4530-5020 10-4530-5030	TECHNOLOGY COMPUTER LAB	CLASSIFIED SALARIES ADMINISTRATIVE SALARIES EXTRA HELP SALARIES	45,721 107,132 2,902
10-4530-5130 10-4530-5140		FED CWSP SAU CWSP	4,077 14,848
10-4530-5900 10-4530-6000		ALLOCATED FRINGES SUPPLIES & SERVICES	53,723 51,685
10-4530-6060 10-4530-7000		MNTCE/SERVICE CONTRACTS EQUIPMENT PURCHASES	236,001 144,864
			660,953
10-4560-7000	CLASSROOM TECHNOLOGY FEE	EQUIPMENT PURCHASES	112,600
10-4570-5015	ADVISING CENTER	CLASSIFIED SALARIES	26,247
10-4570-5020 10-4570-5130		ADMINISTRATIVE SALARIES FED CWSP	160,979 8,225
10-4570-5140		SAU CWSP	10,007
10-4570-5900 10-4570-6000		ALLOCATED FRINGES SUPPLIES & SERVICES	65,529 9,800
10-4570-6180		TRAVEL	777
			281,564
10-4572-5020	ACADEMIC ADVISORS	ADMINISTRATIVE SALARIES	144,942
10-4572-5900 10-4572-6000		ALLOCATED FRINGES SUPPLIES & SERVICES	50,730 3,000
10-4572-6180		TRAVEL	1,000
			199,672
10-4575-5020	DISTANCE LEARNING	ADMINISTRATIVE SALARIES	39,096
10-4575-5900 10-4575-6000		ALLOCATED FRINGES SUPPLIES & SERVICES	13,684 120,490
10-4575-6180		TRAVEL	6,000
			179,270
10-4580-6000	BLACKBOARD	SUPPLIES & SERVICES	83,271
TOTAL FOR AG	CADEMIC SUPPORT		5,018,248
10-5100-5015	OFFICE OF STUDENT LIFE	CLASSIFIED SALARIES	19,232
10-5100-5020		ADMINISTRATIVE SALARIES	80,367
10-5100-5130		FED CWSP	6,755
10-5100-5140 10-5100-5900		SAU CWSP ALLOCATED FRINGES	4,898 34,860
10-5100-6000		SUPPLIES & SERVICES	26,957
10-5100-6180		TRAVEL	2,074
			175,143

Account #	POR THE YEA Department	Account Title	Amount
10-5110-5015 10-5110-5020 10-5110-5130 10-5110-5140 10-5110-5900 10-5110-6000 10-5110-6180	STUDENT ACTIVITIES	CLASSIFIED SALARIES ADMINISTRATIVE SALARIES FED CWSP SAU CWSP ALLOCATED FRINGES SUPPLIES & SERVICES TRAVEL	27,948 85,610 8,753 3,526 39,745 11,935 1,617
10-5115-6000 10-5115-6180 10-5115-6800	STUDENT ORIENTATION	SUPPLIES & SERVICES TRAVEL SCHOLARSHIPS & WAIVERS	179,134 6,971 389 5,000
10-5116-5010 10-5116-5020 10-5116-5900 10-5116-6000 10-5116-6180	RESIDENTIAL LEARNING COMMUN.	TEACHING SALARIES ADMINISTRATIVE SALARIES ALLOCATED FRINGES SUPPLIES & SERVICES TRAVEL	5,100 1,200 2,205 2,359 25,000
10-5120-5130 10-5120-5140 10-5120-6000	PROJECT PAL	FED CWSP SAU CWSP SUPPLIES & SERVICES	35,864 12,261 9,882 1,037
10-5125-5020 10-5125-5130 10-5125-5140 10-5125-5900 10-5125-6000 10-5125-6180	MULTICULTURAL SERVICES	ADMINISTRATIVE SALARIES FED CWSP SAU CWSP ALLOCATED FRINGES SUPPLIES & SERVICES TRAVEL	23,180 59,783 8,891 2,779 20,924 19,110 4,500
10-5130-5030 10-5130-5130 10-5130-5140 10-5130-5900	ACTIVITIES SET UP	EXTRA HELP SALARIES FED CWSP SAU CWSP ALLOCATED FRINGES	500 1,616 1,616 39
10-5190-6000 10-5190-6180 10-5190-6800	PRESIDENT'S AMBASSADORS	SUPPLIES & SERVICES TRAVEL SCHOLARSHIPS & WAIVERS	3,771 19,926 959 83,400 104,285
10-5195-6000	STUDENT ENRICHMENT	SUPPLIES & SERVICES	1,567

Account #	FOR THE YEAR Department	R ENDED JUNE 30, 2019 Account Title	Amount
10-5200-5130 10-5200-5140 10-5200-6000 10-5200-6180	INTRAMURALS	FED CWSP SAU CWSP SUPPLIES & SERVICES TRAVEL	14,781 4,011 2,765 291
			21,848
10-5210-6000 10-5210-6180	STUDENT/FACULTY EXCHANGE	SUPPLIES & SERVICES TRAVEL	7,716 21,569
			29,285
10-5220-5020 10-5220-5030 10-5220-5900 10-5220-6000 10-5220-6180 10-5220-6800	CHEERLEADERS	ADMINISTRATIVE SALARIES EXTRA HELP SALARIES ALLOCATED FRINGES SUPPLIES & SERVICES TRAVEL SCHOLARSHIPS & WAIVERS	4,000 4,000 1,710 4,123 9,000 33,200
10-5225-5020 10-5225-5130 10-5225-5140 10-5225-5900 10-5225-6000 10-5225-6180 10-5225-8200	MULERIDER ACTIVITY CENTER	ADMINISTRATIVE SALARIES FED CWSP SAU CWSP ALLOCATED FRINGES SUPPLIES & SERVICES TRAVEL M & O TRANSFER	68,036 90,484 83,033 23,813 20,000 2,500 43,500
10-5300-5015 10-5300-5130 10-5300-5140 10-5300-5900 10-5300-6000 10-5300-6180	EMPLOYMENT RESOURCE CENTER	CLASSIFIED SALARIES FED CWSP SAU CWSP ALLOCATED FRINGES SUPPLIES & SERVICES TRAVEL	331,366 25,500 4,034 1,441 8,925 2,425 970
10-5310-5015 10-5310-5020 10-5310-5030 10-5310-5130 10-5310-5140 10-5310-6000 10-5310-6000 10-5310-6180	TESTING/DISABILITY SERVICES	CLASSIFIED SALARIES ADMINISTRATIVE SALARIES EXTRA HELP SALARIES FED CWSP SAU CWSP ALLOCATED FRINGES SUPPLIES & SERVICES GENERAL TESTING FEES TRAVEL	43,295 30,600 202,541 6,000 7,224 1,146 82,064 9,000 1,500 1,400 341,475

Department	ACCOUNT Title	Amount
COUNSELING SERVICES	CLASSIFIED SALARIES ADMINISTRATIVE SALARIES ALLOCATED FRINGES SUPPLIES & SERVICES TRAVEL	20,000 65,280 29,848 5,000 2,000
		122,128
ADA	FED CWSP SAU CWSP SUPPLIES & SERVICES	1,910 1,355 865
		4,130
ADAPT	FED CWSP SUPPLIES & SERVICES TRAVEL	1,112 2,053 590
		3,755
EARLY INTERVENTION SERVICES	ADMINISTRATIVE SALARIES EXTRA HELP SALARIES SAU CWSP ALLOCATED FRINGES SUPPLIES & SERVICES TRAVEL	61,660 6,400 4,098 22,077 1,455 1,455
ASSESSMENT FEE (VPAA)	SUPPLIES & SERVICES	28,000
FINANCIAL AID	CLASSIFIED SALARIES ADMINISTRATIVE SALARIES FED CWSP SAU CWSP ALLOCATED FRINGES SUPPLIES & SERVICES TRAVEL	238,766 108,590 27,499 7,400 121,575 13,638 2,903
STUDENT AID COMPLIANCE	ADMINISTRATIVE SALARIES	6,000 2,100
		8,100
ENROLLMENT SERVICES	CLASSIFIED SALARIES ADMINISTRATIVE SALARIES EXTRA HELP SALARIES FED CWSP SAU CWSP ALLOCATED FRINGES SUPPLIES & SERVICES TRAVEL	137,599 346,174 17,000 5,730 13,489 170,638 77,186 41,703
	ADA ADAPT EARLY INTERVENTION SERVICES ASSESSMENT FEE (VPAA) FINANCIAL AID STUDENT AID COMPLIANCE	COUNSELING SERVICES CLASSIFIED SALARIES ADMINISTRATIVE SALARIES ALLOCATED FRINGES SUPPLIES & SERVICES TRAVEL ADA FED CWSP SAU CWSP SUPPLIES & SERVICES FED CWSP SUPPLIES & SERVICES TRAVEL EARLY INTERVENTION SERVICES ADMINISTRATIVE SALARIES EXTRA HELP SALARIES SAU CWSP ALLOCATED FRINGES SUPPLIES & SERVICES TRAVEL ASSESSMENT FEE (VPAA) SUPPLIES & SERVICES FINANCIAL AID CLASSIFIED SALARIES ADMINISTRATIVE SALARIES FED CWSP SAU CWSP ALLOCATED FRINGES SUPPLIES & SERVICES TRAVEL STUDENT AID COMPLIANCE ADMINISTRATIVE SALARIES ALLOCATED FRINGES SUPPLIES & SERVICES TRAVEL ENROLLMENT SERVICES CLASSIFIED SALARIES ADMINISTRATIVE SALARIES SUPPLIES & SERVICES TRAVEL ENROLLMENT SERVICES CLASSIFIED SALARIES ADMINISTRATIVE SALARIES SEXTRA HELP SALARIES FED CWSP SAU CWSP SAU CWSP ALLOCATED FRINGES SUPPLIES & SERVICES ENROLLMENT SERVICES

Account #	FOR THE YEAR Department	ENDED JUNE 30, 2019 Account Title	Amount
	•		
10-5504-5020	UNIVERSITY OUTREACH-TEXARKANA	ADMINISTRATIVE SALARIES	40,647
10-5504-5900		ALLOCATED FRINGES	14,226
10-5504-6000		SUPPLIES & SERVICES	30,000
			84,873
10-5505-5015	OFFICE OF INTERNATIONAL STU	CLASSIFIED SALARIES	25,773
10-5505-5020	OFFICE OF INTERNATIONAL STO	ADMINISTRATIVE SALARIES	109,140
10-5505-5020		SAU CWSP	7,927
10-5505-5900		ALLOCATED FRINGES	47,220
10-5505-6000		SUPPLIES & SERVICES	7,081
10-5505-6060		MNTCE/SERVICE CONTRACTS	20,400
10-5505-6180		TRAVEL	9,215
			226,756
10-5507-6180	INTL STUDENT RECRUITING	TRAVEL	5,000
10-5510-6000	CATALOGS & SCHEDULES	SUPPLIES & SERVICES	10,864
10-5515-6000	PUBLICATIONS	SUPPLIES & SERVICES	36,562
10-5516-6000	MARKETING	SUPPLIES & SERVICES	255,000
10-5550-5020	STUDENT SUCCESS	ADMINISTRATIVE SALARIES	38,507
10-5550-5030		EXTRA HELP SALARIES	890
10-5550-5130		FED CWSP	3,300
10-5550-5140		SAU CWSP	3,794
10-5550-5900		ALLOCATED FRINGES	13,546
10-5550-6000		SUPPLIES & SERVICES	64,300
10-5550-6180		TRAVEL	2,032
			126,369
10-5560-5030	FRESHMEN ORIENTATION (BAM)	EXTRA HELP SALARIES	6,000
10-5560-5130	,	FED CWSP	2,130
10-5560-5140		SAU CWSP	2,130
10-5560-5900		ALLOCATED FRINGES	465
10-5560-6000		SUPPLIES & SERVICES	27,000
			37,725
10-5600-5015	REGISTRAR	CLASSIFIED SALARIES	115,060
10-5600-5020		ADMINISTRATIVE SALARIES	124,993
10-5600-5030		EXTRA HELP SALARIES	1,500
10-5600-5130		FED CWSP	15,952
10-5600-5140		SAU CWSP	5,170
10-5600-5900		ALLOCATED FRINGES	84,135
10-5600-6000		SUPPLIES & SERVICES	12,600
10-5600-6180		TRAVEL	2,000
			361,410

Account #	FOR THE YE Department	AR ENDED JUNE 30, 2019 Account Title	Amount
10-5601-6000 10-5601-6180	REGISTRAR-VETERAN'S ADMIN	SUPPLIES & SERVICES TRAVEL	427 243
			670
10-5610-6000 10-5610-6060	STUDENT DATA IMAGING	SUPPLIES & SERVICES MNTCE/SERVICE CONTRACTS	13,250 23,216
			36,466
10-5611-6000	STUDENT MESSAGING SERVICE	SUPPLIES & SERVICES	8,940
TOTAL FOR ST	TUDENT SERVICES		4,258,376
10-6001-5015 10-6001-5900	AGENCY TRANSFERS	CLASSIFIED SALARIES ALLOCATED FRINGES	22,500 7,875
			30,375
10-6100-6000 10-6100-6180	BOARD OF TRUSTEES	SUPPLIES & SERVICES TRAVEL	1,000 1,000
			2,000
10-6110-5015 10-6110-5020 10-6110-5030 10-6110-5130 10-6110-5140 10-6110-5900 10-6110-6000 10-6110-6180	PRESIDENT	CLASSIFIED SALARIES ADMINISTRATIVE SALARIES EXTRA HELP SALARIES FED CWSP SAU CWSP ALLOCATED FRINGES SUPPLIES & SERVICES TRAVEL	45,071 235,000 600 7,678 6,669 98,071 20,000 10,137
			423,226
10-6111-6000	PRESIDENT CONTINGENCY	SUPPLIES & SERVICES	20,000
10-6114-6180	PRESIDENT EMERITUS	TRAVEL	3,000
10-6116-5020 10-6116-5900 10-6116-6000	EXTERNAL RELATIONS	ADMINISTRATIVE SALARIES ALLOCATED FRINGES SUPPLIES & SERVICES	76,500 26,775 36,000
			139,275

Account #	POR THE YEA Department	Account Title	Amount
10-6120-5015 10-6120-5020 10-6120-5030 10-6120-5130 10-6120-5140 10-6120-5900 10-6120-6000 10-6120-6180	VP ACADEMIC AFFAIRS	CLASSIFIED SALARIES ADMINISTRATIVE SALARIES EXTRA HELP SALARIES FED CWSP SAU CWSP ALLOCATED FRINGES SUPPLIES & SERVICES TRAVEL	44,287 171,666 1,000 5,271 3,438 75,661 12,500 8,365
			322,188
10-6121-6000	VPAA-CONTINGENCY	SUPPLIES & SERVICES	10,000
10-6130-5020 10-6130-5900 10-6130-6000 10-6130-6180	VP ADMIN/LEGAL COUNSEL	ADMINISTRATIVE SALARIES ALLOCATED FRINGES SUPPLIES & SERVICES TRAVEL	136,962 47,937 5,000 3,733 193,632
10-6131-6000	VP ADMIN (CONTINGENCY)	SUPPLIES & SERVICES	2,500
10-6135-5015 10-6135-5020 10-6135-5900 10-6135-6000 10-6135-6180	VP FINANCE	CLASSIFIED SALARIES ADMINISTRATIVE SALARIES ALLOCATED FRINGES SUPPLIES & SERVICES TRAVEL	29,838 135,469 57,857 5,000 4,000
			232,164
10-6136-6000	VP FINANCE (CONTINGENCY)	SUPPLIES & SERVICES	2,500
10-6137-6000	UNIVERSITY RESERVES	SUPPLIES & SERVICES	140,504
10-6140-5015 10-6140-5020 10-6140-5900 10-6140-6000 10-6140-6180	VP STUDENT AFFAIRS	CLASSIFIED SALARIES ADMINISTRATIVE SALARIES ALLOCATED FRINGES SUPPLIES & SERVICES TRAVEL	119,439 137,399 89,893 20,000 4,862
			371,593
10-6141-6000	VP STUD AFFAIRS (CONTINGENCY)	SUPPLIES & SERVICES	5,000
10-6160-5020 10-6160-5900 10-6160-6000 10-6160-6180	INSTITUTIONAL RESEARCH	ADMINISTRATIVE SALARIES ALLOCATED FRINGES SUPPLIES & SERVICES TRAVEL	66,300 23,205 3,733 4,000
			97,238
10-6175-6000	INSTITUTIONAL MEMBERSHIP	SUPPLIES & SERVICES	78,510

Account #	Department Department	Account Title	Amount
10-6180-5130 10-6180-5140 10-6180-6000	OVERSTREET	FED CWSP SAU CWSP SUPPLIES & SERVICES	9,811 9,811 2,500
			22,122
10-6190-6000	LEGAL/COLLECTIONS	SUPPLIES & SERVICES	50,000
10-6195-6000	OFFICIAL FUNCTIONS	SUPPLIES & SERVICES	25,000
10-6198-6000	STAFF SENATE	SUPPLIES & SERVICES	400
10-6200-5015 10-6200-5020 10-6200-5030 10-6200-5130 10-6200-5140 10-6200-5900 10-6200-6000 10-6200-6180	OFFICE OF ACCOUNTING	CLASSIFIED SALARIES ADMINISTRATIVE SALARIES EXTRA HELP SALARIES FED CWSP SAU CWSP ALLOCATED FRINGES SUPPLIES & SERVICES TRAVEL	303,891 70,380 36,000 2,521 2,292 133,785 15,000 8,000
10-6205-6000	BAD DEBTS	SUPPLIES & SERVICES	330,000
10-6230-6000	VISA/MASTERCARD	SUPPLIES & SERVICES	220,000
10-6300-5015 10-6300-5020 10-6300-5030 10-6300-5130 10-6300-5140 10-6300-5900 10-6300-6000 10-6300-6180	HUMAN RESOURCES	CLASSIFIED SALARIES ADMINISTRATIVE SALARIES EXTRA HELP SALARIES FED CWSP SAU CWSP ALLOCATED FRINGES SUPPLIES & SERVICES TRAVEL	28,728 58,038 20,000 6,512 6,512 31,918 5,990 2,000
			159,698
10-6305-5015 10-6305-5020 10-6305-5130 10-6305-5140 10-6305-5900 10-6305-6000 10-6305-6180	OFFICE OF PURCHASING/PAYROLL	CLASSIFIED SALARIES ADMINISTRATIVE SALARIES FED CWSP SAU CWSP ALLOCATED FRINGES SUPPLIES & SERVICES TRAVEL	140,060 55,000 6,388 2,130 68,271 16,000 3,000
10-6310-6000 10-6310-6060	TELEPHONE	SUPPLIES & SERVICES MNTCE/SERVICE CONTRACTS	3,000 35,275
10-0310-0000		WINTOE/SERVICE CONTRACTS	38,275

Account #	Department	AR ENDED JUNE 30, 2019 Account Title	Amount
10-6312-5015 10-6312-5030 10-6312-5130 10-6312-5140 10-6312-6000	TELEPHONE - ENROLLMENT	CLASSIFIED SALARIES EXTRA HELP SALARIES FED CWSP SAU CWSP ALLOCATED FRINGES SUPPLIES & SERVICES	20,226 2,900 1,146 3,438 7,304 3,188
			38,202
10-6320-5015 10-6320-5130 10-6320-5140 10-6320-5900 10-6320-6000 10-6320-6460	MOTOR POOL	CLASSIFIED SALARIES FED CWSP SAU CWSP ALLOCATED FRINGES SUPPLIES & SERVICES INSURANCE	38,589 1,004 1,330 13,506 10,177 54,684
			119,290
10-6321-6000	MOTOR POOL-COST ALLOCATION	SUPPLIES & SERVICES	(40,000)
10-6330-5015 10-6330-5020 10-6330-5030 10-6330-5130 10-6330-5140 10-6330-6000 10-6330-6005 10-6330-6180 10-6330-8100	UNIVERSITY POLICE	CLASSIFIED SALARIES ADMINISTRATIVE SALARIES EXTRA HELP SALARIES FED CWSP SAU CWSP ALLOCATED FRINGES SUPPLIES & SERVICES OTHER SUPPLIES TRAVEL INTRAFUND TRANSFERS	321,996 79,669 14,950 13,750 2,865 141,741 26,210 15,000 7,954 (19,124)
10-6331-5015 10-6331-5900 10-6331-8100	POLICE - PUBLIC SAFETY FEE	CLASSIFIED SALARIES ALLOCATED FRINGES INTRAFUND TRANSFERS	34,680 12,138 19,124
			65,942
10-6340-6460	GENERAL INSURANCE	INSURANCE	43,000
10-6345-6000 10-6345-6180	STAFF RECRUITMENT	SUPPLIES & SERVICES TRAVEL	15,000 3,317
			18,317
10-6350-6000	STAFF DEVELOPMENT	SUPPLIES & SERVICES	4,608
10-6400-5015 10-6400-5020 10-6400-5900 10-6400-6000 10-6400-6060	ADMINISTRATIVE TECHNOLOGY	CLASSIFIED SALARIES ADMINISTRATIVE SALARIES ALLOCATED FRINGES SUPPLIES & SERVICES MNTCE/SERVICE CONTRACTS	45,322 43,657 31,143 10,699 150,966
			281,787

Account #	FOR THE YEAR Department	ENDED JUNE 30, 2019 Account Title	Amount
10-6410-5015	ALUMNI	CLASSIFIED SALARIES	19,232
10-6410-5020	ALOWIN	ADMINISTRATIVE SALARIES	121,445
10-6410-5130		FED CWSP	5,157
10-6410-5140		SAU CWSP	2,779
10-6410-5900		ALLOCATED FRINGES	49,237
10-6410-6000		SUPPLIES & SERVICES	19,812
10-6410-6008		BUILDING/GROUNDS EXPENSES	10,000
10-6410-6180		TRAVEL	5,820
			233,482
10-6411-6000	ALUMNI/DEVELOPMENT PUBLICATION	SUPPLIES & SERVICES	56,190
10-6420-5015	SAU FOUNDATION	CLASSIFIED SALARIES	66,225
10-6420-5020	one reembrinen	ADMINISTRATIVE SALARIES	79,560
10-6420-5130		FED CWSP	2,406
10-6420-5140		SAU CWSP	1,720
10-6420-5900		ALLOCATED FRINGES	51,025
10-6420-6180		TRAVEL	2,000
			202,936
10-6421-5015	DEVELOPMENT	CLASSIFIED SALARIES	58,153
10-6421-5020		ADMINISTRATIVE SALARIES	293,194
10-6421-5030		EXTRA HELP SALARIES	40,000
10-6421-5130		FED CWSP	2,130
10-6421-5140		SAU CWSP	2,130
10-6421-5900		ALLOCATED FRINGES	126,071
10-6421-6000		SUPPLIES & SERVICES	52,000
10-6421-6060 10-6421-6180		MNTCE/SERVICE CONTRACTS TRAVEL	47,000 22,000
			642,678
10-6430-5130	MEDIA RELATIONS	FED CWSP	573
10-6430-5140	WEST TREET THORSE	SAU CWSP	573
10-6430-6000		SUPPLIES & SERVICES	12,691
			13,837
10-6439-5015	COMMUNICATIONS (WEB)	CLASSIFIED SALARIES	24,684
10-6439-5020	, ,	ADMINISTRATIVE SALARIES	67,320
10-6439-5130		FED CWSP	2,980
10-6439-5140		SAU CWSP	2,865
10-6439-5900		ALLOCATED FRINGES	32,201
10-6439-6000		SUPPLIES & SERVICES	4,500
10-6439-6180		TRAVEL	3,956
			138,506

Account #	FOR THE YEA Department	R ENDED JUNE 30, 2019 Account Title	Amount
10-6440-5015 10-6440-5020 10-6440-5900 10-6440-6000 10-6440-6180	COMMUNICATIONS CENTER	CLASSIFIED SALARIES ADMINISTRATIVE SALARIES ALLOCATED FRINGES SUPPLIES & SERVICES TRAVEL	55,238 213,311 93,992 2,000 2,953
			367,494
10-6442-5030 10-6442-5130 10-6442-5140 10-6442-5900 10-6442-6000	COPY CENTER	EXTRA HELP SALARIES FED CWSP SAU CWSP ALLOCATED FRINGES SUPPLIES & SERVICES	12,127 7,208 6,704 940 74,500
			101,479
10-6443-6000	COPY CENTER-COST ALLOCATION	SUPPLIES & SERVICES	(300,000)
10-6444-6000	UNIVERSITY STORE	SUPPLIES & SERVICES	9,500
10-6445-5130 10-6445-5140 10-6445-6000	WORD PROCESSING	FED CWSP SAU CWSP SUPPLIES & SERVICES	1,146 1,146 922
			3,214
10-6446-5130 10-6446-6000	SATELLITE COPIERS	FED CWSP SUPPLIES & SERVICES	1,834 32,000
			33,834
10-6450-5030 10-6450-5900 10-6450-6000 10-6450-8300	COMMENCEMENT	EXTRA HELP SALARIES ALLOCATED FRINGES SUPPLIES & SERVICES INTERFUND TRANSFERS	1,265 98 90,000 5,000
TOTAL FOR IN	ISTITUTIONAL SUPPORT		6,517,588
10-7100-5015 10-7100-5020 10-7100-5030 10-7100-5130 10-7100-5140 10-7100-6000 10-7100-6180 10-7100-7000	PLANT ADMINISTRATION	CLASSIFIED SALARIES ADMINISTRATIVE SALARIES EXTRA HELP SALARIES FED CWSP SAU CWSP ALLOCATED FRINGES SUPPLIES & SERVICES TRAVEL EQUIPMENT PURCHASES	114,565 258,306 17,800 6,381 5,288 131,884 14,550 3,090 40,000
			591,864
10-7102-6000	ALLOCATED TO ATHLETICS	SUPPLIES & SERVICES	(125,000)

Account #	Department	Amount	
10-7105-6000 10-7105-6460	PROPERTY INSURANCE AND TAXES	SUPPLIES & SERVICES INSURANCE	6,600 200,000
			206,600
10-7106-6460	ALLOCATED INSURANCE	INSURANCE	(110,039)
10-7200-5015 10-7200-5030 10-7200-5900 10-7200-6000 10-7200-6180	BUILDING MAINT.	CLASSIFIED SALARIES EXTRA HELP SALARIES ALLOCATED FRINGES SUPPLIES & SERVICES TRAVEL	44,909 45,000 19,206 128,616 370
			238,101
10-7201-6060	BLDG MNTCE-SERVICE CONTRACTS	MNTCE/SERVICE CONTRACTS	144,567
10-7205-6000 10-7205-8200	CAP IMPROVE/RESERVES	SUPPLIES & SERVICES M & O TRANSFER	19,678 82,945
			102,623
10-7210-5015 10-7210-5130 10-7210-5140 10-7210-5900 10-7210-6000	CARPENTRY SHOP	CLASSIFIED SALARIES FED CWSP SAU CWSP ALLOCATED FRINGES SUPPLIES & SERVICES	162,520 2,487 2,232 56,882 29,566
			253,687
10-7215-5015 10-7215-5130 10-7215-5140 10-7215-5900 10-7215-6000	ELECTRICAL SHOP	CLASSIFIED SALARIES FED CWSP SAU CWSP ALLOCATED FRINGES SUPPLIES & SERVICES	69,436 1,800 1,791 24,303 39,955
10-7220-5130 10-7220-5140 10-7220-6000 10-7220-6060	HVAC SHOP	FED CWSP SAU CWSP SUPPLIES & SERVICES MNTCE/SERVICE CONTRACTS	1,376 1,482 41,734 375,955 420,547
10-7225-5015 10-7225-5130 10-7225-5140 10-7225-5900 10-7225-6000	PAINT SHOP	CLASSIFIED SALARIES FED CWSP SAU CWSP ALLOCATED FRINGES SUPPLIES & SERVICES	77,037 2,803 3,584 26,963 14,853

Account #	Department	ACCOUNT TITLE	Amount
10-7230-5015 10-7230-5130 10-7230-5140 10-7230-5900 10-7230-6000	PLUMBING SHOP	CLASSIFIED SALARIES FED CWSP SAU CWSP ALLOCATED FRINGES SUPPLIES & SERVICES	56,129 1,800 664 19,645 21,910
		_	100,148
10-7300-5015 10-7300-5030 10-7300-5130 10-7300-5140 10-7300-5900 10-7300-6000 10-7300-6060	CUSTODIAL	CLASSIFIED SALARIES EXTRA HELP SALARIES FED CWSP SAU CWSP ALLOCATED FRINGES SUPPLIES & SERVICES MNTCE/SERVICE CONTRACTS	61,576 3,427 3,936 2,821 21,817 18,269 1,292,604
10-7400-6000 10-7400-6060 10-7400-6451 10-7400-6452 10-7400-6453 10-7400-6454 10-7400-6455	UTILITIES	SUPPLIES & SERVICES MNTCE/SERVICE CONTRACTS ELECTRIC GAS WATER SOLID WASTE WASTEWATER	21,437 31,200 1,326,816 441,753 210,000 40,000 187,250
10-7402-6450	ALLOCATED UTILITIES	ALLOCATED UTILITIES	(831,568)
10-7405-6610 10-7405-6620 10-7405-6630	PERFORMANCE CONTRACTING	PRINCIPAL ON DEBT RETIREMENT INTEREST ON DEBT RETIREMENT PAYING AGENT FEE ON DEBT RET.	100,325 13,904 1,200
10-7500-5015 10-7500-5030 10-7500-5130 10-7500-5140 10-7500-5900 10-7500-6000 10-7500-6005	GROUNDS MAINT.	CLASSIFIED SALARIES EXTRA HELP SALARIES FED CWSP SAU CWSP ALLOCATED FRINGES SUPPLIES & SERVICES OTHER SUPPLIES	241,573 2,670 8,839 8,304 84,757 19,594 6,200
10-7501-5130 10-7501-5140	LITTER CONTROL	FED CWSP SAU CWSP	2,500 2,500
		_	5,000
10-7503-6000	PEST CONTROL	SUPPLIES & SERVICES	15,506
10-7504-6000	LANDSCAPING	SUPPLIES & SERVICES	6,000

Account #	Department POR THE TEAR	Account Title	Amount
10-7505-6000	SAFETY/SPECIAL PROJECTS	SUPPLIES & SERVICES	90,000
10-7600-6000	CAMPUS BEAUTIFICATION	SUPPLIES & SERVICES	10,000
TOTAL FOR MA	AINTENANCE & OPERATION		5,530,833
10-8000-6800	ACADEMIC SCHOLARSHIP	SCHOLARSHIPS & WAIVERS	6,375,000
10-8100-6800	MUSIC SCHOLARSHIPS	SCHOLARSHIPS & WAIVERS	114,100
10-8102-6800	BAND SCHOLARSHIPS	SCHOLARSHIPS & WAIVERS	485,000
10-8110-6800	THEATRE SCHOLARSHIPS	SCHOLARSHIPS & WAIVERS	55,000
10-8120-6800	ART SCHOLARSHIPS	SCHOLARSHIPS & WAIVERS	7,500
10-8130-6800	AGRICULTURE SCHOLARSHIPS	SCHOLARSHIPS & WAIVERS	95,000
10-8200-6800	OVER 60 WAIVERS	SCHOLARSHIPS & WAIVERS	70,000
10-8209-6800	LA PARISH WAIVER	SCHOLARSHIPS & WAIVERS	574,000
10-8210-6800	OUT-OF-STATE WAIVERS	SCHOLARSHIPS & WAIVERS	1,100,000
10-8211-6800	ARKANSAS TAX WAIVERS	SCHOLARSHIPS & WAIVERS	7,114
10-8212-6800	MILITARY WAIVERS	SCHOLARSHIPS & WAIVERS	17,300
10-8213-6800	FACULTY/STAFF WELLNESS WAIVER	SCHOLARSHIPS & WAIVERS	57,000
10-8217-6800	HIGH SCHOOL WAIVERS	SCHOLARSHIPS & WAIVERS	610,000
10-8218-6800	BOWIE COUNTY WAIVER	SCHOLARSHIPS & WAIVERS	722,000
10-8220-6800	ALUMNI WAIVER	SCHOLARSHIPS & WAIVERS	10,725
10-8300-6800	STUDENT LEADERSHIP SCHOLARSHIP	SCHOLARSHIPS & WAIVERS	122,700
10-8320-6800	COMMUNITY COLLEGE SCHOLARSHIP	SCHOLARSHIPS & WAIVERS	409,000
10-8321-6800	TRANSFER SCHOLARSHIPS	SCHOLARSHIPS & WAIVERS	180,000
10-8330-6800	NON-TRADITIONAL SCHOLARSHIPS	SCHOLARSHIPS & WAIVERS	75,000
10-8335-6800	DEPARTMENTAL SCHOLARSHIPS	SCHOLARSHIPS & WAIVERS	100,000
10-8340-6800	RECRUITMENT SCHOLARSHIP	SCHOLARSHIPS & WAIVERS	37,000
10-8345-6800	RECRUITMENT/RETENTION SCHOL	SCHOLARSHIPS & WAIVERS	20,000
TOTAL FOR SO	CHOLARSHIPS & WAIVERS		11,243,439

Account #	FOR THE Y Department	EAR ENDED JUNE 30, 2019 Account Title	Amount
10-9908-6610	STATE REVOLVING LOAN	PRINCIPAL ON DEBT RETIREMENT	159,667
10-9913-6610 10-9913-6620 10-9913-6630	2013 BOND ISSUE (SERIES A)	PRINCIPAL ON DEBT RETIREMENT INTEREST ON DEBT RETIREMENT PAYING AGENT FEE ON DEBT RET.	215,000 203,282 2,600
			420,882
10-9914-6610 10-9914-6620 10-9914-6630	2013 BOND ISSUE (SERIES B)	PRINCIPAL ON DEBT RETIREMENT INTEREST ON DEBT RETIREMENT PAYING AGENT FEE ON DEBT RET.	20,000 26,958 650
			47,608
10-9915-6610 10-9915-6620 10-9915-6630	2015 BOND ISSUE	PRINCIPAL ON DEBT RETIREMENT INTEREST ON DEBT RETIREMENT PAYING AGENT FEE ON DEBT RET.	220,000 238,550 1,750
			460,300
10-9917-6620 10-9917-6630	2016B BOND ISSUE	INTEREST ON DEBT RETIREMENT PAYING AGENT FEE ON DEBT RET.	197,049 3,941
			200,990
10-9918-6610 10-9918-6620	PRESIDENTS HOME	PRINCIPAL ON DEBT RETIREMENT INTEREST ON DEBT RETIREMENT	35,393 12,875
			48,268
10-9995-6004	DEBT SERVICE	ACCOUNTING/PROFESSIONAL FEES	35,000
TOTAL FOR DE	EBT SERVICE		1,372,715
TOTAL FOR CL	JRRENT E & G		\$ 54,911,030
20-1010-5015 20-1010-5020 20-1010-5025 20-1010-5130 20-1010-5140 20-1010-5900 20-1010-6000 20-1010-6180 20-1010-8300	ATHLETIC ADMINISTRATION	CLASSIFIED SALARIES ADMINISTRATIVE SALARIES GRADUATE ASSISTANTS FED CWSP SAU CWSP ALLOCATED FRINGES SUPPLIES & SERVICES TRAVEL INSURANCE INTERFUND TRANSFERS	\$ 100,139 267,475 159,840 68,749 103,122 128,665 10,215 9,000 65,000 (1,333,453)

Account #	FOR THE Department	YEAR ENDED JUNE 30, 2019 Account Title	Amount
20-1011-5020	SPORTS INFORMATION	ADMINISTRATIVE SALARIES	78,430
20-1011-5900	of Ortio IIII Ortio	ALLOCATED FRINGES	27,451
20-1011-6000		SUPPLIES & SERVICES	4,725
20-1011-6180		TRAVEL	4,000
			114,606
20-1012-5020	FOOTBALL	ADMINISTRATIVE SALARIES	171,248
20-1012-5900		ALLOCATED FRINGES	59,937
20-1012-6000		SUPPLIES & SERVICES	71,150
20-1012-6180		TRAVEL	53,000
20-1012-6800		SCHOLARSHIPS & WAIVERS	503,992
			859,327
20-1013-5020	MEN'S BASKETBALL	ADMINISTRATIVE SALARIES	54,575
20-1013-5900		ALLOCATED FRINGES	19,101
20-1013-6000		SUPPLIES & SERVICES	11,050
20-1013-6014		OFFICIALS	9,000
20-1013-6180		TRAVEL	51,400
20-1013-6800		SCHOLARSHIPS & WAIVERS	135,000
			280,126
20-1014-5020	BASEBALL	ADMINISTRATIVE SALARIES	73,880
20-1014-5030		EXTRA HELP SALARIES	10,000
20-1014-5900		ALLOCATED FRINGES	26,633
20-1014-6000		SUPPLIES & SERVICES	29,500
20-1014-6014		OFFICIALS	3,500
20-1014-6180		TRAVEL	40,000
20-1014-6800		SCHOLARSHIPS & WAIVERS	128,000
			311,513
20-1016-5020	WOMEN'S BASKETBALL	ADMINISTRATIVE SALARIES	52,928
20-1016-5900		ALLOCATED FRINGES	18,525
20-1016-6000		SUPPLIES & SERVICES	11,050
20-1016-6014		OFFICIALS	9,000
20-1016-6180 20-1016-6800		TRAVEL SCHOLARSHIPS & WAIVERS	51,400 135,000
20-1010-0000		SCHOLARSHIF & & WAIVERS	133,000
			277,903
20-1017-5020	VOLLEYBALL	ADMINISTRATIVE SALARIES	20,808
20-1017-5900		ALLOCATED FRINGES	7,283
20-1017-6000		SUPPLIES & SERVICES	12,525
20-1017-6180		TRAVEL	19,950
20-1017-6800		SCHOLARSHIPS & WAIVERS	110,000
			170,566

Account #	FOR THE YE. Department	AR ENDED JUNE 30, 2019 Account Title	Amount
20-1018-5020 20-1018-5900	MEN'S TENNIS	ADMINISTRATIVE SALARIES ALLOCATED FRINGES	25,000 8,750
20-1018-6000		SUPPLIES & SERVICES	10,000
20-1018-6180		TRAVEL SCHOLARSHIPS & WAIVERS	15,000
20-1018-6800 20-1018-7000		EQUIPMENT PURCHASES	50,000 22,500
20 1010 7000		Eggii MERTI OROTUGES	
			131,250
20-1019-5020	MEN'S GOLF	ADMINISTRATIVE SALARIES	9,993
20-1019-5900		ALLOCATED FRINGES	3,498
20-1019-6000		SUPPLIES & SERVICES	7,900
20-1019-6180		TRAVEL	13,000
20-1019-6800		SCHOLARSHIPS & WAIVERS	40,000
			74,391
20-1020-5020	ATHLETIC TRAINER	ADMINISTRATIVE SALARIES	35,752
20-1020-5900		ALLOCATED FRINGES	12,513
20-1020-6000		SUPPLIES & SERVICES	21,350
20-1020-6180		TRAVEL	6,500
			76,115
20-1021-6000	ATHLETIC TRAINER-MEDICAL	SUPPLIES & SERVICES	21,350
20-1022-5020	RODEO	ADMINISTRATIVE SALARIES	16,544
20-1022-5900		ALLOCATED FRINGES	5,790
20-1022-6000		SUPPLIES & SERVICES	12,125
20-1022-6180		TRAVEL	44,500
20-1022-6460		INSURANCE	1,000
20-1022-6800		SCHOLARSHIPS & WAIVERS	83,300
20-1022-7000		EQUIPMENT PURCHASES	13,580
			176,839
20-1023-5020	MEN'S CROSS COUNTRY/TRACK	ADMINISTRATIVE SALARIES	34,019
20-1023-5900		ALLOCATED FRINGES	11,907
20-1023-6000		SUPPLIES & SERVICES	18,925
20-1023-6180		TRAVEL	25,000
20-1023-6800		SCHOLARSHIPS & WAIVERS	95,000
			184,851
20-1025-6000	CONCESSIONS	SUPPLIES & SERVICES	15,520
20-1027-5020	SOFTBALL	ADMINISTRATIVE SALARIES	72,848
20-1027-5900		ALLOCATED FRINGES	25,497
20-1027-6000		SUPPLIES & SERVICES	24,925
20-1027-6014		OFFICIALS	6,500
20-1027-6180 20-1027-6800		TRAVEL SCHOLARSHIPS & WAIVERS	61,600 128,000
			319,370

Account #	Department	R ENDED JUNE 30, 2019 Account Title	Amount
20-1029-5020 20-1029-5900	WOMEN'S CROSS COUNTRY/TRACK	ADMINISTRATIVE SALARIES ALLOCATED FRINGES	64,019 22,407
20-1029-6000		SUPPLIES & SERVICES	24,925
20-1029-6180		TRAVEL	37,000
20-1029-6800 20-1029-7000		SCHOLARSHIPS & WAIVERS EQUIPMENT PURCHASES	95,000 10,000
			253,351
20-1030-6000	ATHLETIC RECRUITING	SUPPLIES & SERVICES	2,910
20-1030-6180		TRAVEL	2,700
			5,610
20-1032-5020	WOMEN'S GOLF	ADMINISTRATIVE SALARIES	9,993
20-1032-5900		ALLOCATED FRINGES	3,498
20-1032-6000		SUPPLIES & SERVICES	8,200
20-1032-6180		TRAVEL	13,000
20-1032-6800		SCHOLARSHIPS & WAIVERS	42,000
			76,691
20-1034-6180	POST SEASON PLAY	TRAVEL	45,000
20-1035-5020	WOMEN'S TENNIS	ADMINISTRATIVE SALARIES	25,000
20-1035-5900		ALLOCATED FRINGES	8,750
20-1035-6000		SUPPLIES & SERVICES	10,000
20-1035-6180		TRAVEL	15,000
20-1035-6800 20-1035-7000		SCHOLARSHIPS & WAIVERS EQUIPMENT PURCHASES	65,000 22,500
			146,250
20-1036-5020	JV SOFTBALL	ADMINISTRATIVE SALARIES	30,000
20-1036-5900		ALLOCATED FRINGES	10,500
20-1036-6000		SUPPLIES & SERVICES	3,000
20-1036-6014		OFFICIALS	2,500
20-1036-6180		TRAVEL	5,000
20-1036-6800		SCHOLARSHIPS & WAIVERS	10,000
			61,000
20-1037-5020	MEN'S SOCCER	ADMINISTRATIVE SALARIES	22,500
20-1037-5900		ALLOCATED FRINGES	7,875
			30,375
20-1038-5020	WOMEN'S SOCCER	ADMINISTRATIVE SALARIES	22,500
20-1038-5900		ALLOCATED FRINGES	7,875
			30,375
20-1050-6000	ATHLETIC ALLOCATION	SUPPLIES & SERVICES	125,000
TOTAL FOR IN	TERCOLLEGIATE ATHLETICS		3,366,131

Account #	Department	Account Title	Amount
20-2000-5015	STUDENT HOUSING	CLASSIFIED SALARIES	28,481
20-2000-5020	01002111110001110	ADMINISTRATIVE SALARIES	331,985
20-2000-5025		GRADUATE ASSISTANTS	39,920
20-2000-5030		EXTRA HELP SALARIES	77,000
20-2000-5130		FED CWSP	18,195
20-2000-5140		SAU CWSP	11,962
20-2000-5140		ALLOCATED FRINGES	132,131
20-2000-6000		SUPPLIES & SERVICES	9,842
20-2000-6005		OTHER SUPPLIES	125,000
20-2000-6015		CONTRIBUTION	75,000
20-2000-6180		TRAVEL	11,879
20-2000-6800		SCHOLARSHIPS & WAIVERS	394,000
20-2000-7000		EQUIPMENT PURCHASES	200,000
			1,455,395
20-2001-6000	UNIVERSITY COURT	SUPPLIES & SERVICES	4,850
20-2001-6060	entrent egent	MNTCE/SERVICE CONTRACTS	103,620
20-2001-6451		ELECTRIC	24,218
20-2001-6453		WATER	7,200
20-2001-6456		CABLE	8,650
20-2001-6900		UTIL & INS ALLOCATION	34,131
20-2001-8200		M & O TRANSFER	17,340
			200,009
20-2009-5130	UNIVERSITY HALL	FED CWSP	34,376
20-2009-5140		SAU CWSP	16,035
20-2009-6000		SUPPLIES & SERVICES	10,000
20-2009-6900		UTIL & INS ALLOCATION	31,105
20-2009-8200		M & O TRANSFER	43,750
			135,266
20-2010-5130	HONORS HALL-NORTH	FED CWSP	15,658
20-2010-5140		SAU CWSP	13,810
20-2010-6000		SUPPLIES & SERVICES	1,789
20-2010-6900		UTIL & INS ALLOCATION	71,460
			102,717
20-2011-5130	GREENE HALL	FED CWSP	24,845
20-2011-5140		SAU CWSP	15,373
20-2011-6000		SUPPLIES & SERVICES	2,382
20-2011-6900		UTIL & INS ALLOCATION	91,845
			134,445
20-2012-5130	TALBOT HALL	FED CWSP	28,405
20-2012-5140		SAU CWSP	20,067
20-2012-6000		SUPPLIES & SERVICES	2,382
20-2012-6900		UTIL & INS ALLOCATION	91,845
			142,699

Account #	FOR THE Department	YEAR ENDED JUNE 30, 2019 Account Title	Amount
20-2013-5130	TALLEY HALL	FED CWSP	24,346
20-2013-5130	TALLETTIALE	SAU CWSP	17,147
20-2013-5140		SUPPLIES & SERVICES	2,382
20-2013-6900		UTIL & INS ALLOCATION	91,845
			135,720
00 0044 5400	LIONODO LIALL COLUTIL	EED OWOD	
20-2014-5130	HONORS HALL-SOUTH	FED CWSP	25,539
20-2014-5140		SAU CWSP SUPPLIES & SERVICES	34,613
20-2014-6000 20-2014-6900		UTIL & INS ALLOCATION	1,922 40,949
20-2014-6900		OTIE & INS ALLOCATION	40,949
			103,023
20-2015-5130	BUSSEY HALL	FED CWSP	28,076
20-2015-5140		SAU CWSP	16,907
20-2015-6000		SUPPLIES & SERVICES	2,382
20-2015-6900		UTIL & INS ALLOCATION	107,193
			154,558
20-2016-5130	HARROD HALL	FED CWSP	29,015
20-2016-5140	HARRODHALL	SAU CWSP	15,968
20-2016-6000		SUPPLIES & SERVICES	2,382
20-2016-6900		UTIL & INS ALLOCATION	81,836
			129,201
20-2018-6000	RESIDENCE HALL-D. ALLEN	SUPPLIES & SERVICES	260,270
20-2019-5130	FINCHER HALL	FED CWSP	20,967
20-2019-5140		SAU CWSP	26,304
20-2019-6000		SUPPLIES & SERVICES	2,382
20-2019-6900		UTIL & INS ALLOCATION	69,207
			118,860
20-2027-5130	EICHENBERGER HALL	FED CWSP	24,692
20-2027-5140		SAU CWSP	21,291
20-2027-6000		SUPPLIES & SERVICES	2,500
			48,483
20 2020 5420	DUDNE HADEL HALL	EED CWCD	24.602
20-2028-5130	BURNS HARSH HALL	FED CWSP	24,692
20-2028-5140 20-2028-6000		SAU CWSP SUPPLIES & SERVICES	21,291 2,500
20-2028-8200		M & O TRANSFER	2,500 30,470
J-			78,953
			70,903

Account #	FOR THE YE Department	AR ENDED JUNE 30, 2019 Account Title	Amount
20-2030-5130 20-2030-5140 20-2030-6000 20-2030-6008 20-2030-6800 20-2030-8200	UNIVERSITY VILLAGE	FED CWSP SAU CWSP SUPPLIES & SERVICES BUILDING/GROUNDS EXPENSES SCHOLARSHIPS & WAIVERS M & O TRANSFER	9,740 9,740 20,000 49,500 56,000 97,375
		_	242,355
20-2034-6000	RH CABLE TV	SUPPLIES & SERVICES	163,000
TOTAL FOR ST	FUDENT HOUSING	-	3,604,954
20-3011-6000 20-3011-6900	FACULTY HOUSING	SUPPLIES & SERVICES UTIL & INS ALLOCATION	3,870 3,672
TOTAL FOR FA	ACULTY HOUSING	-	7,542
20-4011-6000 20-4011-6900	CAFETERIA	SUPPLIES & SERVICES UTIL & INS ALLOCATION	30,000 31,565
		-	61,565
20-4012-6000	FOOD SERVICE-CONTRACT	SUPPLIES & SERVICES	3,900,000
20-4016-8300	VENDING-COKE/PEPSI	INTERFUND TRANSFERS	15,600
20-4310-8200	RODEO ARENA	M & O TRANSFER	8,000
TOTAL FOR FO	OOD SERVICE	<u>-</u>	3,985,165
20-5021-5015 20-5021-5020 20-5021-5030 20-5021-5130 20-5021-5140 20-5021-5900 20-5021-6000 20-5021-6180 20-5021-6900	REYNOLDS CENTER	CLASSIFIED SALARIES ADMINISTRATIVE SALARIES EXTRA HELP SALARIES FED CWSP SAU CWSP ALLOCATED FRINGES SUPPLIES & SERVICES TRAVEL UTIL & INS ALLOCATION	26,247 49,429 795 35,153 24,995 26,548 9,215 2,329 4,311

A + +		ENDED JUNE 30, 2019	Amaunt
Account #	Department	Account Title	Amount
20-5030-5020	STORY ARENA	ADMINISTRATIVE SALARIES	35,700
20-5030-5030		EXTRA HELP SALARIES	2,500
20-5030-5130		FED CWSP	2,130
20-5030-5140		SAU CWSP	5,323
20-5030-5900		ALLOCATED FRINGES	12,689
20-5030-6000		SUPPLIES & SERVICES	10,000
20-5030-6005		OTHER SUPPLIES	9,000
			77,342
20-5114-5130	INTERNATIONAL STUDENTS CENTER	FED CWSP	2,846
20-5114-5140		SAU CWSP	3,876
20-5114-6000		SUPPLIES & SERVICES	9,961
20-5114-6451		ELECTRIC	3,700
20-5114-6452		GAS	2,100
20-5114-6453		WATER	1,250
			23,733
20-5115-5025	BRUCE CENTER ACTIVITY CENTER	GRADUATE ASSISTANTS	13,280
20-5115-5130		FED CWSP	9,740
20-5115-5140		SAU CWSP	8,537
20-5115-6000		SUPPLIES & SERVICES	4,709
			36,266
20-5116-6000	MULERIDER SPORTS CLUB	SUPPLIES & SERVICES	2,304
TOTAL FOR ST	TUDENT ACTIVITIES		318,667
20-6011-6900	BOOKSTORE	UTIL & INS ALLOCATION	11,421
TOTAL FOR BO	OOKSTORE		11,421
20-7011-5015	POST OFFICE	CLASSIFIED SALARIES	21,662
20-7011-5030		EXTRA HELP SALARIES	20,000
20-7011-5130		FED CWSP	15,968
20-7011-5140		SAU CWSP	9,581
20-7011-5900		ALLOCATED FRINGES	9,132
20-7011-6000		SUPPLIES & SERVICES	131,000
20-7011-6060		MNTCE/SERVICE CONTRACTS	5,550
20-7011-6180		TRAVEL	500
20-7011-6900		UTIL & INS ALLOCATION	3,302
TOTAL FOR PO	OST OFFICE		216,695

Account #	Department	ENDED JUNE 30, 2019 Account Title	Amount
20-8011-5015	HEALTH SERVICES	CLASSIFIED SALARIES	22,264
20-8011-5020		ADMINISTRATIVE SALARIES	241,161
20-8011-5030		EXTRA HELP SALARIES	12,000
20-8011-5130		FED CWSP	2,920
20-8011-5140		SAU CWSP	2,779
20-8011-5900		ALLOCATED FRINGES	93,129
20-8011-6000		SUPPLIES & SERVICES	17,500
20-8011-6180		TRAVEL	2,331
20-8011-6800		SCHOLARSHIPS & WAIVERS	5,000
20-8011-6900		UTIL & INS ALLOCATION	5,128
20-8011-7000		EQUIPMENT PURCHASES	112,600
TOTAL FOR ST	UDENT HEALTH SERVICES		516,812
20-9011-5020	BRAY	ADMINISTRATIVE SALARIES	2,000
20-9011-5130		FED CWSP	8,594
20-9011-5140		SAU CWSP	11,458
20-9011-5900		ALLOCATED FRINGES	700
20-9011-6000		SUPPLIES & SERVICES	9,380
20-9011-6180		TRAVEL	461
20-9011-6800		SCHOLARSHIPS & WAIVERS	3,000
			35,593
20-9012-5130	MULERIDER	FED CWSP	1,146
20-9012-5140	MOLEKIDEK	SAU CWSP	1,146
20-9012-6000		SUPPLIES & SERVICES	22,795
20-9012-6180		TRAVEL	485
			25,572
20 0042 5025	CTUDENT ACTIVITIES	ODADIJATE ACCIOTANTO	24 202
20-9013-5025	STUDENT ACTIVITIES	GRADUATE ASSISTANTS	21,280
20-9013-6000		SUPPLIES & SERVICES	50,000
20-9013-6001		TRANSFERS TO AGENCIES	278,291
			349,571
20-9014-6000	ACTIVITY ENRICHMENT FEE	SUPPLIES & SERVICES	55,268
20-9014-6001		TRANSFERS TO AGENCIES	57,732
			113,000
00 0000 5000	DANID CAMP	A DAMANIOT DATIVE CALABIES	7.001
20-9082-5020	BAND CAMP	ADMINISTRATIVE SALARIES	7,221
20-9082-5900		ALLOCATED FRINGES	2,527
			9,748
TOTAL FOR ST	TUDENT ACTIVITIES AND PUBLICATIONS		533,484

Account #	Department	Account Title	Amount
20-9015-6610 20-9015-6620	2017 LOAN-UC	PRINCIPAL ON DEBT RETIREMENT INTEREST ON DEBT RETIREMENT	47,190 17,166
		_	64,356
20-9907-6610 20-9907-6620 20-9907-6630	2014 BOND ISSUE	PRINCIPAL ON DEBT RETIREMENT INTEREST ON DEBT RETIREMENT PAYING AGENT FEE ON DEBT RET.	415,000 289,843 3,700
		_	708,543
20-9908-6610 20-9908-6620 20-9908-6630	2016 BOND ISSUE	PRINCIPAL ON DEBT RETIREMENT INTEREST ON DEBT RETIREMENT PAYING AGENT FEE ON DEBT RET.	295,000 269,598 3,500
		-	568,098
20-9915-6610 20-9915-6620 20-9915-6630	2017 BOND ISSUE	PRINCIPAL ON DEBT RETIREMENT INTEREST ON DEBT RETIREMENT PAYING AGENT FEE ON DEBT RET.	165,000 297,650 3,500
		-	466,150
20-9916-6620	2017 BOND ISSUE	INTEREST ON DEBT RETIREMENT	233,893
TOTAL FOR DE	EBT SERVICE	-	2,041,040
TOTAL FOR AL	JXILIARY ENTERPRISES		14,601,911
58-2023-5020 58-2023-5130 58-2023-5140 58-2023-5900 58-2023-6000 58-2023-6900 58-2023-8300	COLUMBIA RESIDENCE HALL	ADMINISTRATIVE SALARIES FED CWSP SAU CWSP ALLOCATED FRINGES SUPPLIES & SERVICES UTIL & INS ALLOCATION INTERFUND TRANSFERS	6,000 24,692 21,291 2,100 2,500 85,396 477,000
58-2025-5020 58-2025-5130 58-2025-5140 58-2025-5900 58-2025-6000 58-2025-6900 58-2025-8300	MAGNOLIA RESIDENCE HALL	ADMINISTRATIVE SALARIES FED CWSP SAU CWSP ALLOCATED FRINGES SUPPLIES & SERVICES UTIL & INS ALLOCATION INTERFUND TRANSFERS	6,000 24,692 21,291 2,100 2,500 85,396 442,000
TOTAL FOR PF	RIVATIZED HOUSING	<u>-</u>	1,202,958
TOTAL FOR E8	&G AND AUXILIARY AND PRIVATIZED F	HOUSING	\$ 70,715,899

<u>Department</u>	<u>Name</u>	Account # / Position	<u>%</u>	Tenure		<u>Salary</u>
Callage of B	ueinoce					
College of B	inance/Economics	10-1113-5010				
Accounting/1	Logan, Brian	Assistant Professor		NTT	\$	56,233
	Logan, Jennifer	Associate Professor/Puterbaugh Prof.	75	T	φ	65,738
	Nations, Jody	Instructor	75	NTT		58,033
	Warrick, Shane	Associate Professor/Freeman Prof.		T		104,575
	Whitehead, Megan	Instructor		NTT		56,100
	Zhao, Xiaofeng	Associate Professor/Chair/Rankin Prof.		T		98,075
	Zia, Mujtaba	Assistant Professor		TT		90,552
	Unfilled	Distinguished Prof./Blanchard Prof.		T		119,748
	Offililed	Distinguished Floi./Bianchard Floi.		I		649,054
Managamant	/Marketing/MIS	10-1114-5010				
Management		Assistant Professor		TT		80,631
	Bond, Philip			T		
	Clark, James	Associate Professor				86,155
	Givens, Lindsay Green, Kenneth	Instructor		NTT T		57,222 104,677
		Professor/LeMay Professorship				
	Hough, Christie	Associate Professor/Phillips Dir of MBA		T		87,154
	Hughes, Traci	Instructor		NTT		51,089
	Pearson, Sheila	Associate Professor		T		69,745
	Plumlee, Gerald	Associate Professor	0.5	TT		72,481
	Sronce, Robin	Professor/Dean	25	T		39,525
	Trout, James	Instructor		NTT		50,005
	Watson, Ronald K	Assistant Professor		NTT		78,097
	Wise, Timothy	Professor/Chair/Turner Professorship		T		92,706
	Wright, Alan	Associate Professor		TT		84,795 954,282
		10 1011 5010				
Teacher Educ		10-1211-5010	- 10			10.001
	Anderson, Adam	Instructor/Baseball	43	NTT		13,891
	Clanton, Patricia	Associate Professor		T		64,016
	Ferneding, Karen	Associate Professor		T		52,404
	Louden, Jennifer	Assistant Professor		TT		51,366
	Moseley, Denise	Assistant Professor		T		67,628
	Oden, Lisa	Assistant Professor		TT		48,960
	Wilson, Connie	Assistant Professor		TT		62,424 360,689
						300,009
Counseling a	nd Prof Studies	10-1214-5010				
	Bloss, Kim	Professor/Dean	25	Т		29,357
	Boyd, Jamie	Assistant Professor/Dir AFEL		NTT		61,162
	Bryant, Carla	Associate Professor		Т		54,701
	Crank, Vanda	Assistant Professor (LMIS)		TT		56,796
	Dobbins, Catherine	Associate Professor/Chair (TE)		Т		57,779
	Guevara, Roger	Assistant Professor/Dir		NTT		13,230
	Mohdzain, Zaidy	Professor		Т		92,656
	Parker, Karen	Assistant Professor		TT		56,796
	Stanford, Angela	Assistant Professor		TT		51,424
	Testa, Alec	Associate Professor/Chair		Т		58,718
	Toms, Susan	Instructor (Visiting)		NTT		46,615
						579,234

	.	A	0/	-	0.1
<u>Department</u>	<u>Name</u>	Account # / Position	<u>%</u>	<u>Tenure</u>	<u>Salary</u>
LIKE		40 4004 5040			
HKR	Adama Chad	10-1221-5010 Instructor/Football	F0	NTT	26.000
	Adams, Chad		50		26,000
	Anderson, Jason	Instructor/Head Coach	50	NTT	35,394
	Baldwin, Stephen	Instructor/Assistant Athletic Trainer	50	NTT	41,616
	Cole, Kenneth D	Instructor/Head Athletic Trainer	50	NTT	35,752
	Davis, Britney	Instructor/Volleyball	50	NTT	20,808
	Dingman, Steven D	Instructor/Chair		NTT	53,797
	Huang, Jingyang	Assistant Professor		TT	51,424
	Keopple, Bill	Instructor/Head Coach	50	NTT	48,785
	Keopple, Landon	Instructor/Football	50	NTT	26,135
	Kiilsgaard, Jan Marie	Instructor/Director of Ath Training Ed Prog		NTT	53,348
	Pettigrew, Justin	Instructor/Head Coach	50	NTT	35,043
	Sharpe, Andrew	Instructor/Head Coach	50	NTT	37,107
	Upshaw, Ira	Instructor/Football	50	NTT	18,360
	White, George	Associate Professor		T	57,668
	Unfilled	Assistant Professor			54,908
	Unfilled	Instructor		NTT	43,000
	Unfilled	Instructor/Head Coach	50	NTT	35,761
					674,906
Art		10-1311-5010			
	Latham, Mark	Gaming Instructor		TT	54,707
	Lowther, Rhaelene	Assistant Professor		TT	59,617
	Ochs, Steven E	Professor/Chair		Т	69,463
	Stout, R Scotland	Associate Professor		Т	59,678
	Zusman, Anna	Assistant Professor		TT	50,490
	Unfilled	Assistant Professor			48,000
					341,955
Performing A	rts & Mass Comm.	10-1314-5010			
	Britt, Michael	Instructor/Asst. Band Director		NTT	52,888
	DeSeguirant, David J	Associate Professor/Choral Director		T	53,477
	Dykema, Dan	Associate Professor		Т	63,090
	Mickey, Sarah	Instructor/Asst. Band Director/Interim Chair		NTT	55,526
	Murphy, Cason	Assistant Professor/Director of Theatre		TT	53,581
	Murphy, Derald D	Associate Professor		Т	55,989
	Peeks, Andy	Instructor		NTT	49,104
	Reppert, James E	Associate Professor		Т	56,094
	Shirey, Kim	Associate Professor		Т	65,923
	Smith, Brandon	Assistant Professor		NTT	47,940
	Wilson, J P	Assistant Professor/Band Director		NTT	64,985
	Womack, Michael	Accompanist			39,780
					658,377

Department	Name	Account # / Position	%	Tenure	Salary
Department	Name	Account #7 Fosition	<u>/6</u>	renure	<u>Salal y</u>
Languages		10-1321-5010			
Languages	Billings, Corinne	Instructor		NTT	44,880
	Boumtje, Martine	Professor		T	53,380
	Clanton, Stacy M	Professor		T	70,561
	Cooper-Williams, Cassandra	Assistant Professor		NTT	44,465
	Dai, Yonghu	Professor		T	55,348
	Davis, Elizabeth H		20/PT		6,800
	1	Professor	20/PT	NTT	
	Dipier, Lynn Marie	Assistant Professor		TT	49,928
	Kasztalska, Aleksandra	Assistant Professor			48,661
	Makia, Japhet N	Instructor		NTT	47,540
	Schroeder, Shannin	Associate Professor/Director	50	T	26,644
	Taylor, Donnis W	Associate Professor		T	53,395
	Tucker, Linda	Associate Professor		Т	50,766
	Ulmer, James	Professor/Chair		Т	69,205
	Vernon, Carolyn	Instructor		NTT	43,860
	Wang, Juping	Associate Professor		T	51,450
	Unfilled	Instructor		NTT	44,952
	Unfilled	Instructor			44,000
					805,835
History		10-1331-5010			
	Babbitt, Paul	Associate Professor/Interim Chair		Т	54,091
	Johnson, Ben	Professor/Ragsdale Profship		Т	94,015
	Langerbein, Helmut	Professor/Dean	25	Т	30,387
	McQuiston, James	Assistant Professor		TT	47,940
	Murphy, Natasha	Associate Professor		NTT	43,384
	Overholser, Amber	Assistant Professor		TT	51,000
	Paulson, Svetlana	Professor		Т	57,362
	Schneiderwind, John	Assistant Professor		TT	47,940
	Young, Charles	Associate Professor		Т	52,220
	<u> </u>				478,339
					•
Behavioral/Sc	ocial Sciences	10-1332-5010			
	Adams, Raymond	Assistant Professor		TT	47,501
	Borkowski, Elizabeth	Assistant Professor Criminal Justice		TT	49,000
	Gass, Whitney	Assistant Professor		TT	46,380
	Hawkins, John	Assistant Professor	75/PT	NTT	36,776
	Kardas, Edward P	Distinguished Professor	50	Т	39,699
	Nelson, Krista	Assistant Professor Psycology		TT	48,960
	Oxford, Jonathan	Assistant Professor		TT	51,438
	Peoples, Kiana	Assistant Professor Social Work		TT	49,470
	Turner, Jennifer	Assistant Professor		TT	47,501
	Wilson, Deborah	Associate Professor/Chair		T	55,743
	Unfilled	Assistant Professor Psycology		TT	50,429
	- Innied	Acolotant i Torossor i sycology		11	522,897
	1				022,001
Agriculture		10-1411-5010			
3	Boumtje, Pierre	Professor		Т	71,857
	Bradshaw, Amy	Assistant Professor		NTT	43,646
	Cheatham, Mia	Instructor	+	NTT	36,720
	Gentry, John	Instructor	+	NTT	39,061
	Miller, Jeffry	Associate Professor/Chair/Boulware Prof.		T	89,339
	Moore, Copie	Associate Professor Associate Professor	+	T	59,040
	Sanson, David	Associate Professor Associate Professor		T	
	Janson, David	ASSUCIALE FIUIESSUI			75,841 415,504
				_	410,504

acon, Pablo arlson-Drexler, Kjarstin ammers, Matthew arsh, Christa dendaal, Antoinette asmussen, Mona heehan, Kate treet, Viktoriya ucker, Abraham nfilled nfilled mmand, Tara rmwood, Mary D ugger, Theresa anning, Alice	Account # / Position 10-1412-5010 Assistant Professor Instructor Assistant Professor Assistant Professor Assistant Professor/Logan Professorship Instructor Assistant Professor/Logan Professorship Associate Professor Asst Prof/Embree Professorship/Interim Cha Visiting Asst Professor Assistant Professor/Logan Professorship 10-1413-5010 Assistant Professor Assistant Professor Assistant Professor Assistant Professor	<u>%</u>	Tenure TT NTT TT TT TT TT TT TT TT	46,872 38,506 48,044 41,329 59,518 43,110 60,100 53,764 65,443 52,020 60,724 569,430
arlson-Drexler, Kjarstin ammers, Matthew arsh, Christa dendaal, Antoinette asmussen, Mona heehan, Kate treet, Viktoriya ucker, Abraham nfilled nfilled mmand, Tara rmwood, Mary D ugger, Theresa	Assistant Professor Instructor Assistant Professor Assistant Professor Assistant Professor/Logan Professorship Instructor Assistant Professor/Logan Professorship Associate Professor Asst Prof/Embree Professorship/Interim Cha Visiting Asst Professor Assistant Professor/Logan Professorship 10-1413-5010 Assistant Professor	ir	NTT NTT TT NTT TT T T T NTT	38,506 48,044 41,329 59,518 43,110 60,100 53,764 65,443 52,020 60,724
arlson-Drexler, Kjarstin ammers, Matthew arsh, Christa dendaal, Antoinette asmussen, Mona heehan, Kate treet, Viktoriya ucker, Abraham nfilled nfilled mmand, Tara rmwood, Mary D ugger, Theresa	Assistant Professor Instructor Assistant Professor Assistant Professor Assistant Professor/Logan Professorship Instructor Assistant Professor/Logan Professorship Associate Professor Asst Prof/Embree Professorship/Interim Cha Visiting Asst Professor Assistant Professor/Logan Professorship 10-1413-5010 Assistant Professor	ir	NTT NTT TT NTT TT T T T NTT	38,506 48,044 41,329 59,518 43,110 60,100 53,764 65,443 52,020 60,724
arlson-Drexler, Kjarstin ammers, Matthew arsh, Christa dendaal, Antoinette asmussen, Mona heehan, Kate treet, Viktoriya ucker, Abraham nfilled nfilled mmand, Tara rmwood, Mary D ugger, Theresa	Instructor Assistant Professor Assistant Professor Assistant Professor/Logan Professorship Instructor Assistant Professor/Logan Professorship Associate Professor Asst Prof/Embree Professorship/Interim Cha Visiting Asst Professor Assistant Professor/Logan Professorship 10-1413-5010 Assistant Professor	ir	NTT NTT TT NTT TT T T T NTT	38,506 48,044 41,329 59,518 43,110 60,100 53,764 65,443 52,020 60,724
ammers, Matthew arsh, Christa dendaal, Antoinette asmussen, Mona heehan, Kate treet, Viktoriya ucker, Abraham nfilled nfilled mmand, Tara rmwood, Mary D ugger, Theresa	Assistant Professor Assistant Professor Assistant Professor/Logan Professorship Instructor Assistant Professor/Logan Professorship Associate Professor Asst Prof/Embree Professorship/Interim Cha Visiting Asst Professor Assistant Professor/Logan Professorship 10-1413-5010 Assistant Professor	ir	NTT TT NTT TT T T T TT NTT	48,044 41,329 59,518 43,110 60,100 53,764 65,443 52,020 60,724
arsh, Christa dendaal, Antoinette asmussen, Mona heehan, Kate treet, Viktoriya ucker, Abraham nfilled nfilled lmand, Tara rmwood, Mary D ugger, Theresa	Assistant Professor Assistant Professor/Logan Professorship Instructor Assistant Professor/Logan Professorship Associate Professor Asst Prof/Embree Professorship/Interim Cha Visiting Asst Professor Assistant Professor/Logan Professorship 10-1413-5010 Assistant Professor	ir	TT NTT TT T TT NTT	41,329 59,518 43,110 60,100 53,764 65,443 52,020 60,724
dendaal, Antoinette asmussen, Mona heehan, Kate treet, Viktoriya ucker, Abraham nfilled nfilled mand, Tara rmwood, Mary D ugger, Theresa	Assistant Professor/Logan Professorship Instructor Assistant Professor/Logan Professorship Associate Professor Asst Prof/Embree Professorship/Interim Cha Visiting Asst Professor Assistant Professor/Logan Professorship 10-1413-5010 Assistant Professor	ir	TT NTT TT T TT NTT	59,518 43,110 60,100 53,764 65,443 52,020 60,724
asmussen, Mona heehan, Kate treet, Viktoriya ucker, Abraham nfilled nfilled lmand, Tara rmwood, Mary D ugger, Theresa	Instructor Assistant Professor/Logan Professorship Associate Professor Asst Prof/Embree Professorship/Interim Cha Visiting Asst Professor Assistant Professor/Logan Professorship 10-1413-5010 Assistant Professor	ir	NTT TT T TT NTT	43,110 60,100 53,764 65,443 52,020 60,724
heehan, Kate treet, Viktoriya ucker, Abraham nfilled nfilled lmand, Tara rmwood, Mary D ugger, Theresa	Assistant Professor/Logan Professorship Associate Professor Asst Prof/Embree Professorship/Interim Cha Visiting Asst Professor Assistant Professor/Logan Professorship 10-1413-5010 Assistant Professor	ir	TT T TT NTT	60,100 53,764 65,443 52,020 60,724
treet, Viktoriya ucker, Abraham nfilled nfilled lmand, Tara rmwood, Mary D ugger, Theresa	Associate Professor Asst Prof/Embree Professorship/Interim Cha Visiting Asst Professor Assistant Professor/Logan Professorship 10-1413-5010 Assistant Professor	ir	T TT NTT	53,764 65,443 52,020 60,724
ucker, Abraham nfilled nfilled lmand, Tara rmwood, Mary D ugger, Theresa	Asst Prof/Embree Professorship/Interim Cha Visiting Asst Professor Assistant Professor/Logan Professorship 10-1413-5010 Assistant Professor	ir	TT NTT	65,443 52,020 60,724
nfilled nfilled Imand, Tara rmwood, Mary D ugger, Theresa	Visiting Asst Professor Assistant Professor/Logan Professorship 10-1413-5010 Assistant Professor	ır	NTT	52,020 60,724
Imand, Tara Irmwood, Mary D ugger, Theresa	Assistant Professor/Logan Professorship 10-1413-5010 Assistant Professor			60,724
lmand, Tara rmwood, Mary D ugger, Theresa	10-1413-5010 Assistant Professor		TT	
rmwood, Mary D ugger, Theresa	Assistant Professor			569,430
rmwood, Mary D ugger, Theresa	Assistant Professor			
rmwood, Mary D ugger, Theresa	Assistant Professor	i .	1	
rmwood, Mary D ugger, Theresa			TT	74,909
ugger, Theresa	(ASSISTADE PROTESSOF	30/PT	NTT	17,856
	Assistant Professor	33/1 1	TT	60,724
anning Alice	Assistant Professor		TT	79,909
ncher, Bernadette	Associate Professor		T	94,254
				55,210
				69,002
				79,560
				61,914
				67,705
				52,020
				85,000
			11	67,000
			NITT	54,060
ntilled	Instructor		NII	53,040 972,163
				372,103
	10-1417-5010			
nfilled	Professor		TT	65,000
				· ·
hysics	10-1420-5010			
hmed, Mahbub	Associate Professor		Т	71,791
achri, Abdel	Associate Professor/Chair		Т	67,226
	Instructor		NTT	50,939
	Associate Professor/BSIT Director			77,086
-				82,584
	Instructor			58,222
nfilled				41,180
			-	449,028
		50		32,546
				58,859
	Associate Professor/Chair			61,846
tone, Angela	Instructor/Lab Assistant (10 Month)			36,933
hite, Scott	Associate Professor		Т	63,041
				253,225
	udgens, Barbara whnson-Deeds, Janet arnell, Rebecca eymour, Stephanie nirey, Laura oung, LaDonna nfilled nfilled nfilled nfilled nfilled need and Mahbub achri, Abdel napagain, Puskar eintz, Samuel ewavitharana, Lionel am, MD Rashedul nfilled chemistry eme, Gija rubartseva, Ganna chroeder, Tim one, Angela	Assistant Professor Assistant Professor Associate Professor Associate Professor Assistant Professor Associate Professor Associate Professor/Albermarle Prof. Instructor Instructor Associate Professor Associate Professor/Chair	Assistant Professor Assistant Professor Assistant Professor Associate Professor Assistant Professor Associate Professor Associate Professor Associate Professor/Chair Instructor Associate Professor/Albermarle Prof. Instructor Associate Professor	Assistant Professor The shrson-Deeds, Janet Assistant Professor The shrson-Deeds Assistant Professor The shrson-Deeds Assistant Professor The shrson-Deeds Assistant Professor The shrson-Deeds The sh

Department	Name	Account # / Position	%	Tenure	Salary
Math & Comp	outer Science	10-1432-5010			
	Alroobi, Rami	Assistant Professor		TT	76,085
	Cheng, Hong	Associate Professor		Т	68,528
	Daniel, Sandi	Instructor		NTT	43,764
	Elamami, Elgaddafi	Assistant Professor		TT	52,020
	Graham, Kimberly	Instructor		NTT	40,721
	Hurdle, Zachariah	Assistant Professor		TT	56,100
	Karim, MD	Associate Professor/Chair		TT	77,520
	Kim, Jongyeop	Assistant Professor		TT	72,828
	McDowell, Beth	Instructor		NTT	48,749
	Merritt, Myra	Instructor		NTT	37,506
	Neeley, Dorothy	Instructor		NTT	44,463
	Schrader, Paul	Assistant Professor		TT	52,000
	Shaban, Mohamed	Assistant Professor		TT	72,828
	Shan, Yujiang	Associate Professor		Т	70,892
	Shehada, Hasan A	Professor	1	T	75,756
	Stewart, James	Asst Prof (Visiting) CS-Gaming/Simulation		NTT	69,870
	Yang, Xin	Assistant Professor		TT	72,828
	3,				1,032,458
					,,
Freshman Re	tention	10-1433-5010			
	Anderson, Amanda	Tutor Coordinator	50		15,300
	Stone, Nancy M	Assistant Director SSS	12.5		6,207
	Cterre, rearrey	/ tooletan 2 mootel CCC	12.0		21,507
Residential Lo	earning Comm	10-5116-5010			
	3	Stipends			5,100
Total Educat	ional & General				9,808,983
					-,,
Grants: *					
Math Instructi	onal Tech				
	Allen, Stacy	Math Specialist		NTT	56,500
	, more, crossy				
Science Spec	cialist Grant				
	Johnson, Susan	Science Specialist		NTT	59,000
Total Grants			†		115,500
	bject to grant approval.		†		,
	the Restricted Departments ma	ay have different fiscal years.	†		
	so subject to grant continuance		†		
, , , , , , , , , , , , , , , , , , ,			†		
Total Faculty	Salaries		+		\$ 9,924,483
			1		,,.

Department	Name	Account # / Position	%	Tenure	Salary
<u>Department</u>	<u>itame</u>	Account #71 Osition	70	Terrare	<u>Odiai y</u>
College of Bu	siness	10-1110-5020			
	Sronce, Robin	Professor/Dean	75	Т	\$ 118,575
					+
Accounting/Fi	nance/Economics	10-1113-5020			
	Zhao, Xiaofeng	Chair		Т	4,500
					.,000
Management/	Marketing/MIS	10-1114-5020			
	Hough, Christie	Phillips Director of MBA Program		Т	4,500
	Wise, Timothy	Chair		Т	4,500
					9,000
College of Ed	ucation	10-1210-5020			
	Unfilled	Dean			20,000
Teacher Educ	cation	10-1211-5020			
	Dobbins, Catherine	Chair		Т	4,500
					•
Counseling ar	nd Prof Studies	10-1214-5020			
	Dobbins, Catherine	Director of MAT Program		Т	4,500
	Dobbins, Catherine	Field Experience Supervision		Т	1,500
	Testa, Alec	Chair		Т	4,500
	Testa, Alec	Graduate Program Director		Т	4,500
		5			15,000
HKR		10-1221-5020			
	Dingman, Steven D	Chair		NTT	4,500
	Dingman, Steven D	Director of Online Kinesiology		NTT	3,000
	Dingman, Steven D	Graduate Program Director		NTT	2,500
	Dingman, Steven D	Faculty Athletic Representative		NTT	2,000
					12,000
College of Ed	u-Assess-NCATE	10-1225-5020			
College of Eu	Moseley, Denise	Live Text Coordinator		Т	2,500
	Woseley, Deflise	Live Text Coordinator		1	2,300
Collogo of Lib	eral & Perf Arts	10-1310-5020			
	Langerbein, Helmut	Professor/Dean	75	T	91,161
	Langerbein, Heimat	1 Tolesson/Dealt	7.5	!	31,101
Art		10-1311-5020			
7111	Ochs, Steven E	Chair		Т	4,500
	00110, 0101011	- CHAII			1,000
Performing Ar	rts & Mass Comm.	10-1314-5020			
7 0110111111111111111111111111111111111	Eastland, Lloyd	Production Manager/Resident Designer		NTT	40,000
	Jennings, Sarah	Encore Co-Director		1	1,250
	Mickey, Sarah	Interim Chair		NTT	4,500
	Whaley, Shelly	Encore Co-Director		1411	1,250
	Wilson, J P	Band Director		NTT	3,000
	VV110011, 0 1	Dana Director		1411	50,000
					20,000
Languages		10-1321-5020			
	Ulmer, James	Chair		Т	4,500
Writing Conta		10-1323-5020			
Writing Cente	Schroeder, Shannin		EO	т -	26.644
	Schroeder, Shannin	Director	50	T	26,644

Department	Name	Account # / Position	0/	Tenure	Salary
Department	<u>Name</u>	Account # / Position	<u>%</u>	renure	Salary
Transitional S	Studies	10-1324-5020			
Transitional C	Neeley, Dorothy	Director		NTT	8,000
		26616.			2,000
ESL-English	as a 2nd Language	10-1325-5020			
_ cg	Kandidatov, Petr	Director			36,204
					, -
History		10-1331-5020			
•	Babbitt, Paul	Interim Chair		Т	2,500
					,
Behavioral/So	ocial Sciences	10-1332-5020			
	Wilson, Deborah	Chair		Т	4,500
College of Sc	i & Engineering	10-1410-5020			
_	Unfilled	Professor/Dean			131,000
Agriculture		10-1411-5020			
	Miller, Jeffry	Chair		Т	3,000
Biology		10-1412-5020			
	Tucker, Abraham	Interim Chair		TT	4,500
Nursing		10-1413-5020			
	Fanning, Alice	Program Director		TT	4,500
	Foshee, Megan	Simulation Lab Coordinator			48,119
	Foshee, Megan	Skills Lab Coordinator			4,000
	Johnson-Deeds, Janet	RN to BSN Coordinator		T	1,500
	Parnell, Rebecca	Retention Director		Т	6,500
	Unfilled	Chair		TT	25,000
					89,619
Engineering 8		10-1420-5020			
	Ahmed, Mahbub	ABET Coordinator		TT	2,500
	Bachri, Abdel	Chair		Т	4,500
	Islam, MD Rashedul	Director of ETEC and WELD		NTT	2,500
					9,500
<u> </u>		10 1101 5000			
Biochemistry		10-1421-5020		+ +	= 000
	Heintz, Samuel	BSIT Director		T	5,000
	Schroeder, Tim	Chair		I	2,500
				-	7,500
Noture! Deser	uraa Dagaarah Ctr	10 1422 5020			
inaturai Keso	urce Research Ctr	10-1422-5020 Director	F0	Т	22 540
	Geme, Gija Geme, Gija	Director	50	T	32,546 6,400
	Schroeder, Tim	Senior Analyst		T	6,400
	Goilloedel, IIIII	Geriioi Ariaiyst		1	45,846
		10.1100.500			·
Math & Comp		10-1432-5020			. = -
	Karim, MD	MCIS Director		TT	4,500
	Karim, MD	Chair		TT	4,500
					9,000

<u>Department</u>	<u>Name</u>	Account # / Position	<u>%</u>	<u>Tenure</u>	<u>Salary</u>
Honors Colleg		10-1450-5020			
Honors Colle	Kardas, Edward P	Director	50	Т	39,699
	Kardas, Edward P		50	T	
	Kardas, Edward P	Distinguished Professor		† † †	10,000
	*	Director		ı	6,000
	Wingfield, David	Assistant Director			29,013 84,712
					04,712
Continuing Ed	ducation	10-1461-5020			
	Waller, Caroline	Comm/Cont. Ed Outreach Coordinator	50		21,908
	,				,
Center for Ec	onomic Education	10-1463-5020			
	Logan, Jennifer	Director	25	Т	18,983
					·
School of Gra	duate Studies	10-1510-5020			
	Bloss, Kim	Professor/Dean	75	Т	88,069
	Cole, Kathy	Director of Online Learning			57,339
	Malakar, Shrijana	Int'l Grad Student Svcs/Data & Research Coor.			34,480
	Mayo, Melody	Recruiter/Coordinator of Special Projects			36,712
					216,600
University Stu	idies	10-1520-5020			
	Nipper, George	Admissions Counselor	37.5		12,750
Small Busines	ss Dev Center	10-2359-5020			
	Cribb, Kristen	Training Coordinator	21		7,596
	Morton, Janell	Director	19		10,601
					18,197
		40.0000.5000			
Small Busines	ss Dev Center	10-2360-5020			
	Cribb, Kristen	Training Coordinator	21		7,596
	Morton, Janell	Director	19		10,601
					18,197
Golden Triang	alo.	10-3010-5020			
Golden mang	Bell, Haley	Coordinator			32,000
	Bell, Haley	Coordinator			32,000
Economic De	velonment	10-3050-5020			
LCOHOITIC DE	Rankin, David	President Emeritus/Economic Development	30/PT		10,200
	Italikili, David	r resident Ementus/Leonomic Development	30/1 1		10,200
Community E	ducation	10-3461-5020			
	Waller, Caroline	Comm/Cont. Ed Outreach Coordinator	50		21,908
	,				,
Academic Su	pport	10-4000-5020			
	Grimmett, Daniel	Asst Dir/Inform Sys & Institutional Research	50		43,657
					•
Library		10-4010-5020			
	Duke, Delton	Director			74,553
	McCloy, Donna M	Assistant Librarian			51,539
	Metro, Julie	Assistant Librarian			44,270
	Pierson, Margrethe M	Associate Librarian			49,505
	Rogers, Peggy	Assistant Librarian			42,115
					261,982

Department	Name	Account # / Position	<u>%</u>	Tenure	Salary
<u>Department</u>	INATITE	Account # / Fosition	<u>/0</u>	Tenure	<u>Saiai y</u>
Farm		10-4300-5020			
	Alford, Anthony	Farm Operation Specialist			39,960
	Emerson, Bart	Associate Director			52,248
	Hayes, William	Director of Farm Operations	75		49,632
					141,840
Monroe Farm		10-4301-5020			
wonoe Fami	Crow, James	Assistant Director			40,800
	Clow, James	Assistant Director		_	40,000
Academic Ac	creditation	10-4517-5020			
7.1044011110 7.101	Logan, Brian	Assessment Coordinator		NTT	2,500
	Unfilled	Gen Education Assessment Specialist		NTT	2,500
	Onnied	Con Eddodion / toocsoment openanot		1111	5,000
Institutional E	ffectiveness	10-4518-5020			
mondificitional E	Rowsam, Jennifer	Assoc Provost of Instit. Effect./Strategic Pl			75,949
	Nowsaili, Jellillei	ASSUCT TOVOSE OF ITISHE. EHECE./SHAREGIC FI		 	10,549
AQIP		10-4519-5020			
	Bloss, Kim	AQIP Stipend		Т	5,000
-	Logan, Brian	AQIP Stipend		NTT	5,000
	Plumlee, Gerald	AQIP Stipend		TT	5,000
	Stipends	AQIP System Portfolio			10,000
					25,000
Title IX		10-4521-5020			
THE IX	Testa, Alec	Title IX Coordinator		Т	5,000
	Testa, Alec	Title IX Cooldinator		<u> </u>	3,000
Information To	echnology Srvcs	10-4523-5020			
omiadori i	Argo, Mike	Director	75		75,942
	Haney, Joseph	Senior Sys Analyst & VMware Admin	74		39,317
	Hickson, Gary	Asst Dir for ITS for Ntwk &Telecommunications	50		36,137
	KC, Roshan	Applications Programmer	30		13,622
	Turner, Gordon	Asst Director for Systems Administration	50		39,096
		,			204,114
Technology C	`amputar Lah	10-4530-5020			
reciliology C	Argo, Mike	Director	25		25,963
	Haney, Joseph	Senior Sys Analyst & VMware Admin	26		13,247
	Hickson, Gary	Asst Dir for ITS for Ntwk &Telecommunications	50		36,137
	KC, Roshan	Applications Programmer	70		31,785
	ito, itosiiaii	Applications i Togrammer	70		107,132
A dutair = O	10.7	40.4570.5000			
Advising Cent		10-4570-5020			22.000
	Advisors	Advisors			23,060
	Herman, Bradley	Academic Advisor/Recruiter			35,000
	Kornegay, Mallory	Academic Advisor			36,414
	Whaley, Shelly	Associate Dean of Enrollment Services/Advisin			66,505
					160,979

<u>Department</u>	<u>Name</u>	Account # / Position	<u>%</u>	<u>Tenure</u>	<u>Salary</u>
A a a da mia A d	via a ra	40.4572.5020			
Academic Adv	Shaw, Heather	10-4572-5020 Professional Academic Advisor			26 444
		Professional Academic Advisor Professional Academic Advisor			36,414
	Taylor, Gregory Vatzlavick, Allison				36,414
	· ·	Professional Academic Advisor			36,414
	Womack, Amy	Professional Academic Advisor			35,700
					144,942
Distance Lear	ning	10-4575-5020			
	Turner, Gordon	Asst Director for Systems Administration	50		39,096
Student Life		10-5100-5020			
Student Life	Poker Carey	Dean of Students for Stud Conduct/Ret.			62 200
	Baker, Carey Salera, Jessica	Leadership Development Coordinator	50		63,200 17,167
	Salera, Jessica	Leadership Development Coordinator	50		80,367
Student Activi		10-5110-5020			
	Burrow, Haley	Asst Dir of Campus Activities/Greek Affairs			34,680
	Herron, Kandice	Asst Dean for Campus Activities			48,430
	Herron, Kandice	Conduct Assistance			2,500
					85,610
Residential Le	earning Comm	10-5116-5020			
rtoolaorillar 20		Stipends			1,200
		Oupends			1,200
Multicultural S	Services	10-5125-5020			
	Stuart, Jr., Cledis D	Assoc Dean of Multic Affairs and Diversity			59,783
Cheerleaders		10-5220-5020			
Cricericaders	Lindsey, Lydia	Head Coach			4,000
	Linusey, Lydia	Tiead Coacii			4,000
Muleriders Ac	tivity Center	10-5225-5020			
Maioridoro 710	Adcox, Sarah	Director			39,437
	Biley, Samuel	Assistant Director	50		28,599
	Direy, Carridor	/ Ideal Carlo Carlo	- 00		68,036
Testing / Disa		10-5310-5020			
	Barnes, Lynnette	Licensed Professional Counselor			55,000
	Jones, Kasindra	Licensed Professional Counselor			45,834
	Woods, Paula W	Director/Disability Support Services/Career			69,707
	Unfilled	Career Counseling/Testing Center Asst			32,000
					202,541
Counseling Se	ervices	10-5311-5020			
	Goodheart, Cheryl	Director of Counseling			65,280
		z.rotto. c. coamoning			00,200
Early Interven	tion Services	10-5318-5020			
-	Stover, Brandon	Retention Specialist	50		20,400
	Walker, Jana	Director			41,260
					61,660
Financial Aid		10-5400-5020			
i iriariolal Ald	Brunson, Marcela	Director			63,392
	Sands, Anne	Asst. Director of Student Financial Aid			45,198
	-31100,711110	. ioon birotor or ordaoner mandarria			108,590
ļ	<u> </u>			 	. 55,550

D t t	N1	Assessment # / Desition	0/	T	0-1
<u>Department</u>	<u>Name</u>	Account # / Position	<u>%</u>	<u>Tenure</u>	<u>Salary</u>
Student Aid C	ompliance	10-5450-5020			
Student Ald C	Sutton, Stephen W	Coordinator			6,000
	Sutton, Stephen W	Coordinator			0,000
Enrollment Se	Prvices	10-5500-5020			
Lindilinent oc	Clark, Britta	Concurrent/Conditional Admission			1,000
	Davis, Thaddeus	Admissions Counselor			35,700
	Hall, Whitney	Scholarship Coordinator			3,000
	Hamilton, Makenzi	Director of Recruitment			40,700
	Jennings, Sarah	Asst VP for Enrollment Services			94,003
	Lawson, Meredith	Satellite Recruitment Specialist			35,700
	Moyer, Caleigh	Admissions Counselor			35,700
	Servis, Timothy	Admissions Recruiter	44		25,407
	Stuart, Jr., Cledis D	Admissions Recruiter			1,000
	Sutton, Stephen W	NPCC Outreach Advisor			43,964
	Unfilled	EMAS/Admissions Recruiter			30,000
				_	346,174
					-, -
University Out	treach-Texarkana	10-5504-5020			
	Hall, Whitney	Director			40,647
Office of Int'l S	Students	10-5505-5020			
	Crump, Lorinda	Asst Dir/Int'l Student Services			38,760
	Grimes, Cynthia	International Student Advisor			30,600
	Martisek, Jason	Assoc. Dir of Int'l Srvcs and Admiss.			39,780
					109,140
Student Succe		10-5550-5020			
	Clark, Britta	Student Success Coordinator		_	38,507
Registrar		10-5600-5020			
Registiai	Karki, Amrita	Associate Registrar			49,980
	Walker, Sandra	Registrar			75,013
	Walker, Garidia	registral			124,993
					124,993
President		10-6110-5020			
roolaon	Berry, Trey	President			235,000
	3.				,
External Relat	tions	10-6116-5020			
	Edwards, Sheryl	Assist to the President / Dir Gov Relations			76,500
VP Academic		10-6120-5020			
	Lanoue, David	Provost/VP for Academic Affairs		T	171,666
\/D	rol Coupact	10 6130 5030			
VP Admin/Leg	Giles, Roger W	VP for Administration/General Counsel			126.000
	Glies, Roger W	VP for Administration/General Counsel			136,962
VP Finance		10-6135-5020			
	Reed, Shawana	VP for Finance			135,469
	,				
VP Student Af	ffairs	10-6140-5020			
	Allen, Donna Y	VP for Student Affairs		Т	137,399
		10-6160-5020			·
Institutional R	Pacheco, Christine	Director for Institutional Research			66,300

<u>Department</u>	<u>Name</u>	Account # / Position	<u>%</u>	<u>Tenure</u>	<u>Salary</u>
Office of Acco		10-6200-5020			
	Bond, Jill	Controller			70,380
Human Resor		10-6300-5020			
	Sims, Tammy	HR Manager			58,038
Office of Purc	hasing/Payroll	10-6305-5020			
	Burks, Laurie M	Purchasing Assistant			3,000
	Robertson, Lesley	Asst Controller for Purch/Payroll			52,000
					55,000
Police		10-6330-5020			
	Jester, Jeffrey	SAU System Chief of Police			79,669
Administrative		10-6400-5020			
	Grimmett, Daniel	Asst. Director for Information Systems	50		43,657
Alumni		10-6410-5020			
	Bridges, Ceil	Alumni Center Coordinator			46,985
	Woods, Michael	Director			74,460
					121,445
SAU Foundat		10-6420-5020			
	Braswell, Macy	Executive Director			79,560
Development		10-6421-5020			
	Baker, Claude	Professor of Biology & Coor. of Alumni Research			12,750
	Kee, Josh R.	Vice President for Development			130,560
	McCurdy, Jackson	External Operations for Development			3,000
	McCurdy, Megan	Assistant Director of Development			52,439
	Rankin, Beth Anne	Assoc Dir of Development			74,460
	Sanders, Ben	Development Officer	50		19,985
					293,194
Communication		10-6439-5020			
	Jenkins, Josh	Manager of Web Comm/Online Marketing			67,320
Communication		10-6440-5020			
	Harman, Bryce	Director of Graphic Designs			49,675
	Street, Aaron	Director of Mktg & Creative Services			69,000
	Wallis, Aaron	Photographer/Videographer			31,636
	Unfilled	Director of Communications Center			63,000
				1	213,311

Department	Name	Account # / Position	%	Tenure	Salary
				10110110	<u> </u>
Plant Adminis	stration	10-7100-5020			
	Burks, Laurie M	Assistant Director			55,122
	Harwell, Michael	Assistant Director			47,124
	Nash, Robert	Director of Physical Plant			94,860
	Newton, Kyle	Associate Director			61,200
					258,306
Total Educat	ional & General				6,126,699
Athletic Admi	nistration	20-1010-5020			
	Anderson, David	Life Skills Coordinator	50		17,468
	Biley, Samuel	Facilities Management	50		28,599
	Browning, David	Director			101,284
	McCurdy, Jackson	Asst Dir of Ath for External Relations			36,414
	Richardson, Kasey	Assoc. Athletic Dir for Internal Operations			39,280
	Richardson, Kasey	Senior Women's Administrator			4,000
	Unfilled	Asst Dir of Athletics for Compliance			40,430
					267,475
Sports Inform	ation	20-1011-5020			
Oporto imonii	Gallegos, Daniel	Director			48,430
	Pumphrey, Jacob	Assistant Director			30,000
	T diffpinity, dates	Addictant Birddon			78,430
Football		20-1012-5020			
FOOIDaii	Adams, Chad	Assistant Coach	50	NTT	26,000
	Cunningham, Robert	Assistant Coach	50	INII	16,646
	Jordan, Benson	Assistant Coach	30		35,322
	Keopple, Bill	Head Coach	50	NTT	48,785
	Keopple, Landon	Assistant Coach	50	NTT	26,135
	Upshaw, Ira	Assistant Coach	50	NTT	18,360
	орзнам, на	Assistant oddon	30	IVII	171,248
Mania Danisat	h a ll	20 4042 5020			
Men's Basket		20-1013-5020			47.400
	Anderson, David	Assistant Coach	50 50	NITT	17,468
	Sharpe, Andrew	Head Coach	50	NTT	37,107 54,575
					, , , , , ,
Baseball		20-1014-5020		ļ	
	Anderson, Adam	Assistant Coach	57	NTT	18,437
	Pettigrew, Justin	Head Coach	50	NTT	35,043
	Stover, Brandon	Assistant Coach	50		20,400 73,880
					13,000
Women's Bas	sketball	20-1016-5020			
	Salera, Jessica	Assistant Coach	50		17,167
	Unfilled	Head Coach	50	NTT	35,761
					52,928

D	N	A	0/	-	0.1
<u>Department</u>	<u>Name</u>	Account # / Position	<u>%</u>	<u>Tenure</u>	<u>Salary</u>
Volleyball		20-1017-5020			
Volleyball	Davis, Britney	Head Coach	50	NTT	20,808
	Davis, Diffiley	Tiead Coacii	30	INII	20,000
Men's Tennis		20-1018-5020			
	Owen, Joseph	Head Coach	50		25,000
					·
Men's Golf		20-1019-5020			
	Sanders, Ben	Head Coach	25		9,993
Athletic Traine		20-1020-5020			
	Cole, Kenneth D	Director	50	NTT	35,752
Dadaa		20 1022 5020			
Rodeo	Hayes, William	20-1022-5020 Head Coach	25	+	16,544
	nayes, william	neau Coacii	25	_	10,544
Men's Crossc	ountry/Track	20-1023-5020			
	Banks, Alonzo	Assistant Coach	50		17,850
	Servis, Timothy	Coach	28		16,169
					34,019
					·
Softball		20-1027-5020			
	Anderson, Jason	Head Coach	50	NTT	35,394
	English, Kayla	Asst Coach/Coordinator of Stud. Engagement		NTT	37,454
					72,848
	· /= ·	22 4222 5222			
Women's Cro	sscountry/Track	20-1029-5020			47.050
	Banks, Alonzo	Assistant Coach Coach	50 28		17,850
	Servis, Timothy Unfilled	Assistant Coach	20		16,169 30,000
	Offillied	Assistant Coach		_	64,019
					04,019
Women's Gol	f	20-1032-5020			
	Sanders, Ben	Head Coach	25		9,993
	,				•
Women's Ten	nnis	20-1035-5020			
	Owen, Joseph	Head Coach	50		25,000
JV Softball		20-1036-5020			
	Unfilled	Assistant Coach			30,000
Marala C		00 4007 5000			
Men's Soccer		20-1037-5020			20 500
	Unfilled	Head Coach (1/2 yr)		-	22,500
Women's Soc	rcer	20-1038-5020			
vvoilien s 300	Unfilled	Head Coach (1/2 yr)			22,500
	Orillieu	riedu Obdoii (1/2 yi)	 	+	22,300

D 1	Name	Assessment # / Desition	0/	T	0-1
<u>Department</u>	<u>Name</u>	Account # / Position	<u>%</u>	<u>Tenure</u>	<u>Salary</u>
04		00 0000 5000			
Student Hous		20-2000-5020 Residence Hall Monitor			40.040
	Cunningham, Robert		50		16,646
	Ford, Jennifer	Asst. Dir of Housing for Operations & Events			31,005
	Kornegay, Michael	Asst. Dir of Housing for Operations & Mgmt			44,310
	Martin, Sandra	Dean of Students for Housing			81,624
	Stout, Brad	Dir of Univ Emerg Sys/Stud Affairs Facilities			59,560
	Tinnell, Jacob	Housing Apartment Manager			44,840
	Various (9)	Hall Director (9)			54,000
					331,985
Reynolds Cer		20-5021-5020			
	Duke, Victor	Director		_	49,429
Story Arena		20-5030-5020			
Otory Archa	Springer, Hannah	Story Arena Manager			35,700
	Springer, marinan	Story Arena Manager			33,700
Health Service	ces	20-8011-5020			
Tioditii Coivic	Hanson, Susan	Director			72,828
	Pletcher, Shelly	Nurse			52,020
	Riggins, Cami	Nurse			44,627
	Unfilled	Nurse			71,686
	Offililed	Nuise			241,161
					241,101
Bray		20-9011-5020			
ыау	Marsh, Daniel	Advisor			2,000
	Marsh, Daniel	Advisor			2,000
Summer Ban	.d	20-9082-5020			
Summer Ban	Wilson, J P	Director		NTT	7,221
	Wilson, 3 F	Director		INTT	1,221
Columbia Re	sidence Hall	58-2023-5020			
Columbia 110	Various	Hall Director			6,000
	Various	Tian Briodor			0,000
Magnolia Res	⊥ sidence Hall	58-2025-5020			
magnona rec	Various	Hall Director			6,000
	Valledo	Tian Brieder			0,000
Total Auxilia	nry				1,767,008
Total Educat	tional & General and Auxiliary				7,893,707
Assessment	Solutions	11-3501-5020			
A33C33IIICIII	Keith, Kim	Training & Evaluation Coordinator		NTT	7,500
	Neilli, Nilli	Training & Evaluation Coordinator		INII	7,500
Total Educat	tional & General-Designated				7,500
i Jiai Euucai	donal & General-Designated				1,500

Department	<u>Name</u>	Account # / Position	<u>%</u>	Tenure	Salary
Department	Name	Account #71 Osition	70	renuie	<u>Jaiai y</u>
Restricted D	epartments & Grants: *				
	hool Rsrc Grant				
	Brunell, Nathalie	Finance Specialist			85,500
	Burnett, Hazel	Finance Specialist			95,790
	Chance, Teresa	Common Core Specialist			108,000
	Hanlon, Kathleen	Finance Specialist			100,000
	Ketcham, Joanna	Administrative Assistant			61,000
	McFarland, Catherine	Communications Director			74,675
	McRae, Scott	Finance Specialist			82,000
	Rich, Kenneth	Director of Finance Services			135,000
	Saracini, Michael	Instructional Technology Specialist			67,310
	Smith, Daniel	Executive Director			180,000
	Todd, Lisa	Director of Education			135,000
	Walter, Alexis	Staff Attorney			100,000
	Walters, Lisa	Office Manager			69,846
	Wells, Jennifer	Staff Attorney			61,800
	Wells, Kendal	Director of Technology			115,360
	Williams, Jeana	Assoc Dir of Education			93,500
					1,564,781
Education Re	newal Zones				
	Guevara, Roger	Director		NTT	73,765
Small Busine	ss Dev Center				
	Cribb, Kristen	Business Consultant	58		20,408
	Morton, Janell	Director	62		34,592
					55,000
Student Supp					
	Anderson, Amanda	Tutor Coordinator	50		15,300
	Kindle, Lavana	SI Coordinator			32,148
	Stone, Nancy M	Assistant Director	87.5		43,448
	Walker, Eunice	Trio Director			71,704
					162,600
Title IV-E					
	Keith, Kim	Training & Evaluation Coordinator		NTT	55,324
	Peoples, Kiana	Field Director		TT	2,500
	Perry, Lituania	Field Instructor			41,133
	Phelps, Joannie	Field Instructor			48,226
	Turner, Jennifer	Program Coordinator		TT	10,284
	Wilson, Deborah	Program Liaison		Т	1,948
					159,415
Talent Search					
	Davis, Kizmet	Education Specialist			31,620
	Manning, Stephanie	Director			55,960
	Walton, Jarrin	Education Specialist			32,640
					120,220

Department	Name	Account # / Position	%	Tenure	Salary
Upward Boun	ıd				
	Iverson, Mary	Student Dev. Coordinator			34,629
	Oston, Simeon	Tutor Coordinator			35,012
	Standoak, Dorothy	Assistant Director			41,820
	Williamson, Carla	Director			54,707
					166,168
Upward Boun	id II				
•	Iverson, Mary	Student Dev. Coordinator			1,823
	Smith, Jamie	Assistant Director			44,859
	Williamson, Carla	Director			5,470
	Willis, Khadejah	Outreach Counselor			30,600
					82,752
Total Restric	ited Departments & Grants	S			2,384,701
*Contracts su	bject to grant approval.				
*Contracts in	the Restricted Departments	may have different fiscal years.			
*Contracts als	so subject to grant continua	nce.			
Total Admini	istrative Salaries				\$10,285,908

<u>Department</u>	<u>Name</u>	Account # / Position	<u>%</u>		<u>Salary</u>
Rankin College	of Rusiness	10-1110-5015			
rtarikiri Collegi	Talley, Becki	Administrative Specialist III		\$	30,837
	Talley, Becki	Administrative opecialist in		Ψ	30,037
College of Edu	ucation	10-1210-5015			
conogo or Ede	Blake, Cynthia	Administrative Specialist III			28,773
	Ziane, Cynnia	/ tallimination of openion in			
Teacher Educa	ation	10-1211-5015			
	White, Mary	Administrative Specialist III	50		13,680
		·			
Admiss, Field	Exp, & Licensure	10-1212-5015			
	Labit, Leigh Ann	Administrative Specialist II			22,264
Counseling an		10-1214-5015			
	White, Mary	Administrative Specialist III	50		13,680
HKR		10-1221-5015			
	Woodard, Marianne	Administrative Specialist I			21,252
0 " (1 "	10.5 (4.1)	10.1010.7017			
College of Libe	eral & Perf Arts	10-1310-5015			07.404
	McLaughlin, Angela	Administrative Specialist III			27,104
Transitional St	udiaa	10-1324-5015			
Transitional St		Administrative Specialist I	50		9,616
	Wright, Kayla	Administrative Specialist I	50		9,010
Behavioral/Soc	cial Sciences	10-1332-5015			
Deriavioral/300	Fuller, Brandy	Administrative Specialist I			20,226
	l uller, Brandy	Administrative opecialist i			20,220
College of Sci	& Engineering	10-1410-5015			
College of Col	Grippo, Marisa	Administrative Specialist III			27,359
	Talley, Virginia	Administrative Specialist I			19,636
	Tanoy, Tingiina	/ tallimonative openiano			46,995
					-,
Agriculture		10-1411-5015			
	Mire, Callie	Agriculture Technician			21,012
					•
Nursing		10-1413-5015			
	Hickson, Stacey	Administrative Specialist II			22,264
Math & Compu	uter Science	10-1432-5015			
	McGee, William	Administrative Specialist I			18,855
School of Grad		10-1510-5015			
	Burton, Talia	Administrative Specialist I			19,232
Library		10-4010-5015			
	Howard, Holli	Instruction/Public Services Librarian			28,032
	Knight, Tanya	Library Technician			23,882
	Lee, Elizabeth	Library Technician			22,932
	Szadziewicz, Stephanie	Library Technician			23,413
					98,259
Fames /D - :		10 1200 5015			
Farm/Dairy	Kallan Dita	10-4300-5015	50/DT		40.000
	Kelley, Rita	Administrative Specialist I	50/PT		12,022

Department	Name	Account # / Position	%	Salary
Dopartment	- Itumo	7.000 dite # 7 1 Ootton	70	<u>outur y</u>
SAU Aquatic C	Center	10-4350-5015		
'	Ray, Terry	Aquatic Center Coordinator		23,377
		·		
Institutional Eff	fectiveness	10-4518-5015		
	Dunham, Jake	Administrative Specialist I		19,232
Information Te	ch Srvcs M&S	10-4523-5015		
	Childs, Daniel	Desktop Services Technician	75	24,269
	Gardner, William	Desktop Services Technician	50	14,918
	Gray, John	Applications Programmer		36,265
	Lamb, Kenneth	PC/Telecommunications Technician		38,691
	McDonald, Matthew	Senior Desktop Analyst	50	22,712
				136,855
Taabaalaay Co	amputar Lab	10 4520 5045		
Technology Co	Childs, Daniel	10-4530-5015 Desktop Services Technician	25	8,090
	Gardner, William	Desktop Services Technician Desktop Services Technician	50	14,919
	McDonald, Matthew	Senior Desktop Analyst	50	22,712
	WicDonald, Wattrew	Geriioi Desktop Ariaiyst	30	45,721
			_	40,721
Advising Center	er	10-4570-5015		
ravioling conta	Hall, Elizabeth	Administrative Specialist II		26,247
	ran, Enzapon	7 tariminotrative operation in	-	20,217
Student Life		10-5100-5015		
0.000.11.2.10	England, Jennifer	Administrative Specialist I		19,232
				,
Student Activit	ies	10-5110-5015		
	Lindsey, Lydia	Student Activities Coordinator		27,948
				•
Employment R	lesource Center	10-5300-5015		
	DeLoach, Jennifer	Student Employment Coord/Early Alert Spec.		25,500
Testing / Disab		10-5310-5015		
	Keith, Kristen	Testing Coordinator		30,600
Counseling Se		10-5311-5015		
	Unfilled	Administrative Specialist		20,000
Financial Aid	D 01	10-5400-5015		
	Berry, Sharee	Financial Aid Analyst		29,836
	Cassidy, Shelley	Administrative Specialist II	+	25,351
	Erwin, Courtney Moore, Essie	Financial Aid Analyst Fiscal Support Supervisor		29,836
	Moore, Kimberly	Financial Aid Counselor	+	29,836 32,640
	Mullins, Vicki	Financial Aid Analyst	+	29,836
	O'Neal, Jodi	Financial Aid Analyst	+	32,180
	Tinnell, Ellen	Financial Aid Specialist	+	29,251
	Timien, Literi	i indicidi Aid Opecialist	_	238,766
			+	200,700
Enrollment Sei	rvices	10-5500-5015		
	Dodson, Lauren	Admission Data Specialist		25,773
	Feemster, Julie	Administrative Specialist I		20,400
	Malone, Alta	Administrative Specialist II		23,882
	Watson, Karen	Administrative Specialist III		30,675
	Wilkerson, Laura	Admiss. Transfer & Data Coordinator		36,869
	,		 	137,599
	 		 	,

<u>Department</u>	<u>Name</u>	Account # / Position	<u>%</u>	<u>Salary</u>
Office of Int'l S	 Students	10-5505-5015		
<u> </u>	Barnes, Rebekah	Administrative Specialist III		25,773
	Barries, reservan	/ tarrimionative operation in		20,110
Registrar		10-5600-5015		
rtogionai	Baldwin, Laura	Administrative Specialist I		20,400
	Dodson, Jamie S	Registrar Assistant II		37,660
	Moore, Victor	Registrar Assistant		22,081
	Sharpe, Amanda	Assistant Registrar		34,919
				115,060
Agency Transf	fers			
	Gorman, Heather	Administrative Specialist II		22,500
President		10-6110-5015		
1 Tesiderit	Davis, La'Tricia	Assistant to the President		45,071
	Davis, La Tricia	Assistant to the Fresident		73,071
VP Academic	Affairs	10-6120-5015		
. Academic	Crisp, Keisha	Assistant to the VPAA		34,670
	Rasberry, Kayla	Administrative Specialist I	50	9,617
	raccorry, rayla	Administrative operation	- 00	44,287
				,207
VP Finance		10-6135-5015		
	Torrence, Barbara	Accounting Tech/Adm Spec III		29,838
	,	3		-,
VP Student Af	fairs	10-6140-5015		
	Askew, Arvia L	Administrative Assistant II		54,899
	Plummer, Amy	Admin Specialist II/Stud Affairs Proj. Coord.	75/PT	25,340
	Taylor, Deana	Campus and Community Welfare Coordinator		39,200
				119,439
Office of Acco	unting	10-6200-5015		
011100 0171000	Carr, Brittany	Student Account Specialist		27,540
	Copeland, Kendra	Fiscal Specialist		38,640
	Garrett, Brenda K	Accounting Tech II		45,000
	Haltom, Jeanne	Grant Accountant		36,960
	Jester, Emily	Assistant Controller for Finance		47,305
	Johnson, LeShan	Accountant		36,960
	Snowden, Bria	Fiscal Support Technician/Cashier		21,420
	Stephens, Tara	Fiscal Support Technician/Cashier		22,526
	White, Michael	Student Account Specialist		27,540
		·		303,891
Human Resou	urces	10.6300.5015		
i iuiiiaii Kesuu	Williams, Patricia	10-6300-5015 HR Specialist		28,728
	vviinams, ramela	I II Opecialist	-	20,128
Office of Purch	nasing/Pavroll	10-6305-5015		
Cinco or r uror	Austin, Phyllis	Fiscal Support Specialist		30,328
	Banks, Debra D	Purchasing Specialist		47,972
	Campbell, Halee	Purchasing Specialist		29,120
	Pennington, Kristy	Purchasing Asst/DPS Manager		32,640
	- similari, raioty	- State Stat		140,060
Talambara 5	no llee a ret	40 0040 5045		
Telephone-En		10-6312-5015		00.000
	Moore, Verna	Switchboard Operator		20,226

<u>Department</u>	Name	Account # / Position	<u>%</u>	<u>Salary</u>
Motor Pool		10-6320-5015		
100011001	Richerson, Neal	Skilled Tradesman (Mechanic)		38,589
	Therefore, I tour	Cramos Traccoman (mostramo)		
Police		10-6330-5015		
	Austin, William	MCIS Bldg Fac./Bldg Security Spec.		25,773
	Avery, James	Public Safety Officer		44,041
	Good, Boyd	Assistant Chief of Police		60,176
	McMahen, Charles	Public Safety Officer/Detective		43,245
	O'Dell, Gary R	Administrative Specialist III		36,458
	Phillips, Clint	Public Safety Officer		36,915
	Rasberry, Rodney	Public Safety Officer		39,688
	Wilson, Marjorie	Public Safety Officer		35,700
				321,996
Police-Public S	Safety	10-6331-5015		
1 Onos-Fublic S	Crisp, Jayson	Public Safety Officer		34,680
	Clisp, Jaysoli	r ublic Safety Officer		34,000
Administrative Technology		10-6400-5015		
	Riggins, Pam	Software Support Specialist/Programmer		45,322
	33 -,			-,-
Alumni		10-6410-5015		
	Srebalus, Kaitlyn	Administrative Specialist I		19,232
		•		·
SAU Foundation	on	10-6420-5015		
	Owen, Patricia	Accounting Tech		35,512
	Williams, Brooke	Data Base Manager		30,713
				66,225
Development		10-6421-5015		
	Gray, Amanda	Development Officer		30,713
	Waters, Angie	Administrative Specialist II		27,440
				58,153
Communicatio	ns (Weh)	10-6439-5015		
Communicatio	Kee, Rebekah	Social Media Coordinator		24,684
	100, 1000laii	Gooda Modia Goordinator		21,001
Communicatio	n Center	10-6440-5015		
	Hall, Derek	Administrative Specialist I		20,630
	Marsh, Daniel	Communication Assistant		34,608
				55,238
Dlant Administ	ration	10 7100 5015		
Plant Administ	Finney, Charles	10-7100-5015 Special Assistant		22.064
	•	Special Assistant		32,861
	Hudman, Brenda	Administrative Specialist III Administrative Specialist III		25,773
	Plafcan, Penny Williams, Kerri	Shipping/Receiving Coordinator		25,268
	vviillattis, retti	Shipping/Receiving Coordinator	 	30,663
			 	114,565
Building Maint		10-7200-5015		
Dunanty Maint	Labit, Keith	Skilled Trades Supervisor		44,909
	Luoit, Moiti	Onlinea Tradeo Oupervisor	-	

Department	Name	Account # / Position	<u>%</u>	Salary
Carpentry		10-7210-5015		
	Butcher, Justin	Apprentice Carpenter		25,268
	Garrison, Troy	Skilled Tradesman		29,836
	Johnson, Edgar	Maintenance Coordinator		44,909
	Stohler, Aaron	Journeyman Tradesman		33,256
	Walker, Adrian	Skilled Tradesman		29,251 162,520
			-	162,520
Electrical		10-7215-5015		
Liectrical	Goodner, Thomas	Electrical Specialist		29,836
	Marlar, Jay	Skilled Trades Supervisor		39,600
	iviariar, day	Onlinea Trades Eupervisor	_	69,436
			_	00,100
Painting		10-7225-5015		
- cg	Jones, Robert	Skilled Trades Supervisor		45,365
	Unfilled	Skilled Tradesman		31,672
				77,037
				·
Plumbing		10-7230-5015		
	Bailey, Eric	Maintenance Assistant		33,210
	McKamie, Robert	Equipment Mechanic		22,919
				56,129
Custodial		10-7300-5015		
	Hines, Mary M	Skilled Trades Supervisor		41,118
	Whatley, Mary Ann	Institutional Services Assistant		20,458
				61,576
Grounds		10-7500-5015		
	Callahan, Mark	Equipment Operator		21,204
	Fantini, Carmen	Maintenance Assistant		24,951
	Hartsell, Karin	Landscape Specialist II		24,528
	Merrell, Kelly A	Heavy Equipment Operator		32,384
	Taylor, Steven Tripp, Delmer	Skilled Trades Supervisor Landscape Assistant		33,252
	Wallace, Brent	Maintenance Assistant		18,034 24,024
	Unfilled	Equipment Operator		21,204
	Unfilled	Maintenance Assistant		21,204
	Unfilled	Maintenance Assistant Maintenance Assistant		20,788
	- Crimica	Maintonanoo 7 toolotant		241,573
Total Education	onal & General			3,563,885
				· · · · · ·
Athletic Admin	istration	20-1010-5015		
	Disotell, Lynn	Fiscal Support Technician		27,499
	Strickland, Darius	Manager of Athletic Facilities		32,640
	Unfilled	Athletic Insurance Admin/Asst Ath Trainer		40,000
				100,139
Student Housi		20-2000-5015		
	Wright, Lillie	Student Housing Specialist		28,481
Reynolds Cen		20-5021-5015		
	Carrothers, Kathy	Administrative Specialist II		26,247

Department	Name	Account # / Position	%	Salary
Department	Name	Account # / Fosition	<u> 70</u>	<u>Salai y</u>
Post Office		20-7011-5015		
	Goodwin, Kathy	Mail Services Coordinator		21,662
	Cocamii, raariy	Mail Colvidge Coolamater		21,002
Health Service	es	20-8011-5015		
	Carter, Jonni	Administrative Specialist II		22,264
Total Auxiliar	ту			198,793
Total Educati	onal & General and Auxiliary			3,762,678
^ C	National Control	44.0504.5045		
Assessment S		11-3501-5015		7.500
	Bragg, Lindsay	Administrative Specialist II		7,500
Total Educati	ional & General-Designated			7,500
Total Educati	diai & General-Designated			7,300
Grants: *				
Education Rei	newal Zones			
	Elliott, Troy	Administrative Specialist II		22,000
		·		
Student Supp	ort Services			
	Rogers, Connie	Administrative Specialist II		22,932
Title IV-E				
	Bragg, Lindsay	Administrative Specialist II		30,108
-				
Talent Search		A desirate of the One stall of the		00.000
	Smith, Sandra	Administrative Specialist I		20,226
Upward Bound	d I			
Opward Bodin	Morris, Peggy	Administrative Specialist II	87	19,977
	Wierrie, i eggy	7 Commonative Operation in	- 0,	10,077
Upward Bound	d II			
	Morris, Peggy	Administrative Specialist II	13	2,985
Total Grants:				118,228
	oject to grant approval.			
	the Restricted Departments ma			
*Contracts als	o subject to grant continuance.			
Total Classifi	ed Salaries			\$ 3,888,406