



Office of the President

MEMORANDUM

TO : Board of Trustees

FROM: Dr. Trey Berry, President

DATE: May 11, 2017

RE: 2017 - 2018 Operating Budget Overview

The budget for the Southern Arkansas University Magnolia campus is submitted for your review and approval.

Tuition is \$3,420 per semester for full-time undergraduate students, enrolled in 15 hours, plus a \$11.50 per credit hour computer technology fee, a \$5 assessment fee, a \$5 publication fee, a \$4 per credit hour activity fee, an \$8 document fee, a \$3 per credit hour health fee, a \$19 per credit hour facility fee, a \$2.50 per credit hour library fee, a \$5 per credit hour student recreation fee, a \$1 per credit hour student activity enrichment fee, a \$3 per credit hour public safety fee, a \$10 lab fee for non-science related courses, and a \$25 lab fee for science related courses (lab fees are only for those students taking specified labs). The \$3,420 includes an \$18 per semester hour athletic fee for all full time and part time, on campus students. Students enrolled in over 15 credit hours will be assessed a per credit hour rate of \$100 on the additional credit hours.

The in-state tuition increase for 2017-18 includes a:

\$5 increase per credit hour in undergraduate tuition and an \$6 per credit hour increase in graduate tuition

These tuition/fee rate changes result in a 1.83% increase for students taking 15 credit hours per semester.

The requested room and board charges for 2017-18 will be \$2,926 per semester for traditional housing and a continuous dining meal plan, which is a 2.47% increase.

The room portion of these revenues will help fund student housing renovations and the increased costs of operation. The board increase is a reflection of the increased cost to the university from our food service contractor.

Memorandum/Board of Trustees May 11, 2017 Page 2

Based on the above requests the total cost of attendance for students enrolled in 15 credit hours a semester will increase by:

1.83% Tuition/Fees (Off-Campus students)

2.09% Tuition/Fees / Room and Board (On-Campus students)

Budget income estimates employ the following data and assumptions:

- 1. The total state funding for fiscal year 2017-18 is anticipated to be \$16,923,749.
- 2. Tuition projections are based on a two year average of enrollment with the full amount of the tuition increase computed in the figures.
- 3. Student fee projections are based on the 2016-17 actual enrollment.
- 4. Auxiliary revenues reflect additional funds from two additional residence halls and an increase in room and board rates.
- 5. Other revenues remain relatively constant.

Budget expenditures are driven by:

- 1. A reserve to fund a cost of living increase of 2% for classified and non-classified employees has been included. A limited amount of funds have been budgeted to fund promotions and tenure. The related fringe benefits have also been adjusted.
- Other major enrollment-based changes were found in scholarships and food service contracts.
- Two additional residence halls has been added to the forecast. Operating expenses, student labor, revenue transfers, and maintenance contracts contribute to expense increases in their respective areas.
- 4. The University makes up the difference between the endowed income and the actual amount of tuition from the endowed scholarship program.
- 5. The remaining changes are small adjustments based on changing conditions in specific departments and in efforts to streamline operations.

The total proposed operating budget for Educational & General and Auxiliary funds for Southern Arkansas University in Magnolia is \$69,091,476.

Tultion Zott-Zoto		
Undergraduate Tuition (per hour)	\$3,420	Out-of-state \$355 \$5,325 \$100
Graduate Tuition (per hour)	\$285	\$425

All tuition fees for the fall and spring semesters include an athletic fee of \$18 per credit hour. Students are considered full-time when taking 12 hours - fee based on hourly rate.

The following fees apply to both in-state and out-of-state students

Tuition 2017-2018

Mandatory Fees (per hour)	Fall/Spring	Summer
Activity Fee^	\$4	N/A
Activity Enrichment Fee^		\$1
Computer Technology Fee^		\$11.50
Facility Fee [^]	\$19	\$19
Library Fee^	\$2.50	\$2.50
Public Safety Fee^		\$3
Recreation Fee^	\$5	\$5
Student Health Fee^	\$3	\$3
Flat Rate Mandatory Fees	Fall/Spring	Summer
Assessment Fee		N/A
Document Fee^	• -	\$8
Publication Fee^		N/A
	. , ,	
Flat Rate Non-Mandatory Fees	Fall/Spring	Summer
Course Change Fee (per transaction)	\$10	\$10
Late Registration Fee (per semester)^	\$50	\$50
Vehicle Registration Fee (annual)^		\$15*
Student Teaching Fee	\$100	N/A
Other Student Initiated Fees	Fall/Spring	Summer
Applied Music Fee - 1 hour		\$40
Applied Music Fee - 2 hours		\$60
Career Class Assessment Fee		N/A
Choir Fee (choir members only)		N/A
Compressed Video Fee		\$50
Courier Fee	* * * *	\$50 \$40
Deferred Payment Plan Fee Engineering Course (per hour)		\$40 \$20
Freshman Orientation (BAM registration)		\$20 \$60
Graduate School Counseling Fee		\$30
Graduate School Application Fee		\$25
Graduate School Late Application Fee		\$100
Graduation Fee (graduate)		\$110
Graduation Fee (undergraduate)		\$100
Graduation Late Fee^		\$50
International Student Admission Fee		\$50
Laboratory Fee (per lab, non-science)	* * * *	\$10
Laboratory Fee (per lab, science)		\$25
Late Payment Fee^		\$60
Live Text Fee (one time)^	\$95	\$95
Musical Instrument Usage Fee	\$35	\$35
Nursing Course Fee (per hour)	\$20	\$20
Nursing Fee (upon admission)	\$100	\$100
Off-campus Fee (per hour) ^	\$4	N/A
On-line Course Fee (per course)^		\$45
Residence Hall Service Fee [^]	* *	\$20
Transaction Fee (per transaction)	\$2	\$2
Undergraduate Application Fee	\$15	\$15

Refund Percentage Brackets

Fall	
80%	August 26 - September 6
60%	September 7 - September 13
40%	. September 14 - September 20
20%	. September 21 - September 27

Spring

80%	. January 13 - January 24
60%	. January 25 - January 31
40%	February 1 - February 7
20%	February 8 - February 14

Winter and Spring Intersessions

100%	. 1st day of class
50%	.2 nd day of class
No refund after 2 nd day of class	3

Summer and Long Summer

80%	1 st - 2 nd day of class
60%	3 rd - 4 th day of class
40%	5 th - 6 th day of class
20%	7th - 8th day of class

Sub Terms with Fall and Spring

100%	1st - 3rd day of class
80%	4 th - 6 th day of class
60%	7 th - 9 th day of class
40%	10 th - 12 th day of class
20%	13th - 15th day of class

Registration Fees

Tuition and Fees are not payable in installments for summer or intersession terms.

Fall Term

All registration and course fees for those advance registering for Fall 2017 are due by August 30, 2017.

Spring Term

All registration and course fees for those advance registering for Spring 2018 are due by January 17, 2018.

The University reserves the right to change the amounts of fees, on-campus meals, and housing charges or to add new charges at any time such action is deemed necessary.

Book charges are not included in the above fees.



SOUTHERN ARKANSAS UNIVERSITY™ Housing and Board Rates

Housing and Rates 2017-2018

Traditional Residence Halls	Fall / Spring (per term)	Summer (per term)
Bussey Hall	\$1,494	\$482
Greene Hall	\$1,494	\$482
Harrod Hall	\$1,494	\$482
Honors Hall South	\$1,494	\$482
Talbot Hall	\$1,494	\$482
Talley Hall	\$1,494	\$482

Fall and spring semesters - Private rooms are an additional \$400 per semester when available. Summer semester - Private rooms are an additional \$125 per five-week session when available.

Suite-style Residence Halls Fincher Hall Honors Hall North University Hall - Private University Hall - Double	Fall / Spring (per term) \$1,864 \$1,864 \$2,264 \$1,864	Summer (per term) \$601 \$601 \$730 \$601
Hybrid-style Residence Halls Columbia Hall Magnolia Hall	Fall / Spring (per term) \$1,918 \$1,918	Summer (per term) \$619 \$619
Apartments University Court	Fall / Spring (per term) \$4,228	Summer (per term) \$1,112
University Village (per bed) 2 bdrm / 9 month lease 2 bdrm / 12 month lease 2 bdrm Early (12 in 9) 4 bdrm / 9 month lease 4 bdrm / 12 month lease 4 bdrm Early (12 in 9) Family / 9 month lease Family / 12 month lease Family Early (12 in 9)	\$3,201 \$2,786 \$3,715 \$2,885 \$2,449 \$3,265 \$5,727 \$5,260 \$6,725	\$1,067 \$929 N/A \$961 \$816 N/A \$1,612 \$1,465 N/A

Deferred Payment Plan Dates Fall 2017

by August 30, 2017** by September 15, 2017 by October 13, 2017 by November 10, 2017

Spring 2018

by January 19, 2018*** by February 16, 2018 by March 16, 2018 by April 13, 2018

Board Options 2017-2018

(Students living in residence halls and apartments must choose a board plan.)

Residence Halls Board Options:

Traditional and suite-style residents must choose one of the following:

	Fall/Spring (Per Term)	Summer (Per Term)
Platinum Total Access		N/A
(Unlimited plus \$125 DB)		
Gold	\$1,457	N/A
(10 meals per week plus \$140 DB)		
Silver Total Access	\$1,457	\$400
(Unlimited plus \$75 DB - fall/spring only)	•	

University Village and University Court Board Options:

UV and UC residents must choose one of the	e following:	
Option 1	\$400	N/A
(All DB)		
Option 2	\$500	N/A
(All DB; additional \$25 added to account fo	r total of \$52	25 DB)
Option 3	\$764	N/A
(5 meals per week plus \$160 DB)		

o meals per week plus \$160

Option 4

Any of the Residence Halls Board Options listed above

Commuter Meal Options

Commuter 50 MP w/\$100 DB	\$460
Commuter 30 MP w/\$50 DB	\$273
Commuter 20 MP w/\$25 DB	\$177
Straight Declining Balance	\$125 Minimum

Declining Balance (DB)

Declining Balance dollars work on the same principle as bank debit cards. Each time you make a food purchase with your DB card, the total cost of your food purchase is subtracted from the dollar balance in your account. DB dollars carry over from the fall to the spring semester.

For dining hours, visit our website: www.SAUmag.CampusDish.com



SAU Residence Halls

SAU residence halls are available for housing full-time students during the fall and spring semesters and summer sessions in which they are enrolled. As requested by the students, the plan allows students to have the privilege of continuous dining during the fall and spring semesters. Continuous dining allows a student to eat in the dining hall during the time from 7 a.m. to 9 p.m. (except for two brief periods reserved for cleaning).

Temporary housing is provided during holidays and between semesters and terms for international students, for students who are unable to travel to their homes, and for students working locally for a fee of \$15 per night.

Students may pay the entire room and board costs at the beginning of each semester or in five installments, the first of which is due at the beginning of each semester. Room and board for each summer session is due at the beginning of each summer session.

100 East University | Magnolia, AR 71753 | (870) 235-4040 | (800) 332-7286 | www.**SAU**mag.edu

^{**} Advance registered students must pay by August 30, 2017

^{***} Advance registered students must pay by January 19, 2018

SOUTHERN ARKANSAS UNIVERSITY COMPARISON OF PRIOR YEAR TO CURRENT YEAR (BUDGET) -26 LINE REPORT FOR THE YEAR ENDED JUNE 30, 2018

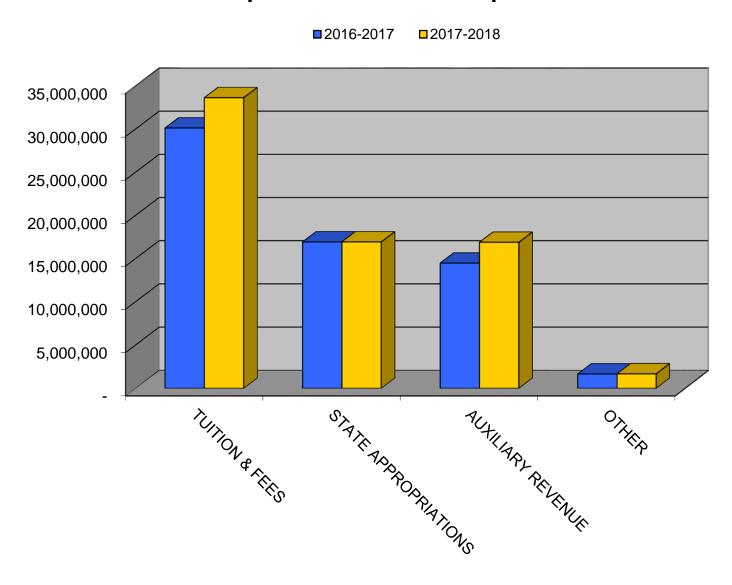
		2016-2017	2017-2018		Difference	% of Total
	REVENUE:					
1	TUITION	\$ 24,958,654	\$ 27,414,966	\$	2,456,312	39.68%
2	OTHER STUDENT FEES	5,154,229	6,202,750		1,048,521	8.98%
3	STATE APPROPRIATIONS	16,923,749	16,923,749		-	24.49%
4	GIFTS AND GRANTS	1,155,923	1,155,923		-	1.67%
5	SALES AND SERVICES	356,860	370,460		13,600	0.54%
6	OTHER	 135,977	144,000		8,023	0.21%
7	TOTAL E&G REVENUE	48,685,392	52,211,848		3,526,456	75.57%
8	AUXILIARY REVENUE	 14,463,108	16,879,628		2,416,520	24.43%
9	TOTAL OPERATING REVENUES	63,148,500	69,091,476		5,942,976	100.00%
	EXPENDITURES:					
10	SALARIES	21,448,721	23,094,218		1,645,497	33.43%
11	GRADUATE ASSISTANTS	732,400	814,605		82,205	1.18%
12	STUDENT LABOR	2,026,020	2,124,413		98,393	3.07%
13	EXTRA HELP	359,104	378,269		19,165	0.55%
14	FRINGE BENEFITS	8,090,688	8,542,597		451,909	12.36%
15	SUPPLIES AND SERVICES	7,684,302	8,368,783		684,481	12.11%
16	TRAVEL	954,388	1,001,671		47,283	1.45%
17	UTILITIES	2,338,117	2,364,945		26,828	3.42%
18	INSURANCE	310,172	321,172		11,000	0.46%
19	SCHOLARSHIPS	10,867,886	11,984,370		1,116,484	17.35%
20	EQUIPMENT	811,319	986,988		175,669	1.43%
21	LIBRARY HOLDINGS	480,917	557,137		76,220	0.81%
22	TRANSFERS TO (FROM) OTHER FUNDS	245,495	1,173,805		928,310	1.70%
23	DEBT SERVICE	4,185,019	4,555,869		370,850	6.59%
24	MAINTENANCE & SERVICE CONTRACTS	 2,613,407	2,821,974		208,567	4.08%
25	TOTAL OPERATING EXPENDITURES	 63,147,955	69,090,816		5,942,861	100.00%
26	SURPLUS/(DEFICIT)	\$ 545	\$ 660	=		

Note: Athletic Fees are included in Tuition Revenue.

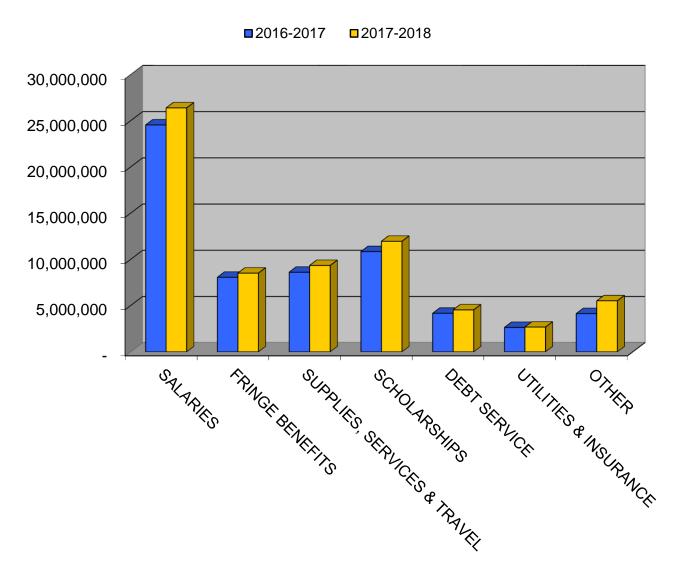
Line # NOTES TO THE 26-LINE REPORT

- Tuition revenue reflects an increase in 2017-18. Enrollment rates have increased over the past several years; therefore, the university has chosen a conservative two year average of enrollment figures as a base for tuition income. The budgeted tuition includes a \$5 per credit hour increase for instate undergraduate students.
- 2 Mandatory student fees remained constant with budgeted revenue increases related to the expected enrollment.
- 3 State appropriation revenue is expected to shift towards a performance funding model which incentivizes institutions of higher education to improve upon strategic areas for the state's growth. Conservatively, the university budgeted a constant amount.
- 5 Sales and services increased slightly as the University added anticipated revenue from cattle sales.
- Auxiliary revenue reflects a 1.5% increase in traditional, suite, and hybrid style residence hall rates, with no change in apartment rates. Board rates increased 3.5% to reflect the current contract. Growing enrollment has necessitated two additional residence halls which are also included in the projected revenue increases.
- A salary reserve of 2.0% was included in the budget for faculty, administrative, and classified employees. The cost of living and most payroll adjustments will be held until Fall 2017 when enrollment indicates that tuition revenue will be sufficient to fund the increase. Additionally, there will be a limited number of promotions and tenure in academic departments.
- Student labor shows an increase to reflect the labor needed for the two new residence halls and additional support needed in growth areas.
- The increase in fringe benefits is directly related to the anticipated salary increases.
- The increase in supplies and services is attributable to anticipated expenses related to the new residence halls. In addition, increases were budgeted for food service contracts. These expenses were offset by an increase in room and board rates.
- The increase in travel costs are partially due to the changing needs in faculty recruiting and student teaching. Increases also support the current compressive fundraising campaign and student travel opportunities.
- Scholarships were adjusted to reflect actual expenditures reported during the current fiscal year. As a result of these adjustments and increased enrollment, increases were shown in Academic Scholarships, Border County Waivers, Transfer Scholarships, and Student Housing Scholarships.
- 20 Equipment increases are directly related to student service areas that rise along with enrollment.
- The University entered into a privatized housing agreement and the transfer increase reflects the revenue transfers for the projects.
- Debt service increased with the addition of the 2017 bond issue which financed two residence halls. This was offset by a reduction in interest rates by refunding the 2011 issue.
- 24 Maintenance and service contracts show an increase primarily due to the need for increased custodial services with the addition of two residence halls.

Comparison of 26-Line Report Revenues



Comparison of 26-Line Report Expenditures

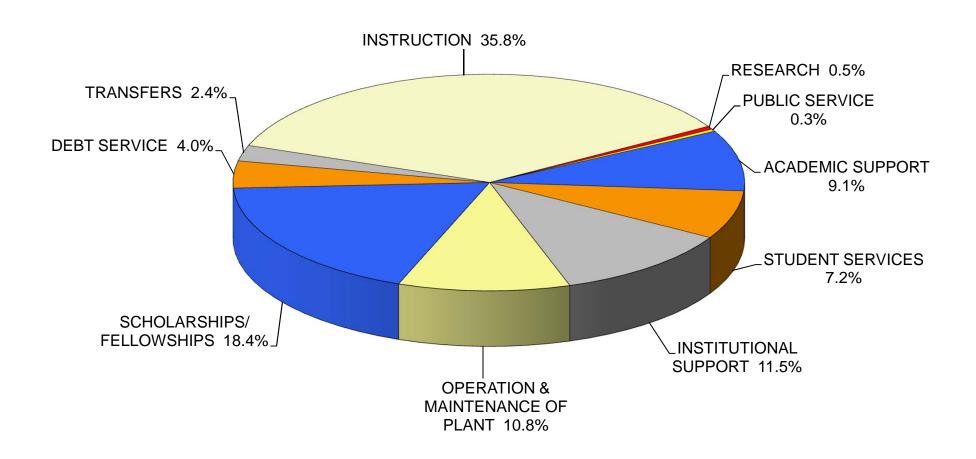


SOUTHERN ARKANSAS UNIVERSITY CURRENT FUND EXPENDITURES -- UNRESTRICTED EDUCATIONAL & GENERAL (BUDGET) MAJOR OBJECT CLASSIFICATION FOR THE YEAR ENDED JUNE 30, 2018

		EXTRA	DENEETTO	EXPENSE	DEBT	CAPITAL	TDANOFEDO	TOTAL
INSTRUCTION	SALARIES	HELP	BENEFITS	SUPPLIES	SERVICE	OUTLAY	TRANSFERS	TOTAL
	Ф 44 ECO EO		Ф 4.4C2.000					¢ 40 004 500
TEACHING SALARIES	\$ 11,568,506		\$ 4,463,080	Ф coo.coc		Ф 400 000	ф оо 7 00	\$ 16,031,586
DEPT. OPERATING EXPENSE	1,654,752		201,056			\$ 168,380	\$ 29,700	3,650,215
OFF-CAMPUS CREDIT	14,176		5,616	3,825	_	400.000	00.700	23,617
TOTAL INSTRUCTION	13,237,434		4,669,752	703,461		168,380	29,700	19,705,418
RESEARCH	44,310		68,656	153,680				269,864
PUBLIC SERVICE	56,376	28,438	23,028	83,670	_			191,512
ACADEMIC SUPPORT								
LIBRARIES	352,186	82,424	137,085	19,896		616,537		1,208,128
ORGANIZED ACTIVITIES	214,588	173,845	87,177	289,685		25,220		790,515
OTHER ACADEMIC SUPPORT	1,014,900	73,735	397,399	1,203,265	_	330,463	_	3,019,762
TOTAL ACADEMIC SUPPORT	1,581,674	330,004	621,661	1,512,846		972,220		5,018,405
STUDENT SERVICES	1,909,674	412,417	746,604	875,576		3,880	43,500	3,991,651
INSTITUTIONAL SUPPORT	3,411,650	176,759	1,349,277	1,323,090	-	45,165	5,000	6,310,941
OPERATION & MAINTENANCE OF PLANT					-			
UTILITIES				1,534,439				1,534,439
OTHER OPERATION & MAINTENANCE	1,079,294	174,673	425,445	2,515,852	\$ 135,418	12,000		4,342,682
TOTAL OPERATION & MAINTENANCE OF PLANT	1,079,294	174,673	425,445	4,050,291	135,418	12,000	82,945	5,960,066
SCHOLARSHIPS/FELLOWSHIPS	· · · · · ·	·	•	10,142,816	·	·	·	10,142,816
DEBT SERVICE				35,000	2,183,243			2,218,243
SUB-TOTAL	21,320,412	2,022,200	7,904,423	18,880,430	2,318,661	1,201,645		53,647,771
TRANSFERS	, ,	,- ,	, ,	-,,	, ,	, - ,-		
MANDATORY								
NON-MANDATORY							1,304,748	1,304,748
TOTAL EXPENDITURES & TRANSFERS	\$ 21,320,412	2 \$ 2,022,200	\$ 7,904,423	\$ 18,880,430	\$ 2,318,661	\$ 1,201,645	\$ 1,465,893	\$ 55,113,664

EDUCATIONAL & GENERAL EXPENDITURES

For the year ended June 30, 2018

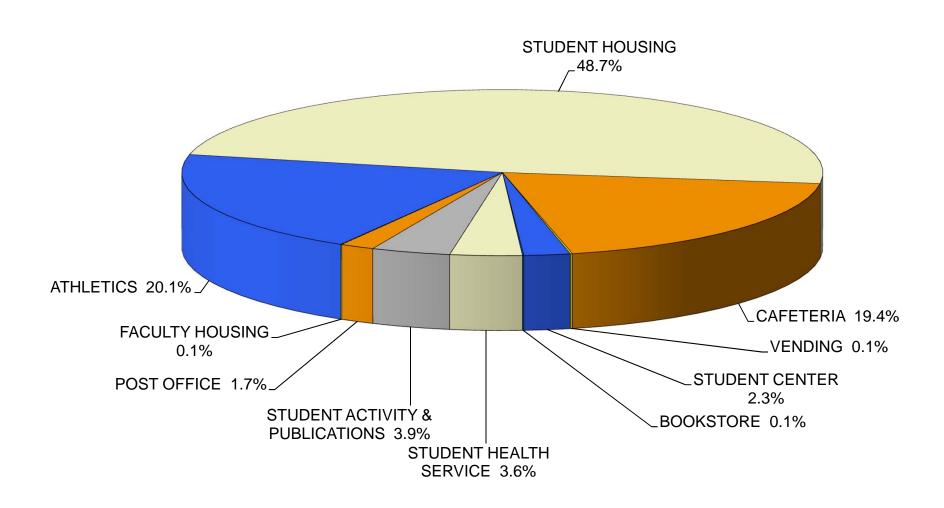


SOUTHERN ARKANSAS UNIVERSITY CURRENT FUND EXPENDITURES -- AUXILIARY (BUDGET) MAJOR OBJECT CLASSIFICATION FOR THE YEAR ENDED JUNE 30, 2018

			EXTRA			EXPENSE		DEBT	(CAPITAL				
	S	ALARIES	HELP	В	ENEFITS	SUPPLIES		SERVICE	(OUTLAY	Т	RANSFERS		TOTAL
ATHLETICS	\$	989,368	\$ 334,076	\$	352,000	\$ 2,321,665	\$	90,370	\$	23,580	\$	(1,304,748) \$	5	2,806,311
STUDENT HOUSING		356,164	757,940		132,406	2,210,378		2,146,838		200,000		997,060		6,800,786
FACULTY HOUSING						8,502	_							8,502
CAFETERIA						2,708,163						_		2,708,163
VENDING												15,600		15,600
STUDENT CENTER		113,211	109,175		40,446	61,712	_							324,544
BOOKSTORE						9,525	_							9,525
STUDENT HEALTH SERVICE		256,747	9,723		91,457	29,106	_			118,900	_			505,933
STUDENT ACTIVITY & PUBLICATIONS		17,079	43,624		6,063	489,573								556,339
POST OFFICE		41,237	40,549		15,802	143,861	_					_		241,449
SUB-TOTAL		1,773,806	1,295,087		638,174	7,982,485		2,237,208		342,480		(292,088)		13,977,152
TRANSFERS														
TOTAL EXPENDITURES & TRANSFERS	\$	1,773,806	\$ 1,295,087	\$	638,174	\$ 7,982,485	\$	2,237,208	\$	342,480	\$	(292,088) \$	5	13,977,152

AUXILIARY EXPENDITURES

For the year ended June 30, 2018



Account #	Account Title	Amount		
10-0000-4000	TUITION-UG-RESSEMESTER	\$	14,470,814	
10-0000-4001	TUITION-UG-RESSUMMER	·	788,082	
10-0000-4002	TUITION-UG-NONRESSEMESTER		6,016,590	
10-0000-4003	TUITION-UG-NONRESSUMMER		348,610	
10-0000-4004	TUITION-GRADRESSEMESTER		1,355,035	
10-0000-4005	TUITION-GRADRESSUMMER		590,235	
10-0000-4006	TUITION-GRADNONRESSEMESTER		6,083,700	
10-0000-4007	TUITION-GRAD-NONRESSUMMER		2,042,550	
10-0000-4090	ATHLETIC FEE		(2,140,325)	
TOTAL TUITION			29,555,291	
10-0000-4101	COURSE FEE-MUSIC		10,000	
10-0000-4101	COURSE FEE-NONCREDIT COURSES		5,000	
10-0000-4102	COURSE FEE-STUDENT TEACHING		5,400	
10-0000-4104	COURSE FEE-CHOIR		1,000	
10-0000-4105	COURSE FEE-NURSING		20,000	
10-0000-4106	COURSE FEE-GRADUATE COUNSELING		1,000	
10-0000-4109	CAREER/LIFE PLANNING		2,500	
10-0000-4112	COURSE FEE-LIVE TEXT		170,000	
10-0000-4114	SCIENCE LAB FEE		135,000	
10-0000-4115	LAB REMEDIATION FEE		2,750	
10-0000-4148	OTHER FEE-OFF CAMPUS		10,000	
10-0000-4150	OTHER FEE-COURSE CHANGE		26,700	
10-0000-4151	OTHER FEE-GRADUATION		125,000	
10-0000-4152	OTHER FEE-LATE REGISTRATION		19,200	
10-0000-4155	COMPUTER/TECHNOLOGY FEE		1,248,500	
10-0000-4157	OTHER FEE-ASSESSMENT FEE		61,300	
10-0000-4158	OTHER FEE-LABS		35,000	
10-0000-4162	COMPUTER/TECH LIBRARY		59,400	
10-0000-4163	COMPUTER/TECH CLASSROOM		118,900	
10-0000-4164	DEFERRED PAYMENT PLAN		10,000	
10-0000-4165	LATE PAYMENT FEE		15,000	
10-0000-4166	OTHER FEE-FACILITY FEE		297,200	
10-0000-4167	OTHER FEE-DOCUMENT FEE		98,000	
10-0000-4168	OTHER FEE-LIBRARY FEE		237,800	
10-0000-4170	FACILITY FEE - CAPITAL IMP		1,961,900	
10-0000-4172	STUDENT RECREATION FEE		594,500	
10-0000-4175	FRESH ORIENTATION FEES		20,000	
10-0000-4177	NURSING COURSE FEE		60,000	
10-0000-4178	GRADUATE APPLICATIONS FEES		8,000	
10-0000-4179	ENGINEERING COURSE FEE		25,000	
10-0000-4180	PUBLIC SAFETY FEE		356,700	
10-0000-4181	ON-LINE COURSE FEE		450,000	
10-0000-4182	REINSTATEMENT FEE		12,000	
TOTAL OTHER S	TUDENT FEES		6,202,750	

10-0000-4200 STATE APPR-GENERAL OPER. 1.338,773 10-0000-4206 STATE APPR-EDUC EXCELLENCE 1.338,773 10-0000-4206 STATE APPR-EDUC EXCELLENCE 1.338,773 10-0000-4306 FOUNDATION GIFT/GRANT 65,000 10-0000-4306 FOUNDATION GIFT/GRANT 30,000 10-0000-4306 FOUNDATION SCHOLARSHIPS 401,962 10-0000-4306 FOUNDATION SCHOLARSHIPS 325,983 10-0000-4315 SAU ENDOWMENT INCOME 3,000 10-0000-4315 SAU ENDOWMENT INCOME 3,000 10-0000-4316 PROFESSORSHIPS 97,343 10-0000-4310 INDIRECT COST-FEDERAL PROG 160,000 10-0000-4310 INDIRECT COST-RECOVERY-OTHER 60,000 10-0000-4310 INDIRECT COST-RECOVERY-OTHER 60,000 10-0000-4321 INDIRECT COST RECOVERY-OTHER 60,000 10-0000-4321 INDIRECT COST RECOVERY-OTHER 60,000 10-0000-4323 PELL ADMINSTRATION 6,635 TOTAL GIFTS AND GRANTS 1,155,923 10-0000-4404 HORSE STALL RENTAL 25,000 10-0000-4353 SALES-AUTO STICKERS 67,000 10-0000-4405 RENT-EDUC PROP 1,000 10-0000-4406 SALES-DISCARDED PROPERTY 2,500 10-0000-4407 SALES-DISCARDED PROPERTY 2,500 10-0000-4448 REVENUE-COPY SERVICE(NON DEPT) 5,000 10-0000-4448 REVENUE-COPY SERVICE(NON DEPT) 5,000 10-0000-4449 SALES-MONROE FARM HAY 2,1600 10-0000-4469 SALES-BEEF CATTLE 5,000 10-0000-4469 SALES-BEEF CATTLE 5,000 10-0000-4460 SALES-BISC, FARM CROPS 135,360 10-0000-4460 SALES-BISC, FARM CROPS 135,000 10-0000-4460 FINES-TRAFFIC 40,000 10-0000-4500 FINES-TRAFFIC 40,000 10-0000-4500 FINES-TRAFFIC 40,000 10-0000-4500 FINES-RETURNED CHECK 5,000 10-0000-4501 FINES-LIBRARY 1,000 10-0000-4502 FINES-RETURNED CHECK 5,000 10-0000-4503 FINES-RETURNED CHECK 5,000 10-0000-4501 FINES-LIBRARY BOOKS 1,000 10-0000-4501	Account #	Account Title		Amount
10-0000-4303				
10-0000-4305 MAGALE-LIBRARY TRUST 36,000 10-0000-4310 FOUNDATION SCHOLARSHIPS 325,983 10-0000-4315 SAU ENDOWMENT INCOME 3.000 10-0000-4316 PROFESSORSHIPS 97,343 10-0000-4310 INDIRECT COST-FEDERAL PROG 160,000 10-0000-4342 INDIRECT COST RECOVERY-OTHER 60,000 10-0000-4344 PELL ADMINSTRATION 6.635 TOTAL GIFTS AND GRANTS 1,155,923 10-0000-4404 HORSE STALL RENTAL 25,000 10-0000-4405 RENT- EDUC PROP 1,000 10-0000-4405 RENT- EDUC PROP 1,000 10-0000-4440 SALES-HOTE STEPLACEMENT 7,500 10-0000-4440 SALES-JDISCARDED PROPERTY 2,500 10-0000-4440 SALES-IDREPLACEMENT 7,500 10-0000-4448 REVENUE-COPY SERVICE(NON DEPT) 5,000 10-0000-4458 SALES-MONROE FARM HAY 21,600 10-0000-4459 SALES-MONROE FARM CROPS 135,360 10-0000-4460 SALES-BEEF CATTLE 5,000 10-0000-4461 SALES-MISC. FARM 15,000 10-0000-4502 FINES-TRA	TOTAL STATE AF	PROPRIATIONS		16,923,749
10-0000-4306 FOUNDATION SCHOLARSHIPS 401,962 10-0000-4316 FEDERAL CWSP 325,933 10-0000-4316 PROFESSORSHIPS 97,343 10-0000-4310 INDIRECT COST-FEDERAL PROG 160,000 10-0000-4321 INDIRECT COST RECOVERY-OTHER 60,000 10-0000-4342 PELL ADMINSTRATION 6.635 TOTAL GIFTS AND GRANTS 1,155,923 10-000-4404 HORSE STALL RENTAL 25,000 10-0000-4405 RENT-EDUC PROP 1,000 10-0000-4405 SALES-AUTO STICKERS 67,000 10-0000-4435 SALES-AUTO STICKERS 67,000 10-0000-4440 SALES-BID REPLACEMENT 7,500 10-0000-4440 SALES-BID REPLACEMENT 7,500 10-0000-4448 REVENUE-COPY SERVICE(NON DEPT) 5,000 10-0000-4448 REVENUE-COPY SERVICE(NON DEPT) 10,000 10-0000-4459 SALES-MONROE FARM CROPS 135,360 10-0000-4469 SALES-BEEF CATTLE 75,000 10-0000-4460 SALES-MISS. FARM 15,000 10-0000-4450 FINES-TRAFFIC 40,000 10-0000-4500 FI	10-0000-4303	FOUNDATION GIFT/GRANT		65,000
10-0000-4310 FEDERAL CWSP 325,983 10-0000-4316 PROFESSORSHIPS 97,343 10-0000-4340 INDIRECT COST-FEDERAL PROG 160,000 10-0000-4342 INDIRECT COST-REOVERY-OTHER 60,000 10-0000-4342 INDIRECT COST RECOVERY-OTHER 60,000 10-0000-4344 PELL ADMINSTRATION 6,635 TOTAL GIFTS AND GRANTS 1,155,923 10-0000-4404 HORSE STALL RENTAL 25,000 10-0000-4405 RENT- EDUC PROP 1,000 10-0000-4405 SALES-AUTO STICKERS 67,000 10-0000-4440 SALES-DISCARDED PROPERTY 2,500 10-0000-4440 SALES-BOLECARDED PROPERTY 2,500 10-0000-4446 SALES-MONEC FERM HAY 21,600 10-0000-4448 REVENUE-COPY SERVICE(NON DEPT) 5,000 10-0000-4459 SALES-MONROE FARM CROPS 135,360 10-0000-4460 SALES-MERCARTITLE 75,000 10-0000-4460 SALES-MESC. FARM 15,000 10-0000-4501 FINES-LIBRARY 1,000 10-0000-4502 FINES	10-0000-4305	MAGALE-LIBRARY TRUST		36,000
10-0000-4316 SAU ENDOWMENT INCOME 3,000 10-0000-4340 INDIRECT COST-FEDERAL PROG 160,000 10-0000-4342 INDIRECT COST RECOVERY-OTHER 60,000 10-0000-4344 PELL ADMINSTRATION 6,635 TOTAL GIFTS AND GRANTS 1,155,923 10-0000-4404 HORSE STALL RENTAL 25,000 10-0000-4405 RENT- EDUC PROP 1,000 10-0000-4405 RENT- EDUC PROP 1,000 10-0000-4440 SALES-AUTO STICKERS 67,000 10-0000-4440 SALES-DISCARDED PROPERTY 2,500 10-0000-4440 SALES-BOLES-DECAMENT 7,500 10-0000-4446 SALES-DISCARDED PROPERTY 2,500 10-0000-4446 SALES-BOLES-DECEMENT 7,500 10-0000-4481 REVENUE-COPY SERVICE(NON DEPT) 5,000 10-0000-4459 SALES-MONROE FARM HAY 21,600 10-0000-4450 SALES-MONROE FARM CROPS 135,360 10-0000-4450 SALES-MISC. FARM 15,000 10-0000-4450 FINES-MISC. FARM 15,000 10-0000-4501 FINES-TRAFFIC 40,000 10-0000-4502 FIN	10-0000-4306	FOUNDATION SCHOLARSHIPS		401,962
10-0000-4316 PROFESSORSHIPS 97,343 10-0000-4340 INDIRECT COST-FEDERAL PROG 160,000 10-0000-4342 INDIRECT COST RECOVERY-OTHER 60,000 10-0000-4344 PELL ADMINSTRATION 6.635 TOTAL GIFTS AND GRANTS 1,155,923 10-0000-4404 HORSE STALL RENTAL 25,000 10-0000-4405 RENT- EDUC PROP 1,000 10-0000-4405 SALES-AUTO STICKERS 67,000 10-0000-4440 SALES-DISCARDED PROPERTY 2,500 10-0000-4440 SALES-ID REPLACEMENT 7,500 10-0000-4446 SALES-ID REPLACEMENT 7,500 10-0000-4448 REVENUE-COPY SERVICE(NON DEPT) 5,000 10-0000-4458 SALES-MONROE FARM HAY 21,600 10-0000-4459 SALES-MONROE FARM CROPS 135,360 10-0000-4460 SALES-BEEF CATTLE 5,000 10-0000-4460 SALES-BEEF CATTLE 5,000 10-0000-4493 INTEREST-OTHER 15,000 10-0000-4493 INTEREST-OTHER 15,000 10-0000-4500 FINES-TRAFFIC 40,000 10-0000-4501 FINES-LIBRARY 1,000 10-0000-4502 FINES-LOTHER 5,000 10-0000-4503 FINES-LOTHER 40,000 10-0000-4504 SALES-BEEF CHTILE 5,000 10-0000-4505 FINES-LIBRARY 1,000 10-0000-4507 FINES-LIBRARY 1,000 10-0000-4508 FINES-LOTHER 5,000 10-0000-4509 OTHER INCOME 50,000 10-0000-4599 OTHER INCOME 50,000 10-0000-4599 OTHER INCOME 50,000 10-1422-4530 NATURAL RESOURCE RESEARCH CTR 7,5,000	10-0000-4310	FEDERAL CWSP		325,983
10-000-4340 INDIRECT COST-FEDERAL PROG 160,000 10-0000-4342 INDIRECT COST RECOVERY-OTHER 60,000 10-0000-4344 PELL ADMINSTRATION 6,635 TOTAL GIFTS AND GRANTS 1,155,923 10-0000-4404 HORSE STALL RENTAL 25,000 10-0000-4405 RENT- EDUC PROP 1,000 10-0000-4405 RENT- EDUC PROP 1,000 10-0000-4440 SALES-AUTO STICKERS 67,000 10-0000-4440 SALES-DISCARDED PROPERTY 2,500 10-0000-4440 SALES-ID REPLACEMENT 7,500 10-0000-4446 SALES-ID REPLACEMENT 7,500 10-0000-4448 REVENUE-COPY SERVICE(NON DEPT) 5,000 10-0000-4458 SALES-MONROE FARM HAY 21,600 10-0000-4459 SALES-MONROE FARM CROPS 135,360 10-0000-4460 SALES-MISC FARM 15,000 10-0000-4480 FINES-EFI CATTLE 75,000 10-0000-4493 INTEREST-OTHER 15,000 10-0000-4501 FINES-LIBRARY 1,000 10-0000-4502 FINES-LIBRARY	10-0000-4315	SAU ENDOWMENT INCOME		3,000
10-0000-4342 INDIRECT COST RECOVERY-OTHER 10-0000-4344 PELL ADMINSTRATION 60,000 6,635 TOTAL GIFTS AND GRANTS 1,155,923 10-0000-4404 HORSE STALL RENTAL 25,000 10-0000-4405 RENT- EDIC PROP 10,000 10-0000-4435 SALES-AUTO STICKERS 67,000 10-0000-4443 SALES-AUTO STICKERS 67,000 10-0000-4440 SALES-DISCARDED PROPERTY 2,500 10-0000-4440 SALES-DISCARDED PROPERTY 3,500 10-0000-4448 REVENUE-COPY SERVICE(NON DEPT) 5,000 10-0000-4458 SALES-MONROE FARM HAY 21,600 10-0000-4458 SALES-MONROE FARM CROPS 135,360 10-0000-4466 SALES-MISC. FARM 135,360 10-0000-4466 SALES-MISC. FARM 15,000 10-0000-4466 SALES-MISC. FARM 15,000 10-0000-4460 SALES-MISC. FARM 15,000 10-0000-4493 INTEREST-OTHER 5,000 10-0000-4493 INTEREST-OTHER 5,000 10-0000-4500 FINES-TRAFFIC 5,000 10-0000-4500 FINES-TRAFFIC 5,000 10-0000-4501 FINES-LIBRARY 1,000 10-0000-45	10-0000-4316	PROFESSORSHIPS		97,343
10-0000-4342 INDIRECT COST RECOVERY-OTHER 10-0000-4344 PELL ADMINSTRATION 60,000 6,635 TOTAL GIFTS AND GRANTS 1,155,923 10-0000-4404 HORSE STALL RENTAL 25,000 10-0000-4405 RENT- EDIC PROP 10,000 10-0000-4435 SALES-AUTO STICKERS 67,000 10-0000-4443 SALES-AUTO STICKERS 67,000 10-0000-4440 SALES-DISCARDED PROPERTY 2,500 10-0000-4440 SALES-DISCARDED PROPERTY 3,500 10-0000-4448 REVENUE-COPY SERVICE(NON DEPT) 5,000 10-0000-4458 SALES-MONROE FARM HAY 21,600 10-0000-4458 SALES-MONROE FARM CROPS 135,360 10-0000-4466 SALES-MISC. FARM 135,360 10-0000-4466 SALES-MISC. FARM 15,000 10-0000-4466 SALES-MISC. FARM 15,000 10-0000-4460 SALES-MISC. FARM 15,000 10-0000-4493 INTEREST-OTHER 5,000 10-0000-4493 INTEREST-OTHER 5,000 10-0000-4500 FINES-TRAFFIC 5,000 10-0000-4500 FINES-TRAFFIC 5,000 10-0000-4501 FINES-LIBRARY 1,000 10-0000-45	10-0000-4340	INDIRECT COST-FEDERAL PROG		160,000
10-0000-4344 PELL ADMINSTRATION 6,635 TOTAL GIFTS AND GRANTS 1,155,923 10-0000-4404 HORSE STALL RENTAL 25,000 10-0000-4405 RENT- EDUC PROP 1,000 10-0000-4435 SALES-AUTO STICKERS 67,000 10-0000-4440 SALES-ID REPLACEMENT 2,500 10-0000-4446 SALES-ID REPLACEMENT 7,500 10-0000-4448 REVENUE-COPY SERVICE(NON DEPT) 5,000 10-0000-4448 REVENUE-COPY SERVICE(NON DEPT) 5,000 10-0000-4459 SALES-MONROE FARM HAY 21,600 10-0000-4460 SALES-MONROE FARM CROPS 135,360 10-0000-4460 SALES-MISC. FARM 15,000 10-0000-4460 SALES-MISC. FARM 15,000 10-0000-4480 FINES-RETIVE 500 10-0000-4493 INTEREST-OTHER 15,000 TOTAL SALES AND SERVICES 370,460 10-0000-4500 FINES-RETURNED CHECK 500 10-0000-4501 FINES-LUST LIBRARY 1,000 10-0000-4502 FINES-LOST LIBRARY BOOKS 1,000	10-0000-4342	INDIRECT COST RECOVERY-OTHER		60,000
10-0000-4404 HORSE STALL RENTAL 25,000 10-0000-4405 RENT- EDUC PROP 1,000 10-0000-4435 SALES-AUTO STICKERS 67,000 10-0000-4440 SALES-IDISCARDED PROPERTY 2,500 10-0000-4446 SALES-ID REPLACEMENT 7,500 10-0000-4448 REVENUE-COPY SERVICE(NON DEPT) 5,000 10-0000-4458 SALES-MONROE FARM HAY 21,600 10-0000-4459 SALES-MONROE FARM CROPS 135,360 10-0000-4460 SALES-BEEF CATTLE 75,000 10-0000-4460 SALES-MISC. FARM 15,000 10-0000-4480 FINGERPRINT FEE 500 10-0000-4493 INTEREST-OTHER 15,000 TOTAL SALES AND SERVICES 370,460 TOTAL SALES AND SERVICES 370,460 10-0000-4500 FINES-TRAFFIC 40,000 10-0000-4501 FINES-RETURNED CHECK 500 10-0000-4502 FINES-RETURNED CHECK 500 10-0000-4503 FINES-LOST LIBRARY BOOKS 1,000 10-0000-4507 TESTING FEE 4,000 10-0000-4599 OTHER INCOME 50,000 10	10-0000-4344	PELL ADMINSTRATION		
10-0000-4405 RENT- EDUC PROP 1,000 10-0000-4445 SALES-AUTO STICKERS 67,000 10-0000-4440 SALES-DISCARDED PROPERTY 2,500 10-0000-4448 REVENUE-COPY SERVICE(NON DEPT) 5,000 10-0000-4448 REVENUE-COPY SERVICE(NON DEPT) 5,000 10-0000-4458 SALES-MONROE FARM HAY 21,600 10-0000-4459 SALES-MONROE FARM CROPS 135,360 10-0000-4460 SALES-BEEF CATTLE 75,000 10-0000-4460 SALES-MISC, FARM 15,000 10-0000-4480 FINESPRINT FEE 500 10-0000-4493 INTEREST-OTHER 15,000 TOTAL SALES AND SERVICES 370,460 TOTAL SALES AND SERVICES 370,460 TOO000-4500 FINES-TRAFFIC 40,000 10-0000-4501 FINES-LIBRARY 1,000 10-0000-4502 FINES-LOST LIBRARY BOOKS 1,000 10-0000-4503 FINES-LOST LIBRARY BOOKS 1,000 10-0000-4591 SALES TAX REBATES 40,000 10-0000-4599 OTHER INCOME 50,000	TOTAL GIFTS AN	D GRANTS		1,155,923
10-0000-4405 RENT- EDUC PROP 1,000 10-0000-4435 SALES-AUTO STICKERS 67,000 10-0000-4440 SALES-DISCARDED PROPERTY 2,500 10-0000-4448 REVENUE-COPY SERVICE(NON DEPT) 5,000 10-0000-4448 REVENUE-COPY SERVICE(NON DEPT) 5,000 10-0000-4459 SALES-MONROE FARM HAY 21,600 10-0000-4459 SALES-MONROE FARM CROPS 135,360 10-0000-4460 SALES-BEEF CATTLE 75,000 10-0000-4466 SALES-MISC. FARM 15,000 10-0000-4480 FINGERPRINT FEE 500 10-0000-4493 INTEREST-OTHER 15,000 TOTAL SALES AND SERVICES 370,460 TOTAL SALES AND SERVICES 370,460 10-0000-4500 FINES-TRAFFIC 40,000 10-0000-4501 FINES-LIBRARY 1,000 10-0000-4502 FINES-RETURNED CHECK 500 10-0000-4503 FINES-LOST LIBRARY BOOKS 1,000 10-0000-4591 SALES TAX REBATES 40,000 10-0000-4599 OTHER INCOME 50,000 10-0422-4530 NATURAL RESOURCE RESEARCH CTR 7,500	10 0000 4404	HODGE STALL DENTAL		25 000
10-0000-4435 SALES-AUTO STICKERS 67,000 10-0000-4440 SALES-DISCARDED PROPERTY 2,500 10-0000-4446 SALES-ID REPLACEMENT 7,500 10-0000-4448 REVENUE-COPY SERVICE(NON DEPT) 5,000 10-0000-4458 SALES-MONROE FARM HAY 21,600 10-0000-4459 SALES-MONROE FARM CROPS 135,360 10-0000-4460 SALES-BEEF CATTLE 75,000 10-0000-4466 SALES-MISC, FARM 15,000 10-0000-4480 FINGERPRINT FEE 500 10-0000-4493 INTEREST-OTHER 15,000 TOTAL SALES AND SERVICES 370,460 TOTAL SALES AND SERVICES 370,460 10-0000-4500 FINES-TRAFFIC 40,000 10-0000-4501 FINES-RETURNED CHECK 500 10-0000-4502 FINES-RETURNED CHECK 500 10-0000-4503 FINES-LOST LIBRARY BOOKS 1,000 10-0000-4591 SALES TAX REBATES 40,000 10-0000-4599 OTHER INCOME 50,000 10-1422-4530 NATURAL RESOURCE RESEARCH CTR 7,500				
10-0000-4440 SALES-DISCARDED PROPERTY 2,500 10-0000-4446 SALES-ID REPLACEMENT 7,500 10-0000-4448 REVENUE-COPY SERVICE(NON DEPT) 5,000 10-0000-4458 SALES-MONROE FARM HAY 21,600 10-0000-4459 SALES-MONROE FARM CROPS 135,360 10-0000-4460 SALES-BEEF CATTLE 75,000 10-0000-4460 SALES-MISC. FARM 15,000 10-0000-4480 FINGERPRINT FEE 500 10-0000-4493 INTEREST-OTHER 15,000 TOTAL SALES AND SERVICES 370,460 TOTAL SALES AND SERVICES 370,460 10-0000-4501 FINES-TRAFFIC 40,000 10-0000-4502 FINES-RETURNED CHECK 500 10-0000-4503 FINES-LOST LIBRARY BOOKS 1,000 10-0000-4501 FINES-LOST LIBRARY BOOKS 1,000 10-0000-4503 FINES-LOST LIBRARY BOOKS 1,000 10-0000-4501 SALES TAX REBATES 40,000 10-0000-4501 SALES TAX REBATES 40,000 10-0000-4509 OTHER INCOME 50,000 10-1422-4530 NATURAL RESOURCE RESEARCH CTR 7,500				
10-0000-4446 SALES-ID REPLACEMENT 7,500 10-0000-4448 REVENUE-COPY SERVICE (NON DEPT) 5,000 10-0000-4458 SALES-MONROE FARM HAY 21,600 10-0000-4459 SALES-MONROE FARM CROPS 135,360 10-0000-4460 SALES-BEEF CATTLE 75,000 10-0000-4466 SALES-MISC. FARM 15,000 10-0000-4480 FINGERPRINT FEE 500 10-0000-4493 INTEREST-OTHER 15,000 TOTAL SALES AND SERVICES 370,460 TOTAL SALES AND SERVICES In Constant of the second of the se				
10-0000-4448 REVENUE-COPY SERVICE(NON DEPT) 5,000 10-0000-4458 SALES-MONROE FARM HAY 21,600 10-0000-4459 SALES-MONROE FARM CROPS 135,360 10-0000-4460 SALES-BEEF CATTLE 75,000 10-0000-4466 SALES-MISC. FARM 15,000 10-0000-4480 FINGERPRINT FEE 500 10-0000-4493 INTEREST-OTHER 15,000 TOTAL SALES AND SERVICES 370,460 10-0000-4500 FINES-TRAFFIC 40,000 10-0000-4501 FINES-LIBRARY 1,000 10-0000-4502 FINES-RETURNED CHECK 500 10-0000-4503 FINES-LOST LIBRARY BOOKS 1,000 10-0000-4575 TESTING FEE 4,000 10-0000-4591 SALES TAX REBATES 40,000 10-0000-4599 OTHER INCOME 50,000 10-1422-4530 NATURAL RESOURCE RESEARCH CTR 7,500				
10-0000-4458 SALES-MONROE FARM CROPS 135,360 10-0000-4459 SALES-MONROE FARM CROPS 135,360 10-0000-4460 SALES-BEEF CATTLE 75,000 10-0000-4466 SALES-MISC. FARM 15,000 10-0000-4480 FINGERPRINT FEE 500 10-0000-4493 INTEREST-OTHER 15,000 TOTAL SALES AND SERVICES 370,460 10-0000-4500 FINES-TRAFFIC 40,000 10-0000-4501 FINES-LIBRARY 1,000 10-0000-4502 FINES-RETURNED CHECK 500 10-0000-4503 FINES-LOST LIBRARY BOOKS 1,000 10-0000-4575 TESTING FEE 4,000 10-0000-4591 SALES TAX REBATES 40,000 10-0000-4599 OTHER INCOME 50,000 10-1422-4530 NATURAL RESOURCE RESEARCH CTR 7,500				
10-0000-4459 SALES-MONROE FARM CROPS 135,360 10-0000-4460 SALES-BEEF CATTLE 75,000 10-0000-4466 SALES-MISC. FARM 15,000 10-0000-4480 FINGERPRINT FEE 500 10-0000-4493 INTEREST-OTHER 15,000 TOTAL SALES AND SERVICES 370,460 10-0000-4500 FINES-TRAFFIC 40,000 10-0000-4501 FINES-LIBRARY 1,000 10-0000-4502 FINES-RETURNED CHECK 500 10-0000-4503 FINES-LOST LIBRARY BOOKS 1,000 10-0000-4503 FINES-LOST LIBRARY BOOKS 1,000 10-0000-4591 SALES TAX REBATES 40,000 10-0000-4599 OTHER INCOME 50,000 10-1422-4530 NATURAL RESOURCE RESEARCH CTR 7,500 TOTAL OTHER INCOME 144,000		· · · · · · · · · · · · · · · · · · ·		
10-0000-4460 SALES-BEEF CATTLE 75,000 10-0000-4466 SALES-MISC. FARM 15,000 10-0000-4480 FINGERPRINT FEE 500 10-0000-4493 INTEREST-OTHER 15,000 TOTAL SALES AND SERVICES 370,460 10-0000-4500 FINES-TRAFFIC 40,000 10-0000-4501 FINES-LIBRARY 1,000 10-0000-4502 FINES-RETURNED CHECK 500 10-0000-4503 FINES-LOST LIBRARY BOOKS 1,000 10-0000-4575 TESTING FEE 4,000 10-0000-4591 SALES TAX REBATES 40,000 10-0000-4599 OTHER INCOME 50,000 10-1422-4530 NATURAL RESOURCE RESEARCH CTR 7,500 TOTAL OTHER INCOME 144,000				
10-0000-4466 SALES-MISC. FARM 15,000 10-0000-4480 FINGERPRINT FEE 500 10-0000-4493 INTEREST-OTHER 15,000 TOTAL SALES AND SERVICES 370,460 10-0000-4500 FINES-TRAFFIC 40,000 10-0000-4501 FINES-LIBRARY 1,000 10-0000-4502 FINES-RETURNED CHECK 500 10-0000-4503 FINES-LOST LIBRARY BOOKS 1,000 10-0000-4575 TESTING FEE 4,000 10-0000-4591 SALES TAX REBATES 40,000 10-0000-4599 OTHER INCOME 50,000 10-1422-4530 NATURAL RESOURCE RESEARCH CTR 7,500 TOTAL OTHER INCOME 144,000				
10-0000-4480 INTEREST-OTHER 500 10-0000-4493 INTEREST-OTHER 15,000 TOTAL SALES AND SERVICES 370,460 10-0000-4500 FINES-TRAFFIC 40,000 10-0000-4501 FINES-LIBRARY 1,000 10-0000-4502 FINES-RETURNED CHECK 500 10-0000-4503 FINES-LOST LIBRARY BOOKS 1,000 10-0000-4575 TESTING FEE 4,000 10-0000-4591 SALES TAX REBATES 40,000 10-0000-4599 OTHER INCOME 50,000 10-1422-4530 NATURAL RESOURCE RESEARCH CTR 7,500 TOTAL OTHER INCOME 144,000				
10-0000-4493 INTEREST-OTHER 15,000 TOTAL SALES AND SERVICES 370,460 10-0000-4500 FINES-TRAFFIC 40,000 10-0000-4501 FINES-LIBRARY 1,000 10-0000-4502 FINES-RETURNED CHECK 500 10-0000-4503 FINES-LOST LIBRARY BOOKS 1,000 10-0000-4575 TESTING FEE 4,000 10-0000-4591 SALES TAX REBATES 40,000 10-0000-4599 OTHER INCOME 50,000 10-1422-4530 NATURAL RESOURCE RESEARCH CTR 7,500 TOTAL OTHER INCOME 144,000				
TOTAL SALES AND SERVICES 370,460 10-0000-4500 FINES-TRAFFIC 40,000 10-0000-4501 FINES-LIBRARY 1,000 10-0000-4502 FINES-RETURNED CHECK 500 10-0000-4503 FINES-LOST LIBRARY BOOKS 1,000 10-0000-4575 TESTING FEE 4,000 10-0000-4591 SALES TAX REBATES 40,000 10-0000-4599 OTHER INCOME 50,000 10-1422-4530 NATURAL RESOURCE RESEARCH CTR 7,500 TOTAL OTHER INCOME 144,000		_		
10-0000-4500 FINES-TRAFFIC 40,000 10-0000-4501 FINES-LIBRARY 1,000 10-0000-4502 FINES-RETURNED CHECK 500 10-0000-4503 FINES-LOST LIBRARY BOOKS 1,000 10-0000-4575 TESTING FEE 4,000 10-0000-4591 SALES TAX REBATES 40,000 10-0000-4599 OTHER INCOME 50,000 10-1422-4530 NATURAL RESOURCE RESEARCH CTR 7,500	10-0000-4493	INTEREST-OTHER		15,000
10-0000-4501 FINES-LIBRARY 1,000 10-0000-4502 FINES-RETURNED CHECK 500 10-0000-4503 FINES-LOST LIBRARY BOOKS 1,000 10-0000-4575 TESTING FEE 4,000 10-0000-4591 SALES TAX REBATES 40,000 10-0000-4599 OTHER INCOME 50,000 10-1422-4530 NATURAL RESOURCE RESEARCH CTR 7,500 TOTAL OTHER INCOME	TOTAL SALES AN	ID SERVICES		370,460
10-0000-4501 FINES-LIBRARY 1,000 10-0000-4502 FINES-RETURNED CHECK 500 10-0000-4503 FINES-LOST LIBRARY BOOKS 1,000 10-0000-4575 TESTING FEE 4,000 10-0000-4591 SALES TAX REBATES 40,000 10-0000-4599 OTHER INCOME 50,000 10-1422-4530 NATURAL RESOURCE RESEARCH CTR 7,500 TOTAL OTHER INCOME	10-0000-4500	FINES-TRAFFIC		40.000
10-0000-4502 FINES-RETURNED CHECK 500 10-0000-4503 FINES-LOST LIBRARY BOOKS 1,000 10-0000-4575 TESTING FEE 4,000 10-0000-4591 SALES TAX REBATES 40,000 10-0000-4599 OTHER INCOME 50,000 10-1422-4530 NATURAL RESOURCE RESEARCH CTR 7,500 TOTAL OTHER INCOME 144,000				
10-0000-4503 FINES-LOST LIBRARY BOOKS 1,000 10-0000-4575 TESTING FEE 4,000 10-0000-4591 SALES TAX REBATES 40,000 10-0000-4599 OTHER INCOME 50,000 10-1422-4530 NATURAL RESOURCE RESEARCH CTR 7,500 TOTAL OTHER INCOME 144,000				
10-0000-4575 TESTING FEE 4,000 10-0000-4591 SALES TAX REBATES 40,000 10-0000-4599 OTHER INCOME 50,000 10-1422-4530 NATURAL RESOURCE RESEARCH CTR 7,500 TOTAL OTHER INCOME 144,000				
10-0000-4591 SALES TAX REBATES 40,000 10-0000-4599 OTHER INCOME 50,000 10-1422-4530 NATURAL RESOURCE RESEARCH CTR 7,500 TOTAL OTHER INCOME 144,000				
10-0000-4599 OTHER INCOME 50,000 10-1422-4530 NATURAL RESOURCE RESEARCH CTR 7,500 TOTAL OTHER INCOME 144,000				
10-1422-4530NATURAL RESOURCE RESEARCH CTR7,500TOTAL OTHER INCOME144,000				
TOTAL EDUCATIONAL & GENERAL REVENUE \$ 54,352,173	TOTAL OTHER IN	COME		144,000
	TOTAL EDUCATION	ONAL & GENERAL REVENUE	_\$	54,352,173

Account #	Department	Account Title	Amount
20-0000-4310	AUXILIARY	FEDERAL CWSP	\$ 147,973
20-1010-4090	ATHLETIC ADMINISTRATION	ATHLETIC FEE	2,140,325
20-1012-4477	FOOTBALL	GATE RECEIPTS	20,000
20-1013-4477	MEN'S BASKETBALL	GATE RECEIPTS	4,000
20-1014-4477	BASEBALL	GATE RECEIPTS	4,000
20-1025-4425	CONCESSIONS	SALES-CONCESSION	18,000
20-2000-4173 20-2000-4427 20-2000-4510 20-2000-4579 20-2000-4581	STUDENT HOUSING	UV SERVICE FEE CAMPS AND CONFERENCES DEPOSIT FORFEITS HOUSING TERMINATION FEE HOUSING DAMAGE	100,000 25,000 12,000 6,000 2,500
20-2001-4173 20-2001-4411	UNIVERSITY COURT	UV SERVICE FEE RENT-STUDENT APARTMENT	1,250 118,384 119,634
20-2009-4410	UNIVERSITY HALL	RENT-RESIDENT HALL	378,952
20-2010-4410	HONORS HALL-NORTH	RENT-RESIDENT HALL	258,888

BY DEPARTMENT, FUNCTION AND FUND FOR THE YEAR ENDED JUNE 30, 2018 Department Account Title

Account #	Department	Account Title	Amount
20-2011-4410	GREENE HALL	RENT-RESIDENT HALL	491,508
20-2012-4410	TALBOT HALL	RENT-RESIDENT HALL	464,202
20-2013-4410	TALLEY HALL	RENT-RESIDENT HALL	515,780
20-2014-4410	HONORS HALL-SOUTH	RENT-RESIDENT HALL	254,856
20-2015-4410	BUSSEY HALL	RENT-RESIDENT HALL	552,188
20-2016-4410	HARROD HALL	RENT-RESIDENT HALL	494,542
20-2019-4410 20-2019-4413	FINCHER HALL	RENT-RESIDENT HALL RENT-RESIDENCE HALL (SUMMER)	315,168 14,550
		-	329,718
20-2022-4410	EFFICIENCY QUAD	RENT-RESIDENT HALL	11,600
20-2027-4410	EICHENBERGER HALL	RENT-RESIDENT HALL	174,150
20-2028-4410	WEST HALL	RENT-RESIDENT HALL	313,470
20-2030-4173 20-2030-4411 20-2030-4434	UNIVERSITY VILLAGE	UV SERVICE FEE RENT-STUDENT APARTMENT C-STORE UNIVERSITY VILLAGE	28,000 1,503,408 4,000 1,535,408
20-3011-4412	FACULTY HOUSING	RENT-FACULTY HOUSING	15,000
20-4011-4426 20-4011-4428 20-4011-4437	CAFETERIA	SALES-STUDENT MEALS CAFETERIA COMMISSIONS CONTRACT MAINTENANCE REIMBUR	3,881,769 100,000 45,000 4,026,769
20-4014-4431	VENDING-SNACK	SALES-VENDING SNACKS	3,000

SOUTHERN ARKANSAS UNIVERSITY

REVENUE REPORT

Account #	Department	Account Title	Amount
20-4016-4430	VENDING-COKE/PEPSI	SALES-VENDING DRINKS	52,000
20-5021-4405	REYNOLDS CENTER	RENT- EDUC PROP	10,000
20-5030-4408 20-5030-4425	STORY ARENA	RENT - STORY ARENA SALES-CONCESSION	3,500 8,000
			11,500
20-6011-4420	BOOKSTORE	COMMISSION SALES	200,000
20-7011-4402 20-7011-4478 20-7011-4599	POST OFFICE	RENT - POST OFFICE POSTAGE SALES OTHER INCOME	5,800 125,000 2,000
			132,800
20-8011-4147 20-8011-4471	HEALTH SERVICES	OTHER FEE-STUDENT HEALTH FEE REVENUE-HEALTH SERVICES	356,700 2,000
			358,700
20-9011-4092	BRAY	STUDENT PUBLICATION FEE	61,300
20-9013-4091	STUDENT ACTIVITIES	STUDENT ACTIVITY FEE	475,600
20-9014-4091	ACTIVITY ENRICHMENT FEE	STUDENT ACTIVITY FEE	118,900
20-9200-4427	CAMPS AND CONFERENCES	CAMPS AND CONFERENCES	1,200
TOTAL AUXILIA	ARY REVENUES		\$ 13,841,463
58-2023-4410	COLUMBIA RESIDENCE HALL	RENT-RESIDENT HALL	\$ 452,790
58-2023-4413	MAGNOLIA RESIDENCE HALL	RENT-RESIDENT HALL	445,050
TOTAL FOR P	RIVATIZED HOUSING		\$ 897,840
TOTAL E&G AI	\$ 69,091,476		

Account #	Department	Account Title	Amount
10-0000-5010 10-1113-5010 10-1114-5010 10-1211-5010 10-1221-5010 10-1311-5010 10-1314-5010 10-1321-5010 10-1331-5010 10-1332-5010	CURRENT E & G ACCOUNTING/ECON/FINANCE MANAGEMENT/MARKETING/MIS TEACHER EDUCATION COUNSELING & PROF STUDIES HKR ART PERFORMING ARTS & MASS COMM LANGUAGES HISTORY BEHAVIORAL/SOCIAL SCIENCES	TEACHING SALARIES	\$ 143,000 632,723 919,108 418,081 503,396 616,109 336,069 652,266 753,917 410,938 608,053
10-1411-5010 10-1412-5010 10-1413-5010 10-1420-5010 10-1421-5010 10-1432-5010 10-1433-5010 10-5116-5010	AGRICULTURE BIOLOGY NURSING ENGINEERING & PHYSICS BIOCHEMISTRY & CHEMISTRY MATH & COMPUTER SCIENCE FRESH. RETENTION COURSES RESIDENTIAL LEARNING COMMUN.		370,482 531,595 924,158 432,456 277,211 1,227,203 21,085 5,100
TOTAL FOR TE	ACHING SALARIES		\$ 9,782,950
10-1110-5011 10-1210-5011 10-1310-5011 10-1410-5011	RANKIN COLLEGE OF BUSINESS COLLEGE OF EDUCATION COLLEGE OF LIBERAL & PERF ARTS COLLEGE OF SCI & ENGINEERING	SUMMER TEACHING-1ST SUMMER	\$ 43,804 44,846 76,836 52,802 218,288
10-1110-5012 10-1210-5012 10-1310-5012 10-1410-5012	RANKIN COLLEGE OF BUSINESS COLLEGE OF EDUCATION COLLEGE OF LIBERAL & PERF ARTS COLLEGE OF SCI & ENGINEERING	SUMMER TEACHING-2ND SUMMER	43,804 44,846 76,836 52,802 218,288
TOTAL FOR SU	JMMER TEACHING SALARIES		\$ 436,576
10-1110-5013 10-1210-5013 10-1310-5013 10-1410-5013	RANKIN COLLEGE OF BUSINESS COLLEGE OF EDUCATION COLLEGE OF LIBERAL & PERF ARTS COLLEGE OF SCI & ENGINEERING	OVERLOAD PAY-FALL	\$ 8,500 15,000 12,650 11,500 47,650

Account #	Department	Account Title	A	Amount
10-1110-5014 10-1210-5014 10-1310-5014 10-1410-5014	RANKIN COLLEGE OF BUSINESS COLLEGE OF EDUCATION COLLEGE OF LIBERAL & PERF ARTS COLLEGE OF SCI & ENGINEERING	OVERLOAD PAY-SPRING		8,500 15,000 15,050 11,500
				50,050
TOTAL FOR O	VERLOAD PAY		\$	97,700
10-0000-5015 10-1110-5015 10-1210-5015 10-1211-5015 10-1212-5015 10-1214-5015 10-1221-5015 10-1310-5015 10-1314-5015 10-1324-5015 10-1324-5015 10-1324-5015 10-1332-5015 10-1410-5015 10-1413-5015 10-1413-5015 10-1450-5015 10-1450-5015 10-450-5015 10-450-5015 10-450-5015 10-450-5015 10-450-5015 10-450-5015 10-5100-5015 10-5300-5015 10-5300-5015 10-5300-5015 10-5500-5015 10-5505-5015 10-500-5015 10-500-5015 10-500-5015 10-500-5015 10-500-5015 10-500-5015 10-500-5015 10-500-5015 10-500-5015 10-500-5015 10-500-5015 10-500-5015 10-500-5015 10-500-5015 10-500-5015	CURRENT E & G RANKIN COLLEGE OF BUSINESS COLLEGE OF EDUCATION TEACHER EDUCATION ADMISS, FIELD EXP, & LICENSURE COUNSELING & PROF STUDIES HKR COLLEGE OF LIBERAL & PERF ARTS PERFORMING ARTS & MASS COMM LANGUAGES TRANSITIONAL STUDIES BEHAVIORAL/SOCIAL SCIENCES COLLEGE OF SCI & ENGINEERING AGRICULTURE NURSING MATH & COMPUTER SCIENCE HONORS COLLEGE SCHOOL OF GRADUATE STUDIES GOLDEN TRIANGLE LIBRARY FARM/DAIRY SAU AQUATIC CENTER INSTITUTIONAL EFFECTIVENESS INFORMATION TECH SERVICES TECHNOLOGY COMPUTER LAB ADVISING CENTER OFFICE OF STUDENT LIFE STUDENT ACTIVITIES EMPLOYMENT RESOURCE CENTER TESTING/DISABILITY SERVICES FINANCIAL AID ENROLLMENT SERVICES OFFICE OF INTERNATIONAL STU REGISTRAR AGENCY TRANSFERS PRESIDENT VP ACADEMIC AFFAIRS	CLASSIFIED SALARIES	\$	57,000 30,232 28,209 13,412 21,827 13,412 20,835 26,573 39,000 11,486 9,427 19,829 49,483 20,600 21,827 19,421 28,444 18,855 32,000 96,332 11,786 22,919 18,855 126,617 44,824 25,732 18,855 24,954 25,732 18,855 24,954 25,000 50,000 245,667 134,902 25,268 112,804 21,827 44,187 43,418
10-6135-5015 10-6140-5015 10-6200-5015 10-6300-5015 10-6305-5015 10-6312-5015	VP FINANCE VP STUDENT AFFAIRS OFFICE OF ACCOUNTING HUMAN RESOURCES PURCHASING/PAYROLL TELEPHONE - ENROLLMENT			29,253 113,666 291,250 28,165 134,764 19,829

10-6320-5015 MOTOR POOL 308,597 10-6331-5015 POLICE - PUBLIC SAFETY FEE 34,000 10-6400-5015 ADMINISTRATIVE TECHNOLOGY 44,433 10-6410-5015 ALUMNI 18,855 10-6421-5015 BAU FOUNDATION 34,816 10-6421-5015 DEVELOPMENT 22,000 10-6439-5015 COMMUNICATIONS (WEB) 24,200 10-6439-5015 COMMUNICATIONS CENTER 51,125 10-7100-5015 CARPENTRY SHOP 15,871 10-7215-5015 CARPENTRY SHOP 15,871 10-7225-5015 PAINT SHOP 79,300 10-7230-5015 PLUMBING SHOP 68,927 10-7230-5015 PLUMBING SHOP 69,519 10-7300-5015 PLUMBING SHOP 99,954 20-2005-5015 PLUMBING SHOP 99,954 20-2000-5015 STUDENT HOUSING 27,923 20-5015 ATHLETIC ADMINISTRATION 99,54 20-2000-5015 STUDENT HOUSING 27,923 20-501-5015 REYNOLUBS CENTER 25,732 20-7011
10-6330-5015
10-6331-5015 POLICE - PUBLIC SAFETY FEE 34,000 10-6400-5015 ADMINISTRATIVE TECHNOLOGY 44,433 10-6410-5015 ALUMNI 18,855 10-6420-5015 SAU FOUNDATION 34,816 10-6421-5015 DEVELOPMENT 22,000 10-6439-5015 COMMUNICATIONS (WEB) 24,200 10-6439-5015 COMMUNICATIONS (WEB) 24,200 10-6430-5015 COMMUNICATIONS CENTER 51,125 10-7100-5015 PLANT ADMINISTRATION 112,815 10-7210-5015 CARPENTRY SHOP 150,871 10-7215-5015 ELECTRICAL SHOP 68,927 10-7225-5015 PLIME SHOP 99,519 10-7300-5015 PLIMBING SHOP 99,519 10-7300-5015 CUSTODIAL 60,369 10-7500-5015 GROUNDS MAINT. 240,224
10-6400-5015 ADMINISTRATIVE TECHNOLOGY 44,433 10-6410-5015 ALUMNI 18,855 10-6420-5015 SAU FOUNDATION 34,816 10-6421-5015 DEVELOPMENT 22,000 10-6439-5015 COMMUNICATIONS (WEB) 24,200 10-6439-5015 COMMUNICATIONS (WEB) 24,200 10-6439-5015 COMMUNICATIONS CENTER 51,125 10-7100-5015 PLANT ADMINISTRATION 112,815 10-7210-5015 CARPENTRY SHOP 150,871 10-7215-5015 ELECTRICAL SHOP 68,927 10-7225-5015 PAINT SHOP 79,300 10-7230-5015 PLUMBING SHOP 79,300 10-7300-5015 CUSTODIAL 60,369 10-7500-5015 GROUNDS MAINT. 240,224 TOTAL FOR EDUCATIONAL & GENERAL CLASSIFIED SALARIES 3,550,629 20-1010-5015 ATHLETIC ADMINISTRATION 99,954 20-2000-5015 STUDENT HOUSING 27,923 20-5021-5015 REYNOLDS CENTER 25,732 20-7011-5015 POST OFFICE 41,237 20-8011-5015 HEALTH SERVICES 21,827 20-7011-5015 POST OFFICE 41,237 20-8011-5015 HEALTH SERVICES 21,827 20-7011-5015 CURRENT E & G CAREER SERVICE BONUS 60,000 20-7011-5020 CURRENT E & G ADMINISTRATIVE SALARIES 101,000 10-1113-5020 ACCOUNTING/ECON/FINANCE 4,500 4,50
10-6410-5015 ALUMNI 18,855 10-6420-5015 DCVELOPMENT 22,000 10-6439-5015 COMMUNICATIONS (WEB) 24,200 10-6439-5015 COMMUNICATIONS (WEB) 24,200 10-6439-5015 COMMUNICATIONS (CENTER 51,125 10-710-5015 CANT ADMINISTRATION 112,815 10-7210-5015 CARPENTRY SHOP 150,871 10-7215-5015 ELECTRICAL SHOP 68,927 10-7225-5015 PAINT SHOP 79,300 10-7300-5015 PLUMBING SHOP 69,519 10-7300-5015 CUSTODIAL 60,369 10-7500-5015 GROUNDS MAINT. 240,224 TOTAL FOR EDUCATIONAL & GENERAL CLASSIFIED SALARIES 3,550,629 20-1010-5015 ATHLETIC ADMINISTRATION 99,54 20-5021-5015 REYNOLDS CENTER 25,732 20-6011-5015 PCS OFFICE 41,237 20-8011-5015 PAGENTER SERVICES 216,673 TOTAL FOR AUXILIARY CLASSIFIED SALARIES \$ 3,767,302 10-0000-5020 CURRENT E & G ADMINISTRATIVE SALARI
10-6420-5015 SAU FOUNDATION 34,816 10-6421-5015 DEVELOPMENT 22,000 10-6439-5015 COMMUNICATIONS (WEB) 24,200 10-6439-5015 COMMUNICATIONS CENTER 51,125 10-7100-5015 CARPENTRY SHOP 112,815 10-7210-5015 CARPENTRY SHOP 18,927 10-7215-5015 ELECTRICAL SHOP 68,927 10-7225-5015 PAINT SHOP 79,300 10-7230-5015 PAINT SHOP 79,300 10-7300-5015 CUSTODIAL 60,369 10-7500-5015 GROUNDS MAINT. 240,224 TOTAL FOR EDUCATIONAL & GENERAL CLASSIFIED SALARIES 3,550,629 20-1010-5015 ATHLETIC ADMINISTRATION 99,954 20-2000-5015 STUDENT HOUSING 27,923 20-5021-5015 REYNOLDS CENTER 25,732 20-7011-5015 POST OFFICE 41,237 20-8011-5015 PAINT SERVICES 216,673 216,673 216,673 216,673 216,673 216,673 216,000 216
10-6421-5015 DEVELOPMENT 22,000 10-6439-5015 COMMUNICATIONS (WEB) 24,200 10-6440-5015 COMMUNICATIONS CENTER 51,125 10-7100-5015 PLANT ADMINISTRATION 112,815 10-7210-5015 CARPENTRY SHOP 150,871 10-7215-5015 PLECTRICAL SHOP 68,927 10-7225-5015 PAINT SHOP 79,300 10-7230-5015 PLUMBING SHOP 69,519 10-7300-5015 CUSTODIAL 60,369 10-7500-5015 GROUNDS MAINT. 240,224 TOTAL FOR EDUCATIONAL & GENERAL CLASSIFIED SALARIES 3,550,629 20-1010-5015 ATHLETIC ADMINISTRATION 99,54 20-2001-5015 STUDENT HOUSING 27,923 20-5021-5015 REYNOLDS CENTER 25,732 20-7011-5015 PEYNOLDS CENTER 21,827 TOTAL FOR AUXILIARY CLASSIFIED SALARIES \$ 3,767,302 10-0000-5019 CURRENT E & G ADMINISTRATIVE SALARIES \$ 0,000 10-0000-5020 CURRENT E & G ADMINISTRATIVE SALARIES \$ 10,000 10-111
10-6440-5015 COMMUNICATIONS CENTER 51,125 10-7100-5015 PLANT ADMINISTRATION 112,815 10-7215-5015 CARPENTRY SHOP 150,871 10-7225-5015 ELECTRICAL SHOP 68,927 10-7225-5015 PAINT SHOP 79,300 10-7230-5015 PLUMBING SHOP 69,519 10-7300-5015 CUSTODIAL 60,369 10-7500-5015 GROUNDS MAINT. 240,224 TOTAL FOR EDUCATIONAL & GENERAL CLASSIFIED SALARIES 3,550,629 20-1010-5015 ATHLETIC ADMINISTRATION 99,954 20-2000-5015 STUDENT HOUSING 25,732 20-5021-5015 REYNOLDS CENTER 25,732 20-7011-5015 POST OFFICE 41,237 20-8011-5015 HEALTH SERVICES 21,827 TOTAL FOR AUXILIARY CLASSIFIED SALARIES \$ 3,767,302 10-0000-5019 CURRENT E & G CAREER SERVICE BONUS \$ 60,000 10-0000-5020 CURRENT E & G ADMINISTRATIVE SALARIES \$ 101,000 10-1113-5020 AADKIN COLLEGE OF BUSINESS 105,000
10-6440-5015 COMMUNICATIONS CENTER 51,125 10-7100-5015 PLANT ADMINISTRATION 112,815 10-7215-5015 CARPENTRY SHOP 150,871 10-7225-5015 ELECTRICAL SHOP 68,927 10-7225-5015 PAINT SHOP 79,300 10-7230-5015 PLUMBING SHOP 69,519 10-7300-5015 CUSTODIAL 60,369 10-7500-5015 GROUNDS MAINT. 240,224 TOTAL FOR EDUCATIONAL & GENERAL CLASSIFIED SALARIES 3,550,629 20-1010-5015 ATHLETIC ADMINISTRATION 99,954 20-2000-5015 STUDENT HOUSING 25,732 20-5021-5015 REYNOLDS CENTER 25,732 20-7011-5015 POST OFFICE 41,237 20-8011-5015 HEALTH SERVICES 21,827 TOTAL FOR AUXILIARY CLASSIFIED SALARIES \$ 3,767,302 10-0000-5019 CURRENT E & G CAREER SERVICE BONUS \$ 60,000 10-0000-5020 CURRENT E & G ADMINISTRATIVE SALARIES \$ 101,000 10-1113-5020 AADKIN COLLEGE OF BUSINESS 105,000
10-7210-5015
10-7215-5015 ELECTRICAL SHOP 68,927 10-7225-5015 PAINT SHOP 79,300 10-730-5015 PLUMBING SHOP 69,519 10-7300-5015 CUSTODIAL 60,369 10-7500-5015 GROUNDS MAINT. 240,224 TOTAL FOR EDUCATIONAL & GENERAL CLASSIFIED SALARIES 3,550,629 20-1010-5015 ATHLETIC ADMINISTRATION 99,954 20-2000-5015 STUDENT HOUSING 27,923 20-5021-5015 REYNOLDS CENTER 25,732 20-7011-5015 POST OFFICE 41,237 20-8011-5015 HEALTH SERVICES 216,673 TOTAL FOR AUXILIARY CLASSIFIED SALARIES \$ 3,767,302 10-0000-5019 CURRENT E & G CAREER SERVICE BONUS \$ 60,000 10-0000-5020 CURRENT E & G ADMINISTRATIVE SALARIES \$ 101,000 10-1110-5020 RANKIN COLLEGE OF BUSINESS 150,000 10-1113-5020 ACCOUNTING/ECON/FINANCE 4,500
10-7225-5015 PAINT SHOP 79,300 10-7230-5015 PLUMBING SHOP 69,519 10-7300-5015 CUSTODIAL 60,369 10-7500-5015 GROUNDS MAINT. 240,224 TOTAL FOR EDUCATIONAL & GENERAL CLASSIFIED SALARIES 3,550,629 20-1010-5015 ATHLETIC ADMINISTRATION 99,954 20-2000-5015 STUDENT HOUSING 27,923 20-5021-5015 REYNOLDS CENTER 25,732 20-7011-5015 POST OFFICE 41,237 20-8011-5015 HEALTH SERVICES 21,827 TOTAL FOR AUXILIARY CLASSIFIED SALARIES 216,673 TOTAL FOR CLASSIFIED SALARIES \$ 3,767,302 10-0000-5019 CURRENT E & G CAREER SERVICE BONUS \$ 60,000 10-01110-5020 RANKIN COLLEGE OF BUSINESS 150,000 10-1113-5020 ACCOUNTING/ECON/FINANCE 4,500
10-7230-5015 PLUMBING SHOP 60,519 10-7300-5015 CUSTODIAL 60,369 10-7500-5015 GROUNDS MAINT. 240,224 TOTAL FOR EDUCATIONAL & GENERAL CLASSIFIED SALARIES 3,550,629 20-1010-5015 ATHLETIC ADMINISTRATION 99,954 20-2000-5015 STUDENT HOUSING 27,923 20-5021-5015 REYNOLDS CENTER 25,732 20-7011-5015 POST OFFICE 41,237 20-8011-5015 HEALTH SERVICES 21,827 TOTAL FOR AUXILIARY CLASSIFIED SALARIES 216,673 TOTAL FOR CLASSIFIED SALARIES \$3,767,302 10-0000-5019 CURRENT E & G ADMINISTRATIVE SALARIES \$101,000 10-1110-5020 RANKIN COLLEGE OF BUSINESS 150,000 10-1113-5020 ACCOUNTING/ECON/FINANCE 4,500
10-7300-5015 CUSTODIAL 60,369 10-7500-5015 GROUNDS MAINT. 240,224 TOTAL FOR EDUCATIONAL & GENERAL CLASSIFIED SALARIES 3,550,629 20-1010-5015 ATHLETIC ADMINISTRATION 99,954 20-2000-5015 STUDENT HOUSING 27,923 20-5021-5015 REYNOLDS CENTER 25,732 20-7011-5015 POST OFFICE 41,237 20-8011-5015 HEALTH SERVICES 21,827 TOTAL FOR AUXILIARY CLASSIFIED SALARIES 216,673 TOTAL FOR CLASSIFIED SALARIES \$ 3,767,302 10-0000-5019 CURRENT E & G CAREER SERVICE BONUS \$ 60,000 10-0000-5020 CURRENT E & G ADMINISTRATIVE SALARIES \$ 101,000 10-1110-5020 RANKIN COLLEGE OF BUSINESS 150,000 10-1113-5020 ACCOUNTING/ECON/FINANCE 4,500
10-7500-5015 GROUNDS MAINT. 240,224 TOTAL FOR EDUCATIONAL & GENERAL CLASSIFIED SALARIES 3,550,629 20-1010-5015 ATHLETIC ADMINISTRATION 99,954 20-2000-5015 STUDENT HOUSING 27,923 20-5021-5015 REYNOLDS CENTER 25,732 20-7011-5015 POST OFFICE 41,237 20-8011-5015 HEALTH SERVICES 21,827 TOTAL FOR AUXILIARY CLASSIFIED SALARIES 216,673 TOTAL FOR CLASSIFIED SALARIES \$ 3,767,302 10-0000-5019 CURRENT E & G CAREER SERVICE BONUS \$ 60,000 10-0000-5020 CURRENT E & G ADMINISTRATIVE SALARIES \$ 101,000 10-1110-5020 RANKIN COLLEGE OF BUSINESS 150,000 10-1113-5020 ACCOUNTING/ECON/FINANCE 4,500
TOTAL FOR EDUCATIONAL & GENERAL CLASSIFIED SALARIES 3,550,629 20-1010-5015 ATHLETIC ADMINISTRATION 99,954 20-2000-5015 STUDENT HOUSING 27,923 20-5021-5015 REYNOLDS CENTER 25,732 20-7011-5015 POST OFFICE 41,237 20-8011-5015 HEALTH SERVICES 21,827 TOTAL FOR AUXILIARY CLASSIFIED SALARIES 216,673 TOTAL FOR CLASSIFIED SALARIES \$ 3,767,302 10-0000-5019 CURRENT E & G CAREER SERVICE BONUS \$ 60,000 10-0000-5020 CURRENT E & G ADMINISTRATIVE SALARIES \$ 101,000 10-1110-5020 RANKIN COLLEGE OF BUSINESS 150,000 10-1113-5020 ACCOUNTING/ECON/FINANCE 4,500
20-1010-5015 ATHLETIC ADMINISTRATION 20-2000-5015 STUDENT HOUSING 27,923 20-5021-5015 REYNOLDS CENTER 25,732 20-7011-5015 POST OFFICE 41,237 20-8011-5015 HEALTH SERVICES 21,827 TOTAL FOR AUXILIARY CLASSIFIED SALARIES 216,673 TOTAL FOR CLASSIFIED SALARIES \$ 3,767,302 10-0000-5019 CURRENT E & G CAREER SERVICE BONUS \$ 60,000 10-1110-5020 RANKIN COLLEGE OF BUSINESS 10-0000 10-1113-5020 ACCOUNTING/ECON/FINANCE \$ 4,500
20-2000-5015 STUDENT HOUSING 27,923 20-5021-5015 REYNOLDS CENTER 25,732 20-7011-5015 POST OFFICE 41,237 20-8011-5015 HEALTH SERVICES 21,827 TOTAL FOR AUXILIARY CLASSIFIED SALARIES 216,673 TOTAL FOR CLASSIFIED SALARIES \$ 3,767,302 10-0000-5019 CURRENT E & G CAREER SERVICE BONUS \$ 60,000 10-0000-5020 CURRENT E & G ADMINISTRATIVE SALARIES \$ 101,000 10-1110-5020 RANKIN COLLEGE OF BUSINESS 150,000 10-1113-5020 ACCOUNTING/ECON/FINANCE 4,500
20-2000-5015 STUDENT HOUSING 27,923 20-5021-5015 REYNOLDS CENTER 25,732 20-7011-5015 POST OFFICE 41,237 20-8011-5015 HEALTH SERVICES 21,827 TOTAL FOR AUXILIARY CLASSIFIED SALARIES 216,673 TOTAL FOR CLASSIFIED SALARIES \$ 3,767,302 10-0000-5019 CURRENT E & G CAREER SERVICE BONUS \$ 60,000 10-0000-5020 CURRENT E & G ADMINISTRATIVE SALARIES \$ 101,000 10-1110-5020 RANKIN COLLEGE OF BUSINESS 150,000 10-1113-5020 ACCOUNTING/ECON/FINANCE 4,500
20-5021-5015 REYNOLDS CENTER 25,732 20-7011-5015 POST OFFICE 41,237 20-8011-5015 HEALTH SERVICES 21,827 TOTAL FOR AUXILIARY CLASSIFIED SALARIES 216,673 TOTAL FOR CLASSIFIED SALARIES \$ 3,767,302 10-0000-5019 CURRENT E & G CAREER SERVICE BONUS \$ 60,000 10-0000-5020 CURRENT E & G ADMINISTRATIVE SALARIES \$ 101,000 10-1110-5020 RANKIN COLLEGE OF BUSINESS 150,000 10-1113-5020 ACCOUNTING/ECON/FINANCE 4,500
20-7011-5015 POST OFFICE 41,237 20-8011-5015 HEALTH SERVICES 21,827 TOTAL FOR AUXILIARY CLASSIFIED SALARIES 216,673 TOTAL FOR CLASSIFIED SALARIES \$ 3,767,302 10-0000-5019 CURRENT E & G CAREER SERVICE BONUS \$ 60,000 10-0000-5020 CURRENT E & G ADMINISTRATIVE SALARIES \$ 101,000 10-1110-5020 RANKIN COLLEGE OF BUSINESS 150,000 10-1113-5020 ACCOUNTING/ECON/FINANCE 4,500
20-8011-5015 HEALTH SERVICES 21,827 TOTAL FOR AUXILIARY CLASSIFIED SALARIES 216,673 TOTAL FOR CLASSIFIED SALARIES \$ 3,767,302 10-0000-5019 CURRENT E & G CAREER SERVICE BONUS \$ 60,000 10-0000-5020 CURRENT E & G ADMINISTRATIVE SALARIES \$ 101,000 10-1110-5020 RANKIN COLLEGE OF BUSINESS 150,000 10-1113-5020 ACCOUNTING/ECON/FINANCE 4,500
TOTAL FOR CLASSIFIED SALARIES \$ 3,767,302 10-0000-5019 CURRENT E & G CAREER SERVICE BONUS \$ 60,000 10-0000-5020 CURRENT E & G ADMINISTRATIVE SALARIES \$ 101,000 10-1110-5020 RANKIN COLLEGE OF BUSINESS 150,000 10-1113-5020 ACCOUNTING/ECON/FINANCE 4,500
TOTAL FOR CLASSIFIED SALARIES \$ 3,767,302 10-0000-5019 CURRENT E & G CAREER SERVICE BONUS \$ 60,000 10-0000-5020 CURRENT E & G ADMINISTRATIVE SALARIES \$ 101,000 10-1110-5020 RANKIN COLLEGE OF BUSINESS 150,000 10-1113-5020 ACCOUNTING/ECON/FINANCE 4,500
10-0000-5019 CURRENT E & G CAREER SERVICE BONUS \$ 60,000 10-0000-5020 CURRENT E & G ADMINISTRATIVE SALARIES \$ 101,000 10-1110-5020 RANKIN COLLEGE OF BUSINESS 150,000 10-1113-5020 ACCOUNTING/ECON/FINANCE 4,500
10-0000-5020 CURRENT E & G ADMINISTRATIVE SALARIES \$ 101,000 10-1110-5020 RANKIN COLLEGE OF BUSINESS 150,000 10-1113-5020 ACCOUNTING/ECON/FINANCE 4,500
10-1110-5020 RANKIN COLLEGE OF BUSINESS 150,000 10-1113-5020 ACCOUNTING/ECON/FINANCE 4,500
10-1110-5020 RANKIN COLLEGE OF BUSINESS 150,000 10-1113-5020 ACCOUNTING/ECON/FINANCE 4,500
10-1110-5020 RANKIN COLLEGE OF BUSINESS 150,000 10-1113-5020 ACCOUNTING/ECON/FINANCE 4,500
10-1113-5020 ACCOUNTING/ECON/FINANCE 4,500
10-1210-5020 COLLEGE OF EDUCATION 111,339
10-1211-5020 TEACHER EDUCATION 4,500
10-1214-5020 COUNSELING & PROF STUDIES 15,000
10-1221-5020 HKR 12,000
10-1225-5020 COLLEGE OF EDU-ASSESS-NCATE 2,500
10-1310-5020 COLLEGE OF LIBERAL & PERF ARTS 89,374
10-1311-5020 ART 2,500
10-1314-5020 PERFORMING ARTS & MASS COMM 10,000
10-1321-5020 LANGUAGES 4,500
10-1323-5020 WRITING CENTER 26,122
10-1324-5020 TRANSITIONAL STUDIES 8,000
10-1325-5020 ESL-ENGLISH AS A 2ND LANGUAGE 35,494
10-1331-5020 HISTORY 2,500
10-1332-5020 BEHAVIORAL/SOCIAL SCIENCES 4,500
10-1410-5020 COLLEGE OF SCI & ENGINEERING 98,733
10-1411-5020 AGRICULTURE 3,000

Account #	Department	Account Title	Amount
10-1412-5020	BIOLOGY		2,250
10-1413-5020	NURSING		83,175
10-1420-5020	ENGINEERING & PHYSICS		7,000
10-1421-5020	BIOCHEMISTRY & CHEMISTRY		7,500
10-1422-5020	NATURAL RESOURCE RESEARCH CTR		44,718
10-1432-5020	MATH & COMPUTER SCIENCE		9,000
10-1450-5020	HONORS COLLEGE		54,921
10-1461-5020	CONTINUING EDUCATION		14,176
10-1463-5020	CENTER FOR ECONOMIC EDUCATION		18,611
10-1510-5020	SCHOOL OF GRADUATE STUDIES		210,393
10-1520-5020	UNIVERSITY STUDIES		12,750
10-2358-5020	C/S-SMALL BUSINESS DEV-FY17		22,155
10-2359-5020	C/S-SMALL BUSINESS DEV-FY18		22,155
10-3050-5020	ECONOMIC DEVELOPMENT		10,200
10-3461-5020	COMMUNITY EDUCATION		14,176
10-4000-5020	ACADEMIC SUPPORT		42,213
10-4010-5020	LIBRARY		255,854
10-4300-5020	FARM/DAIRY		139,883
10-4301-5020	MONROE FARM		40,000
10-4517-5020	ACADEMIC ACCREDITATION		5,000
10-4518-5020	INSTITUTIONAL EFFECTIVENESS		74,460
10-4519-5020	AQIP		27,500
10-4521-5020	TITLE IX		8,780
10-4523-5020	INFORMATION TECH SERVICES		198,935
10-4530-5020	TECHNOLOGY COMPUTER LAB		104,443
10-4570-5020	ADVISING CENTER		157,000
10-4572-5020	ACADEMIC ADVISORS		142,800
10-4575-5020	DISTANCE LEARNING		37,741
10-5100-5020	OFFICE OF STUDENT LIFE		76,830
10-5110-5020	STUDENT ACTIVITIES		83,980
10-5116-5020	RESIDENTIAL LEARNING COMMUN.		1,200
10-5125-5020	MULTICULTURAL SERVICES		58,611
10-5220-5020	CHEERLEADERS		6,000
10-5225-5020	MULERIDER ACTIVITY CENTER		66,702
10-5310-5020	TESTING/DISABILITY SERVICES		68,340
10-5311-5020	COUNSELING SERVICES		64,000
10-5318-5020	EARLY INTERVENTION SERVICES		38,000
10-5400-5020	FINANCIAL AID		106,461
10-5450-5020	STUDENT AID COMPLIANCE		4,000
10-5500-5020	ENROLLMENT SERVICES		293,307
10-5504-5020	UNIVERSITY OUTREACH-TEXARKANA		37,399
10-5505-5020	OFFICE OF INTERNATIONAL STU		202,000
10-5550-5020	STUDENT SUCCESS		37,752
10-5600-5020	REGISTRAR		122,542
10-6110-5020	PRESIDENT		310,000
10-6120-5020	VP ACADEMIC AFFAIRS		178,500
10-6130-5020	VP ADMIN/LEGAL COUNSEL		134,276
10-6135-5020	VP FINANCE		132,813
10-6140-5020	VP STUDENT AFFAIRS		134,705
10-6160-5020	INSTITUTIONAL RESEARCH		65,000
10-6200-5020	OFFICE OF ACCOUNTING		134,000
10-6300-5020	HUMAN RESOURCES		54,743
10-6305-5020	PURCHASING/PAYROLL		52,000
10-6330-5020	UNIVERSITY POLICE		78,107
	• · · · · · · · · · · · · · · · · · · ·		,

Account #	Department	Account Title		Amount
10-6400-5020	ADMINISTRATIVE TECHNOLOGY			42,213
10-6410-5020	ALUMNI			121,264
10-6420-5020	SAU FOUNDATION			74,674
10-6421-5020	DEVELOPMENT			333,363
10-6439-5020	COMMUNICATIONS (WEB)			66,000
10-6440-5020	COMMUNICATIONS CENTER			197,775
10-7100-5020	PLANT ADMINISTRATION			253,241
10-7200-5020	BUILDING MAINT.			44,028
TOTAL FOR E	DUCATIONAL & GENERAL ADMINISTRATIVI	E SALARIES		6,136,177
20-1010-5020	ATHLETIC ADMINISTRATION			231,641
20-1011-5020	SPORTS INFORMATION			47,480
20-1012-5020	FOOTBALL			167,220
20-1013-5020	MEN'S BASKETBALL			53,504
20-1014-5020	BASEBALL			69,360
20-1016-5020	WOMEN'S BASKETBALL			51,890
20-1017-5020	VOLLEYBALL			20,400
20-1018-5020	TENNIS			20,000
20-1019-5020	MEN'S GOLF			9,062
20-1020-5020	ATHLETIC TRAINER			55,451
20-1022-5020	RODEO			16,220
20-1023-5020 20-1027-5020	MEN'S CROSS COUNTRY/TRACK SOFTBALL			33,352
20-1027-5020	WOMEN'S CROSS COUNTRY/TRACK			71,420 33,352
20-1029-5020	WOMEN'S GOLF			9,062
20-2000-5020	STUDENT HOUSING			328,241
20-5021-5020	REYNOLDS CENTER			47,479
20-5030-5020	STORY ARENA			40,000
20-8011-5020	HEALTH SERVICES			234,920
20-9011-5020	BRAY			2,000
20-9012-5020	MULERIDER			8,000
20-9082-5020	BAND CAMP			7,079
TOTAL FOR AL	JXILIARY ADMINISTRATIVE SALARIES			1,557,133
TOTAL FOR AL	DMINISTRATIVE SALARIES		\$	7,693,310
10-0000-5040	CURRENT E & G	SALARY CONTINGENCY	\$	101,000
10 1110 5045	DANKIN COLLECE OF BUSINESS	AD HINCTS EAL!	φ	10 465
10-1110-5045 10-1210-5045	RANKIN COLLEGE OF BUSINESS COLLEGE OF EDUCATION	ADJUNCTS-FALL	\$	13,465 91,945
10-1210-5045	COLLEGE OF EDUCATION COLLEGE OF LIBERAL & PERF ARTS			91,9 4 5 87,300
10-1410-5045	COLLEGE OF CIDERAL & FERF ARTS COLLEGE OF SCI & ENGINEERING			160,685
10-1433-5045	FRESH. RETENTION COURSES			45,845
				399,240
				330,210

SOUTHERN ARKANSAS UNIVERSITY E & G AND AUXILIARY EXPENSE REPORT REGULAR SALARIES FOR THE YEAR ENDED JUNE 30, 2018

Account #	Department	Account Title		Amount
10-1110-5046 10-1210-5046 10-1310-5046 10-1410-5046 10-1420-5046 10-1433-5046	RANKIN COLLEGE OF BUSINESS COLLEGE OF EDUCATION COLLEGE OF LIBERAL & PERF ARTS COLLEGE OF SCI & ENGINEERING ENGINEERING & PHYSICS FRESH. RETENTION COURSES	ADJUNCTS-SPRING	_	17,700 100,700 104,270 267,045 5,400 21,995
10-1210-5047 10-1310-5047 10-1410-5047 10-1433-5047	COLLEGE OF EDUCATION COLLEGE OF LIBERAL & PERF ARTS COLLEGE OF SCI & ENGINEERING FRESH. RETENTION COURSES	ADJUNCTS-1ST SUMMER		19,845 6,270 105,190 440 131,745
10-1110-5048 10-1210-5048 10-1310-5048 10-1410-5048	RANKIN COLLEGE OF BUSINESS COLLEGE OF EDUCATION COLLEGE OF LIBERAL & PERF ARTS COLLEGE OF SCI & ENGINEERING	ADJUNCTS-2ND SUMMER		7,400 35,130 12,370 52,385
TOTAL FOR AL	DJUNCTS		\$	1,155,380
TOTAL FOR RE	EGULAR SALARIES		\$	23,094,218

SOUTHERN ARKANSAS UNIVERSITY E & G AND AUXILIARY EXPENSE REPORT GRADUATE ASSISTANTS AND EXTRA HELP FOR THE YEAR ENDED JUNE 30, 2018

Account #	Department	Account Title	Amount
10-1510-5025	SCHOOL OF GRADUATE STUDIES	GRADUATE ASSISTANTS	\$ 587,920
20-1010-5025 20-2000-5025 20-5115-5025	ATHLETIC ADMINISTRATION STUDENT HOUSING BRUCE CENTER ACTIVITY CENTER STUDENT ACT	GRADUATE ASSISTANTS	152,205 39,920 13,280
20-9013-5025 TOTAL FOR A	UXILIARY - GRADUATE ASSISTANTS		21,280
TOTAL FOR G	RADUATE ASSISTANTS		\$ 814,605
10-1310-5030 10-1314-5030 10-1318-5030 10-1410-5030 10-1432-5030 10-1461-5030 10-3461-5030 10-4300-5030 10-4350-5030 10-4518-5030 10-4521-5030 10-4530-5030 10-5310-5030 10-5310-5030 10-5500-5030 10-5500-5030 10-5600-5030 10-6110-5030 10-6120-5030 10-6300-5030 10-6300-5030	COLLEGE OF LIBERAL & PERF ARTS PERFORMING ARTS & MASS COMM BAND COLLEGE OF SCI & ENGINEERING MATH & COMPUTER SCIENCE CONTINUING EDUCATION COMMUNITY EDUCATION FARM/DAIRY MONROE FARM SAU AQUATIC CENTER INSTITUTIONAL EFFECTIVENESS TITLE IX TECHNOLOGY COMPUTER LAB ACTIVITIES SET UP CHEERLEADERS TESTING/DISABILITY SERVICES EARLY INTERVENTION SERVICES ENROLLMENT SERVICES STUDENT SUCCESS FRESHMEN ORIENTATION (BAM) REGISTRAR PRESIDENT VP ACADEMIC AFFAIRS HUMAN RESOURCES TELEPHONE - ENROLLMENT	EXTRA HELP SALARIES	\$ 500 6,900 2,500 11,244 1,000 1,275 14,000 34,100 5,000 8,000 18,000 9,500 2,902 500 4,000 6,000 6,400 17,000 890 6,000 1,500 600 1,000 10,000 2,900
10-6330-5030 10-6442-5030 10-6450-5030 10-7100-5030 10-7200-5030 10-7300-5030 10-7500-5030	UNIVERSITY POLICE COPY CENTER COMMENCEMENT PLANT ADMINISTRATION BUILDING MAINT. CUSTODIAL GROUNDS MAINT.		 14,950 12,127 1,265 17,800 45,000 3,427 2,670
TOTAL FOR E	& G - EXTRA HELP SALARIES		 268,950

SOUTHERN ARKANSAS UNIVERSITY E & G AND AUXILIARY EXPENSE REPORT GRADUATE ASSISTANTS AND EXTRA HELP FOR THE YEAR ENDED JUNE 30, 2018

Account #	Department	Account Title	Amount
20-1014-5030	BASEBALL	EXTRA HELP SALARIES	10,000
20-2000-5030	STUDENT HOUSING		77,000
20-5021-5030	REYNOLDS CENTER		795
20-5030-5030	STORY ARENA		2,500
20-7011-5030	POST OFFICE		15,000
20-8011-5030	HEALTH SERVICES		 4,024
TOTAL FOR A	JXILIARY - EXTRA HELP SALARIES		 109,319
TOTAL FOR EX	XTRA HELP SALARIES		\$ 378,269
TOTAL FOR G	RADUATE ASSISTANTS AND EXTRA HELF	SALARIES	\$ 1,192,874

SOUTHERN ARKANSAS UNIVERSITY E & G AND AUXILIARY EXPENSE REPORT STUDENT LABOR

Account #	Department	Account Title	,	Amount
10-1110-5130	RANKIN COLLEGE OF BUSINESS	FED CWSP	\$	4,641
10-1113-5130	ACCOUNTING/ECON/FINANCE		·	4,663
10-1114-5130	MANAGEMENT/MARKETING/MIS			4,583
10-1210-5130	COLLEGE OF EDUCATION			4,142
10-1211-5130	TEACHER EDUCATION			4,212
10-1214-5130	COUNSELING & PROF STUDIES			1,834
10-1221-5130	HKR			3,000
10-1223-5130	ATHLETIC TRAINING			2,378
10-1310-5130	COLLEGE OF LIBERAL & PERF ARTS			4,068
10-1311-5130	ART			3,369
10-1314-5130	PERFORMING ARTS & MASS COMM			12,242
10-1318-5130	BAND			6,000
10-1321-5130	LANGUAGES			13,535
10-1323-5130	WRITING CENTER			4,871
10-1325-5130	ESL-ENGLISH AS A 2ND LANGUAGE			533
10-1331-5130	HISTORY			13,796
10-1332-5130	BEHAVIORAL/SOCIAL SCIENCES			7,060
10-1410-5130	COLLEGE OF SCI & ENGINEERING			2,130
10-1411-5130	AGRICULTURE			4,259
10-1412-5130	BIOLOGY			12,604
10-1413-5130	NURSING			9,167
10-1414-5130	VO AGRI			573
10-1420-5130	ENGINEERING & PHYSICS			2,332
10-1421-5130	BIOCHEMISTRY & CHEMISTRY			2,292
10-1422-5130	NATURAL RESOURCE RESEARCH CTR			5,000
10-1432-5130	MATH & COMPUTER SCIENCE			3,438
10-1433-5130	FRESH. RETENTION COURSES			2,292
10-3010-5130	GOLDEN TRIANGLE			573
10-3150-5130	MAGNOLIA CHRB-HUD			573
10-3461-5130	COMMUNITY EDUCATION			6,646
10-4010-5130	LIBRARY			47,806
10-4110-5130	MULTIMEDIA TECHNOLOGY			1,012
10-4300-5130	FARM/DAIRY			42,581
10-4301-5130	MONROE FARM			5,323
10-4350-5130	SAU AQUATIC CENTER			22,916
10-4432-5130	MATH LAB			1,376
10-4530-5130	TECHNOLOGY COMPUTER LAB			4,077
10-4570-5130	ADVISING CENTER			8,225
10-5100-5130	OFFICE OF STUDENT LIFE			6,755
10-5110-5130	STUDENT ACTIVITIES			8,753
10-5120-5130	PROJECT PAL			12,261
10-5125-5130	MULTICULTURAL SERVICES			8,891
10-5130-5130	ACTIVITIES SET UP			1,616
10-5200-5130	INTRAMURALS			14,781
10-5225-5130	MULERIDER ACTIVITY CENTER			90,484
10-5300-5130	EMPLOYMENT RESOURCE CENTER			4,034
10-5310-5130	TESTING/DISABILITY SERVICES			7,224
10-5312-5130	ADA			1,910
10-5315-5130	ADAPT			1,112
10-5400-5130	FINANCIAL AID			27,499
10-5500-5130	ENROLLMENT SERVICES			5,730
10-5550-5130	STUDENT SUCCESS			3,300
10-5560-5130	FRESHMEN ORIENTATION (BAM)			2,130
10-5600-5130	REGISTRAR			15,952

SOUTHERN ARKANSAS UNIVERSITY E & G AND AUXILIARY EXPENSE REPORT STUDENT LABOR FOR THE YEAR ENDED JUNE 30, 2018

Account #	Department	Account Title	Amount
10-6110-5130	PRESIDENT		7,678
10-6120-5130	VP ACADEMIC AFFAIRS		5,271
10-6180-5130	OVERSTREET		9,811
10-6200-5130	OFFICE OF ACCOUNTING		2,521
10-6300-5130	HUMAN RESOURCES		6,512
10-6305-5130	PURCHASING/PAYROLL		6,388
10-6312-5130	TELEPHONE - ENROLLMENT		1,146
10-6320-5130	MOTOR POOL		1,004
10-6330-5130	UNIVERSITY POLICE		13,750
10-6410-5130	ALUMNI		5,157
10-6420-5130	SAU FOUNDATION		2,406
10-6421-5130	DEVELOPMENT		2,130
10-6430-5130	MEDIA RELATIONS		573
10-6439-5130	COMMUNICATIONS (WEB)		2,980
10-6442-5130	COPY CENTER		7,208
10-6445-5130	WORD PROCESSING		1,146
10-6446-5130	SATELLITE COPIERS		1,834
10-7100-5130	PLANT ADMINISTRATION		6,381
10-7210-5130	CARPENTRY SHOP		2,487
10-7215-5130	ELECTRICAL SHOP		1,800
10-7220-5130	HVAC SHOP		1,376
10-7225-5130	PAINT SHOP		2,803
10-7230-5130	PLUMBING SHOP		1,800
10-7300-5130	CUSTODIAL		3,936
10-7500-5130	GROUNDS MAINT.		8,839
10-7501-5130	LITTER CONTROL		12,105
10-7502-5130	SPECIAL GROUNDS MAINT		11,458
TOTAL FOR ED	DUCATIONAL & GENERAL		623,054
00 1010 5100	ATHERTIC ADMINISTRATION	FED OWOD	00.740
20-1010-5130	ATHLETIC ADMINISTRATION	FED CWSP	68,749
20-2000-5130	STUDENT HOUSING		18,195
20-2009-5130	UNIVERSITY HALL		34,376
20-2010-5130	HONORS HALL-NORTH		15,658
20-2011-5130	GREENE HALL TALBOT HALL		24,845
20-2012-5130	_		28,405
20-2013-5130 20-2014-5130	TALLEY HALL HONORS HALL-SOUTH		24,346 25,539
20-2014-5130	BUSSEY HALL		28,076
	HARROD HALL		
20-2016-5130 20-2019-5130	FINCHER HALL		29,015 20,967
20-2019-5130	EICHENBERGER HALL		24,692
20-2027-5130	WEST HALL		24,692
20-2030-5130	UNIVERSITY VILLAGE		9,740
20-5021-5130	REYNOLDS CENTER		35,153
20-5030-5130	STORY ARENA		2,130
20-5114-5130	INTERNATIONAL STUDENTS CENTER		2,846
20-5115-5130	BRUCE CENTER ACTIVITY CENTER		9,740
_0 0 1 10 0 100	2 JE JEHREN MOHALL		5,140

SOUTHERN ARKANSAS UNIVERSITY E & G AND AUXILIARY EXPENSE REPORT STUDENT LABOR

Account #	Department	Account Title		Amount
20-7011-5130 20-8011-5130 20-9011-5130	POST OFFICE HEALTH SERVICES BRAY			15,968 2,920 8,594
20-9012-5130	MULERIDER		 	1,146
TOTAL FOR AU	IXILIARY			455,792
58-2023-5130 58-2025-5130	COLUMBIA RESIDENCE HALL MAGNOLIA RESIDENCE HALL	FEDERAL CWSP		24,692 24,692
30-2023-3130	WAGNOLIA REGIDENCE HALL			24,032
				49,384
TOTAL FOR FE	DERAL CWSP		\$	1,128,230
10-0000-5140	CURRENT E & G	SAU CWSP	\$	1,065
10-1110-5140	RANKIN COLLEGE OF BUSINESS		*	1,032
10-1113-5140	ACCOUNTING/ECON/FINANCE			2,875
10-1114-5140	MANAGEMENT/MARKETING/MIS			2,292
10-1210-5140	COLLEGE OF EDUCATION			4,286
10-1214-5140	COUNSELING & PROF STUDIES			1,146
10-1221-5140	HKR			2,900
10-1310-5140	COLLEGE OF LIBERAL & PERF ARTS			344
10-1311-5140	ART			1,444
10-1314-5140	PERFORMING ARTS & MASS COMM			18,097
10-1318-5140	BAND LANGUAGES			6,000
10-1321-5140 10-1323-5140	WRITING CENTER			4,513 9,649
10-1325-5140	ESL-ENGLISH AS A 2ND LANGUAGE			9,649 533
10-1323-5140	HISTORY			3,450
10-1332-5140	BEHAVIORAL/SOCIAL SCIENCES			6,174
10-1410-5140	COLLEGE OF SCI & ENGINEERING			5,323
10-1411-5140	AGRICULTURE			4,186
10-1412-5140	BIOLOGY			7,878
10-1413-5140	NURSING			3,128
10-1414-5140	VO AGRI			573
10-1420-5140	ENGINEERING & PHYSICS			5,000
10-1421-5140	BIOCHEMISTRY & CHEMISTRY			4,583
10-1422-5140	NATURAL RESOURCE RESEARCH CTR			11,229
10-1432-5140	MATH & COMPUTER SCIENCE			24,026
10-1433-5140	FRESH. RETENTION COURSES			13,547
10-1450-5140	HONORS COLLEGE			1,065
10-2310-5140 10-3461-5140	C/S UPWARD BOUND			3,218
10-4010-5140	COMMUNITY EDUCATION LIBRARY			6,646 34,618
10-4110-5140	MULTIMEDIA TECHNOLOGY			1,112
10-4300-5140	FARM/DAIRY			42,581
10-4301-5140	MONROE FARM			5,323
10-4350-5140	SAU AQUATIC CENTER			8,021
10-4432-5140	MATH LAB			1,376
10-4521-5140	TITLE IX			1,300
10-4530-5140	TECHNOLOGY COMPUTER LAB			14,848
10-4570-5140	ADVISING CENTER			10,007

SOUTHERN ARKANSAS UNIVERSITY E & G AND AUXILIARY EXPENSE REPORT STUDENT LABOR

Account #	Department	Account Title	Amount
10-5100-5140	OFFICE OF STUDENT LIFE		4,898
10-5110-5140	STUDENT ACTIVITIES		3,526
10-5120-5140	PROJECT PAL		9,882
10-5125-5140	MULTICULTURAL SERVICES		2,779
10-5130-5140	ACTIVITIES SET UP		1,616
10-5200-5140	INTRAMURALS		4,011
10-5225-5140	MULERIDER ACTIVITY CENTER		83,033
10-5300-5140	EMPLOYMENT RESOURCE CENTER		1,441
10-5310-5140	TESTING/DISABILITY SERVICES		1,146
10-5312-5140	ADA		1,355
10-5318-5140	EARLY INTERVENTION SERVICES		4,098
10-5400-5140	FINANCIAL AID		7,400
10-5500-5140	ENROLLMENT SERVICES		13,489
10-5505-5140	OFFICE OF INTERNATIONAL STU		7,927
10-5550-5140	STUDENT SUCCESS		3,794
10-5560-5140	FRESHMEN ORIENTATION (BAM)		2,130
10-5600-5140	REGISTRAR		5,170
10-6110-5140	PRESIDENT		6,669
10-6120-5140	VP ACADEMIC AFFAIRS		3,438
10-6180-5140	OVERSTREET		9,811
10-6200-5140	OFFICE OF ACCOUNTING		2,292
10-6300-5140	HUMAN RESOURCES		6,512
10-6305-5140	PURCHASING/PAYROLL		2,130
10-6312-5140	TELEPHONE - ENROLLMENT		3,438
10-6320-5140	MOTOR POOL		1,330
10-6330-5140	UNIVERSITY POLICE		2,865
10-6410-5140	ALUMNI		2,779
10-6420-5140	SAU FOUNDATION		1,720
10-6421-5140	DEVELOPMENT		2,130
10-6430-5140	MEDIA RELATIONS		573
10-6439-5140	COMMUNICATIONS (WEB)		2,865
10-6442-5140 10-6445-5140	COPY CENTER WORD PROCESSING		6,704
10-7100-5140	PLANT ADMINISTRATION		1,146
10-7100-5140	CARPENTRY SHOP		5,288 2,232
10-7215-5140	ELECTRICAL SHOP		1,791
10-7213-5140	HVAC SHOP		
10-7225-5140	PAINT SHOP		1,482 3,584
10-7223-5140	PLUMBING SHOP		664
10-7300-5140	CUSTODIAL		2,821
10-7500-5140	GROUNDS MAINT.		8,304
10-7501-5140	LITTER CONTROL		8,615
10-7502-5140	SPECIAL GROUNDS MAINT		18,010
TOTAL FOR E	DUCATIONAL & GENERAL		542,276
20 1010 5140	ATUI ETIC ADMINISTRATION	CALLOWED	400 400
20-1010-5140 20-2000-5140	ATHLETIC ADMINISTRATION STUDENT HOUSING	SAU CWSP	103,122
			11,962 16,035
20-2009-5140	UNIVERSITY HALL		16,035
20-2010-5140	HONORS HALL-NORTH GREENE HALL		13,810
20-2011-5140 20-2012-5140	TALBOT HALL		15,373
20-2012-5140	TALLEY HALL		20,067 17,147
20-2013-3140	IALLE I HALL		17,147

SOUTHERN ARKANSAS UNIVERSITY E & G AND AUXILIARY EXPENSE REPORT STUDENT LABOR FOR THE YEAR ENDED JUNE 30, 2018

Account #	Department	Account Title	Amount
20-2014-5140	HONORS HALL-SOUTH		34,613
20-2015-5140	BUSSEY HALL		16,907
20-2016-5140	HARROD HALL		15,968
20-2019-5140	FINCHER HALL		26,304
20-2027-5140	EICHENBERGER HALL		21,291
20-2028-5140	WEST HALL		21,291
20-2030-5140	UNIVERSITY VILLAGE		9,740
20-5021-5140	REYNOLDS CENTER		24,995
20-5030-5140	STORY ARENA		5,323
20-5114-5140	INTERNATIONAL STUDENTS CENTER		3,876
20-5115-5140	BRUCE CENTER ACTIVITY CENTER		8,537
20-7011-5140	POST OFFICE		9,581
20-8011-5140	HEALTH SERVICES		2,779
20-9011-5140	BRAY		11,458
20-9012-5140	MULERIDER		 1,146
TOTAL FOR AL	JXILIARY		 411,325
58-2023-5140	COLUMBIA RESIDENCE HALL	SAU CWSP	21,291
58-2025-5140	MAGNOLIA RESIDENCE HALL		 21,291
			 42,582
TOTAL FOR SA	AU CWSP		\$ 996,183
TOTAL FOR ST	UDENT LABOR		\$ 2,124,413

SOUTHERN ARKANSAS UNIVERSITY E & G AND AUXILIARY EXPENSE REPORT FRINGE BENEFITS FOR THE YEAR ENDED JUNE 30, 2018

Account #	Department	Account Title	Amount
10-0000-5900	CURRENT E & G	ALLOCATED FRINGES	\$ 85,050
10-1110-5900	RANKIN COLLEGE OF BUSINESS		227,991
10-1113-5900	ACCOUNTING/ECON/FINANCE		226,214
10-1114-5900	MANAGEMENT/MARKETING/MIS		329,478
10-1210-5900	COLLEGE OF EDUCATION		79,380
10-1211-5900	TEACHER EDUCATION		154,778
10-1212-5900	ADMISS, FIELD EXP, & LICENSURE		7,749
10-1214-5900	COUNSELING & PROF STUDIES		188,792
10-1221-5900	HKR		230,375
10-1225-5900	COLLEGE OF EDU-ASSESS-NCATE		888
10-1310-5900	COLLEGE OF LIBERAL & PERF ARTS		67,325
10-1311-5900	ART		120,192
10-1314-5900	PERFORMING ARTS & MASS COMM		249,484
10-1318-5900	BAND		194
10-1321-5900	LANGUAGES		273,316
10-1323-5900	WRITING CENTER		9,273
10-1324-5900	TRANSITIONAL STUDIES		6,187
10-1325-5900	ESL-ENGLISH AS A 2ND LANGUAGE		12,600
10-1331-5900	HISTORY		146,770
10-1332-5900	BEHAVIORAL/SOCIAL SCIENCES		224,496
10-1410-5900	COLLEGE OF SCI & ENGINEERING		107,014
10-1411-5900	AGRICULTURE		139,899
10-1412-5900	BIOLOGY		189,515
10-1413-5900	NURSING		365,352
10-1420-5900	ENGINEERING & PHYSICS		156,425
10-1421-5900	BIOCHEMISTRY & CHEMISTRY		101,072
10-1422-5900	NATURAL RESOURCE RESEARCH CTR		15,875
10-1432-5900	MATH & COMPUTER SCIENCE		445,824
10-1433-5900	FRESH. RETENTION COURSES		12,777
10-1450-5900	HONORS COLLEGE		29,595
10-1461-5900	CONTINUING EDUCATION		5,131
10-1463-5900	CENTER FOR ECONOMIC EDUCATION		6,607
10-1510-5900	SCHOOL OF GRADUATE STUDIES		81,383
10-1520-5900	UNIVERSITY STUDIES		4,526
10-2358-5900	C/S-SMALL BUSINESS DEV-FY17		19,109
10-2359-5900	C/S-SMALL BUSINESS DEV-FY18		19,110
10-2800-5900	FACULTY RESEARCH		28,920
10-3010-5900	GOLDEN TRIANGLE		11,360
10-3050-5900	ECONOMIC DEVELOPMENT		3,621
10-3461-5900	COMMUNITY EDUCATION		6,117
10-4000-5900	ACADEMIC SUPPORT		14,986
10-4010-5900	LIBRARY		125,026
10-4300-5900	FARM/DAIRY		56,485
10-4301-5900	MONROE FARM		14,588
10-4350-5900	SAU AQUATIC CENTER		8,756
10-4517-5900	ACADEMIC ACCREDITATION		1,775
10-4518-5900	INSTITUTIONAL EFFECTIVENESS		34,522
10-4519-5900	AQIP		9,763
10-4521-5900	TITLE IX		3,853
10-4523-5900	INFORMATION TECH SERVICES		115,571
10-4530-5900	TECHNOLOGY COMPUTER LAB		53,215
10-4570-5900	ADVISING CENTER		64,870
10-4572-5900	ACADEMIC ADVISORS		50,694
10-4575-5900	DISTANCE LEARNING		13,398

SOUTHERN ARKANSAS UNIVERSITY E & G AND AUXILIARY EXPENSE REPORT FRINGE BENEFITS FOR THE YEAR ENDED JUNE 30, 2018

Account #	Department	Account Title	Amount
10-5100-5900	OFFICE OF STUDENT LIFE		33,968
10-5110-5900	STUDENT ACTIVITIES		38,672
10-5116-5900	RESIDENTIAL LEARNING COMMUN.		2,237
10-5125-5900	MULTICULTURAL SERVICES		20,807
10-5130-5900	ACTIVITIES SET UP		39
10-5220-5900	CHEERLEADERS		2,440
10-5225-5900	MULERIDER ACTIVITY CENTER		23,679
10-5300-5900	EMPLOYMENT RESOURCE CENTER		8,875
10-5310-5900	TESTING/DISABILITY SERVICES		42,476
10-5311-5900	COUNSELING SERVICES		22,720
10-5318-5900	EARLY INTERVENTION SERVICES		13,986
10-5400-5900	FINANCIAL AID		125,005
10-5450-5900	STUDENT AID COMPLIANCE		1,420
10-5500-5900	ENROLLMENT SERVICES		153,332
10-5504-5900	UNIVERSITY OUTREACH-TEXARKANA		13,277
10-5505-5900	OFFICE OF INTERNATIONAL STU		80,680
10-5550-5900	STUDENT SUCCESS		13,471
10-5560-5900	FRESHMEN ORIENTATION (BAM)		465
10-5600-5900	REGISTRAR		83,664
10-6001-5900	AGENCY TRANSFERS		7,749
10-6110-5900	PRESIDENT		125,783
10-6120-5900	VP ACADEMIC AFFAIRS		78,858
10-6130-5900	VP ADMIN/LEGAL COUNSEL		47,668
10-6135-5900	VP FINANCE		57,533
10-6140-5900	VP STUDENT AFFAIRS		88,172
10-6160-5900	INSTITUTIONAL RESEARCH		23,075
10-6200-5900	OFFICE OF ACCOUNTING		150,964
10-6300-5900	HUMAN RESOURCES		30,207
10-6305-5900	PURCHASING/PAYROLL		66,301
10-6312-5900	TELEPHONE - ENROLLMENT		7,264
10-6320-5900	MOTOR POOL		13,430
10-6330-5900	UNIVERSITY POLICE		138,439
10-6331-5900	POLICE - PUBLIC SAFETY FEE		12,070
10-6400-5900	ADMINISTRATIVE TECHNOLOGY		30,759
10-6410-5900	ALUMNI		49,742
10-6420-5900	SAU FOUNDATION		38,869
10-6421-5900	DEVELOPMENT		126,154
10-6439-5900	COMMUNICATIONS (WEB)		32,021
10-6440-5900	COMMUNICATIONS CENTER		88,360
10-6442-5900	COPY CENTER		940
10-6450-5900	COMMENCEMENT		98
10-7100-5900	PLANT ADMINISTRATION		131,329
10-7200-5900	BUILDING MAINT.		19,117
10-7210-5900	CARPENTRY SHOP		53,559
10-7215-5900	ELECTRICAL SHOP		24,469
10-7225-5900	PAINT SHOP		28,152
10-7230-5900	PLUMBING SHOP		24,679
10-7300-5900	CUSTODIAL		21,697
10-7500-5900	GROUNDS MAINT.		85,486
TOTAL FOR E	DUCATIONAL & GENERAL		7,241,423

SOUTHERN ARKANSAS UNIVERSITY E & G AND AUXILIARY EXPENSE REPORT FRINGE BENEFITS FOR THE YEAR ENDED JUNE 30, 2018

Account #	Department	Account Title	Amount
20-1010-5900	ATHLETIC ADMINISTRATION	ALLOCATED FRINGES	117,716
20-1011-5900	SPORTS INFORMATION		16,855
20-1012-5900	FOOTBALL		59,363
20-1013-5900	MEN'S BASKETBALL		18,994
20-1014-5900	BASEBALL		25,398
20-1016-5900	WOMEN'S BASKETBALL		18,421
20-1017-5900	VOLLEYBALL		7,242
20-1018-5900	TENNIS		7,100
20-1019-5900	MEN'S GOLF		3,217
20-1020-5900	ATHLETIC TRAINER		19,685
20-1022-5900	RODEO		5,758
20-1023-5900	MEN'S CROSS COUNTRY/TRACK		11,840
20-1027-5900	SOFTBALL		25,354
20-1029-5900	WOMEN'S CROSS COUNTRY/TRACK		11,840
20-1032-5900	WOMEN'S GOLF		3,217
20-2000-5900	STUDENT HOUSING		132,406
20-5021-5900	REYNOLDS CENTER		26,052
20-5030-5900	STORY ARENA		14,394
20-7011-5900	POST OFFICE		15,802
20-8011-5900	HEALTH SERVICES		91,457
20-9011-5900	BRAY		710
20-9012-5900	MULERIDER		2,840
20-9082-5900	BAND CAMP		2,513
TOTAL FOR AL	JXILIARY		 638,174
TOTAL FOR AL	LOCATED FRINGES		\$ 7,879,597
10-0000-5920	CURRENT E & G	FAC/STAFF TUITION WAIVER	\$ 645,000
10-6110-5930	PRESIDENT	HOUSING ALLOWANCE	\$ 18,000.00
TOTAL FOR ST	TAFF BENEFITS		\$ 8,542,597

SOUTHERN ARKANSAS UNIVERSITY E & G AND AUXILIARY EXPENSE REPORT SUPPLIES AND SERVICES

Account #	Department	Account Title	ŀ	Amount
10-1110-6000	RANKIN COLLEGE OF BUSINESS	SUPPLIES & SERVICES	\$	7,760
10-1113-6000	ACCOUNTING/ECON/FINANCE		•	4,884
10-1114-6000	MANAGEMENT/MARKETING/MIS			8,000
10-1210-6000	COLLEGE OF EDUCATION			5,429
10-1211-6000	TEACHER EDUCATION			7,760
10-1212-6000	ADMISS, FIELD EXP, & LICENSURE			25,569
10-1214-6000	COUNSELING & PROF STUDIES			3,474
10-1221-6000	HKR			11,770
10-1223-6000	ATHLETIC TRAINING			1,843
10-1310-6000	COLLEGE OF LIBERAL & PERF ARTS			2,910
10-1311-6000	ART			9,108
10-1313-6000	ENCORE			2,765
10-1314-6000	PERFORMING ARTS & MASS COMM			16,924
10-1316-6000	THEATRE PRODUCTION			44,176
10-1318-6000	BAND			25,000
10-1319-6000	CHOIR			3,104
10-1321-6000	LANGUAGES			10,742
10-1322-6000	YOUTH WRITING FEST.			2,650
10-1323-6000	WRITING CENTER			703
10-1324-6000	TRANSITIONAL STUDIES			3,007
10-1325-6000	ESL-ENGLISH AS A 2ND LANGUAGE			18,000
10-1331-6000	HISTORY			6,366
10-1332-6000	BEHAVIORAL/SOCIAL SCIENCES			8,803
10-1333-6000	PUBLIC ADMINISTRATION			1,106
10-1336-6000	ANTHROPOLOGY			410
10-1337-6000	ARCHEOLOGY/ANTHROPOLOGY			11,350
10-1410-6000	COLLEGE OF SCI & ENGINEERING			4,520
10-1411-6000	AGRICULTURE			7,325
10-1412-6000	BIOLOGY			20,280
10-1413-6000 10-1414-6000	NURSING VO AGRI			23,280 2,580
10-1415-6000	AG JUDGING			2,765
10-1413-6000	ENGINEERING & PHYSICS			22,000
10-1421-6000	BIOCHEMISTRY & CHEMISTRY			12,911
10-1422-6000	NATURAL RESOURCE RESEARCH CTR			11,640
10-1432-6000	MATH & COMPUTER SCIENCE			24,000
10-1433-6000	FRESH. RETENTION COURSES			4,304
10-1450-6000	HONORS COLLEGE			5,671
10-1453-6000	FACULTY RECRUITING			28,916
10-1454-6000	INTERNATION PROCESS SERVICE			30,000
10-1461-6000	CONTINUING EDUCATION			1,425
10-1463-6000	CENTER FOR ECONOMIC EDUCATION			369
10-1510-6000	SCHOOL OF GRADUATE STUDIES			9,763
10-1520-6000	GENERAL STUDIES			2,000
10-2005-6000	GRANTS ADMIN.			1,746
10-2006-6000	C/S GRANTS			8,730
10-2220-6000	BUS INTELLECTUAL CONTR/RES			753
10-2600-6000	CLASSROOM TECHNOLOGY			6,790
10-2800-6000	FACULTY RESEARCH			96,400
10-2835-6000	UNIVERSITY HISTORIAN			485
10-2900-6000	TEACHING TECH. RESEARCH			7,760
10-2975-6000	STUDENT RESEARCH			10,000
10-3020-6000	MBITC			1,000

SOUTHERN ARKANSAS UNIVERSITY E & G AND AUXILIARY EXPENSE REPORT SUPPLIES AND SERVICES

Account #	Department	Account Title	Amount
10-3022-6000	MAKING MAGNOLIA BLOSSOM		3,000
10-3150-6000	MAGNOLIA CHRB-HUD		970
10-3195-6000	COMMUNITY ENRICHMENT		14,215
10-3421-6000	SCIENCE FAIR		1,106
10-3461-6000	COMMUNITY EDUCATION		15,460
10-3500-6000	COMMUNITY SERVICE INCUBATOR		388
10-4010-6000	LIBRARY		18,735
10-4014-6000	REMEDIATION TESTING		2,500
10-4015-6000	LIVE TEXT SUBSCRIPTIONS		170,000
10-4110-6000	MULTIMEDIA TECHNOLOGY		2,977
10-4195-6000	FACULTY ENRICHMENT		3,686
10-4197-6000	FACULTY SENATE		461
10-4300-6000	FARM/DAIRY		124,000
10-4301-6000	MONROE FARM		139,720
10-4350-6000	SAU AQUATIC CENTER		2,875
10-4432-6000	MATH LAB		291
10-4510-6000	FACULTY DEVELOPMENT		12,000
10-4512-6000	HONOR PROFESSOR AWARDS		3,880
10-4515-6000	FACULTY EVALUATIONS		6,000
10-4516-6000	FAC EVAL/ADMIN		461
10-4517-6000	ACADEMIC ACCREDITATION		63,038
10-4518-6000	INSTITUTIONAL EFFECTIVENESS		2,000
10-4519-6000	AQIP		16,000
10-4521-6000	TITLE IX		4,500
10-4523-6000	INFORMATION TECH SERVICES		44,504
10-4530-6000	TECHNOLOGY COMPUTER LAB		51,685
10-4570-6000	ADVISING CENTER		9,800
10-4572-6000	ACADEMIC ADVISORS		3,000
10-4575-6000	DISTANCE LEARNING		120,490
10-4580-6000	BLACKBOARD		83,271
10-5100-6000	OFFICE OF STUDENT LIFE		26,957
10-5110-6000	STUDENT ACTIVITIES		11,935
10-5115-6000	STUDENT ORIENTATION		6,971
10-5116-6000	RESIDENTIAL LEARNING COMMUN.		2,359
10-5120-6000	PROJECT PAL		1,037
10-5125-6000	MULTICULTURAL SERVICES		19,110
10-5190-6000	PRESIDENT'S AMBASSADORS		19,926
10-5195-6000	STUDENT ENRICHMENT		1,567
10-5200-6000	INTRAMURALS		2,765
10-5210-6000	STUDENT/FACULTY EXCHANGE		7,716
10-5220-6000	CHEERLEADERS MULERIDER ACTIVITY CENTER		4,123
10-5225-6000 10-5300-6000	EMPLOYMENT RESOURCE CENTER		20,000
	TESTING/DISABILITY SERVICES		2,425
10-5310-6000 10-5311-6000	COUNSELING SERVICES		8,717 2,500
10-5311-6000	ADA		2,300 865
10-5312-6000	ADAPT		2,053
10-5318-6000	EARLY INTERVENTION SERVICES		1,455
10-5320-6000	ASSESSMENT FEE (VPAA)		28,000
10-5400-6000	FINANCIAL AID		13,638
10-5450-6000	STUDENT AID COMPLIANCE		146
10-5500-6000	ENROLLMENT SERVICES		77,186
10-5505-6000	OFFICE OF INTERNATIONAL STU		7,081
. 5 5555 5555	2		7,001

Account #	Department	Account Title	Amount
10-5510-6000	CATALOGS & SCHEDULES		10,864
10-5515-6000	PUBLICATIONS		36,562
10-5516-6000	MARKETING		255,000
10-5550-6000	STUDENT SUCCESS		64,300
10-5560-6000	FRESHMEN ORIENTATION (BAM)		27,000
10-5600-6000	REGISTRAR		12,600
10-5601-6000	REGISTRAR-VETERAN'S ADMIN		427
10-5610-6000	STUDENT DATA IMAGING		13,250
10-5611-6000	STUDENT MESSAGING SERVICE		8,940
10-6100-6000	BOARD OF TRUSTEES		850
10-6110-6000	PRESIDENT		11,640
10-6111-6000	PRESIDENT CONTINGENCY		25,000
10-6116-6000	EXTERNAL RELATIONS		50,000
10-6120-6000	VP ACADEMIC AFFAIRS		12,745
10-6121-6000	VPAA-CONTINGENCY		10,000
10-6122-6000	VPAA-MARKETING		5,000
10-6130-6000	VP ADMIN/LEGAL COUNSEL		3,395
10-6131-6000	VP ADMIN (CONTINGENCY)		4,850
10-6135-6000	VP FINANCE		3,000
10-6136-6000	VP FINANCE (CONTINGENCY)		6,500
10-6140-6000	VP STUDENT AFFAIRS		10,116
10-6141-6000	VP STUD AFFAIRS (CONTINGENCY)		17,379
10-6160-6000	INSTITUTIONAL RESEARCH		3,733
10-6175-6000	INSTITUTIONAL MEMBERSHIP		78,510
10-6180-6000	OVERSTREET		5,000
10-6190-6000	LEGAL/COLLECTIONS		50,000
10-6195-6000	OFFICIAL FUNCTIONS		10,137
10-6198-6000	STAFF SENATE		400
10-6200-6000	OFFICE OF ACCOUNTING		15,000
10-6205-6000	BAD DEBTS		290,000
10-6230-6000	VISA/MASTERCARD		180,000
10-6300-6000	HUMAN RESOURCES		5,990
10-6305-6000	PURCHASING/PAYROLL		16,000
10-6310-6000	TELEPHONE		12,125
10-6312-6000	TELEPHONE - ENROLLMENT		3,188
10-6320-6000	MOTOR POOL		10,177
10-6321-6000	MOTOR POOL-COST ALLOCATION		(40,000)
10-6330-6000	UNIVERSITY POLICE		26,210
10-6345-6000	STAFF RECRUITMENT		12,940
10-6350-6000 10-6400-6000	STAFF DEVELOPMENT		4,608
	ADMINISTRATIVE TECHNOLOGY ALUMNI		10,699
10-6410-6000	ALUMNI/DEVELOPMENT PUBLICATION		19,812
10-6411-6000 10-6421-6000	DEVELOPMENT PUBLICATION		56,190 52,000
10-6430-6000	MEDIA RELATIONS		12,691
10-6439-6000	COMMUNICATIONS (WEB)		4,500
10-6440-6000	COMMUNICATIONS (WEB)		1,198
10-6442-6000	COPY CENTER		74,500
10-6443-6000	COPY CENTER COPY CENTER-COST ALLOCATION		(300,000)
10-6444-6000	UNIVERSITY STORE		12,901
10-6445-6000	WORD PROCESSING		922
10-6446-6000	SATELLITE COPIERS		45,440
10-6449-6000	BUSINESS CARDS		922
10 0773-0000	D00111E00 0/11/D0		322

Account #	Department	Account Title	Amount
10-6450-6000	COMMENCEMENT		90,000
10-7100-6000	PLANT ADMINISTRATION		14,550
10-7102-6000	ALLOCATED TO ATHLETICS		(125,000)
10-7200-6000	BUILDING MAINT.		128,616
10-7205-6000	CAP IMPROVE/RESERVES		200,000
10-7210-6000	CARPENTRY SHOP		29,566
10-7215-6000	ELECTRICAL SHOP		39,955
10-7220-6000	HVAC SHOP		41,734
10-7225-6000	PAINT SHOP		14,853
10-7230-6000	PLUMBING SHOP		21,910
10-7300-6000	CUSTODIAL		18,269
10-7400-6000	UTILITIES		21,437
10-7500-6000	GROUNDS MAINT.		19,594
10-7503-6000	PEST CONTROL		15,506
10-7504-6000	LANDSCAPING		6,000
10-7505-6000	SAFETY/SPECIAL PROJECTS		77,415
TOTAL FOR E	DUCATIONAL & GENERAL		3,660,187
20-1010-6000	ATHLETIC ADMINISTRATION		10,215
20-1011-6000	SPORTS INFORMATION		4,725
20-1012-6000	FOOTBALL		69,050
20-1013-6000	MEN'S BASKETBALL		19,950
20-1014-6000	BASEBALL		31,100
20-1016-6000	WOMEN'S BASKETBALL		19,950
20-1017-6000	VOLLEYBALL		12,525
20-1019-6000	MEN'S GOLF		7,300
20-1020-6000	ATHLETIC TRAINER MEDICAL		20,350
20-1021-6000	ATHLETIC TRAINER-MEDICAL		24,800
20-1022-6000 20-1023-6000	RODEO MEN'S CROSS COUNTRY/TRACK		12,125
20-1025-6000	CONCESSIONS		18,925 15,520
20-1023-6000	SOFTBALL		31,325
20-1027-6000	WOMEN'S CROSS COUNTRY/TRACK		18,925
20-1029-6000	ATHLETIC RECRUITING		2,910
20-1030-6000	WOMEN'S GOLF		7,300
20-1052-6000	ATHLETIC ALLOCATION		125,000
20-2000-6000	STUDENT HOUSING		9,842
20-2001-6000	UNIVERSITY COURT		4,850
20-2009-6000	UNIVERSITY HALL		10,000
20-2010-6000	HONORS HALL-NORTH		1,789
20-2011-6000	GREENE HALL		2,382
20-2012-6000	TALBOT HALL		2,382
20-2013-6000	TALLEY HALL		2,382
20-2014-6000	HONORS HALL-SOUTH		1,922
20-2015-6000	BUSSEY HALL		2,382
20-2016-6000	HARROD HALL		2,382
20-2018-6000	RESIDENCE HALL-D. ALLEN		260,270
20-2019-6000	FINCHER HALL		2,382
20-2027-6000	EICHENBERGER HALL		2,500
20-2028-6000	WEST HALL		2,500
20-2030-6000	UNIVERSITY VILLAGE		20,000

Account #	Department	Account Title	P	Amount
20-2034-6000	RH CABLE TV			120,000
20-2034-0000	FACULTY HOUSING			3,870
20-4011-6000	CAFETERIA			25,000
20-4012-6000	FOOD SERVICE-CONTRACT			2,656,838
20-5021-6000	REYNOLDS CENTER			9,215
20-5030-6000	STORY ARENA			10,000
20-5114-6000	INTERNATIONAL STUDENTS CENTER			9,961
20-5115-6000	BRUCE CENTER ACTIVITY CENTER			4,709
20-5116-6000	MULERIDER SPORTS CLUB			2,304
20-7011-6000	POST OFFICE			131,000
20-8011-6000	HEALTH SERVICES			17,500
20-9011-6000	BRAY			9,380
20-9012-6000	MULERIDER			22,795
20-9013-6000	STUDENT ACT			50,000
20-9014-6000	ACTIVITY ENRICHMENT FEE			55,268
20-9200-6000	CAMPS AND CONFERENCES			485
TOTAL FOR AL	JXILIARY			3,908,285
58-2023-6000	COLUMBIA RESIDENCE HALL	SUPPLIES & SERVICES		2,500
58-2025-6000	MAGNOLIA RESIDENCE HALL			2,500
				5,000
TOTAL FOR SU	JPPLIES AND SERVICES		\$	7,573,472
				,,
10-4300-6001	FARM/DAIRY	TRANSFERS TO AGENCIES	\$	16,000
20-9013-6001	STUDENT ACT			291,367
20-9014-6001	ACTIVITY ENRICHMENT FEE			57,732
20-9014-0001	ACTIVITI ENRICHIMENTI EE			37,732
TOTAL TRANS	FERS TO AGENCIES		\$	365,099
10-9995-6004	DEBT SERVICE	ACCOUNTING/PROFESSIONAL FEES	\$	35,000
			_	
10-6330-6005	UNIVERSITY POLICE	OTHER SUPPLIES	\$	15,000
10-7500-6005	GROUNDS MAINT.		*	6,200
	· · · · · ·			-,
				21,200
				<u></u> _

Account #	Department	Account Title	Amount
20-2000-6005 20-5030-6005	STUDENT HOUSING STORY ARENA	OTHER SUPPLIES	 100,000 9,000
			109,000
TOTAL FOR O	THER SUPPLIES		\$ 130,200
20-2030-6008	UNIVERSITY VILLAGE	BUILDING/GROUNDS EXPENSES	\$ 49,500
10-5311-6009	COUNSELING SERVICES	GENERAL TESTING FEES	\$ 3,095
10-1110-6011 10-1210-6011 10-1310-6011 10-1410-6011 10-1510-6011	RANKIN COLLEGE OF BUSINESS COLLEGE OF EDUCATION COLLEGE OF LIBERAL & PERF ARTS COLLEGE OF SCI & ENGINEERING SCHOOL OF GRADUATE STUDIES	CONTINGENCY	\$ 1,000 1,000 1,000 1,000
TOTAL FOR CO	ONTINGENCY		\$ 5,000
10-4301-6012	MONROE FARM	FUEL	\$ 2,240
20-2000-6015	STUDENT HOUSING	CONTRIBUTION	\$ 205,177
TOTAL SUPPL	IES AND SERVICES		\$ 8,368,783

SOUTHERN ARKANSAS UNIVERSITY E & G AND AUXILIARY EXPENSE REPORT MAINTENANCE / SERVICE CONTRACTS FOR THE YEAR ENDED JUNE 30, 2018

Account #	Department	Account Title	Amount
10-1431-6060 10-1510-6060 10-3020-6060 10-4523-6060 10-4530-6060 10-5505-6060 10-5610-6060 10-6310-6060 10-6400-6060 10-7201-6060 10-7220-6060 10-7300-6060 10-7400-6060	CISCO SCHOOL OF GRADUATE STUDIES MBITC INFORMATION TECH SERVICES TECHNOLOGY COMPUTER LAB OFFICE OF INTERNATIONAL STU STUDENT DATA IMAGING TELEPHONE ADMINISTRATIVE TECHNOLOGY BLDG MNTCE-SERVICE CONTRACTS HVAC SHOP CUSTODIAL UTILITIES	MNTCE/SERVICE CONTRACTS	\$ 500 25,000 13,000 326,434 236,001 20,400 23,216 35,275 150,966 144,567 375,955 1,292,604 31,200
20-2001-6060 20-2030-6060 20-5114-6060 20-7011-6060 TOTAL FOR AU	UNIVERSITY COURT UNIVERSITY VILLAGE INTERNATIONAL STUDENTS CENTER POST OFFICE IXILIARY	MNTCE/SERVICE CONTRACTS	103,620 30,000 4,000 9,236 146,856
TOTAL FOR MA	AINTENANCE AND SERVICE CONTRACTS		\$ 2,821,974

SOUTHERN ARKANSAS UNIVERSITY E & G AND AUXILIARY EXPENSE REPORT TRAVEL

	FOR THE YEAR E	NDED JUNE 30, 2018	
Account #	Department	Account Title	Amount
10-1110-6180	RANKIN COLLEGE OF BUSINESS	TRAVEL	\$ 1,484
10-1113-6180	ACCOUNTING/ECON/FINANCE		3,152
10-1114-6180	MANAGEMENT/MARKETING/MIS		5,850
10-1210-6180	COLLEGE OF EDUCATION		2,831
10-1211-6180	TEACHER EDUCATION		12,000
10-1212-6180	ADMISS, FIELD EXP, & LICENSURE		10,000
10-1214-6180	COUNSELING & PROF STUDIES		7,147
10-1221-6180	HKR		8,000
10-1223-6180	ATHLETIC TRAINING		2,533
10-1310-6180	COLLEGE OF LIBERAL & PERF ARTS		6,220
10-1311-6180	ART		3,000
10-1313-6180	ENCORE		3,220
10-1314-6180	PERFORMING ARTS & MASS COMM		6,414
10-1316-6180	THEATRE PRODUCTION		14,000
10-1318-6180	BAND		22,166
10-1319-6180	CHOIR		2,000
10-1321-6180	LANGUAGES		5,894
10-1323-6180	WRITING CENTER		1,746
10-1324-6180	TRANSITIONAL STUDIES		1,541
10-1325-6180	ESL-ENGLISH AS A 2ND LANGUAGE		5,820
10-1331-6180	HISTORY		2,060
10-1332-6180	BEHAVIORAL/SOCIAL SCIENCES		3,100
10-1333-6180	PUBLIC ADMINISTRATION		2,423
10-1410-6180	COLLEGE OF SCI & ENGINEERING		2,073
10-1411-6180	AGRICULTURE		3,609
10-1412-6180	BIOLOGY		4,275
10-1413-6180	NURSING		6,535
10-1414-6180	VO AGRI		3,649
10-1420-6180	ENGINEERING & PHYSICS		4,532
10-1421-6180	BIOCHEMISTRY & CHEMISTRY		2,691
10-1422-6180	NATURAL RESOURCE RESEARCH CTR		873
10-1432-6180	MATH & COMPUTER SCIENCE		7,203
10-1450-6180	HONORS COLLEGE		13,731
10-1453-6180	FACULTY RECRUITING		20,983
10-1461-6180	CONTINUING EDUCATION		2,400
10-1463-6180	CENTER FOR ECONOMIC EDUCATION		1,244
10-1510-6180	SCHOOL OF GRADUATE STUDIES		6,000
10-2005-6180	GRANTS ADMIN.		4,835
10-2310-6180	C/S UPWARD BOUND		796
10-2358-6180	C/S-SMALL BUSINESS DEV-FY17		2,200
10-2359-6180	C/S-SMALL BUSINESS DEV-FY18		2,200
10-2975-6180	STUDENT RESEARCH		5,000
10-2980-6180	SPECIAL STUDENT TRAVEL		5,985
10-3195-6180	COMMUNITY ENRICHMENT		332
10-3461-6180	COMMUNITY EDUCATION		1,845
10-4010-6180	LIBRARY		1,161
10-4300-6180	FARM/DAIRY		4,850
10-4510-6180	FACULTY DEVELOPMENT		7,238
10-4517-6180	ACADEMIC ACCREDITATION		11,071
10-4518-6180	INSTITUTIONAL EFFECTIVENESS		1,000
10-4521-6180	TITLE IX		3,500
10-4523-6180	INFORMATION TECH SERVICES		9,700
10-4570-6180	ADVISING CENTER		777

SOUTHERN ARKANSAS UNIVERSITY E & G AND AUXILIARY EXPENSE REPORT TRAVEL

Account #	Department	Account Title	Amount
10-4572-6180	ACADEMIC ADVISORS		1,000
10-4575-6180	DISTANCE LEARNING		6,000
10-5100-6180	OFFICE OF STUDENT LIFE		2,074
10-5110-6180	STUDENT ACTIVITIES		1,617
10-5115-6180	STUDENT ORIENTATION		389
10-5116-6180	RESIDENTIAL LEARNING COMMUN.		25,000
10-5125-6180	MULTICULTURAL SERVICES		4,500
10-5190-6180	PRESIDENT'S AMBASSADORS		959
10-5200-6180	INTRAMURALS		291
10-5210-6180	STUDENT/FACULTY EXCHANGE		21,569
10-5220-6180	CHEERLEADERS		9,000
10-5225-6180	MULERIDER ACTIVITY CENTER		2,500
10-5300-6180	EMPLOYMENT RESOURCE CENTER		970
10-5310-6180	TESTING/DISABILITY SERVICES		1,380
10-5311-6180	COUNSELING SERVICES		1,000
10-5315-6180	ADAPT		590
10-5318-6180	EARLY INTERVENTION SERVICES		1,455
10-5400-6180 10-5500-6180	FINANCIAL AID ENROLLMENT SERVICES		2,903
10-5505-6180	OFFICE OF INTERNATIONAL STU		41,703 9,215
10-5550-6180	STUDENT SUCCESS		2,032
10-5600-6180	REGISTRAR		2,000
10-5601-6180	REGISTRAR-VETERAN'S ADMIN		243
10-6100-6180	BOARD OF TRUSTEES		1,800
10-6110-6180	PRESIDENT		10,137
10-6114-6180	PRESIDENT EMERITUS		3,000
10-6120-6180	VP ACADEMIC AFFAIRS		8,365
10-6130-6180	VP ADMIN/LEGAL COUNSEL		3,733
10-6135-6180	VP FINANCE		4,000
10-6140-6180	VP STUDENT AFFAIRS		4,862
10-6160-6180	INSTITUTIONAL RESEARCH		4,000
10-6200-6180	OFFICE OF ACCOUNTING		8,000
10-6300-6180	HUMAN RESOURCES		2,000
10-6305-6180	PURCHASING/PAYROLL		3,000
10-6330-6180	UNIVERSITY POLICE		7,954
10-6345-6180	STAFF RECRUITMENT		3,317
10-6410-6180	ALUMNI		5,820
10-6420-6180	SAU FOUNDATION		2,000
10-6421-6180	DEVELOPMENT		22,000
10-6439-6180	COMMUNICATIONS (WEB)		3,956
10-6440-6180	COMMUNICATIONS CENTER		2,953
10-7100-6180	PLANT ADMINISTRATION		3,090
10-7200-6180	BUILDING MAINT.		370
TOTAL FOR EI	DUCATIONAL & GENERAL		517,636
			<u> </u>
20-1010-6180	ATHLETIC ADMINISTRATION	TRAVEL	9,000
20-1011-6180	SPORTS INFORMATION		4,000
20-1012-6180	FOOTBALL		53,000
20-1013-6180	MEN'S BASKETBALL		51,400
20-1014-6180	BASEBALL		40,000
20-1016-6180	WOMEN'S BASKETBALL		51,400

SOUTHERN ARKANSAS UNIVERSITY E & G AND AUXILIARY EXPENSE REPORT TRAVEL

Account #	Department	Account Title	Amount
20-1017-6180	VOLLEYBALL		19,950
20-1019-6180	MEN'S GOLF		11,000
20-1020-6180	ATHLETIC TRAINER		6,500
20-1022-6180	RODEO		44,500
20-1023-6180	MEN'S CROSS COUNTRY/TRACK		25,000
20-1027-6180	SOFTBALL		61,600
20-1029-6180	WOMEN'S CROSS COUNTRY/TRACK		27,000
20-1030-6180	ATHLETIC RECRUITING		2,700
20-1032-6180	WOMEN'S GOLF		11,000
20-1034-6180	POST SEASON PLAY		48,000
20-2000-6180	STUDENT HOUSING		11,879
20-5021-6180	REYNOLDS CENTER		2,329
20-7011-6180	POST OFFICE		500
20-8011-6180	HEALTH SERVICES		2,331
20-9011-6180	BRAY		461
20-9012-6180	MULERIDER		 485
TOTAL FOR AL	JXILIARY		 484,035
TOTAL FOR TE	RAVEL		\$ 1,001,671

SOUTHERN ARKANSAS UNIVERSITY E & G AND AUXILIARY EXPENSE REPORT UTILITIES

Account #	Department	Account Title	Amount
10-7402-6450	ALLOCATED UTILITIES	ALLOCATED UTILITIES	\$ (600,000)
10-3020-6451 10-7400-6451	MBITC UTILITIES	ELECTRIC	22,900 1,326,816
			1,349,716
10-7400-6452	UTILITIES	GAS	441,753
10-3020-6453 10-7400-6453	MBITC UTILITIES	WATER	1,127 180,192
			181,319
10-7400-6454	UTILITIES	SOLID WASTE	44,494
10-7400-6455	UTILITIES	WASTEWATER	141,184
10-3020-6457	MBITC	TELEPHONE	3,500
TOTAL FOR E	DUCATIONAL AND GENERAL		1,561,966
20-2001-6451 20-5114-6451	UNIVERSITY COURT INTERNATIONAL STUDENTS CENTER	ELECTRIC	24,218 3,700
			27,918
20-5114-6452	INTERNATIONAL STUDENTS CENTER	GAS	2,100
			2,100
20-2001-6453 20-5114-6453	UNIVERSITY COURT INTERNATIONAL STUDENTS CENTER	WATER	7,200 800
			8,000
20-2001-6456	UNIVERSITY COURT	CABLE	7,000
TOTAL FOR AL	JXILIARY		45,018
TOTAL UTILITI	ES	40	\$ 1,606,984

SOUTHERN ARKANSAS UNIVERSITY E & G AND AUXILIARY EXPENSE REPORT INSURANCE

Account #	Department	Account Title	,	Amount
10-1413-6460	NURSING	INSURANCE	\$	3,200
10-3020-6460	MBITC		·	4,827
10-6320-6460	MOTOR POOL			54,684
10-6340-6460	GENERAL INSURANCE			40,000
10-7105-6460	PROPERTY INSURANCE			219,117
10-7106-6460	ALLOCATED INSURANCE			(81,656)
TOTAL FOR E	DUCATIONAL & GENERAL			240,172
20-1010-6460 20-1022-6460	ATHLETIC ADMINISTRATION RODEO			80,000 1,000
20-1022-0400	ROBEO		-	1,000
TOTAL FOR A	UXILIARY			81,000
TOTAL FOR IN	ISHDANCE		¢	221 172
TOTAL FOR IN	ISURAINCE		Ф	321,172

Account #	Department	Account Title	Amount
10-7400-6610	UTILITIES	PRINCIPAL ON DEBT RETIREMENT	\$ 21,000
10-7405-6610 10-7405-6620 10-7405-6630	PERFORMANCE CONTRACTING	PRINCIPAL ON DEBT RETIREMENT INTEREST ON DEBT RETIREMENT PAYING AGENT FEE ON DEBT RET.	95,101 18,117 1,200
			114,418
10-9904-6610 10-9904-6620 10-9904-6630	2007 BOND ISSUE	PRINCIPAL ON DEBT RETIREMENT INTEREST ON DEBT RETIREMENT PAYING AGENT FEE ON DEBT RET.	315,000 533,059 4,200
			852,259
10-9908-6610	STATE REVOLVING LOAN	PRINCIPAL ON DEBT RETIREMENT	159,667
10-9913-6610 10-9913-6620 10-9913-6630	2013 BOND ISSUE (SERIES A)	PRINCIPAL ON DEBT RETIREMENT INTEREST ON DEBT RETIREMENT PAYING AGENT FEE ON DEBT RET.	210,000 207,532 2,600
		-	420,132
10-9914-6610 10-9914-6620 10-9914-6630	2013 BOND ISSUE (SERIES B)	PRINCIPAL ON DEBT RETIREMENT INTEREST ON DEBT RETIREMENT PAYING AGENT FEE ON DEBT RET.	20,000 27,395 650
		-	48,045
10-9915-6610 10-9915-6620 10-9915-6630	2015 BOND ISSUE	PRINCIPAL ON DEBT RETIREMENT INTEREST ON DEBT RETIREMENT PAYING AGENT FEE ON DEBT RET.	215,000 242,900 1,750
			459,650
10-9917-6620 10-9917-6630	2016B BOND ISSUE	INTEREST ON DEBT RETIREMENT PAYING AGENT FEE ON DEBT RET.	197,049 3,941
			200,990
10-9918-6610 10-9918-6620 10-9918-6630	PRESIDENTS HOME LOAN	PRINCIPAL ON DEBT RETIREMENT INTEREST ON DEBT RETIREMENT PAYING AGENT FEE ON DEBT RET.	40,015 1,801 684
		-	42,500

Account #	Department	Account Title	Amount
TOTAL FOR ED	DUCATIONAL & GENERAL		2,318,661
20-9901-6610 20-9901-6620 20-9901-6630	2005 BOND ISSUE (SERIES B)	PRINCIPAL ON DEBT RETIREMENT INTEREST ON DEBT RETIREMENT PAYING AGENT FEE ON DEBT RET.	50,000 39,670 700
			90,370
20-9906-6610 20-9906-6620 20-9906-6630	2012 BOND ISSUE	PRINCIPAL ON DEBT RETIREMENT INTEREST ON DEBT RETIREMENT PAYING AGENT FEE ON DEBT RET.	120,000 158,112 2,300 280,412
20-9907-6610	2014 BOND ISSUE	PRINCIPAL ON DEBT RETIREMENT	410,000
20-9907-6620 20-9907-6630		INTEREST ON DEBT RETIREMENT PAYING AGENT FEE ON DEBT RET.	298,043 3,700
			711,743
20-9908-6610 20-9908-6620 20-9908-6630	2016 BOND ISSUE	PRINCIPAL ON DEBT RETIREMENT INTEREST ON DEBT RETIREMENT PAYING AGENT FEE ON DEBT RET.	290,000 275,398 3,500
			568,898
20-9913-6610 20-9913-6620 20-9913-6630	2013 BOND ISSUE (SERIES C)	PRINCIPAL ON DEBT RETIREMENT INTEREST ON DEBT RETIREMENT PAYING AGENT FEE ON DEBT RET.	50,000 66,285 1,100
			117,385
20-9915-6610 20-9915-6620 20-9915-6630	2017 BOND ISSUE	PRINCIPAL ON DEBT RETIREMENT INTEREST ON DEBT RETIREMENT PAYING AGENT FEE ON DEBT RET.	160,000 304,900 3,500
			468,400
TOTAL FOR AL	JXILIARY		2,237,208
TOTAL DEBT S	SERVICE		\$ 4,555,869

SOUTHERN ARKANSAS UNIVERSITY E & G AND AUXILIARY EXPENSE REPORT SCHOLARSHIPS AND WAIVERS FOR THE YEAR ENDED JUNE 30, 2018

Account #	Department	Account Title		Amount
10-1313-6800	ENCORE	SCHOLARSHIPS & WAIVERS	\$	9,700
10-1450-6800	HONORS COLLEGE		Ψ	105,300
10-5115-6800	STUDENT ORIENTATION			10,000
10-5190-6800	PRESIDENT'S AMBASSADORS			83,400
10-5220-6800	CHEERLEADERS			33,200
10-8000-6800	ACADEMIC SCHOLARSHIP			5,325,800
10-8001-6800	ACADEMIC SCHOLARSHIPS II			12,000
10-8032-6800	CHALLENGE SUPPLEMENT			219,000
10-8100-6800	MUSIC SCHOLARSHIPS			114,100
10-8102-6800	BAND SCHOLARSHIPS			451,300
10-8110-6800	THEATRE SCHOLARSHIPS			66,000
10-8120-6800	ART SCHOLARSHIPS			9,000
10-8130-6800	AGRICULTURE SCHOLARSHIPS			105,000
10-8200-6800	OVER 60 WAIVERS			53,882
10-8209-6800	LA PARISH WAIVER			381,200
10-8210-6800	OUT-OF-STATE WAIVERS			1,038,895
10-8211-6800	ARKANSAS TAX WAIVERS			7,114
10-8212-6800	MILITARY WAIVERS			17,300
10-8217-6800	HIGH SCHOOL WAIVERS			609,800
10-8218-6800	BOWIE COUNTY WAIVER			683,600
10-8220-6800	ALUMNI WAIVER			10,725
10-8300-6800	STUDENT LEADERSHIP SCHOLARSHIP			122,700
10-8320-6800	COMMUNITY COLLEGE SCHOLARSHIP			328,800
10-8321-6800	TRANSFER SCHOLARSHIPS			180,000
10-8330-6800	NON-TRADITIONAL SCHOLARSHIPS			45,000
10-8335-6800	DEPARTMENTAL SCHOLARSHIPS			100,000
10-8340-6800	RECRUITMENT SCHOLARSHIP			10,000
10-8345-6800	RECRUITMENT/RETENTION SCHOL			10,000
TOTAL FOR E	DUCATIONAL & GENERAL			10,142,816
20 4042 6000	FOOTBALL	COLIOLARCHIRC & WAIVERS		407.000
20-1012-6800	FOOTBALL MENIS BASKETBALL	SCHOLARSHIPS & WAIVERS		487,920
20-1013-6800 20-1014-6800	MEN'S BASKETBALL BASEBALL			133,480
20-1014-6800	WOMEN'S BASKETBALL			117,980 133,480
20-1017-6800	VOLLEYBALL			114,480
20-1019-6800	MEN'S GOLF			25,000
20-1022-6800	RODEO			83,300
20-1023-6800	MEN'S CROSS COUNTRY/TRACK			42,000
20-1027-6800	SOFTBALL			117,980
20-1029-6800	WOMEN'S CROSS COUNTRY/TRACK			42,000
20-1032-6800	WOMEN'S GOLF			25,000
20-2000-6800	STUDENT HOUSING			487,134
20-2030-6800	UNIVERSITY VILLAGE			25,200
20-8011-6800	HEALTH SERVICES			5,000
20-9011-6800	BRAY			1,600
TOTAL FOR AL	JXILIARY			1,841,554
TOTAL FOR SO	CHOLARSHIPS AND WAIVERS		\$	11,984,370

SOUTHERN ARKANSAS UNIVERSITY E & G AND AUXILIARY EXPENSE REPORT MAINTENANCE (ALLOCATED UTILITIES, PLANT AND INSURANCE) FOR THE YEAR ENDED JUNE 30, 2018

Account #	Department	Account Title	A	Amount
20-2010-6900 20-2011-6900 20-2012-6900 20-2013-6900 20-2014-6900	HONORS HALL-NORTH GREENE HALL TALBOT HALL TALLEY HALL HONORS HALL-SOUTH	UTIL & INS ALLOCATION	\$	59,600 76,601 76,601 76,601 34,152
20-2015-6900 20-2016-6900	BUSSEY HALL HARROD HALL			89,405 68,254
20-2019-6900 20-2030-6900 20-3011-6900	FINCHER HALL UNIVERSITY VILLAGE FACULTY HOUSING			57,721 167,550 4,632
20-4011-6900 20-5021-6900	CAFETERIA REYNOLDS CENTER			26,325 3,594
20-6011-6900 20-7011-6900 20-8011-6900	BOOKSTORE POST OFFICE HEALTH SERVICES			9,525 3,125 4,275
TOTAL FOR MA	AINTENANCE		\$	757,961

SOUTHERN ARKANSAS UNIVERSITY E & G AND AUXILIARY EXPENSE REPORT EQUIPMENT AND LIBRARY HOLDINGS FOR THE YEAR ENDED JUNE 30, 2018

Account #	Department	Account Title	Amount
10-0000-7000 10-1410-7000 10-1422-7000 10-4010-7000 10-4300-7000 10-4515-7000 10-4523-7000 10-4530-7000 10-5550-7000 10-6300-7000 10-6331-7000 10-7504-7000	CURRENT E & G COLLEGE OF SCI & ENGINEERING NATURAL RESOURCE RESEARCH CTR LIBRARY FARM/DAIRY FACULTY EVALUATIONS INFORMATION TECH SERVICES TECHNOLOGY COMPUTER LAB CLASSROOM TECHNOLOGY FEE STUDENT SUCCESS HUMAN RESOURCES POLICE - PUBLIC SAFETY FEE LANDSCAPING	EQUIPMENT PURCHASES	\$ 70,100 5,280 10,000 59,400 25,220 4,000 62,699 144,864 118,900 3,880 20,000 25,165 12,000
TOTAL FOR E	DUCATIONAL & GENERAL		 561,508
20-1022-7000 20-1029-7000 20-2000-7000 20-8011-7000 TOTAL FOR AU	RODEO WOMEN'S CROSS COUNTRY/TRACK STUDENT HOUSING HEALTH SERVICES JXILIARY	EQUIPMENT PURCHASES	13,580 10,000 200,000 118,900 342,480
TOTAL FOR SM	MALL EQUIPMENT		 903,988
10-1455-7010	INSTRUCTIONAL LABS	LAB FEE EQUIPMENT PURCHASES	 83,000
TOTAL FOR EC	QUIPMENT PURCHASES		\$ 986,988
10-4010-7450	LIBRARY	LIBRARY HOLDINGS	\$ 135,000
10-4010-7451	LIBRARY	LIBRARY HOLDINGS-SUBSCRIPTIONS	\$ 237,800
10-4010-7452	LIBRARY	SUBCRIPTIONS OTHER	\$ 184,337
TOTAL FOR EC	QUIPMENT AND LIBRARY HOLDINGS		\$ 1,544,125

SOUTHERN ARKANSAS UNIVERSITY E & G AND AUXILIARY EXPENSE REPORT TRANSFERS

Account #	Department	Account Title	Amount
10-6330-8100 10-6331-8100	UNIVERSITY POLICE POLICE - PUBLIC SAFETY FEE	INTRAFUND TRANSFERS	\$ (19,124) 19,124
TOTAL FOR IN	TRAFUND TRANSFERS		\$
10-5225-8200 10-7205-8200 20-2009-8200 20-2028-8200	MULERIDER ACTIVITY CENTER CAP IMPROVE/RESERVES UNIVERSITY HALL WEST HALL	M & O TRANSFER	\$ 43,500 82,945 43,750 30,470
TOTAL FOR M	& O TRANSFER		\$ 200,665
10-0000-8300 10-1318-8300 10-1450-8300 10-6450-8300	CURRENT E & G BAND HONORS COLLEGE COMMENCEMENT	INTERFUND TRANSFERS	\$ 1,304,748 20,000 9,700 5,000
TOTAL FOR E	DUCATIONAL & GENERAL		 1,339,448
20-1010-8300 20-2000-8300 20-4016-8300	ATHLETIC ADMINISTRATION STUDENT HOUSING VENDING-COKE/PEPSI	INTERFUND TRANSFERS	 (1,304,748) 25,000 15,600
TOTAL FOR AL	JXILIARY		 (1,264,148)
58-2023-8300 58-2025-8300	COLUMBIA RESIDENCE HALL MAGNOLIA RESIDENCE HALL	INTERFUND TRANSFERS	 452,790 445,050
TOTAL FOR P	RIVATIZED HOUSING		 897,840
TOTAL FOR IN	TERFUND TRANSFERS		\$ 973,140

SOUTHERN ARKANSAS UNIVERSITY

EXPENSE REPORT

Account #	Department	Account Title	Amount
10-0000-5010 10-0000-5015 10-0000-5019 10-0000-5020 10-0000-5040 10-0000-5140 10-0000-5900 10-0000-5920 10-0000-7000 10-0000-8300	CURRENT E & G	TEACHING SALARIES CLASSIFIED SALARIES CAREER SERVICE BONUS ADMINISTRATIVE SALARIES SALARY CONTINGENCY SAU CWSP ALLOCATED FRINGES FAC/STAFF TUITION WAIVER EQUIPMENT PURCHASES INTERFUND TRANSFERS	\$ 143,000 57,000 60,000 101,000 101,000 1,065 85,050 645,000 70,100 1,304,748
	TOTAL FOR NON-CLASSIFIED E&G		2,567,963
10-1110-5011 10-1110-5012 10-1110-5013 10-1110-5014 10-1110-5015 10-1110-5020 10-1110-5045 10-1110-5048 10-1110-5130 10-1110-5140 10-1110-5900 10-1110-6000 10-1110-6011 10-1110-6180	RANKIN COLLEGE OF BUSINESS	SUMMER TEACHING-1ST SUMMER SUMMER TEACHING-2ND SUMMER OVERLOAD PAY-FALL OVERLOAD PAY-SPRING CLASSIFIED SALARIES ADMINISTRATIVE SALARIES ADJUNCTS-FALL ADJUNCTS-SPRING ADJUNCTS-2ND SUMMER FED CWSP SAU CWSP ALLOCATED FRINGES SUPPLIES & SERVICES CONTINGENCY TRAVEL	43,804 43,804 8,500 8,500 30,232 150,000 13,465 17,700 7,400 4,641 1,032 227,991 7,760 1,000 1,484
10-1113-5010 10-1113-5020 10-1113-5130 10-1113-5140 10-1113-5900 10-1113-6000 10-1113-6180	ACCOUNTING/ECON/FINANCE	TEACHING SALARIES ADMINISTRATIVE SALARIES FED CWSP SAU CWSP ALLOCATED FRINGES SUPPLIES & SERVICES TRAVEL	632,723 4,500 4,663 2,875 226,214 4,884 3,152
10-1114-5010 10-1114-5020 10-1114-5130 10-1114-5140 10-1114-5900 10-1114-6000 10-1114-6180	MANAGEMENT/MARKETING/MIS	TEACHING SALARIES ADMINISTRATIVE SALARIES FED CWSP SAU CWSP ALLOCATED FRINGES SUPPLIES & SERVICES TRAVEL	919,108 9,000 4,583 2,292 329,478 8,000 5,850 1,278,311
10-1210-5011	COLLEGE OF EDUCATION	COLLEGE OF EDUCATION	44,846

SOUTHERN ARKANSAS UNIVERSITY EXPENSE REPORT BY DEPARTMENT, FUNCTION, AND FUND FOR THE YEAR ENDED JUNE 30, 2018

Account # Department Account Title Amount 10-1210-5012 **COLLEGE OF EDUCATION** 44,846 10-1210-5013 **OVERLOAD PAY-FALL** 15,000 OVERLOAD PAY-SPRING 10-1210-5014 15,000 **CLASSIFIED SALARIES** 10-1210-5015 28,209 10-1210-5020 ADMINISTRATIVE SALARIES 111,339 10-1210-5045 ADJUNCTS-FALL 91,945 10-1210-5046 **ADJUNCTS-SPRING** 100,700 10-1210-5047 ADJUNCTS-1ST SUMMER 19,845 10-1210-5048 ADJUNCTS-2ND SUMMER 35,130 FED CWSP 10-1210-5130 4,142 SAU CWSP 10-1210-5140 4,286 ALLOCATED FRINGES 10-1210-5900 79,380 10-1210-6000 SUPPLIES & SERVICES 5,429 CONTINGENCY 10-1210-6011 1,000 10-1210-6180 **TRAVEL** 2,831 603,928 10-1211-5010 **TEACHER EDUCATION TEACHING SALARIES** 418,081 10-1211-5015 **CLASSIFIED SALARIES** 13,412 **ADMINISTRATIVE SALARIES** 10-1211-5020 4,500 10-1211-5130 FED CWSP 4,212 10-1211-5900 ALLOCATED FRINGES 154,778 SUPPLIES & SERVICES 10-1211-6000 7,760 10-1211-6180 **TRAVEL** 12,000 614,743 ADMISS, FIELD EXP, & LICENSURE 10-1212-5015 **CLASSIFIED SALARIES** 21,827 10-1212-5900 ALLOCATED FRINGES 7,749 10-1212-6000 **SUPPLIES & SERVICES** 25,569 10-1212-6180 **TRAVEL** 10,000 65,145 10-1214-5010 **COUNSELING & PROF STUDIES TEACHING SALARIES** 503,396 10-1214-5015 **CLASSIFIED SALARIES** 13,412 10-1214-5020 ADMINISTRATIVE SALARIES 15,000 10-1214-5130 FED CWSP 1,834 SAU CWSP 10-1214-5140 1,146 10-1214-5900 ALLOCATED FRINGES 188,792 10-1214-6000 **SUPPLIES & SERVICES** 3,474 **TRAVEL** 10-1214-6180 7,147

734,201

SOUTHERN ARKANSAS UNIVERSITY

EXPENSE REPORT

Account #	Department	Account Title	Amount
10-1221-5010 10-1221-5015 10-1221-5020 10-1221-5130 10-1221-5140 10-1221-5900 10-1221-6000 10-1221-6180	HKR	TEACHING SALARIES CLASSIFIED SALARIES ADMINISTRATIVE SALARIES FED CWSP SAU CWSP ALLOCATED FRINGES SUPPLIES & SERVICES TRAVEL	616,109 20,835 12,000 3,000 2,900 230,375 11,770 8,000
10-1223-5130 10-1223-6000 10-1223-6180	ATHLETIC TRAINING	FED CWSP SUPPLIES & SERVICES TRAVEL	2,378 1,843 2,533
			6,754
10-1225-5020 10-1225-5900	COLLEGE OF EDU-ASSESS-NCATE	ADMINISTRATIVE SALARIES ALLOCATED FRINGES	2,500 888
			3,388
10-1310-5011 10-1310-5012 10-1310-5013 10-1310-5014 10-1310-5015 10-1310-5020 10-1310-5030 10-1310-5045 10-1310-5046 10-1310-5048 10-1310-5140 10-1310-5140 10-1310-5900 10-1310-6000 10-1310-6011 10-1310-6180	COLLEGE OF LIBERAL & PERF ARTS	COLLEGE OF LIBERAL & PERF ARTS COLLEGE OF LIBERAL & PERF ARTS OVERLOAD PAY-FALL OVERLOAD PAY-SPRING CLASSIFIED SALARIES ADMINISTRATIVE SALARIES EXTRA HELP SALARIES ADJUNCTS-FALL ADJUNCTS-SPRING ADJUNCTS-1ST SUMMER ADJUNCTS-2ND SUMMER FED CWSP SAU CWSP ALLOCATED FRINGES SUPPLIES & SERVICES CONTINGENCY TRAVEL	76,836 76,836 12,650 15,050 26,573 89,374 500 87,300 104,270 6,270 12,370 4,068 344 67,325 2,910 1,000 6,220
10-1311-5010 10-1311-5020 10-1311-5130 10-1311-5140 10-1311-5900 10-1311-6000 10-1311-6180	ART	TEACHING SALARIES ADMINISTRATIVE SALARIES FED CWSP SAU CWSP ALLOCATED FRINGES SUPPLIES & SERVICES TRAVEL	336,069 2,500 3,369 1,444 120,192 9,108 3,000

Account #	Department	Account Title	Amount
10-1313-6000	ENCORE	SUPPLIES & SERVICES	2,765
10-1313-6180		TRAVEL	3,220
10-1313-6800		SCHOLARSHIPS & WAIVERS	9,700
			15,685
10-1314-5010	PERFORMING ARTS & MASS COMM	TEACHING SALARIES	652,266
10-1314-5015		CLASSIFIED SALARIES	39,000
10-1314-5020		ADMINISTRATIVE SALARIES	10,000
10-1314-5030		EXTRA HELP SALARIES	6,900
10-1314-5130		FED CWSP	12,242
10-1314-5140		SAU CWSP	18,097
10-1314-5900		ALLOCATED FRINGES	249,484
10-1314-6000		SUPPLIES & SERVICES	16,924
10-1314-6180		TRAVEL	6,414
			1,011,327
10-1316-6000	THEATRE PRODUCTION	SUPPLIES & SERVICES	44,176
10-1316-6180		TRAVEL	14,000
			58,176
10-1318-5030	BAND	EXTRA HELP SALARIES	2,500
10-1318-5130		FED CWSP	6,000
10-1318-5140		SAU CWSP	6,000
10-1318-5900		ALLOCATED FRINGES	194
10-1318-6000		SUPPLIES & SERVICES	25,000
10-1318-6180		TRAVEL	22,166
10-1318-8300		INTERFUND TRANSFERS	20,000
			81,860
10-1319-6000	CHOIR	SUPPLIES & SERVICES	3,104
10-1319-6180		TRAVEL	2,000
			5,104
10-1321-5010	LANGUAGES	TEACHING SALARIES	753,917
10-1321-5015		CLASSIFIED SALARIES	11,486
10-1321-5020		ADMINISTRATIVE SALARIES	4,500
10-1321-5130		FED CWSP	13,535
10-1321-5140		SAU CWSP	4,513
10-1321-5900		ALLOCATED FRINGES	273,316
10-1321-6000		SUPPLIES & SERVICES	10,742
10-1321-6180		TRAVEL	5,894
			1,077,903
10-1322-6000	YOUTH WRITING FEST.	SUPPLIES & SERVICES	2,650

SOUTHERN ARKANSAS UNIVERSITY

EXPENSE REPORT

Account #	Department	Account Title	Amount
10-1323-5020 10-1323-5130 10-1323-5140 10-1323-5900 10-1323-6000	WRITING CENTER	ADMINISTRATIVE SALARIES FED CWSP SAU CWSP ALLOCATED FRINGES SUPPLIES & SERVICES	26,122 4,871 9,649 9,273 703
10-1323-6180		TRAVEL	1,746
			52,364
10-1324-5015 10-1324-5020 10-1324-5900 10-1324-6000 10-1324-6180	TRANSITIONAL STUDIES	CLASSIFIED SALARIES ADMINISTRATIVE SALARIES ALLOCATED FRINGES SUPPLIES & SERVICES TRAVEL	9,427 8,000 6,187 3,007 1,541
			28,162
10-1325-5020 10-1325-5130 10-1325-5140 10-1325-5900 10-1325-6000 10-1325-6180	ESL-ENGLISH AS A 2ND LANGUAGE	ADMINISTRATIVE SALARIES FED CWSP SAU CWSP ALLOCATED FRINGES SUPPLIES & SERVICES TRAVEL	35,494 533 533 12,600 18,000 5,820
			72,980
10-1331-5010 10-1331-5020 10-1331-5130 10-1331-5140 10-1331-5900 10-1331-6000 10-1331-6180	HISTORY	TEACHING SALARIES ADMINISTRATIVE SALARIES FED CWSP SAU CWSP ALLOCATED FRINGES SUPPLIES & SERVICES TRAVEL	410,938 2,500 13,796 3,450 146,770 6,366 2,060
			585,880
10-1332-5010 10-1332-5015 10-1332-5020 10-1332-5130 10-1332-5140 10-1332-5900 10-1332-6180	BEHAVIORAL/SOCIAL SCIENCES	TEACHING SALARIES CLASSIFIED SALARIES ADMINISTRATIVE SALARIES FED CWSP SAU CWSP ALLOCATED FRINGES SUPPLIES & SERVICES TRAVEL	608,053 19,829 4,500 7,060 6,174 224,496 8,803 3,100
			882,015
10-1333-6000 10-1333-6180	PUBLIC ADMINISTRATION	SUPPLIES & SERVICES TRAVEL	1,106 2,423
			3,529
10-1336-6000	ANTHROPOLOGY	SUPPLIES & SERVICES	410

Account #	Department	Account Title	Amount
10-1337-6000	ARCHEOLOGY/ANTHROPOLOGY	SUPPLIES & SERVICES	11,350
10-1410-5011	COLLEGE OF SCI & ENGINEERING	SUMMER TEACHING-1ST SUMMER	52,802
10-1410-5012		SUMMER TEACHING-2ND SUMMER	52,802
10-1410-5013		OVERLOAD PAY-FALL	11,500
10-1410-5014		OVERLOAD PAY-SPRING	11,500
10-1410-5015		CLASSIFIED SALARIES	49,483
10-1410-5020		ADMINISTRATIVE SALARIES	98,733
10-1410-5030		EXTRA HELP SALARIES	11,244
10-1410-5045		ADJUNCTS-FALL	160,685
10-1410-5046		ADJUNCTS-SPRING	267,045
10-1410-5047		ADJUNCTS-1ST SUMMER	105,190
10-1410-5048		ADJUNCTS-2ND SUMMER	52,385
10-1410-5130		FED CWSP	2,130
10-1410-5140		SAU CWSP	5,323
10-1410-5900		ALLOCATED FRINGES	107,014
10-1410-6000		SUPPLIES & SERVICES	4,520
10-1410-6011		CONTINGENCY	1,000
10-1410-6180		TRAVEL	2,073
10-1410-7000		EQUIPMENT PURCHASES	5,280
			1,000,709
10-1411-5010	AGRICULTURE	TEACHING SALARIES	370,482
10-1411-5015		CLASSIFIED SALARIES	20,600
10-1411-5020		ADMINISTRATIVE SALARIES	3,000
10-1411-5130		FED CWSP	4,259
10-1411-5140		SAU CWSP	4,186
10-1411-5900		ALLOCATED FRINGES	139,899
10-1411-6000		SUPPLIES & SERVICES	7,325
10-1411-6180		TRAVEL	3,609
			553,360
10-1412-5010	BIOLOGY	TEACHING SALARIES	531,595
10-1412-5020		ADMINISTRATIVE SALARIES	2,250
10-1412-5130		FED CWSP	12,604
10-1412-5140		SAU CWSP	7,878
10-1412-5900		ALLOCATED FRINGES	189,515
10-1412-6000		SUPPLIES & SERVICES	20,280
10-1412-6180		TRAVEL	4,275
			768,397

SOUTHERN ARKANSAS UNIVERSITY

EXPENSE REPORT

Account #	Department	Account Title	Amount
10-1413-5010 10-1413-5015 10-1413-5020 10-1413-5130 10-1413-5140 10-1413-6000 10-1413-6180 10-1413-6460	NURSING	TEACHING SALARIES CLASSIFIED SALARIES ADMINISTRATIVE SALARIES FED CWSP SAU CWSP ALLOCATED FRINGES SUPPLIES & SERVICES TRAVEL INSURANCE	924,158 21,827 83,175 9,167 3,128 365,352 23,280 6,535 3,200
			1,439,822
10-1414-5130 10-1414-5140 10-1414-6000 10-1414-6180	VO AGRI	FED CWSP SAU CWSP SUPPLIES & SERVICES TRAVEL	573 573 2,580 3,649
			7,375
10-1415-6000	AG JUDGING	SUPPLIES & SERVICES	2,765
10-1420-5010 10-1420-5020 10-1420-5046 10-1420-5130 10-1420-5140 10-1420-5900 10-1420-6000 10-1420-6180	ENGINEERING & PHYSICS	TEACHING SALARIES ADMINISTRATIVE SALARIES ADJUNCTS-SPRING FED CWSP SAU CWSP ALLOCATED FRINGES SUPPLIES & SERVICES TRAVEL	432,456 7,000 5,400 2,332 5,000 156,425 22,000 4,532
			635,145
10-1421-5010 10-1421-5020 10-1421-5130 10-1421-5140 10-1421-6900 10-1421-6180	BIOCHEMISTRY & CHEMISTRY	TEACHING SALARIES ADMINISTRATIVE SALARIES FED CWSP SAU CWSP ALLOCATED FRINGES SUPPLIES & SERVICES TRAVEL	277,211 7,500 2,292 4,583 101,072 12,911 2,691
10-1422-5020 10-1422-5130 10-1422-5140 10-1422-5900 10-1422-6000 10-1422-6180 10-1422-7000	NATURAL RESOURCE RESEARCH CTR	ADMINISTRATIVE SALARIES FED CWSP SAU CWSP ALLOCATED FRINGES SUPPLIES & SERVICES TRAVEL EQUIPMENT PURCHASES	44,718 5,000 11,229 15,875 11,640 873 10,000
10-1431-6060	CISCO	MNTCE/SERVICE CONTRACTS	500
10 1-01-0000	0.000	MITTOL/OLIVIOL GOINTIMOTO	

Account #	Department	Account Title	Amount
10-1432-5010 10-1432-5015 10-1432-5020 10-1432-5130 10-1432-5140 10-1432-5900 10-1432-6000 10-1432-6180	MATH & COMPUTER SCIENCE	TEACHING SALARIES CLASSIFIED SALARIES ADMINISTRATIVE SALARIES EXTRA HELP SALARIES FED CWSP SAU CWSP ALLOCATED FRINGES SUPPLIES & SERVICES TRAVEL	1,227,203 19,421 9,000 1,000 3,438 24,026 445,824 24,000 7,203
			1,761,115
10-1433-5010 10-1433-5045 10-1433-5046 10-1433-5047 10-1433-5130 10-1433-5140 10-1433-6000	FRESH. RETENTION COURSES	TEACHING SALARIES ADJUNCTS-FALL ADJUNCTS-SPRING ADJUNCTS-1ST SUMMER FED CWSP SAU CWSP ALLOCATED FRINGES SUPPLIES & SERVICES	21,085 45,845 21,995 440 2,292 13,547 12,777 4,304
			122,285
10-1450-5015 10-1450-5020 10-1450-5140 10-1450-5900 10-1450-6180 10-1450-6800 10-1450-8300	HONORS COLLEGE	CLASSIFIED SALARIES ADMINISTRATIVE SALARIES SAU CWSP ALLOCATED FRINGES SUPPLIES & SERVICES TRAVEL SCHOLARSHIPS & WAIVERS INTERFUND TRANSFERS	28,444 54,921 1,065 29,595 5,671 13,731 105,300 9,700
			248,427
10-1453-6000 10-1453-6180	FACULTY RECRUITING	SUPPLIES & SERVICES TRAVEL	28,916 20,983 49,899
10-1454-6000	INTERNATIONAL PROCESS. SERVICE	SUPPLIES & SERVICES	30,000
10-1455-7010	INSTRUCTIONAL LABS	LAB FEE EQUIPMENT PURCHASES	83,000
10-1461-5020 10-1461-5030 10-1461-5900 10-1461-6000 10-1461-6180	CONTINUING EDUCATION	ADMINISTRATIVE SALARIES EXTRA HELP SALARIES ALLOCATED FRINGES SUPPLIES & SERVICES TRAVEL	14,176 1,275 5,131 1,425 2,400

Account #	Department	Account Title	Amount
10-1463-5020 10-1463-5900 10-1463-6000 10-1463-6180	CENTER FOR ECONOMIC EDUCATION	ADMINISTRATIVE SALARIES ALLOCATED FRINGES SUPPLIES & SERVICES TRAVEL	18,611 6,607 369 1,244
			26,831
10-1510-5015 10-1510-5020 10-1510-5025 10-1510-5900 10-1510-6000 10-1510-6011 10-1510-6180	SCHOOL OF GRADUATE STUDIES	CLASSIFIED SALARIES ADMINISTRATIVE SALARIES GRADUATE ASSISTANTS ALLOCATED FRINGES SUPPLIES & SERVICES CONTINGENCY MNTCE/SERVICE CONTRACTS TRAVEL	18,855 210,393 587,920 81,383 9,763 1,000 25,000 6,000
			940,314
10-1520-5020 10-1520-5900 10-1520-6000	UNIVERSITY STUDIES	ADMINISTRATIVE SALARIES ALLOCATED FRINGES SUPPLIES & SERVICES	12,750 4,526 2,000
			19,276
	TOTAL FOR INSTRUCTION		18,833,978
10-2005-6000 10-2005-6180	GRANTS ADMIN.	SUPPLIES & SERVICES TRAVEL	1,746 4,835
			6,581
10-2006-6000	C/S GRANTS	SUPPLIES & SERVICES	8,730
10-2220-6000	BUS INTELLECTUAL CONTR/RES	SUPPLIES & SERVICES	753
10-2310-5140 10-2310-6180	C/S UPWARD BOUND	SAU CWSP TRAVEL	3,218
			4,014
10-2358-5020 10-2358-5900 10-2358-6180	C/S-SMALL BUSINESS DEV-FY17	ADMINISTRATIVE SALARIES ALLOCATED FRINGES TRAVEL	22,155 19,109 2,200
			43,464
10-2359-5020 10-2359-5900 10-2359-6180	C/S-SMALL BUSINESS DEV-FY18	ADMINISTRATIVE SALARIES ALLOCATED FRINGES TRAVEL	22,155 19,110 2,200
			43,465

Account #	Department	Account Title	Amount
10-2600-6000	CLASSROOM TECHNOLOGY	SUPPLIES & SERVICES	6,790
10-2800-5900 10-2800-6000	FACULTY RESEARCH	ALLOCATED FRINGES SUPPLIES & SERVICES	28,920 96,400
			125,320
10-2835-6000	UNIVERSITY HISTORIAN	SUPPLIES & SERVICES	485
10-2900-6000	TEACHING TECH. RESEARCH	SUPPLIES & SERVICES	7,760
10-2975-6000 10-2975-6180	STUDENT RESEARCH	SUPPLIES & SERVICES TRAVEL	10,000 5,000
			15,000
10-2980-6180	SPECIAL STUDENT TRAVEL	TRAVEL	5,985
	TOTAL FOR RESEARCH		268,347
10-3010-5015 10-3010-5130 10-3010-5900	GOLDEN TRIANGLE	CLASSIFIED SALARIES FED CWSP ALLOCATED FRINGES	32,000 573 11,360
			43,933
10-3020-6000 10-3020-6060 10-3020-6451 10-3020-6453 10-3020-6457 10-3020-6460	MBITC	SUPPLIES & SERVICES MNTCE/SERVICE CONTRACTS ELECTRIC WATER TELEPHONE INSURANCE	1,000 13,000 22,900 1,127 3,500 4,827
10-3022-6000	MAKING MAGNOLIA BLOSSOM	SUPPLIES & SERVICES	3,000
10-3050-5020 10-3050-5900	ECONOMIC DEVELOPMENT	ADMINISTRATIVE SALARIES ALLOCATED FRINGES	10,200 3,621 13,821
10-3150-5130 10-3150-6000	MAGNOLIA CHRB-HUD	FED CWSP SUPPLIES & SERVICES	573 970
			1,543
10-3195-6000 10-3195-6180	COMMUNITY ENRICHMENT	SUPPLIES & SERVICES TRAVEL	14,215 332
			14,547

Account #	Department	Account Title	Amount
10-3421-6000	SCIENCE FAIR	SUPPLIES & SERVICES	1,106
10-3461-5020 10-3461-5030 10-3461-5130 10-3461-5140 10-3461-5900 10-3461-6000 10-3461-6180	COMMUNITY EDUCATION	ADMINISTRATIVE SALARIES EXTRA HELP SALARIES FED CWSP SAU CWSP ALLOCATED FRINGES SUPPLIES & SERVICES TRAVEL	14,176 14,000 6,646 6,646 6,117 15,460 1,845
			64,890
10-3500-6000	COMMUNITY SERVICE INCUBATOR	SUPPLIES & SERVICES	388
	TOTAL FOR PUBLIC SERVICE		189,582
10-4000-5020 10-4000-5900	ACADEMIC SUPPORT	ADMINISTRATIVE SALARIES ALLOCATED FRINGES	42,213 14,986
			57,199
10-4010-5015 10-4010-5020 10-4010-5130 10-4010-5140 10-4010-5900 10-4010-6180 10-4010-7000 10-4010-7450 10-4010-7451 10-4010-7452	LIBRARY	CLASSIFIED SALARIES ADMINISTRATIVE SALARIES FED CWSP SAU CWSP ALLOCATED FRINGES SUPPLIES & SERVICES TRAVEL EQUIPMENT PURCHASES LIBRARY HOLDINGS LIBRARY HOLDINGS-SUBSCRIPTIONS SUBCRIPTIONS OTHER	96,332 255,854 47,806 34,618 125,026 18,735 1,161 59,400 135,000 237,800 184,337
			1,196,069
10-4014-6000	REMEDIATION TESTING	SUPPLIES & SERVICES	2,500
10-4015-6000	LIVE TEXT SUBSCRIPTIONS	SUPPLIES & SERVICES	170,000
10-4110-5130 10-4110-5140 10-4110-6000	MULTIMEDIA TECHNOLOGY	FED CWSP SAU CWSP SUPPLIES & SERVICES	1,012 1,112 2,977
			5,101
10-4195-6000	FACULTY ENRICHMENT	SUPPLIES & SERVICES	3,686
10-4197-6000	FACULTY SENATE	SUPPLIES & SERVICES	461

Account #	Department	Account Title	Amount
10-4300-5015 10-4300-5020 10-4300-5030 10-4300-5130 10-4300-5140 10-4300-5900 10-4300-6000 10-4300-6001 10-4300-6180 10-4300-7000	FARM/DAIRY	CLASSIFIED SALARIES ADMINISTRATIVE SALARIES EXTRA HELP SALARIES FED CWSP SAU CWSP ALLOCATED FRINGES SUPPLIES & SERVICES TRANSFERS TO AGENCIES TRAVEL EQUIPMENT PURCHASES	11,786 139,883 34,100 42,581 42,581 56,485 124,000 16,000 4,850 25,220
			497,486
10-4301-5020 10-4301-5030 10-4301-5130 10-4301-5140 10-4301-5900 10-4301-6000 10-4301-6012	MONROE FARM	ADMINISTRATIVE SALARIES EXTRA HELP SALARIES FED CWSP SAU CWSP ALLOCATED FRINGES SUPPLIES & SERVICES FUEL	40,000 5,000 5,323 5,323 14,588 139,720 2,240
			212,194
10-4350-5015 10-4350-5030 10-4350-5130 10-4350-5140 10-4350-5900 10-4350-6000	SAU AQUATIC CENTER	CLASSIFIED SALARIES EXTRA HELP SALARIES FED CWSP SAU CWSP ALLOCATED FRINGES SUPPLIES & SERVICES	22,919 8,000 22,916 8,021 8,756 2,875
			73,487
10-4432-5130 10-4432-5140 10-4432-6000	MATH LAB	FED CWSP SAU CWSP SUPPLIES & SERVICES	1,376 1,376 291 3,043
40.4540.0000	EAGULTY DEVELOPMENT	OURRI IFO A OFFICIAL	
10-4510-6000 10-4510-6180	FACULTY DEVELOPMENT	SUPPLIES & SERVICES TRAVEL	12,000 7,238
			19,238
10-4512-6000	HONOR PROFESSOR AWARDS	SUPPLIES & SERVICES	3,880
10-4515-6000 10-4515-7000	FACULTY EVALUATIONS	SUPPLIES & SERVICES EQUIPMENT PURCHASES	6,000 4,000
			10,000
10-4516-6000	FAC EVAL/ADMIN	SUPPLIES & SERVICES	461

Account #	Department	Account Title	Amount
10-4517-5020 10-4517-5900 10-4517-6000 10-4517-6180	ACADEMIC ACCREDITATION	ADMINISTRATIVE SALARIES ALLOCATED FRINGES SUPPLIES & SERVICES TRAVEL	5,000 1,775 63,038 11,071
			80,884
10-4518-5015 10-4518-5020 10-4518-5030 10-4518-5900 10-4518-6000 10-4518-6180	INSTITUTIONAL EFFECTIVENESS	CLASSIFIED SALARIES ADMINISTRATIVE SALARIES EXTRA HELP SALARIES ALLOCATED FRINGES SUPPLIES & SERVICES TRAVEL	18,855 74,460 18,000 34,522 2,000 1,000
			148,837
10-4519-5020 10-4519-5900 10-4519-6000	AQIP	ADMINISTRATIVE SALARIES ALLOCATED FRINGES SUPPLIES & SERVICES	27,500 9,763 16,000
			53,263
10-4521-5020 10-4521-5030 10-4521-5140 10-4521-5900 10-4521-6000 10-4521-6180	TITLE IX	ADMINISTRATIVE SALARIES EXTRA HELP SALARIES SAU CWSP ALLOCATED FRINGES SUPPLIES & SERVICES TRAVEL	8,780 9,500 1,300 3,853 4,500 3,500
			31,433
10-4523-5015 10-4523-5020 10-4523-5900 10-4523-6000 10-4523-6180 10-4523-7000	INFORMATION TECH SERVICES	CLASSIFIED SALARIES ADMINISTRATIVE SALARIES ALLOCATED FRINGES SUPPLIES & SERVICES MNTCE/SERVICE CONTRACTS TRAVEL EQUIPMENT PURCHASES	126,617 198,935 115,571 44,504 326,434 9,700 62,699
10-4530-5015 10-4530-5020 10-4530-5030 10-4530-5130 10-4530-5140 10-4530-6000 10-4530-6060 10-4530-7000	TECHNOLOGY COMPUTER LAB	CLASSIFIED SALARIES ADMINISTRATIVE SALARIES EXTRA HELP SALARIES FED CWSP SAU CWSP ALLOCATED FRINGES SUPPLIES & SERVICES MNTCE/SERVICE CONTRACTS EQUIPMENT PURCHASES	44,824 104,443 2,902 4,077 14,848 53,215 51,685 236,001 144,864

Account #	Department	Account Title	Amount
10-4560-7000	CLASSROOM TECHNOLOGY FEE	EQUIPMENT PURCHASES	118,900
10-4570-5015 10-4570-5020 10-4570-5130 10-4570-5140 10-4570-5900 10-4570-6000 10-4570-6180	ADVISING CENTER	CLASSIFIED SALARIES ADMINISTRATIVE SALARIES FED CWSP SAU CWSP ALLOCATED FRINGES SUPPLIES & SERVICES TRAVEL	25,732 157,000 8,225 10,007 64,870 9,800 777
			276,411
10-4572-5020 10-4572-5900 10-4572-6000 10-4572-6180	ACADEMIC ADVISORS	ADMINISTRATIVE SALARIES ALLOCATED FRINGES SUPPLIES & SERVICES TRAVEL	142,800 50,694 3,000 1,000
			197,494
10-4575-5020 10-4575-5900 10-4575-6000 10-4575-6180	DISTANCE LEARNING	ADMINISTRATIVE SALARIES ALLOCATED FRINGES SUPPLIES & SERVICES TRAVEL	37,741 13,398 120,490 6,000
			177,629
10-4580-6000	BLACKBOARD	SUPPLIES & SERVICES	83,271
	TOTAL FOR ACADEMIC SUPPORT		4,964,246
10-5100-5015 10-5100-5020 10-5100-5130 10-5100-5140 10-5100-5900 10-5100-6000 10-5100-6180	OFFICE OF STUDENT LIFE	CLASSIFIED SALARIES ADMINISTRATIVE SALARIES FED CWSP SAU CWSP ALLOCATED FRINGES SUPPLIES & SERVICES TRAVEL	18,855 76,830 6,755 4,898 33,968 26,957 2,074
			170,337
10-5110-5015 10-5110-5020 10-5110-5130 10-5110-5140 10-5110-5900 10-5110-6000 10-5110-6180	STUDENT ACTIVITIES	CLASSIFIED SALARIES ADMINISTRATIVE SALARIES FED CWSP SAU CWSP ALLOCATED FRINGES SUPPLIES & SERVICES TRAVEL	24,954 83,980 8,753 3,526 38,672 11,935 1,617

Account #	Department	Account Title	Amount
10-5115-6000 10-5115-6180 10-5115-6800	STUDENT ORIENTATION	SUPPLIES & SERVICES TRAVEL SCHOLARSHIPS & WAIVERS	6,971 389 10,000
10-5115-6600		SCHOLARSHIPS & WAIVERS	
			17,360
10-5116-5010	RESIDENTIAL LEARNING COMMUN.	TEACHING SALARIES	5,100
10-5116-5020		ADMINISTRATIVE SALARIES	1,200
10-5116-5900		ALLOCATED FRINGES	2,237
10-5116-6000		SUPPLIES & SERVICES	2,359
10-5116-6180		TRAVEL	25,000
			35,896
10-5120-5130	PROJECT PAL	FED CWSP	12,261
10-5120-5140		SAU CWSP	9,882
10-5120-6000		SUPPLIES & SERVICES	1,037
			23,180
10-5125-5020	MULTICULTURAL SERVICES	ADMINISTRATIVE SALARIES	E0 G11
10-5125-5020	WOLTICOLTURAL SERVICES	FED CWSP	58,611 8,891
10-5125-5130		SAU CWSP	2,779
10-5125-5140		ALLOCATED FRINGES	20,807
10-5125-6000		SUPPLIES & SERVICES	19,110
10-5125-6180		TRAVEL	4,500
			114,698
10-5130-5030	ACTIVITIES SET UP	EXTRA HELP SALARIES	500
10-5130-5030	ACTIVITIES SET OF	FED CWSP	1,616
10-5130-5130		SAU CWSP	1,616
10-5130-5900		ALLOCATED FRINGES	39
			3,771
10-5190-6000	PRESIDENT'S AMBASSADORS	SUPPLIES & SERVICES	19,926
10-5190-6180	I REGIDENT & AMBAGGADORG	TRAVEL	959
10-5190-6800		SCHOLARSHIPS & WAIVERS	83,400
			104,285
10-5195-6000	STUDENT ENRICHMENT	SUPPLIES & SERVICES	1 567
10-3193-0000	OTOBERT ENMOTHMENT	SOLI LILO & SELVICES	1,567
10-5200-5130	INTRAMURALS	FED CWSP	14,781
10-5200-5140		SAU CWSP	4,011
10-5200-6000		SUPPLIES & SERVICES	2,765
10-5200-6180		TRAVEL	291
			21,848

Account #	Department	Account Title	Amount
10-5210-6000 10-5210-6180	STUDENT/FACULTY EXCHANGE	SUPPLIES & SERVICES TRAVEL	7,716 21,569
			29,285
10-5220-5020 10-5220-5030	CHEERLEADERS	ADMINISTRATIVE SALARIES EXTRA HELP SALARIES	6,000 4,000
10-5220-5900 10-5220-6000		ALLOCATED FRINGES SUPPLIES & SERVICES	2,440 4,123
10-5220-6180 10-5220-6800		TRAVEL SCHOLARSHIPS & WAIVERS	9,000 33,200
			58,763
10-5225-5020 10-5225-5130 10-5225-5140 10-5225-5900 10-5225-6000 10-5225-6180	MULERIDER ACTIVITY CENTER	ADMINISTRATIVE SALARIES FED CWSP SAU CWSP ALLOCATED FRINGES SUPPLIES & SERVICES TRAVEL	66,702 90,484 83,033 23,679 20,000 2,500
10-5225-8200		M & O TRANSFER	43,500
			329,898
10-5300-5015 10-5300-5130 10-5300-5140 10-5300-5900 10-5300-6000 10-5300-6180	EMPLOYMENT RESOURCE CENTER	CLASSIFIED SALARIES FED CWSP SAU CWSP ALLOCATED FRINGES SUPPLIES & SERVICES TRAVEL	25,000 4,034 1,441 8,875 2,425 970
10-5310-5015 10-5310-5020 10-5310-5030 10-5310-5130 10-5310-5140 10-5310-5900 10-5310-6000 10-5310-6180	TESTING/DISABILITY SERVICES	CLASSIFIED SALARIES ADMINISTRATIVE SALARIES EXTRA HELP SALARIES FED CWSP SAU CWSP ALLOCATED FRINGES SUPPLIES & SERVICES TRAVEL	50,000 68,340 6,000 7,224 1,146 42,476 8,717 1,380
			185,283
10-5311-5020 10-5311-5900 10-5311-6000 10-5311-6009 10-5311-6180	COUNSELING SERVICES	ADMINISTRATIVE SALARIES ALLOCATED FRINGES SUPPLIES & SERVICES GENERAL TESTING FEES TRAVEL	64,000 22,720 2,500 3,095 1,000 93,315

10-5312-5130 ADA	Account #	Department	Account Title	Amount
10-5312-5140	10-5312-5130	ADA	FED CWSP	1,910
10-5312-6000 SUPPLIES & SERVICES 865 4,130	10-5312-5140			
10-5315-5130 ADAPT	10-5312-6000			
10-5316-6000				4,130
10-5315-6180	10-5315-5130	ADAPT	FED CWSP	1,112
10-5318-5020	10-5315-6000		SUPPLIES & SERVICES	2,053
10-5318-5020	10-5315-6180		TRAVEL	590
10-5318-5030 EXTRA HELP SALARIES 6.400 10-5318-5140 SAU CWSP 4.098 4.098 10-5318-5900 ALLOCATED FRINGES 13,986 10-5318-6000 SUPPLIES & SERVICES 1.455 1.45				3,755
10-5318-5140	10-5318-5020	EARLY INTERVENTION SERVICES	ADMINISTRATIVE SALARIES	38,000
10-5318-5900	10-5318-5030		EXTRA HELP SALARIES	6,400
10-5318-6000	10-5318-5140			4,098
10-5318-6180 TRAVEL 1,455 65,394 10-5320-6000 ASSESSMENT FEE (VPAA) SUPPLIES & SERVICES 28,000 10-5400-5015 FINANCIAL AID CLASSIFIED SALARIES 245,667 10-5400-5020 ADMINISTRATIVE SALARIES 106,461 10-5400-5130 FED CWSP 7,490 7,490 10-5400-5900 ALLOCATED FRINGES 125,005 10-5400-6000 SUPPLIES & SERVICES 13,638 10-5400-6180 TRAVEL 2,903 10-5400-6180 STUDENT AID COMPLIANCE ADMINISTRATIVE SALARIES 4,000 10-5450-5900 ALLOCATED FRINGES 1,420 10-5450-5900 ALLOCATED FRINGES 1,420 10-5450-6000 SUPPLIES & SERVICES 146				
10-5320-6000 ASSESSMENT FEE (VPAA) SUPPLIES & SERVICES 28,000				
10-5320-6000 ASSESSMENT FEE (VPAA) SUPPLIES & SERVICES 28,000	10-5318-6180		TRAVEL	1,455
10-5400-5015				65,394
10-5400-5020	10-5320-6000	ASSESSMENT FEE (VPAA)	SUPPLIES & SERVICES	28,000
10-5400-5020	10-5400-5015	FINANCIAL AID	CLASSIFIED SALARIES	245,667
10-5400-5140	10-5400-5020		ADMINISTRATIVE SALARIES	
10-5400-5900	10-5400-5130		FED CWSP	27,499
10-5400-6000	10-5400-5140		SAU CWSP	
10-5400-6180 TRAVEL 2,903 10-5450-5020 STUDENT AID COMPLIANCE ADMINISTRATIVE SALARIES 4,000 10-5450-5900 ALLOCATED FRINGES 1,420 10-5450-6000 SUPPLIES & SERVICES 146 10-5500-5015 ENROLLMENT SERVICES CLASSIFIED SALARIES 134,902 10-5500-5020 ADMINISTRATIVE SALARIES 293,307 10-5500-5030 EXTRA HELP SALARIES 17,000 10-5500-5130 FED CWSP 5,730 10-5500-5140 SAU CWSP 13,489 10-5500-5900 ALLOCATED FRINGES 153,332 10-5500-6000 SUPPLIES & SERVICES 77,186 10-5500-6180 TRAVEL 41,703				
10-5450-5020				
10-5450-5020 STUDENT AID COMPLIANCE ADMINISTRATIVE SALARIES 4,000 10-5450-5900 ALLOCATED FRINGES 1,420 10-5450-6000 SUPPLIES & SERVICES 146 5,566 10-5500-5015 ENROLLMENT SERVICES CLASSIFIED SALARIES 134,902 10-5500-5020 ADMINISTRATIVE SALARIES 293,307 10-5500-5030 EXTRA HELP SALARIES 17,000 10-5500-5130 FED CWSP 5,730 10-5500-5140 SAU CWSP 13,489 10-5500-5900 ALLOCATED FRINGES 153,332 10-5500-6000 SUPPLIES & SERVICES 77,186 10-5500-6180 TRAVEL 41,703	10-5400-6180		TRAVEL	2,903
10-5450-5900 ALLOCATED FRINGES 1,420 10-5450-6000 SUPPLIES & SERVICES 146 5,566 10-5500-5015 ENROLLMENT SERVICES CLASSIFIED SALARIES 134,902 10-5500-5020 ADMINISTRATIVE SALARIES 293,307 10-5500-5030 EXTRA HELP SALARIES 17,000 10-5500-5130 FED CWSP 5,730 10-5500-5140 SAU CWSP 13,489 10-5500-5900 ALLOCATED FRINGES 153,332 10-5500-6000 SUPPLIES & SERVICES 77,186 10-5500-6180 TRAVEL 41,703				528,573
SUPPLIES & SERVICES 146 5,566 10-5500-5015 ENROLLMENT SERVICES CLASSIFIED SALARIES 134,902 10-5500-5020 ADMINISTRATIVE SALARIES 293,307 10-5500-5030 EXTRA HELP SALARIES 17,000 10-5500-5130 FED CWSP 5,730 10-5500-5140 SAU CWSP 13,489 10-5500-5900 ALLOCATED FRINGES 153,332 10-5500-6000 SUPPLIES & SERVICES 77,186 10-5500-6180 TRAVEL 41,703	10-5450-5020	STUDENT AID COMPLIANCE	ADMINISTRATIVE SALARIES	4,000
10-5500-5015 ENROLLMENT SERVICES CLASSIFIED SALARIES 134,902 10-5500-5020 ADMINISTRATIVE SALARIES 293,307 10-5500-5030 EXTRA HELP SALARIES 17,000 10-5500-5130 FED CWSP 5,730 10-5500-5140 SAU CWSP 13,489 10-5500-5900 ALLOCATED FRINGES 153,332 10-5500-6000 SUPPLIES & SERVICES 77,186 10-5500-6180 TRAVEL 41,703	10-5450-5900			
10-5500-5015 ENROLLMENT SERVICES CLASSIFIED SALARIES 134,902 10-5500-5020 ADMINISTRATIVE SALARIES 293,307 10-5500-5030 EXTRA HELP SALARIES 17,000 10-5500-5130 FED CWSP 5,730 10-5500-5140 SAU CWSP 13,489 10-5500-5900 ALLOCATED FRINGES 153,332 10-5500-6000 SUPPLIES & SERVICES 77,186 10-5500-6180 TRAVEL 41,703	10-5450-6000		SUPPLIES & SERVICES	146
10-5500-5020 ADMINISTRATIVE SALARIES 293,307 10-5500-5030 EXTRA HELP SALARIES 17,000 10-5500-5130 FED CWSP 5,730 10-5500-5140 SAU CWSP 13,489 10-5500-5900 ALLOCATED FRINGES 153,332 10-5500-6000 SUPPLIES & SERVICES 77,186 10-5500-6180 TRAVEL 41,703				5,566
10-5500-5030 EXTRA HELP SALARIES 17,000 10-5500-5130 FED CWSP 5,730 10-5500-5140 SAU CWSP 13,489 10-5500-5900 ALLOCATED FRINGES 153,332 10-5500-6000 SUPPLIES & SERVICES 77,186 10-5500-6180 TRAVEL 41,703	10-5500-5015	ENROLLMENT SERVICES	CLASSIFIED SALARIES	134,902
10-5500-5130 FED CWSP 5,730 10-5500-5140 SAU CWSP 13,489 10-5500-5900 ALLOCATED FRINGES 153,332 10-5500-6000 SUPPLIES & SERVICES 77,186 10-5500-6180 TRAVEL 41,703	10-5500-5020		ADMINISTRATIVE SALARIES	293,307
10-5500-5140 SAU CWSP 13,489 10-5500-5900 ALLOCATED FRINGES 153,332 10-5500-6000 SUPPLIES & SERVICES 77,186 10-5500-6180 TRAVEL 41,703			EXTRA HELP SALARIES	17,000
10-5500-5900 ALLOCATED FRINGES 153,332 10-5500-6000 SUPPLIES & SERVICES 77,186 10-5500-6180 TRAVEL 41,703				
10-5500-6000 SUPPLIES & SERVICES 77,186 10-5500-6180 TRAVEL 41,703				
10-5500-6180 TRAVEL 41,703				
736,649	10-5500-6180		TRAVEL	41,703
				736,649

Account #	Department	Account Title	Amount
10-5504-5020 10-5504-5900	UNIVERSITY OUTREACH-TEXARKANA	ADMINISTRATIVE SALARIES ALLOCATED FRINGES	37,399 13,277
			50,676
10-5505-5015 10-5505-5020 10-5505-5140 10-5505-5900 10-5505-6000 10-5505-6060 10-5505-6180	OFFICE OF INTERNATIONAL STU	CLASSIFIED SALARIES ADMINISTRATIVE SALARIES SAU CWSP ALLOCATED FRINGES SUPPLIES & SERVICES MNTCE/SERVICE CONTRACTS TRAVEL	25,268 202,000 7,927 80,680 7,081 20,400 9,215
10-5510-6000	CATALOGS & SCHEDULES	SUPPLIES & SERVICES	10,864
10-5515-6000	PUBLICATIONS	SUPPLIES & SERVICES	36,562
10-5516-6000	MARKETING	SUPPLIES & SERVICES	255,000
10-5550-5020 10-5550-5030 10-5550-5130 10-5550-5140 10-5550-5900 10-5550-6000 10-5550-6180 10-5550-7000	STUDENT SUCCESS	ADMINISTRATIVE SALARIES EXTRA HELP SALARIES FED CWSP SAU CWSP ALLOCATED FRINGES SUPPLIES & SERVICES TRAVEL EQUIPMENT PURCHASES	37,752 890 3,300 3,794 13,471 64,300 2,032 3,880 129,419
10-5560-5030 10-5560-5130 10-5560-5140 10-5560-5900 10-5560-6000	FRESHMEN ORIENTATION (BAM)	EXTRA HELP SALARIES FED CWSP SAU CWSP ALLOCATED FRINGES SUPPLIES & SERVICES	6,000 2,130 2,130 465 27,000
10-5600-5015 10-5600-5020 10-5600-5030 10-5600-5130 10-5600-5140 10-5600-5900 10-5600-6000 10-5600-6180	REGISTRAR	CLASSIFIED SALARIES ADMINISTRATIVE SALARIES EXTRA HELP SALARIES FED CWSP SAU CWSP ALLOCATED FRINGES SUPPLIES & SERVICES TRAVEL	112,804 122,542 1,500 15,952 5,170 83,664 12,600 2,000

SOUTHERN ARKANSAS UNIVERSITY EXPENSE REPORT BY DEPARTMENT, FUNCTION, AND FUND FOR THE YEAR ENDED JUNE 30, 2018

Account #	Department	Account Title	Amount
10-5601-6000 10-5601-6180	REGISTRAR-VETERAN'S ADMIN	SUPPLIES & SERVICES TRAVEL	427 243
			670
10-5610-6000 10-5610-6060	STUDENT DATA IMAGING	SUPPLIES & SERVICES MNTCE/SERVICE CONTRACTS	13,250 23,216
			36,466
10-5611-6000	STUDENT MESSAGING SERVICE	SUPPLIES & SERVICES	8,940
	TOTAL FOR STUDENT SERVICES		4,052,860
10-6001-5015 10-6001-5900	AGENCY TRANSFERS	CLASSIFIED SALARIES ALLOCATED FRINGES	21,827 7,749
			29,576
10-6100-6000 10-6100-6180	BOARD OF TRUSTEES	SUPPLIES & SERVICES TRAVEL	850 1,800
			2,650
10-6110-5015 10-6110-5020 10-6110-5030 10-6110-5130 10-6110-5140 10-6110-5900 10-6110-6000 10-6110-6180	PRESIDENT	CLASSIFIED SALARIES ADMINISTRATIVE SALARIES EXTRA HELP SALARIES FED CWSP SAU CWSP ALLOCATED FRINGES HOUSING ALLOWANCE SUPPLIES & SERVICES TRAVEL	44,187 310,000 600 7,678 6,669 125,783 18,000 11,640 10,137
40 0444 0000	DDECIDENT CONTINCENCY	CURRUES & CERVICES	534,694
10-6111-6000 10-6114-6180	PRESIDENT CONTINGENCY PRESIDENT EMERITUS	SUPPLIES & SERVICES TRAVEL	<u>25,000</u> 3,000
10-6116-6000	EXTERNAL RELATIONS	SUPPLIES & SERVICES	50,000
10 0110 0000		2011 1120 4 021(11020	30,000

Account #	Department	Account Title	Amount
10-6120-5015 10-6120-5020 10-6120-5030 10-6120-5130 10-6120-5140 10-6120-5900 10-6120-6000 10-6120-6180	VP ACADEMIC AFFAIRS	CLASSIFIED SALARIES ADMINISTRATIVE SALARIES EXTRA HELP SALARIES FED CWSP SAU CWSP ALLOCATED FRINGES SUPPLIES & SERVICES TRAVEL	43,418 178,500 1,000 5,271 3,438 78,858 12,745 8,365
			331,595
10-6121-6000	VPAA-CONTINGENCY	SUPPLIES & SERVICES	10,000
10-6122-6000	VPAA-MARKETING	SUPPLIES & SERVICES	5,000
10-6130-5020 10-6130-5900 10-6130-6000 10-6130-6180	VP ADMIN/LEGAL COUNSEL	ADMINISTRATIVE SALARIES ALLOCATED FRINGES SUPPLIES & SERVICES TRAVEL	134,276 47,668 3,395 3,733
			189,072
10-6131-6000	VP ADMIN (CONTINGENCY)	SUPPLIES & SERVICES	4,850
10-6135-5015 10-6135-5020 10-6135-5900 10-6135-6000 10-6135-6180	VP FINANCE	CLASSIFIED SALARIES ADMINISTRATIVE SALARIES ALLOCATED FRINGES SUPPLIES & SERVICES TRAVEL	29,253 132,813 57,533 3,000 4,000
10-6136-6000	VP FINANCE (CONTINGENCY)	SUPPLIES & SERVICES	6,500
10-6140-5015 10-6140-5020 10-6140-5900 10-6140-6000 10-6140-6180	VP STUDENT AFFAIRS	CLASSIFIED SALARIES ADMINISTRATIVE SALARIES ALLOCATED FRINGES SUPPLIES & SERVICES TRAVEL	113,666 134,705 88,172 10,116 4,862
			351,521
10-6141-6000	VP STUD AFFAIRS (CONTINGENCY)	SUPPLIES & SERVICES	17,379
10-6160-5020 10-6160-5900 10-6160-6000 10-6160-6180	INSTITUTIONAL RESEARCH	ADMINISTRATIVE SALARIES ALLOCATED FRINGES SUPPLIES & SERVICES TRAVEL	65,000 23,075 3,733 4,000 95,808
10-6175-6000	INSTITUTIONAL MEMBERSHIP	SUPPLIES & SERVICES	78,510
			<u> </u>

Account #	Department	Account Title	Amount
10-6180-5130 10-6180-5140 10-6180-6000	OVERSTREET	FED CWSP SAU CWSP SUPPLIES & SERVICES	9,811 9,811 5,000
			24,622
10-6190-6000	LEGAL/COLLECTIONS	SUPPLIES & SERVICES	50,000
10-6195-6000	OFFICIAL FUNCTIONS	SUPPLIES & SERVICES	10,137
10-6198-6000	STAFF SENATE	SUPPLIES & SERVICES	400
10-6200-5015 10-6200-5020 10-6200-5130 10-6200-5140 10-6200-5900 10-6200-6000 10-6200-6180	OFFICE OF ACCOUNTING	CLASSIFIED SALARIES ADMINISTRATIVE SALARIES FED CWSP SAU CWSP ALLOCATED FRINGES SUPPLIES & SERVICES TRAVEL	291,250 134,000 2,521 2,292 150,964 15,000 8,000
10-6205-6000	BAD DEBTS	SUPPLIES & SERVICES	290,000
10-6230-6000	VISA/MASTERCARD	SUPPLIES & SERVICES	180,000
10-6300-5015 10-6300-5020 10-6300-5030 10-6300-5130 10-6300-5140 10-6300-5900 10-6300-6000 10-6300-6180 10-6300-7000	HUMAN RESOURCES	CLASSIFIED SALARIES ADMINISTRATIVE SALARIES EXTRA HELP SALARIES FED CWSP SAU CWSP ALLOCATED FRINGES SUPPLIES & SERVICES TRAVEL EQUIPMENT PURCHASES	28,165 54,743 10,000 6,512 6,512 30,207 5,990 2,000 20,000
			164,129
10-6305-5015 10-6305-5020 10-6305-5130 10-6305-5140 10-6305-5900 10-6305-6000 10-6305-6180	PURCHASING/PAYROLL	CLASSIFIED SALARIES ADMINISTRATIVE SALARIES FED CWSP SAU CWSP ALLOCATED FRINGES SUPPLIES & SERVICES TRAVEL	134,764 52,000 6,388 2,130 66,301 16,000 3,000
10-6310-6000 10-6310-6060	TELEPHONE	SUPPLIES & SERVICES MNTCE/SERVICE CONTRACTS	12,125 35,275
.0 0010 0000		SE/SERVICE CONTINUOTO	47,400

Account #	Department	Account Title	Amount
10-6312-5015 10-6312-5030 10-6312-5130 10-6312-5140 10-6312-5900 10-6312-6000	TELEPHONE - ENROLLMENT	CLASSIFIED SALARIES EXTRA HELP SALARIES FED CWSP SAU CWSP ALLOCATED FRINGES SUPPLIES & SERVICES	19,829 2,900 1,146 3,438 7,264 3,188
			37,765
10-6320-5015 10-6320-5130 10-6320-5140 10-6320-5900 10-6320-6000 10-6320-6460	MOTOR POOL	CLASSIFIED SALARIES FED CWSP SAU CWSP ALLOCATED FRINGES SUPPLIES & SERVICES INSURANCE	37,832 1,004 1,330 13,430 10,177 54,684
			118,457
10-6321-6000	MOTOR POOL-COST ALLOCATION	SUPPLIES & SERVICES	(40,000)
10-6330-5015 10-6330-5020 10-6330-5030 10-6330-5130 10-6330-5140 10-6330-5900 10-6330-6000 10-6330-6005 10-6330-6180 10-6330-8100	UNIVERSITY POLICE	CLASSIFIED SALARIES ADMINISTRATIVE SALARIES EXTRA HELP SALARIES FED CWSP SAU CWSP ALLOCATED FRINGES SUPPLIES & SERVICES OTHER SUPPLIES TRAVEL INTRAFUND TRANSFERS	308,597 78,107 14,950 13,750 2,865 138,439 26,210 15,000 7,954 (19,124)
10-6331-5015 10-6331-5900 10-6331-7000 10-6331-8100	POLICE - PUBLIC SAFETY FEE	CLASSIFIED SALARIES ALLOCATED FRINGES EQUIPMENT PURCHASES INTRAFUND TRANSFERS	34,000 12,070 25,165 19,124 90,359
10-6340-6460	GENERAL INSURANCE	INSURANCE	40,000
10-6345-6000 10-6345-6180	STAFF RECRUITMENT	SUPPLIES & SERVICES TRAVEL	12,940 3,317
			16,257
10-6350-6000	STAFF DEVELOPMENT	SUPPLIES & SERVICES	4,608

10-6400-5015	Account #	Department	Account Title	Amount
10-6410-5015 ALUMNI	10-6400-5020 10-6400-5900 10-6400-6000	ADMINISTRATIVE TECHNOLOGY	ADMINISTRATIVE SALARIES ALLOCATED FRINGES SUPPLIES & SERVICES	42,213 30,759 10,699
10-6410-5020 ADMINISTRATIVE SALARIES 121,264 10-6410-5130 FED CWSP 5,157 10-6410-5140 SAU CWSP 2,2779 10-6410-6000 ALLOCATED FRINGES 49,742 10-6410-6000 SUPPLIES & SERVICES 19,812 10-6410-6180 TRAVEL 5,820 10-6411-6000 ALUMNI/DEVELOPMENT PUBLICATION SUPPLIES & SERVICES 56,190 10-6420-5015 SAU FOUNDATION CLASSIFIED SALARIES 74,674 10-6420-5020 ADMINISTRATIVE SALARIES 74,674 10-6420-5140 SAU CWSP 1,720 10-6420-5140 SAU CWSP 1,720 10-6420-6180 TRAVEL 2,000 10-6421-5015 DEVELOPMENT CLASSIFIED SALARIES 333,363 10-6421-5020 ADMINISTRATIVE SALARIES 333,363 10-6421-5140 SAU CWSP 2,130 10-6421-6180 TRAVEL 22,000 10-6430-6100 SUPPLIES & SERVICES 573 10-6430-6100 SUPPLIES & SERVICES 12,691 1				279,070
10-6411-6000 ALUMNI/DEVELOPMENT PUBLICATION SUPPLIES & SERVICES 56,190	10-6410-5020 10-6410-5130 10-6410-5140 10-6410-5900 10-6410-6000	ALUMNI	ADMINISTRATIVE SALARIES FED CWSP SAU CWSP ALLOCATED FRINGES SUPPLIES & SERVICES	121,264 5,157 2,779 49,742 19,812
10-6420-5015 SAU FOUNDATION CLASSIFIED SALARIES 34,816				223,429
10-6420-5020	10-6411-6000	ALUMNI/DEVELOPMENT PUBLICATION	SUPPLIES & SERVICES	56,190
10-6421-5015 DEVELOPMENT CLASSIFIED SALARIES 22,000 10-6421-5020 ADMINISTRATIVE SALARIES 333,363 10-6421-5130 FED CWSP 2,130 10-6421-5140 SAU CWSP 2,130 10-6421-5900 ALLOCATED FRINGES 126,154 10-6421-6000 SUPPLIES & SERVICES 52,000 10-6421-6180 TRAVEL 22,000 10-6430-5130 MEDIA RELATIONS FED CWSP 573 10-6430-5140 SAU CWSP 573 10-6430-6000 SUPPLIES & SERVICES 12,691	10-6420-5020 10-6420-5130 10-6420-5140 10-6420-5900	SAU FOUNDATION	ADMINISTRATIVE SALARIES FED CWSP SAU CWSP ALLOCATED FRINGES	74,674 2,406 1,720 38,869
10-6421-5020				154,485
10-6430-5130 MEDIA RELATIONS FED CWSP 573 10-6430-5140 SAU CWSP 573 10-6430-6000 SUPPLIES & SERVICES 12,691	10-6421-5020 10-6421-5130 10-6421-5140 10-6421-5900 10-6421-6000	DEVELOPMENT	ADMINISTRATIVE SALARIES FED CWSP SAU CWSP ALLOCATED FRINGES SUPPLIES & SERVICES	333,363 2,130 2,130 126,154 52,000 22,000
10-6430-5140 SAU CWSP 573 10-6430-6000 SUPPLIES & SERVICES 12,691				559,777
13,837	10-6430-5140	MEDIA RELATIONS	SAU CWSP	573
				13,837

SOUTHERN ARKANSAS UNIVERSITY

EXPENSE REPORT

Account #	Department	Account Title	Amount
10-6439-5015 10-6439-5020 10-6439-5130 10-6439-5140 10-6439-5900 10-6439-6000 10-6439-6180	COMMUNICATIONS (WEB)	CLASSIFIED SALARIES ADMINISTRATIVE SALARIES FED CWSP SAU CWSP ALLOCATED FRINGES SUPPLIES & SERVICES TRAVEL	24,200 66,000 2,980 2,865 32,021 4,500 3,956
			136,522
10-6440-5015 10-6440-5020 10-6440-5900 10-6440-6000 10-6440-6180	COMMUNICATIONS CENTER	CLASSIFIED SALARIES ADMINISTRATIVE SALARIES ALLOCATED FRINGES SUPPLIES & SERVICES TRAVEL	51,125 197,775 88,360 1,198 2,953
			341,411
10-6442-5030 10-6442-5130 10-6442-5140 10-6442-5900 10-6442-6000	COPY CENTER	EXTRA HELP SALARIES FED CWSP SAU CWSP ALLOCATED FRINGES SUPPLIES & SERVICES	12,127 7,208 6,704 940 74,500
			101,479
10-6443-6000	COPY CENTER-COST ALLOCATION	SUPPLIES & SERVICES	(300,000)
10-6444-6000	UNIVERSITY STORE	SUPPLIES & SERVICES	12,901
10-6445-5130 10-6445-5140 10-6445-6000	WORD PROCESSING	FED CWSP SAU CWSP SUPPLIES & SERVICES	1,146 1,146 922
			3,214
10-6446-5130 10-6446-6000	SATELLITE COPIERS	FED CWSP SUPPLIES & SERVICES	1,834 45,440
			47,274
10-6449-6000	BUSINESS CARDS	SUPPLIES & SERVICES	922
10-6450-5030 10-6450-5900 10-6450-6000 10-6450-8300	COMMENCEMENT	EXTRA HELP SALARIES ALLOCATED FRINGES SUPPLIES & SERVICES INTERFUND TRANSFERS	1,265 98 90,000 5,000 96,363
	TOTAL FOR INSTITUTIONAL SUPPORT		6,194,120

Account #	Department	Account Title	Amount
10-7100-5015 10-7100-5020 10-7100-5030 10-7100-5130 10-7100-5140 10-7100-6900 10-7100-6180	PLANT ADMINISTRATION	CLASSIFIED SALARIES ADMINISTRATIVE SALARIES EXTRA HELP SALARIES FED CWSP SAU CWSP ALLOCATED FRINGES SUPPLIES & SERVICES TRAVEL	112,815 253,241 17,800 6,381 5,288 131,329 14,550 3,090
			544,494
10-7102-6000	ALLOCATED TO ATHLETICS	SUPPLIES & SERVICES	(125,000)
10-7105-6460	PROPERTY INSURANCE	INSURANCE	219,117
10-7106-6460	ALLOCATED INSURANCE	INSURANCE	(81,656)
10-7200-5020 10-7200-5030 10-7200-5900 10-7200-6000 10-7200-6180	BUILDING MAINT.	ADMINISTRATIVE SALARIES EXTRA HELP SALARIES ALLOCATED FRINGES SUPPLIES & SERVICES TRAVEL	44,028 45,000 19,117 128,616 370
			237,131
10-7201-6060	BLDG MNTCE-SERVICE CONTRACTS	MNTCE/SERVICE CONTRACTS	144,567
10-7205-6000 10-7205-8200	CAP IMPROVE/RESERVES	SUPPLIES & SERVICES M & O TRANSFER	200,000 82,945
			282,945
10-7210-5015 10-7210-5130 10-7210-5140 10-7210-5900 10-7210-6000	CARPENTRY SHOP	CLASSIFIED SALARIES FED CWSP SAU CWSP ALLOCATED FRINGES SUPPLIES & SERVICES	150,871 2,487 2,232 53,559 29,566
			238,715
10-7215-5015 10-7215-5130 10-7215-5140 10-7215-5900 10-7215-6000	ELECTRICAL SHOP	CLASSIFIED SALARIES FED CWSP SAU CWSP ALLOCATED FRINGES SUPPLIES & SERVICES	68,927 1,800 1,791 24,469 39,955

BY DEPARTMENT, FUNCTION, AND FUND

FOR THE YEAR ENDED JUNE 30, 2018

Account #	Department	Account Title	Amount
10-7220-5130	HVAC SHOP	FED CWSP	1,376
10-7220-5140		SAU CWSP	1,482
10-7220-6000		SUPPLIES & SERVICES	41,734
10-7220-6060		MNTCE/SERVICE CONTRACTS	375,955
			420,547
10-7225-5015	PAINT SHOP	CLASSIFIED SALARIES	79,300
10-7225-5130		FED CWSP	2,803
10-7225-5140		SAU CWSP	3,584
10-7225-5900		ALLOCATED FRINGES	28,152
10-7225-6000		SUPPLIES & SERVICES	14,853
			128,692
10-7230-5015	PLUMBING SHOP	CLASSIFIED SALARIES	69,519
10-7230-5130		FED CWSP	1,800
10-7230-5140		SAU CWSP	664
10-7230-5900		ALLOCATED FRINGES	24,679
10-7230-6000		SUPPLIES & SERVICES	21,910
			118,572
10-7300-5015	CUSTODIAL	CLASSIFIED SALARIES	60,369
10-7300-5030		EXTRA HELP SALARIES	3,427
10-7300-5130		FED CWSP	3,936
10-7300-5140		SAU CWSP	2,821
10-7300-5900		ALLOCATED FRINGES	21,697
10-7300-6000		SUPPLIES & SERVICES	18,269
10-7300-6060		MNTCE/SERVICE CONTRACTS	1,292,604
			1,403,123
10-7400-6000	UTILITIES	SUPPLIES & SERVICES	21,437
10-7400-6060		MNTCE/SERVICE CONTRACTS	31,200
10-7400-6451		ELECTRIC	1,326,816
10-7400-6452		GAS	441,753
10-7400-6453		WATER	180,192
10-7400-6454		SOLID WASTE	44,494
10-7400-6455		WASTEWATER	141,184
10-7400-6610		PRINCIPAL ON DEBT RETIREMENT	21,000
			2,208,076
10-7402-6450	ALLOCATED UTILITIES	ALLOCATED UTILITIES	(600,000)
10-7405-6610	PERFORMANCE CONTRACTING	PRINCIPAL ON DEBT RETIREMENT	95,101
10-7405-6620		INTEREST ON DEBT RETIREMENT	18,117
10-7405-6630		PAYING AGENT FEE ON DEBT RET.	1,200
			114,418

SOUTHERN ARKANSAS UNIVERSITY EXPENSE REPORT BY DEPARTMENT, FUNCTION, AND FUND

FOR THE YEAR ENDED JUNE 30, 2018

Account #	Department	Account Title	Amount
10-7500-5015 10-7500-5030 10-7500-5130 10-7500-5140 10-7500-5900 10-7500-6000 10-7500-6005	GROUNDS MAINT.	CLASSIFIED SALARIES EXTRA HELP SALARIES FED CWSP SAU CWSP ALLOCATED FRINGES SUPPLIES & SERVICES OTHER SUPPLIES	240,224 2,670 8,839 8,304 85,486 19,594 6,200
			371,317
10-7501-5130 10-7501-5140	LITTER CONTROL	FED CWSP SAU CWSP	12,105 8,615
			20,720
10-7502-5130 10-7502-5140	SPECIAL GROUNDS MAINT	FED CWSP SAU CWSP	11,458 18,010
			29,468
10-7503-6000	PEST CONTROL	SUPPLIES & SERVICES	15,506
10-7504-6000 10-7504-7000	LANDSCAPING	SUPPLIES & SERVICES EQUIPMENT PURCHASES	6,000 12,000
			18,000
10-7505-6000	SAFETY/SPECIAL PROJECTS	SUPPLIES & SERVICES	77,415
	TOTAL FOR MAINTENANCE & OPERATIO	N	5,923,109
10-8000-6800	ACADEMIC SCHOLARSHIP	SCHOLARSHIPS & WAIVERS	5,325,800
10-8001-6800	ACADEMIC SCHOLARSHIPS II	SCHOLARSHIPS & WAIVERS	12,000
10-8032-6800	CHALLENGE SUPPLEMENT	SCHOLARSHIPS & WAIVERS	219,000
10-8100-6800	MUSIC SCHOLARSHIPS	SCHOLARSHIPS & WAIVERS	114,100
10-8102-6800	BAND SCHOLARSHIPS	SCHOLARSHIPS & WAIVERS	451,300
10-8110-6800	THEATRE SCHOLARSHIPS	SCHOLARSHIPS & WAIVERS	66,000
10-8120-6800	ART SCHOLARSHIPS	SCHOLARSHIPS & WAIVERS	9,000
10-8130-6800	AGRICULTURE SCHOLARSHIPS	SCHOLARSHIPS & WAIVERS	105,000
10-8200-6800	OVER 60 WAIVERS	SCHOLARSHIPS & WAIVERS	53,882
10-8209-6800	LA PARISH WAIVER	SCHOLARSHIPS & WAIVERS	381,200

SOUTHERN ARKANSAS UNIVERSITY EXPENSE REPORT BY DEPARTMENT, FUNCTION, AND FUND FOR THE YEAR ENDED JUNE 30, 2018

Account #	Department	Account Title	Amount
10-8210-6800	OUT-OF-STATE WAIVERS	SCHOLARSHIPS & WAIVERS	1,038,895
10-8211-6800	ARKANSAS TAX WAIVERS	SCHOLARSHIPS & WAIVERS	7,114
10-8212-6800	MILITARY WAIVERS	SCHOLARSHIPS & WAIVERS	17,300
10-8217-6800	HIGH SCHOOL WAIVERS	SCHOLARSHIPS & WAIVERS	609,800
10-8218-6800	BOWIE COUNTY WAIVER	SCHOLARSHIPS & WAIVERS	683,600
10-8220-6800	ALUMNI WAIVER	SCHOLARSHIPS & WAIVERS	10,725
10-8300-6800	STUDENT LEADERSHIP SCHOLARSHIP	SCHOLARSHIPS & WAIVERS	122,700
10-8320-6800	COMMUNITY COLLEGE SCHOLARSHIP	SCHOLARSHIPS & WAIVERS	328,800
10-8321-6800	TRANSFER SCHOLARSHIPS	SCHOLARSHIPS & WAIVERS	180,000
10-8330-6800	NON-TRADITIONAL SCHOLARSHIPS	SCHOLARSHIPS & WAIVERS	45,000
10-8335-6800	DEPARTMENTAL SCHOLARSHIPS	SCHOLARSHIPS & WAIVERS	100,000
10-8340-6800	RECRUITMENT SCHOLARSHIP	SCHOLARSHIPS & WAIVERS	10,000
10-8345-6800	RECRUITMENT/RETENTION SCHOL	SCHOLARSHIPS & WAIVERS	10,000
	TOTAL FOR SCHOLARSHIPS & WAIVERS		9,901,216
10-9904-6610 10-9904-6620 10-9904-6630	2007 BOND ISSUE	PRINCIPAL ON DEBT RETIREMENT INTEREST ON DEBT RETIREMENT PAYING AGENT FEE ON DEBT RET.	315,000 533,059 4,200 852,259
10-9908-6610	STATE REVOLVING LOAN	PRINCIPAL ON DEBT RETIREMENT	159,667
10-9913-6610 10-9913-6620 10-9913-6630	2013 BOND ISSUE (SERIES A)	PRINCIPAL ON DEBT RETIREMENT INTEREST ON DEBT RETIREMENT PAYING AGENT FEE ON DEBT RET.	210,000 207,532 2,600
10-9914-6610 10-9914-6620 10-9914-6630	2013 BOND ISSUE (SERIES B)	PRINCIPAL ON DEBT RETIREMENT INTEREST ON DEBT RETIREMENT PAYING AGENT FEE ON DEBT RET.	20,000 27,395 650
			48,045

Account #	Department	Account Title	Amount
10-9915-6610 10-9915-6620 10-9915-6630	2015 BOND ISSUE	PRINCIPAL ON DEBT RETIREMENT INTEREST ON DEBT RETIREMENT PAYING AGENT FEE ON DEBT RET.	215,000 242,900 1,750
10 00 10 0000		TATING AGENT LE GALDEST AET.	459,650
10-9917-6620 10-9917-6630	2016B BOND ISSUE	INTEREST ON DEBT RETIREMENT PAYING AGENT FEE ON DEBT RET.	197,049 3,941
			200,990
10-9995-6004	DEBT SERVICE	ACCOUNTING/PROFESSIONAL FEES	35,000
10-9918-6610 10-9918-6620 10-9918-6630	PRESIDENTS HOME LOAN	PRINCIPAL ON DEBT RETIREMENT INTEREST ON DEBT RETIREMENT PAYING AGENT FEE ON DEBT RET.	40,015 1,801 684
			42,500
	TOTAL FOR DEBT SERVICE		2,218,243
TOTAL FOR C	URRENT E & G		\$ 55,113,664
20-1010-5015 20-1010-5020 20-1010-5025 20-1010-5130 20-1010-5140 20-1010-5900 20-1010-6000 20-1010-6180 20-1010-6460 20-1010-8300	ATHLETIC ADMINISTRATION	CLASSIFIED SALARIES ADMINISTRATIVE SALARIES GRADUATE ASSISTANTS FED CWSP SAU CWSP ALLOCATED FRINGES SUPPLIES & SERVICES TRAVEL INSURANCE INTERFUND TRANSFERS	\$ 99,954 231,641 152,205 68,749 103,122 117,716 10,215 9,000 80,000 (1,304,748)
20-1011-5020 20-1011-5900 20-1011-6000 20-1011-6180	SPORTS INFORMATION	ADMINISTRATIVE SALARIES ALLOCATED FRINGES SUPPLIES & SERVICES TRAVEL	47,480 16,855 4,725 4,000
20-1012-5020 20-1012-5900 20-1012-6000 20-1012-6180 20-1012-6800	FOOTBALL	ADMINISTRATIVE SALARIES ALLOCATED FRINGES SUPPLIES & SERVICES TRAVEL SCHOLARSHIPS & WAIVERS	167,220 59,363 69,050 53,000 487,920

Account #	Department	Account Title	Amount
20-1013-5020 20-1013-5900 20-1013-6000 20-1013-6180 20-1013-6800	MEN'S BASKETBALL	ADMINISTRATIVE SALARIES ALLOCATED FRINGES SUPPLIES & SERVICES TRAVEL SCHOLARSHIPS & WAIVERS	53,504 18,994 19,950 51,400 133,480
			277,328
20-1014-5020 20-1014-5030 20-1014-5900 20-1014-6000 20-1014-6180 20-1014-6800	BASEBALL	ADMINISTRATIVE SALARIES EXTRA HELP SALARIES ALLOCATED FRINGES SUPPLIES & SERVICES TRAVEL SCHOLARSHIPS & WAIVERS	69,360 10,000 25,398 31,100 40,000 117,980
			293,838
20-1016-5020 20-1016-5900 20-1016-6000 20-1016-6180 20-1016-6800	WOMEN'S BASKETBALL	ADMINISTRATIVE SALARIES ALLOCATED FRINGES SUPPLIES & SERVICES TRAVEL SCHOLARSHIPS & WAIVERS	51,890 18,421 19,950 51,400 133,480
			275,141
20-1017-5020 20-1017-5900 20-1017-6000 20-1017-6180 20-1017-6800	VOLLEYBALL	ADMINISTRATIVE SALARIES ALLOCATED FRINGES SUPPLIES & SERVICES TRAVEL SCHOLARSHIPS & WAIVERS	20,400 7,242 12,525 19,950 114,480
20-1018-5020 20-1018-5900	TENNIS	ADMINISTRATIVE SALARIES ALLOCATED FRINGES	20,000 7,100
			27,100
20-1019-5020 20-1019-5900 20-1019-6000 20-1019-6180 20-1019-6800	MEN'S GOLF	ADMINISTRATIVE SALARIES ALLOCATED FRINGES SUPPLIES & SERVICES TRAVEL SCHOLARSHIPS & WAIVERS	9,062 3,217 7,300 11,000 25,000
			55,579
20-1020-5020 20-1020-5900 20-1020-6000 20-1020-6180	ATHLETIC TRAINER	ADMINISTRATIVE SALARIES ALLOCATED FRINGES SUPPLIES & SERVICES TRAVEL	55,451 19,685 20,350 6,500
			101,986

Account #	Department	Account Title	Amount
20-1021-6000	ATHLETIC TRAINER-MEDICAL	SUPPLIES & SERVICES	24,800
20-1022-5020 20-1022-5900 20-1022-6000 20-1022-6180 20-1022-6460 20-1022-7000	RODEO	ADMINISTRATIVE SALARIES ALLOCATED FRINGES SUPPLIES & SERVICES TRAVEL INSURANCE SCHOLARSHIPS & WAIVERS EQUIPMENT PURCHASES	16,220 5,758 12,125 44,500 1,000 83,300 13,580
			176,483
20-1023-5020 20-1023-5900 20-1023-6000 20-1023-6180 20-1023-6800	MEN'S CROSS COUNTRY/TRACK	ADMINISTRATIVE SALARIES ALLOCATED FRINGES SUPPLIES & SERVICES TRAVEL SCHOLARSHIPS & WAIVERS	33,352 11,840 18,925 25,000 42,000
20-1025-6000	CONCESSIONS	SUPPLIES & SERVICES	15,520
20-1027-5020 20-1027-5900 20-1027-6000 20-1027-6180 20-1027-6800	SOFTBALL	ADMINISTRATIVE SALARIES ALLOCATED FRINGES SUPPLIES & SERVICES TRAVEL SCHOLARSHIPS & WAIVERS	71,420 25,354 31,325 61,600 117,980
20-1029-5020 20-1029-5900 20-1029-6000 20-1029-6180 20-1029-6800 20-1029-7000	WOMEN'S CROSS COUNTRY/TRACK	ADMINISTRATIVE SALARIES ALLOCATED FRINGES SUPPLIES & SERVICES TRAVEL SCHOLARSHIPS & WAIVERS EQUIPMENT PURCHASES	33,352 11,840 18,925 27,000 42,000 10,000
20-1030-6000 20-1030-6180	ATHLETIC RECRUITING	SUPPLIES & SERVICES TRAVEL	2,910 2,700
			5,610
20-1032-5020 20-1032-5900 20-1032-6000 20-1032-6180 20-1032-6800	WOMEN'S GOLF	ADMINISTRATIVE SALARIES ALLOCATED FRINGES SUPPLIES & SERVICES TRAVEL SCHOLARSHIPS & WAIVERS	9,062 3,217 7,300 11,000 25,000
			55,579
20-1034-6180	POST SEASON PLAY	TRAVEL	48,000

SOUTHERN ARKANSAS UNIVERSITY

EXPENSE REPORT

Account #	Department	Account Title	Amount
20-1050-6000	ATHLETIC ALLOCATION	SUPPLIES & SERVICES	125,000
	TOTAL FOR INTERCOLLEGIATE AT	THLETICS	2,715,941
20-2000-5015	STUDENT HOUSING	CLASSIFIED SALARIES	27,923
20-2000-5020		ADMINISTRATIVE SALARIES	328,241
20-2000-5025		GRADUATE ASSISTANTS	39,920
20-2000-5030		EXTRA HELP SALARIES	77,000
20-2000-5130		FED CWSP	18,195
20-2000-5140		SAU CWSP	11,962
20-2000-5900		ALLOCATED FRINGES	132,406
20-2000-6000		SUPPLIES & SERVICES	9,842
20-2000-6005		OTHER SUPPLIES	100,000
20-2000-6015		CONTRIBUTION	205,177
20-2000-6180		TRAVEL	11,879
20-2000-6800		SCHOLARSHIPS & WAIVERS	487,134
20-2000-7000		EQUIPMENT PURCHASES	200,000
20-2000-8300		INTERFUND TRANSFERS	25,000
			1,674,679
20-2001-6000	UNIVERSITY COURT	SUPPLIES & SERVICES	4,850
20-2001-6060		MNTCE/SERVICE CONTRACTS	103,620
20-2001-6451		ELECTRIC	24,218
20-2001-6453		WATER	7,200
20-2001-6456		CABLE	7,000
			146,888
20-2009-5130	UNIVERSITY HALL	FED CWSP	34,376
20-2009-5140		SAU CWSP	16,035
20-2009-6000		SUPPLIES & SERVICES	10,000
20-2009-8200		M & O TRANSFER	43,750
			104,161
20-2010-5130	HONORS HALL-NORTH	FED CWSP	15,658
20-2010-5130	HONORS HALL-NORTH	SAU CWSP	13,810
20-2010-6000		SUPPLIES & SERVICES	1,789
20-2010-6900		UTIL & INS ALLOCATION	59,600
			90,857
20-2011-5130	GREENE HALL	FED CWSP	24,845
20-2011-5130	ONLENE HALL	SAU CWSP	15,373
20-2011-6000		SUPPLIES & SERVICES	2,382
20-2011-6900		UTIL & INS ALLOCATION	76,601
			119,201

Account #	Department	Account Title	Amount
20-2012-5130 20-2012-5140 20-2012-6000	TALBOT HALL	FED CWSP SAU CWSP SUPPLIES & SERVICES	28,405 20,067 2,382
20-2012-6900		UTIL & INS ALLOCATION	76,601 127,455
20 2012 5120	TALLEY HALL	FED CWSP	
20-2013-5130 20-2013-5140	TALLEY HALL	SAU CWSP	24,346 17,147
20-2013-5140		SUPPLIES & SERVICES	2,382
20-2013-6900		UTIL & INS ALLOCATION	76,601
			120,476
20-2014-5130	HONORS HALL-SOUTH	FED CWSP	25,539
20-2014-5140		SAU CWSP	34,613
20-2014-6000		SUPPLIES & SERVICES	1,922
20-2014-6900		UTIL & INS ALLOCATION	34,152
			96,226
20-2015-5130	BUSSEY HALL	FED CWSP	28,076
20-2015-5140		SAU CWSP	16,907
20-2015-6000		SUPPLIES & SERVICES	2,382
20-2015-6900		UTIL & INS ALLOCATION	89,405
			136,770
20-2016-5130	HARROD HALL	FED CWSP	29,015
20-2016-5140		SAU CWSP	15,968
20-2016-6000 20-2016-6900		SUPPLIES & SERVICES UTIL & INS ALLOCATION	2,382 68,254
			115,619
20-2018-6000	RESIDENCE HALL-D. ALLEN	SUPPLIES & SERVICES	260,270
20-2019-5130	FINCHER HALL	FED CWSP	20,967
20-2019-5140		SAU CWSP	26,304
20-2019-6000		SUPPLIES & SERVICES	2,382
20-2019-6900		UTIL & INS ALLOCATION	57,721
			107,374
20-2027-5130	EICHENBERGER HALL	FED CWSP	24,692
20-2027-5140		SAU CWSP	21,291
20-2027-6000		SUPPLIES & SERVICES	2,500
			48,483

BY DEPARTMENT, FUNCTION, AND FUND

FOR THE YEAR ENDED JUNE 30, 2018

Account #	Department	Account Title	Amount
20-2028-5130 20-2028-5140 20-2028-6000 20-2028-8200	WEST HALL	FED CWSP SAU CWSP SUPPLIES & SERVICES M & O TRANSFER	24,692 21,291 2,500 30,470
			78,953
20-2030-5130	UNIVERSITY VILLAGE	FED CWSP	9,740
20-2030-5140		SAU CWSP	9,740
20-2030-6000		SUPPLIES & SERVICES	20,000
20-2030-6008		BUILDING/GROUNDS EXPENSES	49,500
20-2030-6060		MNTCE/SERVICE CONTRACTS	30,000
20-2030-6800		SCHOLARSHIPS & WAIVERS	25,200
20-2030-6900		UTIL & INS ALLOCATION	167,550
			311,730
20-2034-6000	RH CABLE TV	SUPPLIES & SERVICES	120,000
	TOTAL FOR STUDENT HOUSING		3,659,142
20 2011 6000	EACH I TV HOUSING	SUPPLIES & SERVICES	2 070
20-3011-6000 20-3011-6900	FACULTY HOUSING	UTIL & INS ALLOCATION	3,870 4,632
	TOTAL FOR FACULTY HOUSING		8,502
20 4044 0000	CAFETERIA	CURRUES & CERVICES	25.000
20-4011-6000 20-4011-6900	CAFETERIA	SUPPLIES & SERVICES UTIL & INS ALLOCATION	25,000
20-4011-0900		OTIL & INS ALLOCATION	26,325
			51,325
20-4012-6000	FOOD SERVICE-CONTRACT	SUPPLIES & SERVICES	2,656,838
20-4016-8300	VENDING-COKE/PEPSI	INTERFUND TRANSFERS	15,600
	TOTAL FOR FOOD SERVICE		2,723,763
20-5021-5015	REYNOLDS CENTER	CLASSIFIED SALARIES	25,732
20-5021-5020		ADMINISTRATIVE SALARIES	47,479
20-5021-5030		EXTRA HELP SALARIES	795
20-5021-5130		FED CWSP	35,153
20-5021-5140		SAU CWSP	24,995
20-5021-5900		ALLOCATED FRINGES	26,052
20-5021-6000		SUPPLIES & SERVICES	9,215
20-5021-6180		TRAVEL	2,329
20-5021-6900		UTIL & INS ALLOCATION	3,594
			175,344

Account #	Department	Account Title	Amount
20-5030-5020 20-5030-5030 20-5030-5130	STORY ARENA	ADMINISTRATIVE SALARIES EXTRA HELP SALARIES FED CWSP	40,000 2,500 2,130
20-5030-5140 20-5030-5900		SAU CWSP ALLOCATED FRINGES	5,323 14,394
20-5030-6000		SUPPLIES & SERVICES	10,000
20-5030-6005		OTHER SUPPLIES	9,000
			83,347
20-5114-5130	INTERNATIONAL STUDENTS CENTER	FED CWSP	2,846
20-5114-5140		SAU CWSP	3,876
20-5114-6000		SUPPLIES & SERVICES	9,961
20-5114-6060		MNTCE/SERVICE CONTRACTS	4,000
20-5114-6451		ELECTRIC	3,700
20-5114-6452 20-5114-6453		GAS WATER	2,100 800
			27,283
20-5115-5025	BRUCE CENTER ACTIVITY CENTER	GRADUATE ASSISTANTS	13,280
20-5115-5130	BROOL GERTER AGTIVITY GERTER	FED CWSP	9,740
20-5115-5140		SAU CWSP	8,537
20-5115-6000		SUPPLIES & SERVICES	4,709
			36,266
20-5116-6000	MULERIDER SPORTS CLUB	SUPPLIES & SERVICES	2,304
	TOTAL FOR STUDENT ACTIVITIES		324,544
	DOGUCTODE		
20-6011-6900	BOOKSTORE	UTIL & INS ALLOCATION	9,525
	TOTAL FOR BOOKSTORE		9,525
20-7011-5015	POST OFFICE	CLASSIFIED SALARIES	41,237
20-7011-5030	1 301 311 102	EXTRA HELP SALARIES	15,000
20-7011-5130		FED CWSP	15,968
20-7011-5140		SAU CWSP	9,581
20-7011-5900		ALLOCATED FRINGES	15,802
20-7011-6000		SUPPLIES & SERVICES	131,000
20-7011-6060		MNTCE/SERVICE CONTRACTS	9,236
20-7011-6180		TRAVEL	500
20-7011-6900		UTIL & INS ALLOCATION	3,125
	TOTAL FOR POST OFFICE		241,449

SOUTHERN ARKANSAS UNIVERSITY

EXPENSE REPORT

Account #	Department	Account Title	Amount
20-8011-5015 20-8011-5020 20-8011-5030 20-8011-5130 20-8011-5140 20-8011-5900 20-8011-6000 20-8011-6180 20-8011-6900 20-8011-7000	HEALTH SERVICES	CLASSIFIED SALARIES ADMINISTRATIVE SALARIES EXTRA HELP SALARIES FED CWSP SAU CWSP ALLOCATED FRINGES SUPPLIES & SERVICES TRAVEL SCHOLARSHIPS & WAIVERS UTIL & INS ALLOCATION EQUIPMENT PURCHASES	21,827 234,920 4,024 2,920 2,779 91,457 17,500 2,331 5,000 4,275 118,900
	TOTAL FOR HEALTH SERVICES		505,933
20-9011-5020 20-9011-5130 20-9011-5140 20-9011-5900 20-9011-6000 20-9011-6180 20-9011-6800	BRAY	ADMINISTRATIVE SALARIES FED CWSP SAU CWSP ALLOCATED FRINGES SUPPLIES & SERVICES TRAVEL SCHOLARSHIPS & WAIVERS	2,000 8,594 11,458 710 9,380 461 1,600
20-9012-5020 20-9012-5130 20-9012-5140 20-9012-5900 20-9012-6000 20-9012-6180	MULERIDER	ADMINISTRATIVE SALARIES FED CWSP SAU CWSP ALLOCATED FRINGES SUPPLIES & SERVICES TRAVEL	8,000 1,146 1,146 2,840 22,795 485
20-9013-5025 20-9013-6000 20-9013-6001	STUDENT ACTIVITIES	GRADUATE ASSISTANTS SUPPLIES & SERVICES TRANSFERS TO AGENCIES	21,280 50,000 291,367
20-9014-6000 20-9014-6001	ACTIVITY ENRICHMENT FEE	SUPPLIES & SERVICES TRANSFERS TO AGENCIES	55,268 57,732
20-9082-5020 20-9082-5900	BAND CAMP	ADMINISTRATIVE SALARIES ALLOCATED FRINGES	7,079 2,513
20-9200-6000	CAMPS AND CONFERENCES	SUPPLIES & SERVICES	9,592
	TOTAL FOR STUDENT ACTIVITIES AND P	UBLICATIONS	556,339

SOUTHERN ARKANSAS UNIVERSITY EXPENSE REPORT BY DEPARTMENT, FUNCTION, AND FUND FOR THE YEAR ENDED JUNE 30, 2018

Account #	Department	Account Title	Amount
20-9901-6610 20-9901-6620 20-9901-6630	2005 BOND ISSUE (SERIES B)	PRINCIPAL ON DEBT RETIREMENT INTEREST ON DEBT RETIREMENT PAYING AGENT FEE ON DEBT RET.	50,000 39,670 700
			90,370
20-9906-6610 20-9906-6620 20-9906-6630	2012 BOND ISSUE	PRINCIPAL ON DEBT RETIREMENT INTEREST ON DEBT RETIREMENT PAYING AGENT FEE ON DEBT RET.	120,000 158,112 2,300
			280,412
20-9907-6610 20-9907-6620 20-9907-6630	2014 BOND ISSUE	PRINCIPAL ON DEBT RETIREMENT INTEREST ON DEBT RETIREMENT PAYING AGENT FEE ON DEBT RET.	410,000 298,043 3,700
			711,743
20-9908-6610 20-9908-6620 20-9908-6630	2016 BOND ISSUE	PRINCIPAL ON DEBT RETIREMENT INTEREST ON DEBT RETIREMENT PAYING AGENT FEE ON DEBT RET.	290,000 275,398 3,500
			568,898
20-9913-6610 20-9913-6620 20-9913-6630	2013 BOND ISSUE (SERIES C)	PRINCIPAL ON DEBT RETIREMENT INTEREST ON DEBT RETIREMENT PAYING AGENT FEE ON DEBT RET.	50,000 66,285 1,100
			117,385
20-9915-6610 20-9915-6620 20-9915-6630	2017 BOND ISSUE	PRINCIPAL ON DEBT RETIREMENT INTEREST ON DEBT RETIREMENT PAYING AGENT FEE ON DEBT RET.	160,000 304,900 3,500
			468,400
	TOTAL FOR DEBT SERVICE		2,237,208
TOTAL FOR AL	JXILIARY ENTERPRISES		\$ 12,982,346
58-2023-5130 58-2023-5140 58-2023-6000 58-2023-8300	COLUMBIA RESIDENCE HALL	FEDERAL CWSP SAU CWSP SUPPLIES & SERVICES INTERFUND TRANSFERS	\$ 24,692 21,291 2,500 452,790 501,273

SOUTHERN ARKANSAS UNIVERSITY EXPENSE REPORT BY DEPARTMENT, FUNCTION, AND FUND FOR THE YEAR ENDED JUNE 30, 2018

Account #	Department	Account Title	Amount
58-2025-5130 58-2025-5140 58-2025-6000 58-2025-8300	MAGNOLIA RESIDENCE HALL	FEDERAL CWSP SAU CWSP SUPPLIES & SERVICES INTERFUND TRANSFERS	 24,692 21,291 2,500 445,050
			 493,533
TOTAL FOR PI	RIVATIZED HOUSING		\$ 994,806
TOTAL FOR E	&G AND AUXILIARY AND PRIVATIZED H	OUSING	\$ 69,090,816

<u>Department</u>	<u>Name</u>	Account # / Position	<u>%</u>	<u>Tenure</u>	<u>Salary</u>
College of B		10 1110 5010			
Accounting/Fi	nance/Economics	10-1113-5010		\	A 50.075
	Edwards, Sheryl	Instructor		NTT	\$ 50,875
	Logan, Brian	Assistant Professor		NTT	54,150
	Logan, Jennifer	Associate Professor/Puterbaugh Prof.	75	T	64,578
	Nations, Jody	Instructor		NTT	56,895
	Stinson, Terrye A	Distinguished Prof./Blanchard Prof.		Т	118,254
	Warrick, Shane	Associate Professor/Freeman Prof.		Т	102,441
	Zhao, Xiaofeng	Associate Professor/Chair/Rankin Prof.		Т	96,754
	Zia, Mujtaba	Assistant Professor		TT	88,776
					632,723
Management/	/ /Marketing/MIS	10-1114-5010			
managomone	Bond, Philip	Assistant Professor		TT	79,050
	Clark, James	Associate Professor		T	84,466
	Givens, Lindsay	Instructor		NTT	56,100
	Green, Kenneth	Professor/LeMay Professorship		T	103,049
	Hough, Christie	Associate Professor/Dir of MBA		T	80,543
	Hughes, Traci	Instructor		NTT	50,087
	Pearson, Sheila	Associate Professor		T	67,397
	Plumlee, Gerald	Assistant Professor		TT	69,060
	Trout, James	Instructor		NTT	48,044
	Unfilled	Professor/Dean	25	T	30,531
	Watson, Ronald K		25	NTT	
		Assistant Professor		T	76,566
	Wise, Timothy	Professor/Chair/Turner Professorship			91,083
	Wright, Alan	Associate Professor		TT	83,132
					919,108
Total College	e of Business				1,551,831
College of Ed	ducation				
Teacher Educ		10-1211-5010			
	Anderson, Adam	Instructor/Baseball	43	NTT	12,883
	Clanton, Patricia	Associate Professor		Т	62,761
	Ferneding, Karen	Associate Professor		Т	51,376
	Louden, Jennifer	Assistant Professor		TT	49,378
	Moseley, Denise	Assistant Professor		Т	66,302
	Oden, Lisa	Assistant Professor		TT	48,000
	Reed, Marlene B	Professor	75/PT	T	66,181
	Wilson, Connie	Assistant Professor	. 5/1	TT	61,200
	THOOM, COMMO	, toolotant i forodor			418,081
					-,-,-

Donortman	Name	Account # / Popition	0/	Tan	Calami
<u>Department</u>	<u>Name</u>	Account # / Position	<u>%</u>	<u>Tenure</u>	<u>Salary</u>
Counseling	nd Prof Studies	10-1214-5010			
Couriseinig a	Bloss, Kim	Professor/Dean	25	Т	28,781
	Boyd, Jamie	Assistant Professor/Dir AFEL	23	NTT	58,982
	Bryant, Carla	Associate Professor		T	53,628
	Crank, Vanda	Assistant Professor (LMIS)		TT	55,682
	Dobbins, Catherine	Associate Professor/Chair (TE)		T	55,666
	Guevara, Roger	Assistant Professor/Dir		NTT	12,971
	Mohdzain, Zaidy	Professor/Dean	25	T	30,281
	Parker, Karen	Assistant Professor	2.5	TT	55,682
	Stanford, Angela	Assistant Professor		TT	50,416
	Testa, Alec	Associate Professor/Chair		T	55,606
	Toms, Susan	Instructor (Visiting)		NTT	45,701
	Torris, Susari	mistractor (visiting)		INII	503,396
				-	503,396
HKR		10-1221-5010			
TIKK	Anderson, Jason	Instructor/Head Coach	50	NTT	34,700
	Baldwin, Stephen	Instructor/Assistant Athletic Trainer	50	NTT	20,400
	Cole, Kenneth D	Instructor/Head Athletic Trainer	50	NTT	35,051
	Davis, Britney	Instructor/Volleyball	50	NTT	20,400
	Dingman, Steven D	Instructor/Chair	50	NTT	52,742
	Figg, Trent	Instructor/Football	50	NTT	25,500
	Henderson, Wade	Instructor/Football	50	NTT	17,320
		Assistant Professor	50		
	Huang, Jingyang		50	TT NTT	50,416
	Keopple, Bill	Instructor/Head Coach	50 50	NTT	47,828
	Keopple, Landon	Instructor/Football	50	NTT	25,623
	Kiilsgaard, Jan Marie	Instructor/Director of Ath Training Ed Prog	FO		52,302
	Pacheco, Julio	Instructor/Head Coach Instructor/Baseball	50	NTT	35,060
	Parry, Craig		50	NTT NTT	19,380
	Pettigrew, Justin	Instructor/Head Coach	50		32,640
	Sharpe, Andrew	Instructor/Head Coach	50	NTT	36,379
	Smith, Ronald	Assistant Professor		TT	53,831
	White, George	Associate Professor		Т	56,537 616,109
					616,109
Total College	e of Education				1,537,586
College of Li	beral & Performing Arts				
Art		10-1311-5010			
	Latham, Mark	Assistant Professor		TT	53,634
	Lowther, Rhaelene	Assistant Professor		TT	58,448
	Ochs, Steven E	Professor/Chair		Т	68,101
	Stout, R Scotland	Associate Professor		Т	58,508
	Unfilled	Assistant Professor		TT	49,378
	Unfilled	Gaming Instructor			48,000
					336,069
					•

Danastsant	Nome	Account # / Decition	0/	T	Calami
Department	<u>Name</u>	Account # / Position	<u>%</u>	<u>Tenure</u>	<u>Salary</u>
Performing A	rte	10-1314-5010			
Performing Arts B D D M M M M M K S S S D C C D D D C C C C D D D C C C C	Britt, Michael	Instructor/Asst. Band Director		NTT	51,851
	DeSeguirant, David J	Associate Professor/Choral Director		T	52,428
	Dykema, Dan	Associate Professor		T	61,853
	Mickey, Sarah	Instructor/Asst. Band Director/Interim Chair		NTT	54,437
	Murphy, Cason	Assistant Professor/Director of Theatre		TT	52,530
	Murphy, Cason Murphy, Derald D	Associate Professor		T	54,891
	Peeks, Andy	Instructor		NTT	48,141
	Reppert, James E	Associate Professor		T	54,994
	Shirey, Kim	Associate Professor		T	64,630
	Unfilled	Assistant Professor		NTT	52,000
	Vollmer, Richard	Instructor/Theatre Tech. Coordinator		NTT	40,800
	Wilson, J P	Assistant Professor/Band Director		NTT	63,711
	vviisuri, u i	Assistant i idiesson/danti director		INII	652,266
					032,200
Language		10-1321-5010			
Languages	Becnel, Jane	Instructor		NTT	44,071
	Boumtje, Martine	Associate Professor		T	49,833
	Clanton, Stacy M	Professor		T	69,177
	Cooper-Williams, Cassandra	Assistant Professor		NTT	43,593
	Dai, Yonghu	Professor		T	54,263
	Davis, Elizabeth H	Professor	20/PT	NTT	6,800
	Dipier, Lynn Marie	Assistant Professor	20/F I	TT	47,969
	Kasztalska, Aleksandra	Assistant Professor		TT	46,726
	Makia, Japhet N	Instructor		NTT	46,728
	Schroeder, Shannin	Associate Professor/Director	50	T	26,122
	Selman, Linda R	Associate Professor Associate Professor	20/PT	NTT	6,800
			20/F1	T	
	Taylor, Donnis W Tucker, Linda	Associate Professor		T	52,348 49,771
		Associate Professor Professor/Chair		T	
	Ulmer, James				67,848
	Unfilled	Assistant Professor		TT	48,707
	Unfilled	Instructor Associate Professor		NTT	42,840
	Wang, Juping	ASSOCIATE Professor		Т	50,441
					753,917
History		10 1221 5010	1		
nistory	Dobbitt Doul	10-1331-5010	1	т	E0 000
	Babbitt, Paul	Associate Professor/Interim Chair		T T	53,030
	Johnson, Ben	Professor/Ragsdale Profship	0.5		84,111
	Langerbein, Helmut	Professor/Dean	25	T	29,791
	McQuiston, James	Associate Professor		T	48,000
	Murphy, Natasha	Associate Professor		NTT	41,553
	Paulson, Svetlana	Professor		T	55,257
	Unfilled	Associate Professor		T	48,000
<u> </u>	Young, Charles	Associate Professor		Т	51,196
<u> </u>					410,938

<u>Department</u>	<u>Name</u>	Account # / Position	<u>%</u>	<u>Tenure</u>	<u>Salary</u>
Behavioral/So	ocial Sciences	10-1332-5010			
	Adams, Raymond	Assistant Professor		TT	45,589
	Gass, Whitney	Assistant Professor		TT	44,000
	Greenwell, Leslie	Assistant Professor Social Work		TT	48,000
	Hawkins, John	Assistant Professor	75/PT	NTT	36,055
	Kardas, Edward P	Distinguished Professor	50	Т	38,921
	Lammers, Matthew	Assistant Professor-Terminal Contract		TT	47,102
	Overholser, Amber	Assistant Professor MPA			50,000
	Oxford, Jonathan	Assistant Professor		TT	50,429
	Turner, Jennifer	Assistant Professor		TT	45,589
	Unfilled	Assistant Professor		TT	50,429
	Unfilled	Assistant Professor Psycology			50,000
	Unfilled	Assistant Professor Criminal Justice			48,269
	Wilson, Deborah	Associate Professor/Chair		Т	53,670
					608,053
Total College	e of Liberal & Performing Arts				2,761,243
	cience & Engineering				
Agriculture		10-1411-5010			
	Boumtje, Pierre	Professor		Т	70,448
	Bradshaw, Amy	Assistant Professor		NTT	42,790
	Gentry, John	Instructor		NTT	38,295
	Miller, Jeffry	Associate Professor/Chair/Boulware Prof.		Т	82,685
	Miller, Jeffry	Associate Professor/Chair/Boulware Prof.		Т	5,008
	Moore, Copie	Associate Professor		Т	56,902
	Sanson, David	Associate Professor		Т	74,354
					370,482
Biology		10-1412-5010			
- 07	Bacon, Pablo	Assistant Professor		TT	45,953
	Banisakher, Mubarek	Associate Professor/Chair		NTT	85,000
	Carlson-Drexler, Kjarstin	Instructor		NTT	36,771
	Marsh, Christa	Assistant Professor		NTT	40,519
	Odendaal, Antoinette	Assistant Professor/Logan Professorship		TT	53,488
	Rasmussen, Mona	Instructor		NTT	42,265
	Sheehan, Kate	Assistant Professor		TT	55,000
	Street, Viktoriya	Associate Professor		T	52,710
	Sulkowski, Mikolaj	Assistant Professor/Logan Professorship		TT	59,631
	Tucker, Abraham	Assistant Professor/Embree Professorship		TT	60,258
	ruonor, Abraham	//osistant i rolessol/Embree i rolessolsilip		- 11	531,595
					•

<u>Department</u>	<u>Name</u>	Account # / Position	<u>%</u>	<u>Tenure</u>	<u>Salary</u>
Nursing		10-1413-5010			
runung	Almand, Tara	Assistant Professor		TT	73,440
	Armwood, Mary D	Assistant Professor	30/PT	NTT	17,506
	Arrington, Sherri	Assistant Professor	00/1 1	NTT	54,127
	Dugger, Theresa	Assistant Professor		TT	54,631
	Fanning, Alice	Assistant Professor		TT	73,440
	Fincher, Bernadette	Associate Professor		T	92,406
	Hamlin, Elizabeth	Assistant Professor		TT	54,060
	Hudgens, Barbara	Assistant Professor		NTT	54,127
	Johnson-Deeds, Janet	Assistant Professor		TT	62,747
	Jordan, Ginger	Instructor		NTT	52,000
	Parnell, Rebecca	Associate Professor		T	78,000
	Seymour, Stephanie	Assistant Professor		TT	60,700
	Shirey, Laura	Assistant Professor		Т	61,475
	Stephens, Carla	Assistant Professor		TT	73,440
	Unfilled	Assistant Professor		T	62,059
					924,158
Engineering &	R Dhysics	10-1420-5010			
Linginieening c	Ahmed, Mahbub	Assistant Professor		TT	68,383
	Bachri, Abdel	Associate Professor/Chair		T	65,908
	Chapagain, Puskar	Instructor		NTT	48,960
	Heintz, Samuel	Associate Professor/BSIT Director		T	74,594
	Hewavitharana, Lionel	Associate Professor/Albermarle Prof.		TT	74,394
	Islam, MD Rashedul	Instructor		NTT	56,100
	Mallik, Uma	Instructor		NTT	40,373
	Iviallik, Offia	IIISTIUCIOI		INII	432,456
					432,430
Biochemistry	& Chemistry	10-1421-5010			
	Geme, Gija	Associate Professor	50	TT	31,418
	Lyubartseva, Ganna	Assistant Professor		Т	55,705
	McKay, Scott	Professor/Dean	25	Т	32,912
	Schroeder, Tim	Associate Professor		Т	60,633
	Stone, Angela	Instructor/Lab Assistant (10 Month)		NTT	34,738
	White, Scott	Associate Professor/Chair		Т	61,805
					277,211

Department	Name	Account # / Position	<u>%</u>	Tenure	Salary
					<u> </u>
Math & Comp		10-1432-5010			
	Alroobi, Rami	Assistant Professor		TT	74,593
	Cheng, Hong	Associate Professor		T	67,184
	Daniel, Sandi	Instructor		NTT	42,906
	Elamami, Elgaddafi	Assistant Professor (Visiting)		NTT	51,000
	Graham, Kimberly	Instructor		NTT	39,923
	Hurdle, Zachariah	Visiting Professor		NTT	51,000
	Karim, MD	Associate Professor/Chair		TT	76,000
	Kim, Jongyeop	Assistant Professor		TT	71,400
	McDowell, Beth	Instructor		NTT	47,793
	Merritt, Myra	Instructor		NTT	36,771
	Neeley, Dorothy	Instructor		NTT	43,591
	Omer, Jalal	Visiting Asst Professor		NTT	71,400
	Park, Mark	Associate Professor		T	61,889
	Pitigala, Sachintha	Visiting Asst Professor		NTT	65,280
ļ	Shaban, Mohamed	Assistant Professor		TT	71,400
	Shan, Yujiang	Associate Professor		T	69,502
	Shehada, Hasan A	Professor		T	74,271
	Stewart, James	Assistant Professor (Visiting)		NTT	68,500
	Unfilled	Associate Professor (Visiting)		NTT	71,400
	Yang, Xin	Assistant Professor		TT	71,400
					1,227,203
Total College	of Science & Engineering				3,763,105
Freshman Re	·	10-1433-5010			
	Anderson, Amanda	Tutor Coordinator	50		15,000
	Stone, Nancy M	Assistant Director SSS	12.5		6,085
					21,085
5	<u> </u>	10 5110 5010			
Residential Le	earning Comm	10-5116-5010			
		Stipends			5,100
Total Educat	ional & General				9,639,950
Grants: *					
Math Instructi	onal Tech				
	Allen, Stacy	Math Specialist		NTT	56,500
Made 0.0	D				
Math & Scien	ce Program Grant	M # 0.0 : 5			00.15
	Carson, Rene'	Math & Science Program Manager		NTT	38,481
Science Spec	ialist Grant				
	Johnson, Susan	Science Specialist		NTT	59,000
	Common, Cacam	Colorido Opediano:		1411	00,000
Total Grants					153,981
*Contracts su	bject to grant approval.				
	the Restricted Departments may	have different fiscal years.			
	so subject to grant continuance.	,			
Total Faculty	Salarios				\$ 9,793,931

<u>Department</u>	Name	Account # / Position	<u>%</u>	Tenure	Salary
College of Bu	 siness	10-1110-5020			
	Unfilled	Professor/Dean	75	Т	\$ 150,000
Accounting/F	inance/Economics	10-1113-5020			
<u> </u>	Zhao, Xiaofeng	Chair		Т	4,500
Management	/Marketing/MIS	10-1114-5020			
	Hough, Christie	Director of MBA Program		TT	4,500
	Wise, Timothy	Chair		Т	4,500
					9,000
College of Ed	lucation	10-1210-5020			
College of Lo	Mohdzain, Zaidy	Professor/Dean	75	Т	90,839
	Unfilled	CACREP Stipends	,,,		20,500
	O'IIIIIOG	Ontene Capenas			111,339
					•
Teacher Educ		10-1211-5020			
	Dobbins, Catherine	Chair		Т	4,500
0 "	15 (0) "	40 4044 5000			
Counseling a	nd Prof Studies	10-1214-5020			4.500
	Dobbins, Catherine Dobbins, Catherine	Director of MAT Program Field Experience Supervision		T	4,500 1,500
	Testa, Alec	Chair		T	4,500
	Testa, Alec	Graduate Program Director		T	4,500
	Testa, Alec	Graduate i Togram Director		'	15,000
					,
HKR		10-1221-5020			
	Dingman, Steven D	Chair		NTT	4,500
	Dingman, Steven D	Director of Online Kinesiology		NTT	3,000
	Dingman, Steven D	Graduate Program Director		NTT	2,500
	Dingman, Steven D	Faculty Athletic Representative		NTT	2,000 12,000
					12,000
College of Ed	lu-Assess-NCATE	10-1225-5020			
Conlogo of La	Moseley, Denise	Live Text Coordinator		Т	2,500
	,,				,,,,,,,,,,,,,,,,,,,,,,,,,,,,,,,,,,,,,,,
College of Lib	peral & Perf Arts	10-1310-5020			
	Langerbein, Helmut	Professor/Dean	75	Т	89,374
Art	Oaka Otavaa F	10-1311-5020		-	0.500
	Ochs, Steven E	Chair		Т	2,500
Performing A	rts & Mass Comm.	10-1314-5020			
r choming /	Jennings, Sarah	Encore Co-Director			1,250
	Mickey, Sarah	Interim Chair		NTT	4,500
	Whaley, Shelly	Encore Co-Director			1,250
	Wilson, J P	Band Director		NTT	3,000
					10,000
Languages		10-1321-5020		+ -	1 =0.5
	Ulmer, James	Chair		Т	4,500
Writing Cente	ar	10-1323-5020		-	
vviiling Cerile	Schroeder, Shannin	Director	50	Т	26,122
					, :
Transitional S	Studies	10-1324-5020			

Department	Name	Account # / Position	<u>%</u>	Tenure	Salary
			_		
	Neeley, Dorothy	Director		NTT	8,000
ESL-English a	as a 2nd Language	10-1325-5020			
	Kandidatov, Petr	Director			35,494
History		10-1331-5020			
	Babbitt, Paul	Interim Chair		Т	2,500
Behavioral/So	ocial Sciences	10-1332-5020			
	Wilson, Deborah	Chair		Т	4,500
	Wilson, Deporari	Orien		•	4,000
College of Sc	i & Engineering	10-1410-5020			
	McKay, Scott	Professor/Dean	75	Т	98,733
Agriculture		10-1411-5020			
Agriculture	Miller, Jeffry	Chair		Т	3,000
	Willer, Jenry	Orian		'	3,000
Biology		10-1412-5020			
	Unfilled	Chair		TT	2,250
Nursing		10-1413-5020			
	Fanning, Alice	Chair		TT	15,000
	Fanning, Alice	Program Director		TT	4,500
	Foshee, Megan	Simulation Lab Coordinator			47,175
	Foshee, Megan	Director of Simulation Lab		TT	4,000
	Johnson-Deeds, Janet	RN to BSN Coordinator		TT	1,500
	Parnell, Rebecca	Retention Director		Т	6,500
	Unfilled	BSN Director			4,500
					83,175
Engineering &	Physics	10-1420-5020			
gg c	Ahmed, Mahbub	ABET Coordinator		TT	2,500
	Bachri, Abdel	Chair		Т	4,500
					7,000
Biochemistry	9. Oh a mintmy	10 4 424 5020			
biochemistry		10-1421-5020		Т	F 000
	Heintz, Samuel White, Scott	BSIT Director Chair		T	5,000 2,500
	write, Scott	Chair		'	7,500
					•
Natural Reso	urce Research Ctr	10-1422-5020			04.440
	Geme, Gija	Director	50	TT	31,418
	Geme, Gija Schroeder, Tim	Director		TT	6,400
	Schloeder, Hith	Senior Analyst		1	6,900 44,718
NA (1 0 0		40.4400.5000			
Math & Comp		10-1432-5020			4.500
	Karim, MD	MCIS Director		TT	4,500
	Karim, MD	Chair		TT	4,500
					9,000

D	N	A	0/	T	0-1
<u>Department</u>	<u>Name</u>	Account # / Position	<u>%</u>	<u>Tenure</u>	<u>Salary</u>
Honors Colleg	 B	10-1450-5020			
	Kardas, Edward P	Director	50	Т	38,921
	Kardas, Edward P	Distinguished Professor		T	10,000
	Kardas, Edward P	Director		T	6,000
	rtardad, Zamard :				54,921
Continuing Ed	lugation	10-1461-5020			
Continuing Ed			22		44470
	Waller, Caroline	Comm/Cont. Ed Outreach Coor./SBTDC	33		14,176
Center for Eco	onomic Education	10-1463-5020			
	Logan, Jennifer	Director	25	Т	18,611
0 1 1 6		40 4540 5000			
School of Gra	duate Studies	10-1510-5020	7-	-	00.040
	Bloss, Kim	Professor/Dean	75	Т	86,342
	Cole, Kathy	Director of Online Learning			56,215
	Malakar, Shrijana	Int'l Grad Student Svcs/Data & Research Coor.			32,824
	Mayo, Melody	Recruiter/Coordinator of Special Projects		_	35,012
					210,393
University Stu	dies	10-1520-5020			
Omvorony Oto	Nipper, George	Admissions Counselor	37.5		12,750
	The point of the p	/ tallinesione Counsole!	01.0		12,700
Small Busines	ss Dev Center	10-2358-5020			
	Cribb, Kristen	Training Coordinator	19		4,531
	Waller, Caroline	Comm/Cont. Ed Outreach Coor./SBTDC	17		7,302
	Whitehead, Megan	Director	19	_	10,322
				_	22,155
Small Rusines	ss Dev Center	10-2359-5020			
Oman Basines	Cribb, Kristen	Training Coordinator	19		4,531
	Waller, Caroline	Comm/Cont. Ed Outreach Coor./SBTDC	17		7,302
	Whitehead, Megan	Director	19		10,322
	Writterlead, Wegari	Director	13		22,155
Economic De		10-3050-5020			
	Rankin, David	President Emeritus/Economic Development	30/PT	_	10,200
Community E	ducation	10-3461-5020			
Community E	Waller, Caroline	Comm/Cont. Ed Outreach Coor./SBTDC	33		14,176
					,
Academic Su		10-4000-5020			
	Grimmett, Daniel	Asst. Director for Academic Support	50		42,213
Library		10-4010-5020			
Library	Duke, Delton	Director			73,091
	McCloy, Donna M	Assistant Librarian			50,528
	Metro, Julie	Assistant Librarian			43,402
	Pierson, Margrethe M	Associate Librarian			47,544
	Rogers, Peggy	Assistant Librarian			41,289
	3 , 33,				255,854
					•

<u>Department</u>	Name	Account # / Position	<u>%</u>	Tenure	<u>Salary</u>
Farm		10-4300-5020			
	Emerson, Bart	Associate Director			51,224
	Hayes, William	Director of Farm Operations	75		48,659
	Unfilled	Assistant Director			40,000
	Onnied	Accident Brooks			139,883
Monroe Farm		10-4301-5020			
	Crow, James	Assistant Director			40,000
Academic Ac	oroditation	10-4517-5020			
Academic Ac		Coordinator		NTT	2 500
	Logan, Brian				2,500
	Moseley, Denise	Gen Education Specialist		Т	2,500 5,000
					· · · · · · · · · · · · · · · · · · ·
Institutional E		10-4518-5020			
	Rowsam, Jennifer	Assoc Dean of Instit. Effect./Strategic Plan.			74,460
AQIP		10-4519-5020			
	Bloss, Kim	AQIP Stipend		Т	5,000
	Logan, Brian	AQIP Stipend		NTT	5,000
	Plumlee, Gerald	AQIP Stipend		TT	5,000
	Stipends	AQIP System Portfolio			12,500
					27,500
Title IX		10-4521-5020			
	Testa, Alec	Title IX Coordinator/Summer Stipend		Т	8,780
Information T	echnology Srvcs	10-4523-5020			
illioilliation i	Argo, Mike	Director	75		74,453
	Haney, Joseph	Senior Sys Analyst & VMware Admin	74		38,546
	Hickson, Gary	Asst Dir for ITS for Ntwk &Telecommunications	50		34,840
	KC, Roshan	PC Tech	30		13,355
	Turner, Gordon	Asst Director for Systems Administration	50		
	Turner, Gordon	Asst Director for Systems Administration	50		37,741 198,935
T		40,4500,5000			
rechnology C	Computer Lab	10-4530-5020			05.454
	Argo, Mike	Director	25		25,454
	Haney, Joseph	Senior Sys Analyst & VMware Admin	26		12,987
	Hickson, Gary	Asst Dir for ITS for Ntwk &Telecommunications	50		34,840
	KC, Roshan	PC Tech	70		31,162
					104,443
Advising Cen	ter	10-4570-5020			
	Advisors	Advisors			23,060
	Hamilton, Makenzi	Academic Advisor/Recruiter			35,000
	Kornegay, Mallory	Academic Advisor			35,700
	Whaley, Shelly	Associate Dean of Enrollment Services/Advising			63,240
	, rinaley, energ				157,000
Academic Ad	visors	10-4572-5020			
Academic Ad	Shaw, Heather	Professional Academic Advisor			35,700
		Professional Academic Advisor Professional Academic Advisor		+	
	Taylor, Gregory			+	35,700
	Trout, Hannah	Professional Academic Advisor			35,700
	Vatzlavick, Allison	Professional Academic Advisor		_	35,700 142,800

Department	Name	Account # / Position	<u>%</u>	<u>Tenure</u>	Salary
Distance Lea		10-4575-5020			
	Turner, Gordon	Asst Director for Systems Administration	50		37,741
Student Life		10-5100-5020			
	Baker, Carey	Dean of Students for Stud Conduct/Ret.			60,000
	Salera, Jessica	Leadership Development Coordinator	50		16,830
					76,830
Student Activ	ities	10-5110-5020			
	Hensley, Haley	Asst Dir of Campus Activities/Greek Affairs			34,000
	Herron, Kandice	Assoc Dean for Student Activities			47,480
	Herron, Kandice	Conduct Assistance			2,500
	, , , , , , , , , , , , , , , , , , , ,				83,980
Residential Le	earning Comm	10-5116-5020			
		Stipends			1,200
Multicultural S	Services	10-5125-5020			
	Stuart, Jr., Cledis D	Assoc Dean of Multic Affairs and Diversity			58,611
Cheerleaders	3	10-5220-5020			
	Lindsey, Lydia	Head Coach			4,000
	Unfilled	Director for Cheer Operations			2,000
					6,000
Muleriders Ad	tivity Center	10-5225-5020			
	Adcox, Sarah	Director			38,664
	Biley, Samuel	Assistant Director	50		28,038
					66,702
Testing / Disa	ability Services	10-5310-5020			
	Woods, Paula W	Director/Disability Support Services/Career			68,340
Counseling S	ervices	10-5311-5020			
	Goodheart, Cheryl	Director of Counseling			64,000
Early Interver	ntion Services	10-5318-5020			
	Walker, Jana	Director			38,000
Financial Aid		10-5400-5020			
	Brunson, Marcela	Director			62,149
	Sands, Anne	Asst. Director of Student Financial Aid			44,312
	,				106,461
Student Aid C	 Compliance	10-5450-5020			
	Sutton, Stephen W	Coordinator			4,000
					,

<u>Department</u>	<u>Name</u>	Account # / Position	<u>%</u>	Tenure	<u>Salary</u>
Carallas ant Ca		40 5500 5000			
Enrollment Se		10-5500-5020 Concurrent/Conditional Admission			4.000
	Clark, Britta	Admissions Counselor			1,000 35,000
	Davis, Thaddeus				
	Hall, Whitney	Scholarship Coordinator			3,000
	Jennings, Sarah	Dean of Enrollment Services			91,179
	Lawson, Meredith	Satellite Recruitment Specialist			33,000
	Moore, Callie	Admissions Counselor	4.4		35,000
	Servis, Timothy	Admissions Recruiter	44		24,909
	Stuart, Jr., Cledis D	Admission Recruiting			1,000
	Sutton, Stephen W	Asst. Director of Admissions (Recruiting)			48,219
	Unfilled	Admission Recruiting			1,000
	Unfilled	EMAS Software Administrator			20,000
					293,307
University Ou	treach-Texarkana	10-5504-5020			
1,5 22	Hall, Whitney	Director			37,399
	. ,				,
Office of Int'l S	Students	10-5505-5020			
	Crump, Lorinda	Asst Dir/Int'l Student Services			38,000
	Grimes, Cynthia	International Student Advisor			30,000
	Martisek, Jason	Assoc. Dir of Int'l Srvcs and Admiss.			39,000
	Unfilled	Director			65,000
	Walker, Trysta	International Student Advisor			30,000
	Walker, Tryota	momational olddone, tavioor			202,000
					•
Student Succe		10-5550-5020			
	Clark, Britta	Student Success Coordinator			37,752
Registrar		10-5600-5020			
Registrai	Karki Amrita				40.000
	Karki, Amrita	Associate Registrar			49,000
	Walker, Sandra	Registrar			73,542
					122,542
President		10-6110-5020			
	Berry, Trey	President			235,000
	Edwards, Sheryl	Assist to the President / Dir Gov Relations			75,000
	Zawaras, energi	Accident and Anadaman Pin Col Melandino			310,000
					·
VP Academic		10-6120-5020			
	Crouse, David	Associate Provost	30/PT	NTT	10,200
	Lanoue, David	Provost/VP for Academic Affairs		Т	168,300
					178,500
VP Admin/Leg	ral Counsel	10-6130-5020			
vi /(dililii/Le(Giles, Roger W	VP for Administration/General Counsel			134,276
	Onos, Roger VV	VI 101 / GITHI ISTIALION/OCHETALOUITSEI		_	107,210
VP Finance		10-6135-5020			
	Reed, Shawana	VP for Finance			132,813
VD Or 1	4 -:	10.0140.5000			
VP Student A		10-6140-5020		-	404.705
	Allen, Donna Y	VP for Student Affairs		Т	134,705
Institutional R	esearch	10-6160-5020			
	Pacheco, Christine	Director for Institutional Research			65,000
	. 20000, 0111101110	2.1000.10.1.1000diona.11000dion		_	55,000

Department	<u>Name</u>	Account # / Position	<u>%</u>	<u>Tenure</u>	<u>Salary</u>
Office of Acco	punting	10-6200-5020			
	Bond, Jill	Controller			69,000
	Unfilled	Budget Manager/Grant Liaison			65,000
					134,000
Human Resou	Irces	10-6300-5020			
Trainan Room	Sims, Tammy	HR Manager			54,743
	Cimo, rammy	The Manager			0 1,1 10
Office of Purc	hasing	10-6305-5020			
	Burks, Laurie M	Purchasing Assistant			3,000
	Robertson, Lesley	Asst Controller for Purch/Payroll			49,000
		,			52,000
Deline		40 0220 5020			
Police	1t 1-#	10-6330-5020			70.407
	Jester, Jeffrey	SAU System Chief of Police			78,107
Administrative	Technology	10-6400-5020			
	Grimmett, Daniel	Asst. Director for Information Systems	50		42,213
Alumni		10-6410-5020			
Alumni	Baker, Claude	Alumni Database Assistant		NTT	10,200
	Bridges, Ceil	Alumni Center Coordinator		INII	46,064
	Unfilled	Director			65,000
	Offililled	Director			121,264
					121,204
SAU Foundat		10-6420-5020			
	Unfilled	Director			74,674
Development		10-6421-5020			
Development	Kee, Josh R.	Vice President for Development			128,000
	McCurdy, Megan	Assistant Director of Development			48,960
	Meador, Cyndi	Major Gift Officer			65,280
	Rankin, Beth Anne	Assoc Dir of Development			73,000
	Sanders, Ben	Development Officer	50		18,123
					333,363
		10.0100.5000			
Communication		10-6439-5020			00.000
	Jenkins, Josh	Manager of Web Comm/Online Marketing			66,000
Communication	ons Center	10-6440-5020			
	Butler, Vicki	Director of Communications Operations			50,000
	Harman, Bryce	Director of Graphic Designs			46,740
	Street, Aaron	Assoc Dean-Integrated Mktg & Media Relations			71,000
	Wallis, Aaron	Photographer/Videographer			30,035
					197,775
Plant Adminis	tration	10-7100-5020			
i iai it Auminis	Burks, Laurie M	Assistant Director			54,041
	Harwell, Michael	Assistant Director Assistant Plant Manager			46,200
	Nash, Robert	Director of Physical Plant			93,000
	Newton, Kyle	Associate Director			60,000
	rtowton, rtyle	Accounted Director		+	253,241
				_	200,271

<u>Department</u>	Name	Account # / Position	<u>%</u>	Tenure	Salary
Building Mair	nt	10-7200-5020			
Ballaling Mail	Unfilled	Skilled Trades Supervisor			44,028
	O'IIIIIOG	Oranica Frades Capervices			11,020
Total Educat	tional & General				6,035,177
Athletic Admi		20-1010-5020			47.405
	Anderson, David	Life Skills Coordinator	50		17,125
	Biley, Samuel	Facilities Management	50		28,038
	Browning, David	Director			99,298
	McCurdy, Jackson	Asst Dir of Ath for External Relations			35,700
	Richardson, Kasey	Asst Athletic Director for Compliance			47,480
	Richardson, Kasey	Senior Women's Administrator			4,000 231,641
					231,041
Sports Inform	nation	20-1011-5020			
	Gallegos, Daniel	Director			47,480
				+	,
Football		20-1012-5020			
	Cunningham, Robert	Assistant Coach	50		16,320
	Figg, Trent	Assistant Coach	50	NTT	25,500
	Henderson, Wade	Assistant Coach	50	NTT	17,320
	Jordan, Benson	Assistant Coach			34,629
	Keopple, Bill	Head Coach	50	NTT	47,828
	Keopple, Landon	Assistant Coach	50	NTT	25,623
					167,220
Men's Basket	tball	20-1013-5020			
	Anderson, David	Assistant Coach	50		17,125
	Sharpe, Andrew	Head Coach	50	NTT	36,379
					53,504
Baseball		20-1014-5020			
	Anderson, Adam	Assistant Coach	57	NTT	17,340
	Parry, Craig	Assistant Coach	50	NTT	19,380
	Pettigrew, Justin	Head Coach	50	NTT	32,640
					69,360
M/	-1411	00.4040.5000			
Women's Bas		20-1016-5020		NITT	05.000
	Pacheco, Julio	Head Coach	50	NTT	35,060
	Salera, Jessica	Assistant Coach	50		16,830
					51,890
Volleyball		20-1017-5020			
volleyball	Davis, Britney	Head Coach	50	NTT	20,400
	Davis, Diffiley	i lead Coacii	30	INII	ZU, 4 UU
Tennis		20-1018-5020			
	Unfilled	Head Coach (1/2 Time)	50		20,000
					,
Men's Golf		20-1019-5020			
	Sanders, Ben	Head Coach	25		9,062
					,
Athletic Train	er	20-1020-5020			
	Baldwin, Stephen	Assistant Athletic Trainer	50	NTT	20,400
	Cole, Kenneth D	Director	50	NTT	35,051
					55,451

Department	Name	Account # / Position	%	Tenure	Salary
Dopartinont	- Namo	7.000unt #71 Ostalon	<u> 70</u>	Tonaro	<u>Gaiai y</u>
Rodeo		20-1022-5020			
	Hayes, William	Head Coach	25		16,220
	riayee, rriiiarri	11000 000011			.0,220
Men's Crosso	ountry/Track	20-1023-5020			
	Banks, Alonzo	Assistant Coach	50		17,500
	Servis, Timothy	Coach	28		15,852
	Corvie, rimothy	Occur	20		33,352
					00,002
Softball		20-1027-5020			
Oortball	Anderson, Jason	Head Coach	50	NTT	34,700
	English, Kayla	Asst Coach/Coordinator of Stud. Engagement	30	NTT	36,720
	Linglish, Rayla	Asst Goden/Goordinator of Stud. Engagement		INII	71,420
					71,420
Mamania Cra	sscountry/Track	20-1029-5020			
Women's Cio	Banks, Alonzo	Assistant Coach	F0		17 500
	Servis, Timothy	Coach	50 28		17,500
	Servis, Timothy	Coach	20		15,852
					33,352
\\\ - \\ - \\ - \\ - \\ \\ - \\ \\ - \\ \\	£	00 4000 5000			
Women's Golf		20-1032-5020	05		0.000
	Sanders, Ben	Head Coach	25		9,062
0	1	00 0000 5000			
Student Hous		20-2000-5020			
	Cunningham, Robert	Hall Monitor	50		16,320
	Ford, Jennifer	Asst. Dir of Housing for Community Dev			29,417
	Kornegay, Michael	Asst. Dir of Housing for Operations & Mgmt			41,480
	Martin, Sandra	Dean of Students for Housing			80,024
	Stout, Brad	Dir of Univ Emerg Sys/Stud Affairs Facilities			53,000
	Unfilled	Housing Apartment Manager			42,000
	Various (11)	Hall Director (11)			66,000
					328,241
Reynolds Cer	nter	20-5021-5020			
	Duke, Victor	Director			47,479
Story Arena		20-5030-5020			
	Unfilled	Story Arena Manager			40,000
Health Service	es	20-8011-5020			
	Hanson, Susan	Director			71,400
	Pletcher, Shelly	Nurse			51,000
	Riggins, Cami	Nurse			35,000
	Unfilled	Nurse			77,520
					234,920
					, -
Bray		20-9011-5020			
3	Marsh, Daniel	Advisor			2,000
	,				_,000
Mulerider		20-9012-5020			
	Butler, Vicki	Coordinator			2,000
	Marsh, Daniel	Coordinator			2,000
	Street, Aaron	Coordinator			2,000
	Wallis, Aaron	Coordinator			2,000
	vvaino, raion	Coordinator			8,000
				_	0,000

Department	Name	Account # / Position	%	Tenure	Salary
Department	Name	Account #7 Fosition	<u> 76</u>	renure	<u>Jaiai y</u>
Summer Band		20-9082-5020			
	Wilson, J P	Director		NTT	7,079
	vilison, o i	Birector		1411	7,073
Total Auxiliar	у				1,557,133
Total Education	onal & General and Auxiliar	y			7,592,310
Assessment S		11-3501-5020			
	Unfilled	Training & Evaluation Coordinator	5	NTT	2,711
Total Education	onal & General-Designated				2,711
Dootsists - I D					
	partments & Grants: *				
	ool Rsrc Grant	Director of Charter Davidson and			00.000
	Barnett, Tyler	Director of Charter Development			90,000
	Burnett, Hazel	Finance Specialist			93,000
	Chance, Teresa	Common Core Specialist			97,277
	Fairchild, Jodie	Administrative Assistant			42,750
	Hanlon, Kathleen	Finance Specialist			90,000
	McFarland, Catherine	Communications Director			72,500
	McRae, Scott	Finance Specialist			70,000
	Parish, Gary	Finance Analyst			81,378
	Rich, Kenneth	Director of Finance Services			125,000
	Saracini, Michael	Instructional Technology Specialist			63,500
	Smith, Daniel	Executive Director			158,379
	Todd, Lisa	Director of Teaching and Learning			132,500
	Walter, Alexis	Staff Attorney			90,500
	Walters, Lisa	Office Manager			67,812
	Wells, Jennifer	Staff Attorney			60,000
	Wells, Kendal	Director of Technology			112,000
	White, John	Director of Legal Services			126,000
Education Ren	agual Zanaa				1,572,596
		Director		NTT	72,319
	Guevara, Roger	Director		INII	72,319
Small Business	s Doy Contor				
	Cribb, Kristen	Business Consultant	62		20,938
	Whitehead, Megan	Director	62		34,062
	vvillerieau, iviegali	Director	02		55,000
					33,000
Student Suppo	ort Services				
	Anderson, Amanda	Tutor Coordinator	50		15,000
	Kindle, Lavana	SI Coordinator	33		31,518
	Stone, Nancy M	Assistant Director	87.5		42,596
	Walker, Eunice	Trio Director	07.5		70,298
	vvalitor, Eurilos	THO DIRECTOR		-	159,412
					103,412

D	Name -	Assessment # / Descriptions	0/	T	0-1
<u>Department</u>	<u>Name</u>	Account # / Position	<u>%</u>	<u>Tenure</u>	<u>Salary</u>
Title IV-E					
	Keith, Kim	Training & Evaluation Coordinator	95	NTT	51,528
	Perry, Lituania	Field Instructor			40,326
	Phelps, Joannie	Field Instructor			47,280
	Turner, Jennifer	Program Coordinator		TT	10,082
	Unfilled	Program Support		TT	5,306
	Wilson, Deborah	Program Liaison		Т	1,910
					156,432
Talent Search	1				
	Davis, Kizmet	Education Specialist			31,000
	Manning, Stephanie	Director			54,863
	Walton, Jarrin	Education Specialist			32,000
	,	2, 100			117,863
Upward Boun	d				
op.i.a.a zoa	Iverson, Mary	Student Dev. Coordinator			33,950
	Oston, Simeon	Tutor Coordinator			34,325
	Standoak, Dorothy	Assistant Director			41,000
	Williamson, Carla	Director			53,634
					162,909
Upward Boun	d II				
op.i.a.a zoai.	Iverson, Mary	Tech Coordinator			1,787
	Smith, Jamie	Assistant Director			43,979
	Williamson, Carla	Director			5,363
	Willis, Khadejah	Outreach Counselor			30,000
					81,129
Total Restric	ted Departments & Grant	s			2,377,660
	bject to grant approval.	-			_,,
		s may have different fiscal years.			
	so subject to grant continua				
Total Admini	strative Salaries				\$ 9,972,681
i Stai Aumini	Juliu Galaries				Ψ 3,312,001

<u>Department</u>	<u>Name</u>	Account # / Position	<u>%</u>	<u>Salary</u>
College of Bus		10-1110-5015		
	Talley, Becki	Administrative Specialist III		\$ 30,232
College of Edu	unation	10-1210-5015		
College of Eau	Blake, Cynthia	Administrative Specialist III		28,209
	biake, Cyrillia	Administrative Specialist III		20,209
Teacher Educa	ation	10-1211-5015		
	White, Mary	Administrative Specialist III	50	13,412
	,,,			75,775
Admiss, Field I	Exp, & Licensure	10-1212-5015		
	Labit, Leigh Ann	Administrative Specialist II		21,827
Counseling an		10-1214-5015		
	White, Mary	Administrative Specialist III	50	13,412
HKR	<u> </u>	10-1221-5015		
	Woodard, Marianne	Administrative Specialist I		20,835
0-11	and O Dark Arts	40 4040 5045		
College of Libe	eral & Perf Arts McLaughlin, Angela	10-1310-5015 Administrative Specialist III		26,573
	McLaughiin, Angela	Administrative Specialist III		20,573
Performing Art	e e	10-1314-5015		
r choming / tr	Unfilled	Staff Accompanist		39,000
	Orimioa	Otali 7 todomparilot		00,000
Languages		10-1321-5015		
<u> </u>	Unfilled	Administrative Specialist I	50	11,486
		·		
Transitional St	udies	10-1324-5015		
	Wright, Kayla	Administrative Specialist I	50	9,427
Behavioral/Soc		10-1332-5015		
	Fuller, Brandy	Administrative Specialist I		19,829
Callaga of Cai	9. Funding a spin of	40 4440 5045		
College of Sci	Talley, Virginia	10-1410-5015 Administrative Specialist I		10.251
	Unfilled	Administrative Specialist III		19,251 30,232
	Offililed	Administrative Specialist III		49,483
				75,705
Agriculture		10-1411-5015		
<u> </u>	Mire, Callie	Agriculture Technician		20,600
	,			
Nursing		10-1413-5015		
	Hickson, Stacey	Administrative Specialist II		21,827
Math & Compu		10-1432-5015		_
	Smith, Brittany	Administrative Specialist I		19,421
Hamara O-II		10 1150 5015		
Honors Colleg		10-1450-5015		00.444
	Wingfield, David	Administrative Specialist III		28,444
School of Grad	luate Studies	10-1510-5015		
ochool of Glac	Burton, Talia	Administrative Specialist I		18,855
	Darton, Talia	Administrative openalist i		10,000

Department	Name	Account # / Position	%	Salary
Golden Triangle		10-3010-5015		
	Morton, Janell	Coordinator		32,000
Library		10-4010-5015		
	Howard, Holli	Instruction/Public Services Librarian		27,482
	Knight, Tanya	Library Technician		23,414
	Lee, Elizabeth	Library Technician		22,482
	Szadziewicz, Stephanie	Library Technician		22,954
				96,332
Farm/Dairy		10-4300-5015		
	Kelley, Rita	Administrative Specialist I	50/PT	11,786
SAU Aquatic (Center	10-4350-5015		
or to riquatio t	Ray, Terry	Aquatic Center Coordinator		22,919
	,	1.17		22,010
Institutional Ef	ffectiveness	10-4518-5015		
	Dunham, Jake	Administrative Specialist I		18,855
Information To	ech Srvcs M&S	10-4523-5015		
inionnation re	Childs, Daniel	Desktop Services Technician	75	23,793
	Gardner, William	Desktop Services Technician Desktop Services Technician	50	14,625
	Lamb, Kenneth	PC/Telecommunications Technician	30	37,932
	McDonald, Matthew	Senior Desktop Analyst	50	22,267
	Unfilled	System Analysist and Programer	30	28,000
		System / maryolot and 1 regramo.		126,617
Technology C	omputor Lab	10-4530-5015		
recillology C	Childs, Daniel	Desktop Services Technician	25	7,931
	Gardner, William	Desktop Services Technician	50	14,626
	McDonald, Matthew	Senior Desktop Analyst	50	22,267
	Webbriaid, Wattriew	Genior Desicop Analyst	30	44,824
A de de de cont		40.4570.5045		
Advising Cent		10-4570-5015		25 722
	Hall, Elizabeth	Administrative Specialist II		25,732
Student Life		10-5100-5015		
	England, Jennifer	Administrative Specialist I		18,855
Student Activit	ties	10-5110-5015		
2.000/11/10/17/10	Lindsey, Lydia	Student Activities Coordinator		24,954
	ziridooy, zyala	Cladelly retriving Cool all later		2 1,00 1
Employment Resource Center		10-5300-5015		
	DeLoach, Jennifer	Student Employment Coord/Early Alert Spec.		25,000
Testing/Disabi	ility Services	10-5310-5015		
Keith, Kristen		Testing Coordinator		30,000
	Unfilled	Administrative Specialist		20,000
		- manager of comme.		50,000
				,-30

Department	Name	Account # / Position	<u>%</u>	Salary
Financial Aid		10-5400-5015		
	Berry, Sharee	Financial Aid Analyst		27,000
	Cassidy, Shelley	Administrative Specialist II		24,854
	Edmonson, Courtney	Financial Aid Analyst		29,251
	Moore, Essie	Financial Aid Loan Officer		42,511
	Moore, Kimberly	Financial Aid Counselor		32,000
	Mullins, Vicki	Financial Aid Analyst		29,251
	O'Neal, Jodi	Financial Aid Analyst		31,549
	Unfilled	Financial Aid Analyst		29,251
				245,667
Enrollment Sei	m via a a	10-5500-5015		
Enrollment Sei				05.000
	Dodson, Lauren	Admission Data Specialist		25,268
	Feemster, Julie	Administrative Specialist I		20,000
	Malone, Alta	Administrative Specialist II		23,414
	Watson, Karen	Administrative Specialist III		30,074
	Wilkerson, Laura	Admiss. Transfer & Data Coordinator		36,146
				134,902
Office of Intern	national Students	10-5505-5015		
	Barnes, Rebekah	Administrative Specialist III		25,268
Registrar		10-5600-5015		
	Baldwin, Laura	Administrative Specialist I		20,000
	Dodson, Jamie S	Registrar Assistant II		36,922
	Moore, Victor	Registrar Assistant		21,648
	Sharpe, Amanda	Assistant Registrar		34,234
				112,804
Aganay Transf	ioro	10-6001-5015		
Agency Transf		Administrative Specialist II		24 027
	Williams, Brooke	Administrative Specialist II		21,827
President		10-6110-5015		
	Davis, La'Tricia	Assistant to the President		44,187
VP Academic		10-6120-5015		
	Crisp, Keisha	Assistant to the VPAA		33,990
	Wright, Kayla	Administrative Specialist I	50	9,428
				43,418
VP Finance		10-6135-5015		
VI I manoo	Torrence, Barbara	Accounting Tech/Adm Spec III		29,253
\/D 0(!	f _:	40.0440.5045		
VP Student Affairs		10-6140-5015		E0 005
	Askew, Arvia L	Administrative Assistant II	/	53,823
	Plummer, Amy	Admin Specialist II/Stud Affairs Proj. Coord.	75/PT	24,843
	Taylor, Deana	Campus and Community Welfare Coordinator		35,000
				113,666

<u>Department</u>	<u>Name</u>	Account # / Position	<u>%</u>	<u>Salary</u>
Office of Acco	unting	10-6200-5015		
Office of Acco	Copeland, Kendra	Fiscal Specialist		34,500
	Garrett, Brenda K	Accounting Tech II		38,120
	Haltom, Jeanne	Grant Accountant		33,000
	Jester, Emily	Assistant Controller for Finance		42,230
	Johnson, LeShan	Accountant		33,000
	O'Dell, Jill	Accountant I		25,268
	Pierce, Karen	Assistant Controller		42,048
	Snowden, Bria	Fiscal Support Technician/Cashier		
		···		21,000 22,084
	Stephens, Tara	Fiscal Support Technician/Cashier		291,250
Human Resou	Irces	10-6300-5015		
Traman recod	Williams, Patricia	HR Specialist		28,165
	villario, i atroia	The Opposition		20,100
Purchasing/Pa	avroll	10-6305-5015		
i dionasing/Fa	Austin, Phyllis	Fiscal Support Specialist		29,733
	Banks, Debra D	Purchasing Specialist		47,031
	Campbell, Halee	Purchasing Specialist Purchasing Specialist		26,000
	Pennington, Kristy	Purchasing Asst/DPS Manager		32,000 134,764
Telephone-En		10-6312-5015		
	Moore, Verna	Switchboard Operator		19,829
Motor Pool		10-6320-5015		
Wiotor i coi	Richerson, Neal	Skilled Tradesman (Mechanic)		37,832
	·			·
Police		10-6330-5015		
	Austin, William	MCIS Bldg Fac./Bldg Security Spec.		25,268
	Avery, James	Public Safety Officer		39,323
	Good, Boyd	Assistant Chief of Police		58,996
	Lovell, Marjorie	Public Safety Officer		35,000
	McMahen, Charles	Public Safety Officer/Detective		42,397
	O'Dell, Gary R	Administrative Specialist III		35,743
	Phillips, Clint	Public Safety Officer		32,960
	Rasberry, Rodney	Public Safety Officer		38,910
	, , , , , , , , , , , , , , , , , , ,	,		308,597
Police-Public S	 Safetv	10-6331-5015		
2	Crisp, Jayson	Public Safety Officer		34,000
				2 .,230
Administrative	Technology	10-6400-5015		
7 10.1111110110111110	Riggins, Pam	Software Support Specialist/Programmer		44,433
Alumni		10-6410-5015		
	Srebalus, Kaitlyn	Administrative Specialist I		18,855
SAU Foundation		10-6420-5015		
	Owen, Patricia	Accounting Tech		34,816
Development		10-6421-5015		
	Waters, Angie	Administrative Specialist II		22,000
	, 9 -	1 22 22		,

Department	<u>Name</u>	Account # / Position	<u>%</u>	<u>Salary</u>
Communications (Web)		10-6439-5015		
	Kee, Rebekah	Social Media Coordinator		24,200
Communication	on Center	10-6440-5015		
	Hall, Derek	Administrative Specialist I		20,225
	Marsh, Daniel	Communication Assistant		30,900
	,			51,125
Plant Administ	tration	10-7100-5015		
T Idill / Idillino	Finney, Charles	Special Assistant		32,217
	Harper, Donna	Administrative Specialist III		25,268
	Hudman, Brenda	Administrative Specialist III		25,268
	Williams, Kerri	Shipping/Receiving Coordinator		30,062
		Chipping Receiving Coordinates		112,815
Corportry		10-7210-5015		
Carpentry	Goodner, Thomas	Skilled Tradesman		29,251
	Johnson, Edgar	Skilled Tradesman		26,416
	Keith, Dylan	Equipment Operator		25,268
	Stohler, Aaron	Journeyman Tradesman		32,604
	Unfilled	Skilled Tradesman		37,332
	Offililed	Skilled TradeSillati		150,871
Electrical		40 7045 5045		
Electrical		10-7215-5015		20.442
	Labit, Keith	Skilled Trades Supervisor		36,143
	Standoak, Earnest	Electrical Specialist		32,784 68,927
				00,021
Painting		10-7225-5015		
	Jones, Robert	Skilled Trades Supervisor		44,475
	Watson, Darryl	Skilled Tradesman		34,825
				79,300
Plumbing		10-7230-5015		
	Bailey, Eric	Maintenance Assistant		29,599
	Kirkpatrick, George	Skilled Trades Supervisor		39,920
	,	·		69,519
Custodial		10-7300-5015		
- 40104141	Hines, Mary M	Skilled Trades Supervisor		40,312
	Whatley, Mary Ann	Institutional Services Assistant		20,057
	a.oj, mary rum			60,369

Department	Name	Account # / Position	%	Salary
Department	<u>ivame</u>	Account #71 Osmon	70	<u>Odiai y</u>
Grounds		10-7500-5015		
	Fantini, Carmen	Maintenance Assistant		24,462
	Harrell, Hunter	Maintenance Assistant		20,788
	Merrell, Kelly A	Heavy Equipment Operator		31,749
	Stuckey, Matthew	Equipment Operator		20,788
	Taylor, Steven	Skilled Trades Supervisor		32,600
	Tripp, Delmer	Landscape Assistant		17,680
	Unfilled	Senior Gardener		24,528
	Unfilled	Equipment Operator		23,288
	Wallace, Brent	Maintenance Assistant		23,553
	Williams, Kevin	Maintenance Assistant		20,788
				240,224
Total Education	onal & General			3,493,629
Athletic Admin	istration	20-1010-5015		
	Disotell, Lynn	Fiscal Support Technician		26,960
	Strickland, Darius	Manager of Athletic Facilities		32,000
	Sutton, Hannah	Athletic Insurance Admin/Asst Ath Trainer		40,994
		7 tanoto modrano 7 taninin 1000 7 tan 11 tanoi		99,954
Student Housin	าต	20-2000-5015		
	Wright, Lillie	Student Housing Specialist		27,923
	g, <u>_</u>	Ottadon Frodoning Operation		
Reynolds Cent	er	20-5021-5015		
riojnoido com	Carrothers, Kathy	Administrative Specialist II		25,732
Post Office		20-7011-5015		
	Goodwin, Kathy	Mail Services Coordinator		21,237
	Unfilled	Administrative Specialist I		20,000
				41,237
				,
Health Service	s	20-8011-5015		
	Carter, Jonni	Administrative Specialist II		21,827
Total Auxiliar	y			216,673
Tatal Falses di				0.740.000
Total Education	onal & General and Auxiliary			3,710,302
Grants: *				
Education Ren				
	Gray, Amanda	Administrative Specialist II		22,350
Student Suppo	art Services			
Student Suppo	Rogers, Connie	Administrative Specialist II		22,482
	Rogers, Corrile	Autimistrative Opecialist II		22,402
Title IV-E				
	Bragg, Lindsay	Administrative Specialist II		29,518
Talent Search				
3.5 554.511	Smith, Sandra	Administrative Specialist I		19,829
				, -

_				
<u>Department</u>	<u>Name</u>	Account # / Position	<u>%</u>	<u>Salary</u>
Upward Bound				
	Morris, Peggy	Administrative Specialist II	87	19,585
Upward Bound	 			
	Morris, Peggy	Administrative Specialist II	13	2,926
Total Grants:				116,690
*Contracts sub	ject to grant approval.			
*Contracts in th	ne Restricted Departments	may have different fiscal years.		
*Contracts also	subject to grant continuan	ce.		
Total Classifie	ed Salaries			\$ 3,826,992
		_		