



#### Office of the President

### **MEMORANDUM**

TO : Board of Trustees

**FROM**: David F. Rankin, President

**DATE**: May 14, 2014

RE: 2014 - 2015 Operating Budget Overview

The budget for the Southern Arkansas University Magnolia campus is submitted for your review and approval.

The budget for Southern Arkansas University assumes state revenue flows according to the latest ADHE projection. It includes the total amount of category A, \$15,584,976, of the Revenue Stabilization Act.

Tuition is \$3,150 per semester for full-time undergraduate students, enrolled in 15 hours, plus a \$10.50 per credit hour computer technology fee, a \$5 assessment fee, a \$5 publication fee, a \$4 per credit hour activity fee, an \$8 document fee, a \$2 per credit hour health fee, a \$18 per credit hour facility fee, a \$2.50 per credit hour library fee, a \$5 per credit hour student recreation fee, a \$1 per credit hour student activity enrichment fee, a \$1 per credit hour public safety fee, a \$10 lab fee for non-science related courses, and a \$25 lab fee for science related courses (lab fees are only for those students taking specified labs). The \$3,150 includes a \$17 per semester hour athletic fee for all full time and part time, on campus students. Students enrolled in over 15 credit hours will be assessed a per credit hour rate of \$100 on the additional credit hours.

The in-state tuition increase for 2014-15 includes a:

\$6 increase per credit hour in undergraduate tuition and a \$8 per credit hour increase in graduate tuition

\$20 per credit hour fee for engineering courses

These tuition/fee rate changes result in a 3.65% increase for students taking 15 credit hours per semester.

The requested room and board charges for 2014-2015 will be \$2,655 per semester for traditional housing and a continuous dining meal plan, which is a 5.73% increase.

The room portion of these revenues will help fund construction of additional technology improvements, student housing renovations, and the increased costs of operation. The board increase is a reflection of the increased cost to the university from our food service contractor.

Memorandum/Board of Trustees May 14, 2014 Page 2

Based on the above requests the total cost of attendance for students enrolled in 15 credit hours a semester will increase by:

3.65% Tuition/Fees (Off-Campus students)

4.49% Tuition/Fees / Room and Board (On-Campus students)

### Budget income estimates employ the following data and assumptions:

- 1. The total state funding for fiscal year 2014-15 is \$16,817,240. The increase of \$130,276 is through general operating category B funding of the Revenue Stabilization Act.
- 2. Tuition projections are based on the 2013-14 actual enrollment with 90% of the tuition increase computed into the amount.
- 3. Student fee projections are based on the 2013-14 actual enrollment.
- 4. Auxiliary revenues reflect additional funds due to an increase in room and board rates and an adjustment to the actuals for 2013-14.
- 5. Other revenues remain relatively constant.

### Budget expenditures are driven by:

- A reserve to fund a cost of living increase of 1.5% for non-classified employees and 1.0% for classified employees has been included. Additional funds have been budgeted to fund promotions and tenure.
- 2. The other major changes are in utility cost, debt service, and maintenance contracts. The university makes up the difference between the endowed income and the actual amount of tuition from the endowed scholarship program.
- 3. The remaining changes are small adjustments based on changing conditions in specific departments and in efforts to streamline operations.

The total proposed operating budget for Educational & General and Auxiliary funds for Southern Arkansas University in Magnolia is \$51,211,900.

Full-Time Tuition (on-campus)	\$3,150 (15 hrs.)	Summer 2015 based on hourly rate
Per Hour	\$ 210/hr. \$ 325/hr. \$ 262/hr. \$ 390/hr. slude an Athletic Fee of \$17	\$210/hr. \$325/hr. \$262/hr. \$390/hr. 7 per credit hour.
General Fees Activity Fee	\$1/hr.^ \$40 \$60 \$5/sem \$20 \$50 \$10.50/hr.^ \$50 \$10 \$40 \$8/sem.^ \$18/hr.^ \$50 \$100 \$50 \$100 \$50 \$100 \$50 \$100 \$50 \$100 \$50 \$100 \$50 \$100 \$50/n \$50 \$100 \$50/n \$100 \$100 \$100 \$2/hr.^ \$100 \$100 \$15 \$25/ \$15	N/A^ \$1/hr.^ \$40 \$60 N/A N/A N/A N/A \$50 \$10.50/hr.^ \$50 \$10 \$40 \$8/sem.^ \$18/hr.^ \$50 \$100 \$50^ \$20^ \$50 \$10 \$25 \$40^ \$50^ \$2.50/hr.^ \$80* \$35 \$17/hr. \$100 N/A^ \$20^ \$1/hr.^ N/A \$2/hr.^ N/A N/A \$2/Transaction \$15 \$15*^
Graduate Fees (General Fees apply as indic Graduation Fee (graduate)	\$110 \$25 \$30	\$110 \$25 \$30 \$100

### >Refund Percentage Brackets

Fall	
80%	September 2 - September 10
60%	September 11 - September 17
40%	September 18 - September 24
20%	September 25 - October 1

### Spring

80%	January 19 - January 28
60%	.January 29 - February 4
40%	February 5 - February 11
20%F	ebruary 12 - February 18

### Winter and Spring Intersessions

100%	. 1st day of class
50%	2 <sup>nd</sup> day of class
No refund after 2 <sup>nd</sup> day of cl	lass

### **Summer and Long Summer**

80%	1st - 2nd day of class
60%	3 <sup>rd</sup> - 4 <sup>th</sup> day of class
40%	5 <sup>th</sup> - 6 <sup>th</sup> day of class
20%	7th - 8th day of class

### Sub Terms with Fall and Spring

100%	1 <sup>st</sup> - 3 <sup>rd</sup>	day	of	class
80%	4 <sup>th</sup> - 6 <sup>th</sup>	day	of	class
60%	7 <sup>th</sup> - 9 <sup>th</sup>	day	of	class
40%1	$0^{th}$ - $12^{th}$	day	of	class
20%1	$3^{th}$ - $15^{th}$	day	of	class

### **Registration Fees**

Tuition and Fees are not payable in installments for summer or intersession terms.

### Fall Term

All registration and course fees for those advance registering for Fall 2014 are due by August 21, 2014. Those registering on August 25-26 must pay on those dates.

### **Spring Term**

All registration and course fees for those advance registering for Spring 2015 are due by January 8, 2015. Those registering on January 12-13 must pay on those dates.

#### Notice

The University reserves the right to change the amounts of fees and on-campus meals and housing charges or to add new charges at any time such action is deemed necessary.

Book charges are not included in the above fees.

Applies to undergraduates and graduates
 \* If not purchased in fall or spring



# SOUTHERN ARKANSAS UNIVERSITY Housing and Board Rates

#### >Housing and Rates 2014-2015

Traditional Residence Halls	Fall / Spring (Per Term)	Summer (Per Term)
Bussey Hall	\$1,350	\$436
Greene Hall	\$1,350	\$436
Harrod Hall	\$1,350	\$436
Honors Hall South	\$1,350	\$436
Talbot Hall	\$1,350	\$436
Talley Hall	\$1,350	\$436
Suite-style Residence Halls	Fall / Spring (Per Term)	Summer (Per Term)
Fincher Hall	\$1,709	\$552
Honors Hall North	\$1,709	\$552
University Hall	\$2,075	\$667

Fall and spring semesters - Private rooms are an additional \$400 per semester when available. Summer semester - Private rooms are an additional \$125 per five-week session when available.

	the state of the s	
Apartments University Court	Fall / Spring (Per Term) \$4,228	Summer (Per Term) \$1,112
University Village (Per Bed)		
2 bdrm / 9 month lease	\$3,201	\$1,067
2 bdrm / 12 month lease	\$2,786	\$929
2 bdrm Early (12 in 9)	\$3,715	N/A
4 bdrm / 9 month lease	\$2,885	\$961
4 bdrm / 12 month lease	\$2,449	\$816
4 bdrm Early (12 in 9)	\$3,265	N/A
Family / 9 month lease	\$5,727	\$1,612
Family / 12 month lease	\$5,260	\$1,465
Family Early (12 in 9)	\$6,725	N/A

### **Deferred Payment Plan Dates**

E - 11	1 20	4 4
Fai	1 70	14
· ui		

by August 21, 2014\*\* by September 19, 2014 by October 17, 2014 by November 14, 2014

by December 5, 2014

Spring 2015 by January 8, 2015\*\*\* by February 20, 2015 by March 20, 2015 by April 17, 2015

by May 8, 2015

\*\* Advance registered students must pay by August 21, 2014
 \*\*\* Advance registered students must pay by January 8, 2015

#### >Board Options 2014-2015

(Students living in residence halls and apartments must choose a board plan.)

Residence Halls Board Options:

Traditional and suite-style residents must choose one of the following:

	Fall/Spring	Summer
	(Per Term)	(Per Term)
Platinum Total Access	.\$1,361	N/A
(Unlimited plus \$125 DB)		
Gold	.\$1,305	N/A
(10 meals per week plus \$140 DB)		
Silver Total Access	.\$1,305	\$388
(Unlimited plus \$75 DB - fall/spring only	)	

### **University Village and University Court Board Options:**

UV and UC residents must choose	one of the follow	ing:
Option 1	\$400	N/A
(All DB)		
Option II	\$500	N/A
(All DB; additional \$25 added to ac	count for total o	of \$525 DB)
Option III	\$742	N/A
(5 meals per week plus \$160 DB)		
Or any of the Residence Halls Board Options listed above		

#### **Commuter Meal Options**

Commuter 50 MP w/\$100 E	DB\$433
Commuter 30 MP w/\$50 DI	3\$266
Commuter 20 MP w/\$25 DB	3\$168
Straight Declining	\$125 Minimum

#### **Declining Balance (DB)**

Declining Balance dollars work on the same principle as bank debit cards. Each time you make a food purchase with your DB card, the total cost of your food purchase is subtracted from the dollar balance in your account. DB dollars carry over from the fall to the spring semester.

#### >SAU Residence Halls

SAU residence halls are available for housing full-time students during the fall and spring semesters and summer sessions in which they are enrolled. As requested by the students, the plan allows students to have the privilege of continuous dining during the fall and spring semesters. Continuous dining allows a student to eat in the dining hall during the time from 7 a.m. to 9 p.m. (except for two brief periods reserved for cleaning).

Temporary housing is provided during holidays and between semesters and terms for international students, for students who are unable to travel to their homes, and for students working locally for a fee of \$15 per night.

Students may pay the entire room and board costs at the beginning of each semester or in five installments, the first of which is due the beginning of each semester. Room and board for each summer session is due at the beginning of each summer session.



# SOUTHERN ARKANSAS UNIVERSITY COMPARISON OF PRIOR YEAR TO CURRENT YEAR (BUDGET) -27 LINE REPORT FOR THE YEAR ENDED JUNE 30, 2015

		 2013-2014	2014-2015	Difference	% of Total
	REVENUE:				
1	TUITION	\$ 19,812,127	\$ 20,403,066	\$ 590,939	39.08%
2	OTHER STUDENT FEES	3,750,360	3,936,445	186,085	7.54%
3	STATE APPROPRIATIONS	16,686,964	16,817,240	130,276	32.21%
4	GIFTS AND GRANTS	1,171,533	1,177,495	5,962	2.26%
5	SALES AND SERVICES	166,590	173,590	7,000	0.33%
6	OTHER	 194,776	184,525	(10,251)	0.35%
7	TOTAL E&G REVENUE	41,782,350	42,692,361	910,011	81.77%
8	AUXILIARY REVENUE	 9,448,695	9,520,059	71,364	18.23%
9	TOTAL OPERATING REVENUES	51,231,045	52,212,420	981,375	100.00%
4.0	EXPENDITURES:	47 500 700	47.050.405	100 700	0.4.000/
10	SALARIES	17,523,726	17,953,465	429,739	34.39%
11	GRADUATE ASSISTANTS	548,400	617,680	69,280	1.18%
12	STUDENT LABOR	1,394,289	1,440,789	46,500	2.76%
13	EXTRA HELP	254,111	254,111	-	0.49%
14	FRINGE BENEFITS	6,557,847	6,812,248	254,401	13.05%
15 16	SUPPLIES AND SERVICES TRAVEL	6,073,590	6,223,446	149,856	11.92%
17	UTILITIES	567,033 2,125,329	616,329 2,200,358	49,296 75,029	1.18% 4.21%
18	INSURANCE	335,060	2,200,356	(72,625)	
19	SCHOLARSHIPS	8,090,522	8,199,813	109,291	15.70%
20	EQUIPMENT	664,095	710,691	46,596	1.36%
21	LIBRARY HOLDINGS	400,917	480,917	80,000	0.92%
22	TRANSFERS TO (FROM) OTHER FUNDS	220,495	220,495	-	0.42%
23	DEBT SERVICE	3,432,516	4,111,795	679,279	7.88%
24	MAINTENANCE & SERVICE CONTRACTS	2,111,540	2,107,328	(4,212)	
25	PAYMENT TO HOUSING TRUSTEE	 930,935	-	(930,935)	0.00%
26	TOTAL OPERATING EXPENDITURES	 51,230,405	52,211,900	981,495	100.00%
27	SURPLUS/(DEFICIT)	\$ 640	\$ 520		

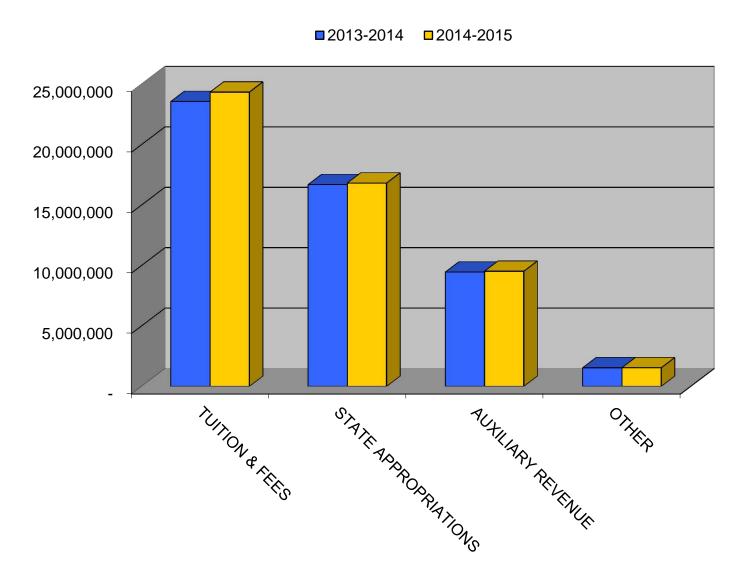
Note: Athletic Fees are included in Tuition Revenue.

#### Line #

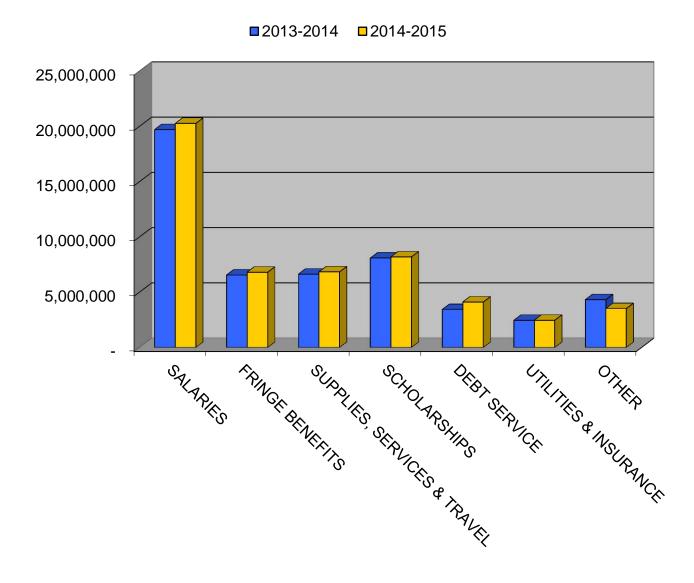
#### **NOTES TO THE 27-LINE REPORT**

- Tuition revenue reflects an increase in 2014-15. Current year enrollment figures served as a base for tuition income. The 2014-15 budgeted tuition includes a \$6 per credit hour increase for in-state undergraduate students. The University continues to provide a more conservative tuition budget by projecting only 90% of the expected tuition increase to be realized.
- 2 Student fee increases include a facility fee of \$1 per hour, a technology fee of .50 per hour, and a library fee of \$1.50 per hour.
- 3 State appropriation funding from the General Operating Fund is anticipated to increase from the prior year's budget amount based on the Revenue Stabilization Act.
- Gifts and grants show an increase due to additional funds expected to be received from the SAU Foundation for scholarships. This increase was offset by a decline in funds received from the Magale Library Trust and other endowment income.
- 5 Sales and services increased slightly due to miscellaneous farm sales. This amount was offset by the continued reduction of the dairy farm productions.
- The decrease in other revenue is attributable to the elimination of grants research reimbursements from SAU Tech due to system restructuring.
- Auxiliary revenue reflects a 3.5% increase in most room and board rates. Additional adjustments were made to increase football gate receipt revenue and to reflect NCAA grant funds for the softball program.
- The increase in salaries reflects a salary reserve of 1.5% for faculty and administrative employees. The reserve for classified employees was limited to 1.0% due to state guidelines. The cost of living and most payroll adjustments will be held until Fall 2014 when enrollment indicates that tuition revenue will be sufficient to fund the increase. Additionally, there will be a limited number of promotions and tenure in academic departments.
- The increase in fringe benefits is directly related to the anticipated salary increases.
- The increase in supplies and services is primarily attributable to additional expenses budgeted for food service contracts and technology supplies. These expenses were offset by an increase in room and board rates and technology fees. In addition, funds were budgeted for University admissions software, academic accreditation, and University marketing efforts.
- 16 The travel increase is due to rising costs of fuel and expenses for team travel.
- The utilities increase is attributable to the rising costs of natural gas and an increase in utility allocations across campus for the year.
- Scholarships increased due to the addition of the men's and women's track and field program. Other increases include additional over 60 waivers and contiguous county waivers expected.
- 21 Library holdings are anticipated to increase to allow for additional library subscriptions and holdings.
- Debt service increased due to the funding requirements of the 2014 bond issue. This bond issue refinances an operating lease held outside the University and reclassifies it as a University financed issue.

# **Comparison of 27-Line Report Revenues**



# **Comparison of 27-Line Report Expenditures**

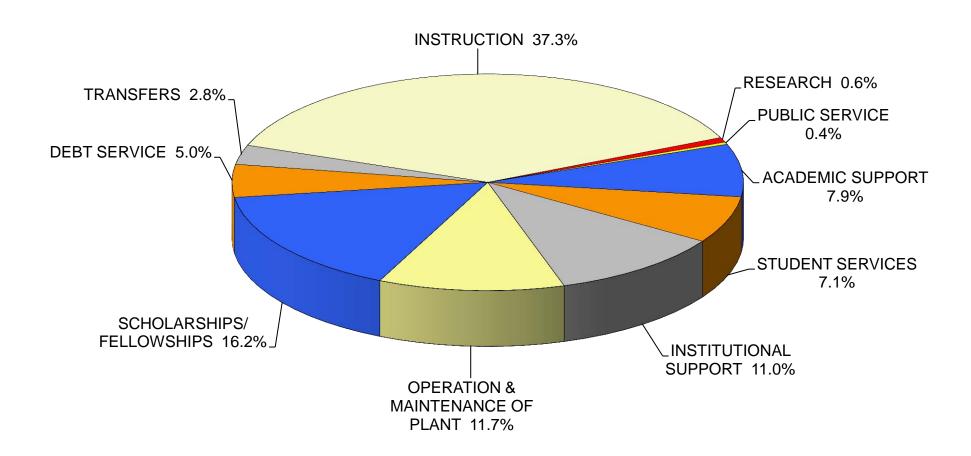


# SOUTHERN ARKANSAS UNIVERSITY CURRENT FUND EXPENDITURES -- UNRESTRICTED EDUCATIONAL & GENERAL (BUDGET) MAJOR OBJECT CLASSIFICATION FOR THE YEAR ENDED JUNE 30, 2015

	SALARIES	EXTRA HELP	ı	BENEFITS	EXPENSES SUPPLIES	ç	DEBT SERVICE		CAPITAL OUTLAY	TF	RANSFERS		TOTAL
INSTRUCTION	 <u> </u>			<u> </u>	00112120		<u> </u>		0012/11		WIIIO LITO		101712
TEACHING SALARIES	\$ 9,288,177		\$	3,728,618								\$	13,016,795
DEPT. OPERATING EXPENSE	1,305,545	\$ 882,376		171,300	\$ 491,251			\$	163,100	\$	29,700	•	3,043,272
OFF-CAMPUS CREDIT	20,715			8,092	5,051								33,858
TOTAL INSTRUCTION	10,614,437	882,376		3,908,010	496,302	)			163,100		29,700		16,093,925
RESEARCH	94,875	3,000		80,343	125,106	ļi							303,324
PUBLIC SERVICE	34,540	27,100		14,576	74,946						•		151,162
ACADEMIC SUPPORT											•		
LIBRARIES	296,393	70,100		115,778	19,896				480,917				983,084
ORGANIZED ACTIVITIES	118,610	147,000		49,277	126,850				25,220				466,957
OTHER ACADEMIC SUPPORT	547,387	51,430		215,310	734,436				355,445				1,904,008
TOTAL ACADEMIC SUPPORT	962,390	268,530		380,365	881,182				861,582				3,354,049
STUDENT SERVICES	1,426,275	247,426		560,304	661,453				56,295		43,500		2,995,253
INSTITUTIONAL SUPPORT	2,613,873	108,538		1,040,192	914,210	,			25,165		5,000		4,706,978
OPERATION & MAINTENANCE OF PLANT													
UTILITIES					1,362,411								1,362,411
OTHER OPERATION & MAINTENANCE	 1,031,594	138,124		406,512	1,856,364	\$	138,009	_					3,570,603
TOTAL OPERATION & MAINTENANCE OF PLANT	 1,031,594	138,124		406,512	3,218,775		138,009				82,945		5,015,959
SCHOLARSHIPS/FELLOWSHIPS					6,767,913			_					6,767,913
DEBT SERVICE						,	2,094,519						2,094,519
SUB-TOTAL	 16,777,984	1,675,094		6,390,302	13,139,887		2,232,528	-	1,106,142		•		41,321,937
TRANSFERS													
MANDATORY													
NON-MANDATORY											1,235,581		1,235,581
TOTAL EXPENDITURES & TRANSFERS	\$ 16,777,984	\$ 1,675,094	\$	6,390,302	\$ 13,139,887	\$	2,232,528	\$	1,106,142	\$	1,396,726	\$	42,718,663

# **EDUCATIONAL & GENERAL EXPENDITURES**

For the year ended June 30, 2015

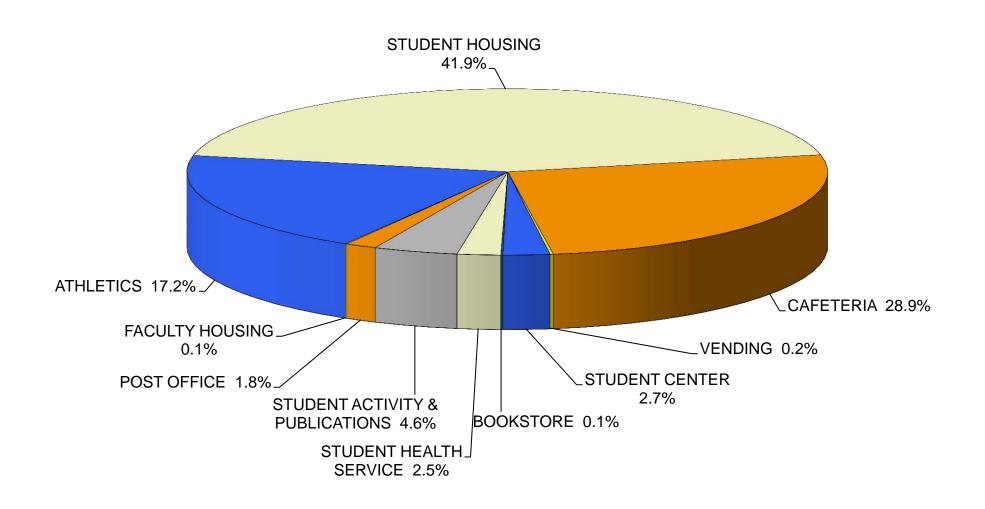


# SOUTHERN ARKANSAS UNIVERSITY CURRENT FUND EXPENDITURES -- AUXILIARY (BUDGET) MAJOR OBJECT CLASSIFICATION FOR THE YEAR ENDED JUNE 30, 2015

			EXTRA			Е	XPENSES		DEBT	C	CAPITAL			
	S	ALARIES	HELP	В	ENEFITS	5	SUPPLIES		SERVICE	(	DUTLAY	TI	RANSFERS	TOTAL
ATHLETICS	\$	717,883	\$ 153,000	\$	255,081	\$	1,832,524	\$	90,918	\$	58,580	\$	(1,235,581) \$	1,872,405
STUDENT HOUSING		222,703	329,575		82,770		1,670,897		1,758,612		26,886		43,750	4,135,193
FACULTY HOUSING							8,502							8,502
CAFETERIA							2,470,610	_						2,470,610
VENDING													15,600	15,600
STUDENT CENTER		65,547	88,634		23,510		58,106	_					(13,125)	222,672
BOOKSTORE							9,525	_						9,525
STUDENT HEALTH SERVICE		124,348	8,997		44,455		29,106	_						206,906
STUDENT ACTIVITY & PUBLICATIONS		13,599	40,780		4,828		300,499		29,737				13,125	402,568
POST OFFICE		31,401	16,500		11,302		90,053	-						149,256
SUB-TOTAL		1,175,481	637,486		421,946		6,469,822		1,879,267		85,466		(1,176,231)	9,493,237
TRANSFERS														
TOTAL EXPENDITURES & TRANSFERS	\$	1,175,481	\$ 637,486	\$	421,946	\$	6,469,822	\$	1,879,267	\$	85,466	\$	(1,176,231) \$	9,493,237

# **AUXILIARY EXPENDITURES**

For the year ended June 30, 2015



# SOUTHERN ARKANSAS UNIVERSITY REVENUE REPORT

Account #	Account Title	Amount
10-0000-4000	TUITION-UG-RESSEMESTER	\$ 11,875,144
10-0000-4001	TUITION-UG-RESSUMMER	815,798
10-0000-4001	TUITION-UG-NONRESSEMESTER	5,300,000
10-0000-4002	TUITION-UG-NONRESSUMMER	274,339
10-0000-4004	TUITION-GRADRESSEMESTER	1,142,615
10-0000-4005	TUITION-GRADRESSUMMER	564,519
10-0000-4006	TUITION-GRADNONRESSEMESTER	335,037
10-0000-4007	TUITION-GRAD-NONRESSUMMER	95,614
10-0000-4090	ATHLETIC FEE	(1,454,927)
TOTAL TUITION		18,948,139
10-0000-4101	COURSE FEE-MUSIC	10,000
10-0000-4102	COURSE FEE-NONCREDIT COURSES	50,000
10-0000-4103	COURSE FEE-STUDENT TEACHING	7,500
10-0000-4104	COURSE FEE-CHOIR	1,000
10-0000-4105	COURSE FEE-NURSING	40,000
10-0000-4109	CAREER/LIFE PLANNING	2,500
10-0000-4112	COURSE FEE-LIVE TEXT	70,000
10-0000-4114	SCIENCE LAB FEE	85,000
10-0000-4115	LAB REMEDIATION FEE	5,000
10-0000-4148	OTHER FEE-OFF CAMPUS	8,200
10-0000-4150	OTHER FEE-COURSE CHANGE	21,000
10-0000-4151	OTHER FEE-GRADUATION	60,000
10-0000-4152	OTHER FEE-LATE REGISTRATION	14,000
10-0000-4155	COMPUTER/TECHNOLOGY FEE	805,575
10-0000-4157	OTHER FEE-ASSESSMENT FEE	28,000
10-0000-4158	OTHER FEE-LABS	33,000
10-0000-4163	COMPUTER/TECH CLASSROOM	86,580
10-0000-4164	DEFERRED PAYMENT PLAN	25,000
10-0000-4165	LATE PAYMENT FEE	20,000
10-0000-4166	OTHER FEE-FACILITY FEE	606,060
10-0000-4167	OTHER FEE-DOCUMENT FEE	59,000
10-0000-4168	OTHER FEE-LIBRARY FEE	221,615
10-0000-4170	FACILITY FEE - CAPITAL IMP	940,335
10-0000-4171	TRANSACTION FEE	1,400
10-0000-4172	STUDENT RECREATION FEE	435,000
10-0000-4175	FRESH ORIENTATION FEES	30,000
10-0000-4177	NURSING COURSE FEE	70,100
10-0000-4178	GRADUATE APPLICATIONS FEES	9,000
10-0000-4180	PUBLIC SAFETY FEE	86,580
10-0000-4181	ON-LINE COURSE FEE	105,000
TOTAL OTHER S	STUDENT FEES	3,936,445
10-0000-4200	STATE APPRGENERAL OPER.	15,584,976
10-0000-4206	STATE APPREDUC EXCELLENCE	1,232,264
TOTAL STATE A	PPROPRIATIONS	16,817,240

# SOUTHERN ARKANSAS UNIVERSITY REVENUE REPORT

Account #	Account Title	Amount
10-0000-4303	FOUNDATION GIFT/GRANT	53,000
10-0000-4305	MAGALE-LIBRARY TRUST	36,000
10-0000-4306	FOUNDATION SCHOLARSHIPS	390,449
10-0000-4310	FEDERAL CWSP	325,983
10-0000-4315	SAU ENDOWMENT INCOME	20,000
10-0000-4316	PROFESSORSHIPS	71,563
10-0000-4317	REYNOLDS FOUNDATION INCOME	55,000
10-0000-4340	INDIRECT COST-FEDERAL PROG	160,000
10-0000-4342	INDIRECT COST RECOVERY-OTHER	60,000
10-0000-4344	PELL ADMINSTRATION	5,500
TOTAL GIFTS AN	ID GRANTS	1,177,495
10-0000-4404	HORSE STALL RENTAL	20,600
10-0000-4405	RENT- EDUC PROP	8,000
10-0000-4435	SALES-AUTO STICKERS	66,000
10-0000-4440	SALES-DISCARDED PROPERTY	6,000
10-0000-4446	SALES-ID REPLACEMENT	5,800
10-0000-4448	REVENUE-COPY SERVICE(NON DEPT)	5,000
10-0000-4455	SALES-WELLNESS CENTER LAB	3,000
10-0000-4460	SALES-BEEF CATTLE	35,000
10-0000-4466	SALES-MISC. FARM	22,500
10-0000-4476	REVENUE-VETERANS ADMIN.	690
10-0000-4480	FINGERPRINT FEE	500
10-0000-4493	INTEREST-OTHER	500
TOTAL SALES A	ND SERVICES	173,590
10-0000-4500	FINES-TRAFFIC	45,000
10-0000-4501	FINES-LIBRARY	1,000
10-0000-4502	FINES-RETURNED CHECK	500
10-0000-4503	FINES-LOST LIBRARY BOOKS	1,000
10-0000-4540	REIMB-MBITC BUILDING	38,025
10-0000-4575	TESTING FEE	4,000
10-0000-4599	OTHER INCOME	50,000
10-1422-4530	NATURAL RESOURCE RESEARCH CTR	45,000
TOTAL OTHER IN	NCOME	184,525
TOTAL EDUCATI	ONAL & GENERAL REVENUE	\$ 41,237,434

# SOUTHERN ARKANSAS UNIVERSITY

# **REVENUE REPORT**

Account #	Department	Account Title	Amount
20-0000-4310	AUXILIARY	FEDERAL CWSP	\$ 147,973
20-1010-4090	ATHLETIC ADMINISTRATION	ATHLETIC FEE	1,454,927
20-1012-4477	FOOTBALL	GATE RECEIPTS	20,000
20-1013-4473 20-1013-4477	MEN'S BASKETBALL	REVENUE-GAME GUARANTEE GATE RECEIPTS	7,500 7,500
			15,000
20-1014-4477	BASEBALL	GATE RECEIPTS	6,000
20-1016-4473	WOMEN'S BASKETBALL	REVENUE-GAME GUARANTEE	5,000
20-1025-4425	CONCESSIONS	SALES-CONCESSION	24,000
20-1027-4304	SOFTBALL	PRIVATE GIFT/GRANT	16,000
20-2000-4173 20-2000-4175 20-2000-4410 20-2000-4427 20-2000-4510 20-2000-4579 20-2000-4581	STUDENT HOUSING	UV SERVICE FEE FRESH ORIENTATION FEES RENT-RESIDENT HALL CAMPS AND CONFERENCES DEPOSIT FORFEITS HOUSING TERMINATION FEE HOUSING DAMAGE	105,250 200 5,295 35,000 24,500 19,500 10,000
			199,745
20-2001-4411	UNIVERSITY COURT	RENT-STUDENT APARTMENT	127,940
20-2009-4410 20-2009-4413	UNIVERSITY HALL	RENT-RESIDENT HALL RENT-RESIDENCE HALL (SUMMER)	224,540 15,168 239,708
20-2010-4410 20-2010-4413	HONORS HALL-NORTH	RENT-RESIDENT HALL RENT-RESIDENCE HALL (SUMMER)	254,340 60,410
			314,750

# SOUTHERN ARKANSAS UNIVERSITY

# REVENUE REPORT

Account #	Department	Account Title	Amount
20-2011-4410	GREENE HALL	RENT-RESIDENT HALL	410,020
20-2012-4410	TALBOT HALL	RENT-RESIDENT HALL	411,035
20-2013-4410 20-2013-4413	TALLEY HALL	RENT-RESIDENT HALL RENT-RESIDENCE HALL (SUMMER)	431,080 10,410
20-2014-4410 20-2014-4413	HONORS HALL-SOUTH	RENT-RESIDENT HALL RENT-RESIDENCE HALL (SUMMER)	214,485 55,955 270,440
20-2015-4410	BUSSEY HALL	RENT-RESIDENT HALL	468,495
20-2016-4410	HARROD HALL	RENT-RESIDENT HALL	427,740
20-2019-4410 20-2019-4413	FINCHER HALL	RENT-RESIDENT HALL RENT-RESIDENCE HALL (SUMMER)	260,560 5,295
20-2030-4411 20-2030-4434	UNIVERSITY VILLAGE	RENT-STUDENT APARTMENT C-STORE UNIVERSITY VILLAGE	1,460,742 4,000 1,464,742
20-3011-4412	FACULTY HOUSING	RENT-FACULTY HOUSING	20,580
20-4011-4426 20-4011-4428 20-4011-4433 20-4011-4437	CAFETERIA	SALES-STUDENT MEALS CAFETERIA COMMISSIONS C-STORE CONTRACT MAINTENANCE REIMB	3,105,290 75,000 1,500 45,000 3,226,790
20-4014-4431	VENDING-SNACK	SALES-VENDING SNACKS	3,000
20-4016-4430	VENDING-COKE/PEPSI	SALES-VENDING DRINKS	45,000

# SOUTHERN ARKANSAS UNIVERSITY REVENUE REPORT

Account #	Department	Account Title	Amount
20-5021-4405	REYNOLDS CENTER	RENT- EDUC PROP	15,000
20-5030-4408	STORY ARENA	RENT - STORY ARENA	15,000
20-5113-4403 20-5113-4425 20-5113-4477	RIDER RINK	RENT-ACTIVITIES BUILDING 2 SALES-CONCESSION GATE RECEIPTS	8,000 2,000 6,000
20-6011-4420	BOOKSTORE	COMMISSION SALES	200,000
20-7011-4402 20-7011-4478 20-7011-4599	POST OFFICE	RENT - POST OFFICE POSTAGE SALES OTHER INCOME	5,800 80,000 3,000 88,800
20-8011-4147 20-8011-4471	HEALTH SERVICES	OTHER FEE-STUDENT HEALTH FEE REVENUE-HEALTH SERVICES	173,160 5,000
20-9011-4092	BRAY	STUDENT PUBLICATION FEE	32,000
20-9013-4091	STUDENT ACT	STUDENT ACTIVITY FEE	316,016
20-9014-4091	ACTIVITY ENRICHMENT FEE	STUDENT ACTIVITY FEE	86,580
20-9200-4427	CAMPS AND CONFERENCES	CAMPS AND CONFERENCES	1,200
TOTAL AUXILI	ARY REVENUES		\$ 10,974,986
TOTAL E&G AN	ND AUXILIARY REVENUES		\$ 52,212,420

Account #	Department	Account Title		Amount
10-0000-5010	CURRENT E & G	TEACHING SALARIES	\$	90,000
10-1113-5010	ACCOUNTING/ECON/FINANCE		Ψ	576,674
10-1114-5010	MANAGEMENT/MARKETING/MIS			801,622
10-1211-5010	TEACHER EDUCATION			383,432
10-1214-5010	COUNSELING & PROF STUDIES			506,544
10-1221-5010	HKR			565,167
10-1225-5010	COLLEGE OF EDU-ASSESS-NCATE			61,811
10-1311-5010	ART			220,563
10-1312-5010	THEATRE & MASS COMMUNICATION			260,240
10-1315-5010	MUSIC			368,255
10-1321-5010	LANGUAGES			662,988
10-1331-5010	HISTORY			396,377
10-1332-5010	BEHAVIORAL/SOCIAL SCIENCES			472,896
10-1411-5010	AGRICULTURE			342,313
10-1412-5010	BIOLOGY			419,701
10-1413-5010	NURSING			905,958
10-1420-5010	ENGINEERING & PHYSICS			258,144
10-1421-5010	BIOCHEMISTRY & CHEMISTRY			302,903
10-1432-5010	MATH & COMPUTER SCIENCE			599,753
10-1433-5010	FRESH. RETENTION COURSES			22,352
10-5116-5010	RESIDENTIAL LEARNING COMMUN.			5,100
TOTAL FOR TE	ACHING SALARIES		\$	8,222,793
10-1110-5011 10-1210-5011 10-1310-5011 10-1410-5011	COLLEGE OF BUSINESS COLLEGE OF EDUCATION COLLEGE OF LIBERAL & PERF ARTS COLLEGE OF SCIENCE & ENGINEERING	SUMMER TEACHING-1ST SUMMER	\$	43,804 44,846 76,836 52,802 218,288
10 1110 5010		OUNTAINED TEACHING OND OUNTAINED		40.004
10-1110-5012	COLLEGE OF BUSINESS	SUMMER TEACHING-2ND SUMMER		43,804
10-1210-5012 10-1310-5012	COLLEGE OF EDUCATION COLLEGE OF LIBERAL & PERF ARTS			44,846 76,836
10-1310-5012	COLLEGE OF SCIENCE & ENGINEERING			52,802
10-1410-3012	COLLEGE OF SCIENCE & ENGINEERING			
				218,288
TOTAL FOR SU	JMMER TEACHING SALARIES		\$	436,576
			•	
10-1110-5013	COLLEGE OF BUSINESS	OVERLOAD PAY-FALL	\$	4,800
10-1210-5013	COLLEGE OF EDUCATION			15,000
10-1310-5013	COLLEGE OF LIBERAL & PERF ARTS			12,650
10-1410-5013	COLLEGE OF SCIENCE & ENGINEERING			11,500
10-1433-5013	FRESH. RETENTION COURSES			2,000
				45,950

Account #	Department	Account Title	A	mount
10-1110-5014 10-1210-5014 10-1310-5014 10-1410-5014 10-1433-5014	COLLEGE OF BUSINESS COLLEGE OF EDUCATION COLLEGE OF LIBERAL & PERF ARTS COLLEGE OF SCIENCE & ENGINEERING FRESH. RETENTION COURSES	OVERLOAD PAY-SPRING		4,800 15,000 12,650 11,500 2,000
				45,950
TOTAL FOR O	/ERLOAD PAY		\$	91,900
10-0000-5015	CURRENT E & G	CLASSIFIED SALARIES	\$	23,000
10-1110-5015	COLLEGE OF BUSINESS			28,747
10-1210-5015	COLLEGE OF EDUCATION			26,824
10-1211-5015	TEACHER EDUCATION			8,906
10-1212-5015	ADMISS, FIELD EXP, & LICENSURE			19,232
10-1214-5015	COUNSELING & PROF STUDIES			8,906
10-1221-5015	HKR			19,812
10-1310-5015	COLLEGE OF LIBERAL & PERF ARTS			25,268
10-1321-5015	LANGUAGES			13,524
10-1332-5015	BEHAVIORAL/SOCIAL SCIENCES			18,855
10-1410-5015	COLLEGE OF SCIENCE & ENGINEERING			28,747
10-1413-5015	NURSING			19,232
10-1432-5015	MATH & COMPUTER SCIENCE			21,844
10-1450-5015	HONORS COLLEGE			13,524
10-4010-5015	LIBRARY			68,803
10-4300-5015	FARM/DAIRY			11,208
10-4350-5015	SAU AQUATIC CENTER			18,855
10-4523-5015	INFORMATION TECH SERVICES			120,102
10-4530-5015	TECHNOLOGY COMPUTER LAB			77,708
10-4570-5015	ADVISING CENTER			24,469
10-5100-5015	OFFICE OF STUDENT LIFE			19,232
10-5110-5015	STUDENT ACTIVITIES			19,232
10-5300-5015	EMPLOYMENT RESOURCE CENTER			35,700
10-5310-5015	COUNSELING & TESTING			22,938
10-5400-5015	FINANCIAL AID			114,058
10-5500-5015	ENROLLMENT SERVICES			76,729
10-5550-5015	STUDENT SUCCESS			25,773
10-5600-5015	REGISTRAR			87,704
10-6110-5015	PRESIDENT			41,976
10-6120-5015	VP ACADEMIC AFFAIRS			37,406
10-6135-5015	VP FINANCE			25,773
10-6140-5015	VP STUDENT AFFAIRS			96,398
10-6200-5015	OFFICE OF ACCOUNTING			258,583
10-6300-5015	HUMAN RESOURCES			51,000
10-6303-5015	OFFICE OF PAYROLL			35,700
10-6305-5015	OFFICE OF PURCHASING			95,763
10-6312-5015	TELEPHONE - ENROLLMENT			18,855
10-6320-5015	MOTOR POOL			32,791
10-6330-5015	UNIVERSITY POLICE			220,617
10-6331-5015	POLICE - PUBLIC SAFETY FEE			31,327
10-6400-5015	ADMINISTRATIVE TECHNOLOGY			39,181
10-6410-5015	ALUMNI			21,827

Account #	Department	Account Title	Amount
10-6420-5015	SAU FOUNDATION		30,097
10-6440-5015	COMMUNICATIONS CENTER		90,612
10-7100-5015	PLANT ADMINISTRATION		148,661
10-7200-5015	BUILDING MAINT.		64,640
10-7210-5015	CARPENTRY SHOP		167,287
10-7215-5015	ELECTRICAL SHOP		59,742
10-7225-5015	PAINT SHOP		71,563
10-7230-5015	PLUMBING SHOP		60,256
10-7300-5015	CUSTODIAL		86,957
10-7500-5015	GROUNDS MAINT.		 191,195
TOTAL FOR E	DUCATIONAL & GENERAL CLASSIFIED SAL	ARIES	2,977,139
20-1010-5015	ATHLETIC ADMINISTRATION		58,531
20-2000-5015	STUDENT HOUSING		36,169
20-7011-5015	POST OFFICE		31,401
20-8011-5015	HEALTH SERVICES		 19,232
TOTAL FOR AL	JXILIARY CLASSIFIED SALARIES		145,333
			· · · · · ·
TOTAL FOR CL	LASSIFIED SALARIES		\$ 3,122,472
10-0000-5019	CURRENT E & G	CAREER SERVICE BONUS	\$ 60,000
10-0000-5020	CURRENT E & G	ADMINISTRATIVE SALARIES	\$ 59,000
10-1110-5020	COLLEGE OF BUSINESS		84,686
10-1113-5020	ACCOUNTING/ECON/FINANCE MANAGEMENT/MARKETING/MIS		4,500
10-1114-5020			9,000
10-1210-5020 10-1211-5020	COLLEGE OF EDUCATION		94,886
10-1211-5020	TEACHER EDUCATION ADMISS, FIELD EXP, & LICENSURE		4,500 4,500
10-1214-5020	COUNSELING & PROF STUDIES		56,156
10-1214-5020	HKR		12,000
10-1221-5020	COLLEGE OF EDU-ASSESS-NCATE		2,500
10-1310-5020	COLLEGE OF EDU-ASSESS-NOATE  COLLEGE OF LIBERAL & PERF ARTS		134,820
10-1310-5020	ART		4,500
10-1311-5020	THEATRE & MASS COMMUNICATION		5,000
10-1315-5020	MUSIC		5,500
10-1313-5020	LANGUAGES		4,500
10-1323-5020	WRITING CENTER		23,402
10-1324-5020	TRANSITIONAL STUDIES		17,340
10-1325-5020	ESL-ENGLISH AS A 2ND LANGUAGE		31,620
10-1323-3020	HISTORY		2,500
10-1331-5020	BEHAVIORAL/SOCIAL SCIENCES		4,500
10-1410-5020	COLLEGE OF SCIENCE & ENGINEERING		87,822
10-1411-5020	AGRICULTURE		3,000
10-1412-5020	BIOLOGY		2,500
10-1413-5020	NURSING		28,000
10-1420-5020	ENGINEERING & PHYSICS		4,500
10-1421-5020	BIOCHEMISTRY & CHEMISTRY		7,500

Account #	Department	Account Title	Amount
10-1422-5020	NATURAL RESOURCE RESEARCH CTR		42,590
10-1432-5020	MATH & COMPUTER SCIENCE		9,500
10-1450-5020	HONORS COLLEGE		6,000
10-1461-5020	CONTINUING EDUCATION		20,715
10-1463-5020	CENTER FOR ECONOMIC EDUCATION		16,861
10-1510-5020	SCHOOL OF GRADUATE STUDIES		195,441
10-2010-5020	GRANT RESEARCH		53,321
10-2355-5020	C/S-SMALL BUSINESS DEV-FY14		20,777
10-2356-5020	C/S-SMALL BUSINESS DEV-FY15		20,777
10-3010-5020	GOLDEN TRIANGLE		19,580
10-3461-5020	COMMUNITY EDUCATION		13,215
10-3500-5020	COMMUNITY SERVICE INCUBATOR		1,745
10-4010-5020	LIBRARY		227,590
10-4300-5020	FARM/DAIRY		88,547
10-4517-5020	ACADEMIC ACCREDITATION		6,000
10-4519-5020	AQIP		15,000
10-4523-5020	INFORMATION TECH SERVICES		126,835
10-4530-5020	TECHNOLOGY COMPUTER LAB		50,556
10-4570-5020	ADVISING CENTER		96,117
10-4575-5020	DISTANCE LEARNING		30,600
10-5100-5020	OFFICE OF STUDENT LIFE		54,000
10-5110-5020	STUDENT ACTIVITIES		64,542
10-5116-5020	RESIDENTIAL LEARNING COMMUN.		1,200
10-5125-5020	MULTICULTURAL SERVICES		54,641
10-5220-5020	CHEERLEADERS		6,000
10-5225-5020	MULERIDER ACTIVITY CENTER		62,183
10-5310-5020	COUNSELING & TESTING		104,116
10-5318-5020	EARLY INTERVENTION SERVICES		33,456
10-5400-5020	FINANCIAL AID		128,010
10-5450-5020	STUDENT AID COMPLIANCE		4,000
10-5500-5020	ENROLLMENT SERVICES		279,836
10-5504-5020	UNIVERSITY OUTREACH-TEXARKANA		33,660
10-5505-5020	OFFICE OF INTERNATIONAL STU		67,320
10-5600-5020	REGISTRAR		126,845
10-6110-5020	PRESIDENT		223,253
10-6120-5020	VP ACADEMIC AFFAIRS		142,800
10-6130-5020	VP ADMIN/LEGAL COUNSEL		119,011
10-6135-5020	VP FINANCE		126,506
10-6140-5020	VP STUDENT AFFAIRS		119,419
10-6160-5020	INSTITUTIONAL RESEARCH OFFICE OF ACCOUNTING		38,403
10-6200-5020 10-6300-5020	HUMAN RESOURCES		112,900
10-6305-5020	OFFICE OF PURCHASING		46,689 60,117
10-6330-5020	UNIVERSITY POLICE		75,000
10-6400-5020	ADMINISTRATIVE TECHNOLOGY		38,403
10-6410-5020	ALUMNI		45,323
10-6420-5020	SAU FOUNDATION		69,616
10-6421-5020	DEVELOPMENT		86,507
10-6439-5020	COMMUNICATIONS (WEB)		58,140
10-6440-5020	COMMUNICATIONS CENTER		123,880
10-7100-5020	PLANT ADMINISTRATION		181,293
TOTAL FOR E	DUCATIONAL & GENERAL ADMINISTRATIVE SAL	ARIES	4,447,568

Account #	Department	Account Title		Amount
20-1010-5020	ATHLETIC ADMINISTRATION			119,950.00
20-1011-5020	SPORTS INFORMATION			30,600.00
20-1012-5020	FOOTBALL			144,536.00
20-1013-5020	MEN'S BASKETBALL			47,507.00
20-1014-5020	BASEBALL			68,800.00
20-1016-5020	WOMEN'S BASKETBALL			45,212.00
20-1017-5020	VOLLEYBALL			23,973.00
20-1019-5020	MEN'S GOLF			9,729.00
20-1020-5020	ATHLETIC TRAINER			52,406.00
20-1022-5020	RODEO			14,888.00
20-1023-5020	MEN'S CROSS COUNTRY/TRACK			21,465.00
20-1027-5020	SOFTBALL			49,092.00
20-1029-5020	WOMEN'S CROSS COUNTRY/TRACK			21,465.00
20-1032-5020	WOMEN'S GOLF			9,729.00
20-2000-5020	STUDENT HOUSING			186,534.00
20-5021-5020	REYNOLDS CENTER			35,547.00
20-5030-5020	STORY ARENA			30,000.00
20-8011-5020	HEALTH SERVICES			105,116.00
20-9011-5020	BRAY			2,000.00
20-9012-5020	MULERIDER			5,000.00
20-9082-5020	BAND CAMP			6,599.00
TOTAL FOR AL	JXILIARY ADMINISTRATIVE SALARIES			1,030,148
TOTAL FOR AL	DMINISTRATIVE SALARIES		\$	5,477,716
10-1110-5045	COLLEGE OF BUSINESS	ADJUNCTS-FALL	\$	7,918
10-1210-5045	COLLEGE OF EDUCATION	ABOONOTOTALL	Ψ	37,192
10-1310-5045	COLLEGE OF LIBERAL & PERF ARTS			68,154
10-1410-5045	COLLEGE OF SCIENCE & ENGINEERING			39,066
10-1433-5045	FRESH. RETENTION COURSES			32,932
				105.060
				185,262
10-1110-5046	COLLEGE OF BUSINESS	ADJUNCTS-SPRING		7,918
10-1110-5046	COLLEGE OF BUSINESS  COLLEGE OF EDUCATION	ADJUNCTO-OF KING		7,918 37,192
10-1210-5046	COLLEGE OF EDUCATION  COLLEGE OF LIBERAL & PERF ARTS			68,154
10-1310-5046	COLLEGE OF CIENCE & ENGINEERING			39,066
10-1410-5046	FRESH. RETENTION COURSES			32,932
10-1433-3040	FRESH. RETENTION COORSES			32,932
				185,262
10 1110 5017	COLLEGE OF BURNIESS	ADJUNCTS-1ST SUMMER		2.500
10-1110-5047 10-1210-5047	COLLEGE OF BUSINESS COLLEGE OF EDUCATION	ADJUNC 19-191 SUMMER		2,500
				10,488
10-1310-5047	COLLEGE OF CIENCE & ENCINEEDING			15,986
10-1410-5047	COLLEGE OF SCIENCE & ENGINEERING			11,018
				39,992

# SOUTHERN ARKANSAS UNIVERSITY E & G AND AUXILIARY EXPENSE REPORT REGULAR SALARIES FOR THE YEAR ENDED JUNE 30, 2015

Account #	Department	Account Title	Amount
10-1110-5048 10-1210-5048 10-1310-5048 10-1410-5048	COLLEGE OF BUSINESS COLLEGE OF EDUCATION COLLEGE OF LIBERAL & PERF ARTS COLLEGE OF SCIENCE & ENGINEERING	ADJUNCTS-2ND SUMMER	2,500 10,488 15,986 11,018
			39,992
TOTAL FOR AI	DJUNCTS		\$ 450,508
10-0000-5040	CURRENT E & G	SALARY CONTINGENCY	\$ 91,500
TOTAL FOR RI	EGULAR SALARIES		\$ 17,953,465

# SOUTHERN ARKANSAS UNIVERSITY E & G AND AUXILIARY EXPENSE REPORT GRADUATE ASSISTANTS AND EXTRA HELP FOR THE YEAR ENDED JUNE 30, 2015

Account #	Department	Account Title	,	Amount
10-1510-5025	SCHOOL OF GRADUATE STUDIES	GRADUATE ASSISTANTS	\$	596,400
20-9013-5025	STUDENT ACT	GRADUATE ASSISTANTS		21,280
			\$	617,680
10-1310-5030	COLLEGE OF LIBERAL & PERF ARTS	EXTRA HELP SALARIES	\$	500
10-1315-5030	MUSIC			6,000
10-1318-5030	BAND			2,500
10-1410-5030	COLLEGE OF SCIENCE & ENGINEERING			11,244
10-1432-5030	MATH & COMPUTER SCIENCE			1,000
10-3461-5030 10-4300-5030	COMMUNITY EDUCATION FARM/DAIRY			14,000 30,000
10-4350-5030	SAU AQUATIC CENTER			8,000
10-4518-5030	INSTITUTIONAL EFFECTIVENESS			18,000
10-4530-5030	TECHNOLOGY COMPUTER LAB			1,200
10-5130-5030	ACTIVITIES SET UP			500
10-5220-5030	CHEERLEADERS			4,000
10-5500-5030	ENROLLMENT SERVICES			28,000
10-5503-5030	UNIVERSITY OUTREACH-NORTH LR			1,000
10-5550-5030	STUDENT SUCCESS			890
10-5560-5030	FRESHMEN ORIENTATION (BAM)			5,000
10-5600-5030 10-6110-5030	REGISTRAR PRESIDENT			1,500 600
10-6120-5030	VP ACADEMIC AFFAIRS			1,000
10-6312-5030	TELEPHONE - ENROLLMENT			2,900
10-6320-5030	MOTOR POOL			3,000
10-6330-5030	UNIVERSITY POLICE			7,450
10-7100-5030	PLANT ADMINISTRATION			17,800
10-7200-5030	BUILDING MAINT.			21,920
10-7300-5030	CUSTODIAL			3,427
10-7500-5030	GROUNDS MAINT.			2,670
TOTAL FOR E	& G - EXTRA HELP SALARIES			194,101
20-1020-5030	ATHLETIC TRAINER	EXTRA HELP SALARIES		3,000
20-2000-5030	STUDENT HOUSING			47,871
20-5021-5030	REYNOLDS CENTER			890
20-5113-5030	RIDER RINK			2,225
20-7011-5030	POST OFFICE			2,000
20-8011-5030	HEALTH SERVICES			4,024
TOTAL FOR AL	JXILIARY - EXTRA HELP SALARIES			60,010
TOTAL FOR EX	KTRA HELP SALARIES		\$	254,111
TOTAL 500 01	DADUATE ACCIOTANTO AND EVEDA HE D	SALADIEC	•	074 704
TOTAL FOR GI	RADUATE ASSISTANTS AND EXTRA HELP S	DALAKIES	<u> </u>	871,791

Account #	Department	Account Title		Amount
10-1110-5130	COLLEGE OF BUSINESS	FED CWSP	\$	4,050
10-1113-5130	ACCOUNTING/ECON/FINANCE	1 LD GWGI	Ψ	4,069
10-1114-5130	MANAGEMENT/MARKETING/MIS			4,000
10-1210-5130	COLLEGE OF EDUCATION			3,848
10-1211-5130	TEACHER EDUCATION			3,675
10-1214-5130	COUNSELING & PROF STUDIES			1,600
10-1221-5130	HKR			2,959
10-1223-5130	ATHLETIC TRAINING			2,075
10-1310-5130	COLLEGE OF LIBERAL & PERF ARTS			3,550
10-1311-5130	ART			2,940
10-1312-5130	THEATRE & MASS COMMUNICATION			4,800
10-1315-5130	MUSIC			2,461
10-1318-5130	BAND			4,045
10-1321-5130	LANGUAGES			11,812
10-1323-5130	WRITING CENTER			3,089
10-1331-5130	HISTORY			12,040
10-1332-5130	BEHAVIORAL/SOCIAL SCIENCES			6,162
10-1411-5130	AGRICULTURE			3,150
10-1412-5130	BIOLOGY			11,000
10-1413-5130	NURSING			8,000
10-1414-5130	VO AGRI			500
10-1421-5130	BIOCHEMISTRY & CHEMISTRY			2,000
10-1432-5130	MATH & COMPUTER SCIENCE			3,000
10-1433-5130	FRESH. RETENTION COURSES			2,000
10-1510-5130	SCHOOL OF GRADUATE STUDIES			2,360
10-3010-5130	GOLDEN TRIANGLE			500
10-3150-5130	MAGNOLIA CHRB-HUD			500
10-3461-5130	COMMUNITY EDUCATION			5,800
10-4010-5130	LIBRARY			40,660
10-4110-5130 10-4300-5130	MULTIMEDIA TECHNOLOGY FARM/DAIRY			883
10-4350-5130	SAU AQUATIC CENTER			41,000 20,000
10-4400-5130	DIGITAL MEDIA PRODUCTION			1,000
10-4432-5130	MATH LAB			1,000
10-4530-5130	TECHNOLOGY COMPUTER LAB			3,000
10-4570-5130	ADVISING CENTER			7,178
10-5100-5130	OFFICE OF STUDENT LIFE			5,895
10-5110-5130	STUDENT ACTIVITIES			7,639
10-5120-5130	PROJECT PAL			10,700
10-5125-5130	MULTICULTURAL SERVICES			7,760
10-5130-5130	ACTIVITIES SET UP			1,410
10-5200-5130	INTRAMURALS			12,900
10-5225-5130	MULERIDER ACTIVITY CENTER			15,000
10-5300-5130	EMPLOYMENT RESOURCE CENTER			3,520
10-5310-5130	COUNSELING & TESTING			6,305
10-5312-5130	ADA			1,667
10-5315-5130	ADAPT			970
10-5400-5130	FINANCIAL AID			24,000
10-5500-5130	ENROLLMENT SERVICES			5,000
10-5504-5130	UNIVERSITY OUTREACH-TEXARKANA	A		5,000
10-5550-5130	STUDENT SUCCESS			2,880
10-5560-5130	FRESHMEN ORIENTATION (BAM)			1,000
10-5600-5130	REGISTRAR			13,922

Account #	Department	Account Title	Amount
10-6110-5130	PRESIDENT		6,700
10-6120-5130	VP ACADEMIC AFFAIRS		4,600
10-6200-5130	OFFICE OF ACCOUNTING		2,200
10-6300-5130	HUMAN RESOURCES		5,683
10-6305-5130	OFFICE OF PURCHASING		2,500
10-6312-5130	TELEPHONE - ENROLLMENT		1,000
10-6320-5130	MOTOR POOL		876
10-6330-5130	UNIVERSITY POLICE		12,000
10-6410-5130	ALUMNI		4,500
10-6420-5130	SAU FOUNDATION		2,100
10-6430-5130	MEDIA RELATIONS		500
10-6439-5130	COMMUNICATIONS (WEB)		2,600
10-6442-5130	COPY CENTER		6,291
10-6445-5130	WORD PROCESSING		1,000
10-6446-5130	SATELLITE COPIERS		1,600
10-7100-5130	PLANT ADMINISTRATION		5,569
10-7210-5130	CARPENTRY SHOP		2,170
10-7215-5130	ELECTRICAL SHOP		1,570
10-7220-5130	HVAC SHOP		1,200
10-7225-5130	PAINT SHOP		2,446
10-7230-5130	PLUMBING SHOP		1,570
10-7300-5130	CUSTODIAL		3,435
10-7500-5130	GROUNDS MAINT.		7,714
10-7501-5130	LITTER CONTROL		10,564
10-7502-5130	SPECIAL GROUNDS MAINT		10,000
TOTAL FOR E	DUCATIONAL & GENERAL		456,862
20-1010-5130	ATHLETIC ADMINISTRATION	FED CWSP	\$ 60,000
20-2000-5130	STUDENT HOUSING	1 LD CW3i	15,880
20-2000-5130	HONORS HALL-NORTH		10,312
20-2010-5130	GREENE HALL		19,504
20-2011-5130	TALBOT HALL		17,504
20-2013-5130	TALLEY HALL		18,504
20-2014-5130	HONORS HALL-SOUTH		14,312
20-2015-5130	BUSSEY HALL		18,504
20-2016-5130	HARROD HALL		20,084
20-2019-5130	FINCHER HALL		16,664
20-2030-5130	UNIVERSITY VILLAGE		8,500
20-5021-5130	REYNOLDS CENTER		30,680
20-5113-5130	RIDER RINK		6,105
20-5114-5130	INTERNATIONAL STUDENTS CENTER		2,483
20-5115-5130	BRUCE CENTER ACTIVITY CENTER		8,500
20-7011-5130	POST OFFICE		8,500
20-8011-5130	HEALTH SERVICES		2,548
20-9011-5130	BRAY		7,500
20-9012-5130	MULERIDER		1,000
TOTAL FOR AL	JXILIARY		287,084
TOTAL FOR FE	EDERAL CWSP		\$ 743,946

Account #	Department	Account Title	,	Amount
10-0000-5140	CURRENT E & G	SAU CWSP	\$	59,164
10-1110-5140	COLLEGE OF BUSINESS			900
10-1113-5140	ACCOUNTING/ECON/FINANCE			2,500
10-1114-5140	MANAGEMENT/MARKETING/MIS			2,000
10-1210-5140	COLLEGE OF EDUCATION			4,818
10-1214-5140	COUNSELING & PROF STUDIES			1,000
10-1221-5140	HKR			1,200
10-1310-5140	COLLEGE OF LIBERAL & PERF ARTS			300
10-1311-5140	ART			1,260
10-1312-5140	THEATRE & MASS COMMUNICATION			12,359
10-1315-5140	MUSIC			1,055
10-1318-5140	BAND			4,045
10-1321-5140	LANGUAGES			3,938
10-1323-5140	WRITING CENTER			7,260
10-1331-5140	HISTORY			3,010
10-1332-5140	BEHAVIORAL/SOCIAL SCIENCES			5,388
10-1411-5140	AGRICULTURE			3,150
10-1412-5140	BIOLOGY			5,500
10-1413-5140	NURSING			2,730
10-1414-5140	VO AGRI			500
10-1421-5140	BIOCHEMISTRY & CHEMISTRY			4,000
10-1422-5140	NATURAL RESOURCE RESEARCH CTR			9,800
10-1432-5140	MATH & COMPUTER SCIENCE			4,200
10-1433-5140	FRESH. RETENTION COURSES			12,610
10-1450-5140	HONORS COLLEGE			500
10-1510-5140	SCHOOL OF GRADUATE STUDIES			2,360
10-2310-5140 10-3461-5140	C/S UPWARD BOUND COMMUNITY EDUCATION			3,000 5,800
10-3600-5140	COMMUNITY CENTER OFFICES			500
10-3000-5140	LIBRARY			29,440
10-4010-5140	MULTIMEDIA TECHNOLOGY			970
10-4300-5140	FARM/DAIRY			41,000
10-4350-5140	SAU AQUATIC CENTER			7,000
10-4400-5140	DIGITAL MEDIA PRODUCTION			500
10-4432-5140	MATH LAB			1,200
10-4530-5140	TECHNOLOGY COMPUTER LAB			9,800
10-4570-5140	ADVISING CENTER			6,499
10-5100-5140	OFFICE OF STUDENT LIFE			4,275
10-5110-5140	STUDENT ACTIVITIES			3,077
10-5120-5140	PROJECT PAL			8,625
10-5125-5140	MULTICULTURAL SERVICES			2,425
10-5130-5140	ACTIVITIES SET UP			1,410
10-5200-5140	INTRAMURALS			3,500
10-5210-5140	STUDENT/FACULTY EXCHANGE			6,332
10-5225-5140	MULERIDER ACTIVITY CENTER			15,000
10-5300-5140	EMPLOYMENT RESOURCE CENTER			2,000
10-5310-5140	COUNSELING & TESTING			1,000
10-5312-5140	ADA			1,182
10-5500-5140	ENROLLMENT SERVICES			11,772
10-5504-5140	UNIVERSITY OUTREACH-TEXARKANA			5,000
10-5505-5140	OFFICE OF INTERNATIONAL STU			6,918
10-5550-5140	STUDENT SUCCESS			2,940

Account #	Department	Account Title	Amount
10-5560-5140	FRESHMEN ORIENTATION (BAM)		1,000
10-5600-5140	REGISTRAR		4,512
10-6110-5140	PRESIDENT		5,820
10-6120-5140	VP ACADEMIC AFFAIRS		3,000
10-6200-5140	OFFICE OF ACCOUNTING		2,000
10-6300-5140	HUMAN RESOURCES		5,683
10-6305-5140	OFFICE OF PURCHASING		2,500
10-6312-5140	TELEPHONE - ENROLLMENT		3,000
10-6320-5140	MOTOR POOL		1,160
10-6330-5140	UNIVERSITY POLICE		2,500
10-6410-5140	ALUMNI		2,425
10-6420-5140	SAU FOUNDATION		1,500
10-6430-5140	MEDIA RELATIONS		500
10-6439-5140	COMMUNICATIONS (WEB)		2,500
10-6442-5140	COPY CENTER		5,850
10-6445-5140	WORD PROCESSING		1,000
10-7100-5140	PLANT ADMINISTRATION		4,615
10-7210-5140	CARPENTRY SHOP		1,947
10-7215-5140	ELECTRICAL SHOP		1,563
10-7220-5140 10-7225-5140	HVAC SHOP PAINT SHOP		1,293 3,127
10-7230-5140	PLUMBING SHOP		5,127 579
10-7230-5140	CUSTODIAL		2,462
10-7500-5140	GROUNDS MAINT.		7,247
10-7501-5140	LITTER CONTROL		7,518
10-7502-5140	SPECIAL GROUNDS MAINT		15,718
10 7002 01 10	OF EGINE CITOGRAPO WINNING		10,710
TOTAL FOR E	DUCATIONAL & GENERAL		427,731
20-1010-5140	ATHLETIC ADMINISTRATION	SAU CWSP	90,000
20-2000-5140	STUDENT HOUSING		10,440
20-2010-5140	HONORS HALL-NORTH		9,571
20-2011-5140	GREENE HALL		13,920
20-2012-5140	TALBOT HALL		13,920
20-2013-5140	TALLEY HALL		15,299
20-2014-5140	HONORS HALL-SOUTH		6,786
20-2015-5140	BUSSEY HALL		13,920
20-2016-5140	HARROD HALL		14,500
20-2019-5140	FINCHER HALL		15,080
20-2030-5140	UNIVERSITY VILLAGE		8,500
20-5021-5140	REYNOLDS CENTER		21,680
20-5113-5140	RIDER RINK INTERNATIONAL STUDENTS CENTER		5,238
20-5114-5140 20-5115-5140	BRUCE CENTER ACTIVITY CENTER		3,383 7,450
20-3113 <b>-</b> 3140	BROOL OLIVILIT ACTIVITY CENTER		7, <del>4</del> 50

# SOUTHERN ARKANSAS UNIVERSITY E & G AND AUXILIARY EXPENSE REPORT STUDENT LABOR FOR THE YEAR ENDED JUNE 30, 2015

Account #	Department	Account Title	Amount
20-7011-5140	POST OFFICE		6,000
20-8011-5140	HEALTH SERVICES		2,425
20-9011-5140	BRAY		10,000
20-9012-5140	MULERIDER		 1,000
TOTAL FOR A	UXILIARY		 269,112
TOTAL FOR S	AU CWSP		\$ 696,843
TOTAL FOR S	TUDENT LABOR		\$ 1,440,789

# SOUTHERN ARKANSAS UNIVERSITY E & G AND AUXILIARY EXPENSE REPORT FRINGE BENEFITS

Account #	Department	Account Title		Amount
10-0000-5900	CURRENT E & G	ALLOCATED FRINGES	\$	57,650
10-1110-5900	COLLEGE OF BUSINESS	ALLOGATED I TURGES	Ψ	76,392
10-1113-5900	ACCOUNTING/ECON/FINANCE			206,317
10-1114-5900	MANAGEMENT/MARKETING/MIS			287,771
10-1210-5900	COLLEGE OF EDUCATION			93,088
10-1211-5900	TEACHER EDUCATION			140,877
10-1212-5900	ADMISS, FIELD EXP, & LICENSURE			8,425
10-1214-5900	COUNSELING & PROF STUDIES			202,920
10-1221-5900	HKR			211,928
10-1225-5900	COLLEGE OF EDU-ASSESS-NCATE			22,830
10-1310-5900	COLLEGE OF LIBERAL & PERF ARTS			133,447
10-1311-5900	ART			79,897
10-1312-5900	THEATRE & MASS COMMUNICATION			94,160
10-1315-5900	MUSIC			133,148
10-1318-5900	BAND			194
10-1321-5900	LANGUAGES			241,759
10-1323-5900	WRITING CENTER			8,308
10-1324-5900	TRANSITIONAL STUDIES			6,156
10-1325-5900	ESL-ENGLISH AS A 2ND LANGUAGE			11,225
10-1331-5900	HISTORY			141,601
10-1332-5900	BEHAVIORAL/SOCIAL SCIENCES			176,169
10-1410-5900	COLLEGE OF SCIENCE & ENGINEERING			95,671
10-1411-5900	AGRICULTURE			122,586
10-1412-5900	BIOLOGY			149,881
10-1413-5900	NURSING			338,382
10-1420-5900	ENGINEERING & PHYSICS			93,239
10-1421-5900	BIOCHEMISTRY & CHEMISTRY			110,193
10-1422-5900	NATURAL RESOURCE RESEARCH CTR			15,119
10-1432-5900	MATH & COMPUTER SCIENCE			224,117
10-1433-5900	FRESH. RETENTION COURSES			14,459
10-1450-5900	HONORS COLLEGE			6,931
10-1461-5900	CONTINUING EDUCATION			7,354
10-1463-5900	CENTER FOR ECONOMIC EDUCATION			5,986
10-1510-5900	SCHOOL OF GRADUATE STUDIES			69,382
10-2010-5900	GRANT RESEARCH			18,929
10-2355-5900	C/S-SMALL BUSINESS DEV-FY14			16,818
10-2356-5900	C/S-SMALL BUSINESS DEV-FY15			16,818
10-2800-5900	FACULTY RESEARCH			24,398
10-3010-5900	GOLDEN TRIANGLE			6,951
10-3461-5900	COMMUNITY EDUCATION			5,776
10-3500-5900	COMMUNITY SERVICE INCUBATOR			619
10-4010-5900	LIBRARY			105,220
10-4300-5900	FARM/DAIRY			37,738
10-4350-5900	SAU AQUATIC CENTER			7,314
10-4517-5900	ACADEMIC ACCREDITATION			2,130
10-4518-5900	INSTITUTIONAL EFFECTIVENESS			1,395
10-4519-5900	AQIP			5,325
10-4523-5900	INFORMATION TECH SERVICES			87,663
10-4530-5900	TECHNOLOGY COMPUTER LAB			45,627
10-4570-5900	ADVISING CENTER			42,808
10-4575-5900	DISTANCE LEARNING			10,863
10-5100-5900	OFFICE OF STUDENT LIFE			25,997
10-5110-5900	STUDENT ACTIVITIES			29,740

# SOUTHERN ARKANSAS UNIVERSITY E & G AND AUXILIARY EXPENSE REPORT FRINGE BENEFITS

Account #	Department	Account Title	Amount
10-5116-5900	RESIDENTIAL LEARNING COMMUN.		2,237
10-5125-5900	MULTICULTURAL SERVICES		19,398
10-5130-5900	ACTIVITIES SET UP		39
10-5220-5900	CHEERLEADERS		2,440
10-5225-5900	MULERIDER ACTIVITY CENTER		22,075
10-5300-5900	EMPLOYMENT RESOURCE CENTER		12,674
10-5310-5900	COUNSELING & TESTING		45,104
10-5318-5900	EARLY INTERVENTION SERVICES		11,877
10-5400-5900	FINANCIAL AID		85,934
10-5450-5900	STUDENT AID COMPLIANCE		1,420
10-5500-5900	ENROLLMENT SERVICES		128,751
10-5503-5900	UNIVERSITY OUTREACH-NORTH LR		78
10-5504-5900	UNIVERSITY OUTREACH-TEXARKANA		11,949
10-5505-5900	OFFICE OF INTERNATIONAL STU		23,899
10-5550-5900	STUDENT SUCCESS		9,218
10-5560-5900	FRESHMEN ORIENTATION (BAM)		388
10-5600-5900	REGISTRAR		76,281
10-6110-5900	PRESIDENT		94,203
10-6120-5900	VP ACADEMIC AFFAIRS		64,051
10-6130-5900	VP ADMIN/LEGAL COUNSEL		42,249
10-6135-5900	VP FINANCE		54,059
10-6140-5900	VP STUDENT AFFAIRS		76,615
10-6160-5900	INSTITUTIONAL RESEARCH		13,633
10-6200-5900	OFFICE OF ACCOUNTING		131,876
10-6300-5900	HUMAN RESOURCES		34,680
10-6303-5900	OFFICE OF PAYROLL		12,674
10-6305-5900	OFFICE OF PURCHASING		55,337
10-6312-5900	TELEPHONE - ENROLLMENT		6,918
10-6320-5900	MOTOR POOL		11,873
10-6330-5900	UNIVERSITY POLICE		105,521
10-6331-5900	POLICE - PUBLIC SAFETY FEE		11,121
10-6400-5900	ADMINISTRATIVE TECHNOLOGY		27,542
10-6410-5900	ALUMNI		23,838
10-6420-5900	SAU FOUNDATION		35,398
10-6421-5900	DEVELOPMENT		30,710
10-6439-5900	COMMUNICATIONS (WEB)		20,640
10-6440-5900	COMMUNICATIONS CENTER		76,145
10-7100-5900	PLANT ADMINISTRATION		118,513
10-7200-5900	BUILDING MAINT.		24,646
10-7210-5900	CARPENTRY SHOP		59,387
10-7215-5900	ELECTRICAL SHOP		21,208
10-7225-5900	PAINT SHOP		25,405
10-7230-5900	PLUMBING SHOP		21,391
10-7300-5900	CUSTODIAL		31,135
10-7500-5900	GROUNDS MAINT.		68,081
TOTAL FOR E	DUCATIONAL & GENERAL		5,832,302
20-1010-5900	ATHLETIC ADMINISTRATION	ALLOCATED FRINGES	63,361
20-1011-5900	SPORTS INFORMATION		10,863
20-1012-5900	FOOTBALL		51,310
20-1013-5900	MEN'S BASKETBALL		16,865
20-1014-5900	BASEBALL		24,424

# SOUTHERN ARKANSAS UNIVERSITY E & G AND AUXILIARY EXPENSE REPORT FRINGE BENEFITS FOR THE YEAR ENDED JUNE 30, 2015

Account #	Department	Account Title		Amount
20-1016-5900	WOMEN'S BASKETBALL			16,050
20-1017-5900	VOLLEYBALL			8,510
20-1019-5900	MEN'S GOLF			3,454
20-1020-5900	ATHLETIC TRAINER			18,837
20-1022-5900	RODEO			5,285
20-1023-5900	MEN'S CROSS COUNTRY/TRACK			7,620
20-1027-5900	SOFTBALL			17,428
20-1029-5900	WOMEN'S CROSS COUNTRY/TRACK			7,620
20-1032-5900	WOMEN'S GOLF			3,454
20-2000-5900	STUDENT HOUSING			82,770
20-5021-5900	REYNOLDS CENTER			12,688
20-5030-5900	STORY ARENA			10,650
20-5113-5900	RIDER RINK			172
20-7011-5900	POST OFFICE			11,302
20-8011-5900	HEALTH SERVICES			44,455
20-9011-5900	BRAY			710
20-9012-5900	MULERIDER			1,775
20-9082-5900	BAND CAMP			2,343
TOTAL FOR AL	JXILIARY			421,946
	-		•	,
TOTAL FOR AL	LOCATED FRINGES		\$	6,254,248
TOTAL FOR AL	LOCATED FRINGES		Ψ	0,234,240
10-0000-5920	CURRENT E & G	FAC/STAFF TUITION WAIVER	\$	540,000
10-6110-5930	PRESIDENT	HOUSING ALLOWANCE	\$	18,000
TOTAL FOR ST	TAFF BENEFITS		\$	6,812,248

# SOUTHERN ARKANSAS UNIVERSITY E & G AND AUXILIARY EXPENSE REPORT SUPPLIES AND SERVICES

Account #	Department	Account Title		Amount
10-1110-6000	COLLEGE OF BUSINESS	SUPPLIES & SERVICES	\$	7,760
10-1113-6000	ACCOUNTING/ECON/FINANCE		·	4,884
10-1114-6000	MANAGEMENT/MARKETING/MIS			7,372
10-1210-6000	COLLEGE OF EDUCATION			4,429
10-1211-6000	TEACHER EDUCATION			7,760
10-1212-6000	ADMISS, FIELD EXP, & LICENSURE			20,569
10-1214-6000	COUNSELING & PROF STUDIES			6,499
10-1221-6000	HKR			10,745
10-1223-6000	ATHLETIC TRAINING			1,843
10-1310-6000	COLLEGE OF LIBERAL & PERF ARTS			2,910
10-1311-6000	ART			7,968
10-1312-6000	THEATRE & MASS COMMUNICATION			4,539
10-1313-6000	ENCORE			2,765
10-1315-6000	MUSIC			11,285
10-1316-6000	THEATRE PRODUCTION			19,676
10-1318-6000	BAND			8,768
10-1319-6000	CHOIR			3,104
10-1321-6000	LANGUAGES			10,547
10-1322-6000	YOUTH WRITING FEST.			903
10-1323-6000	WRITING CENTER			703
10-1324-6000	TRANSITIONAL STUDIES			3,007
10-1325-6000	ESL-ENGLISH AS A 2ND LANGUAGE			3,395
10-1330-6000	ASIAN STUDIES			922
10-1331-6000	HISTORY			6,366
10-1332-6000	BEHAVIORAL/SOCIAL SCIENCES			8,803
10-1333-6000	PUBLIC ADMINISTRATION			1,106
10-1336-6000	ANTHROPOLOGY			410
10-1337-6000	ARCHEOLOGY/ANTHROPOLOGY			11,350
10-1410-6000	COLLEGE OF SCIENCE & ENGINEERING			4,520
10-1411-6000	AGRICULTURE			6,315
10-1412-6000 10-1413-6000	BIOLOGY NURSING			15,161
10-1414-6000	VO AGRI			23,280 2,580
10-1415-6000	AG JUDGING			2,765
10-1421-6000	BIOCHEMISTRY & CHEMISTRY			12,610
10-1422-6000	NATURAL RESOURCE RESEARCH CTR			11,640
10-1430-6000	LEARNING TECHNOLOGIES PARTNERS			461
10-1431-6000	CISCO			45
10-1432-6000	MATH & COMPUTER SCIENCE			6,635
10-1435-6000	LEARNING COMMUNITIES			461
10-1450-6000	HONORS COLLEGE			5,068
10-1453-6000	FACULTY RECRUITING			18,916
10-1461-6000	CONTINUING EDUCATION			3,206
10-1463-6000	CENTER FOR ECONOMIC EDUCATION			369
10-1470-6000	BSIT-CAMDEN			50
10-1510-6000	SCHOOL OF GRADUATE STUDIES			9,763
10-1511-6000	TEXARKANA GRADUATE CENTER			250
10-2005-6000	GRANTS ADMIN.			1,746
10-2006-6000	C/S GRANTS			8,730
10-2010-6000	GRANT RESEARCH			1,067
10-2220-6000	BUS INTELLECTUAL CONTR/RES			753
10-2600-6000	CLASSROOM TECHNOLOGY			6,790
10-2800-6000	FACULTY RESEARCH			81,328

# SOUTHERN ARKANSAS UNIVERSITY E & G AND AUXILIARY EXPENSE REPORT SUPPLIES AND SERVICES

Account #	Department	Account Title	Amount
10-2835-6000	UNIVERSITY HISTORIAN		485
10-2900-6000	TEACHING TECH. RESEARCH		7,760
10-2975-6000	STUDENT RESEARCH		1,358
10-3020-6000	MBITC		500
10-3150-6000	MAGNOLIA CHRB-HUD		970
10-3195-6000	COMMUNITY ENRICHMENT		9,215
10-3421-6000	SCIENCE FAIR		1,106
10-3461-6000	COMMUNITY EDUCATION		16,460
10-3500-6000	COMMUNITY SERVICE INCUBATOR		388
10-4010-6000	LIBRARY		18,735
10-4014-6000	REMEDIATION TESTING		9,700
10-4015-6000	LIVE TEXT SUBSCRIPTIONS		56,000
10-4110-6000	MULTIMEDIA TECHNOLOGY		2,977
10-4195-6000	FACULTY ENRICHMENT		3,686
10-4197-6000	FACULTY SENATE		461
10-4300-6000	FARM/DAIRY		104,000
10-4350-6000	SAU AQUATIC CENTER		2,000
10-4400-6000	DIGITAL MEDIA PRODUCTION		4,850
10-4432-6000	MATH LAB		291
10-4510-6000	FACULTY DEVELOPMENT		7,372
10-4512-6000	HONOR PROFESSOR AWARDS		3,880
10-4515-6000	FACULTY EVALUATIONS		5,578
10-4516-6000	FAC EVAL/ADMIN		461
10-4517-6000	ACADEMIC ACCREDITATION		23,038
10-4518-6000	INSTITUTIONAL EFFECTIVENESS		970
10-4519-6000	AQIP		17,700
10-4523-6000	INFORMATION TECH SERVICES		58,430
10-4530-6000	TECHNOLOGY COMPUTER LAB		59,685
10-4570-6000	ADVISING CENTER		3,999
10-4575-6000	DISTANCE LEARNING		55,000
10-5100-6000	OFFICE OF STUDENT LIFE		15,142
10-5110-6000	STUDENT ACTIVITIES		11,935
10-5115-6000	STUDENT ORIENTATION		6,971
10-5116-6000	RESIDENTIAL LEARNING COMMUN.		2,359
10-5117-6000	SCHOLARSHIP CELEBRATION		485
10-5120-6000	PROJECT PAL		1,037
10-5125-6000	MULTICULTURAL SERVICES		8,730
10-5190-6000	PRESIDENT'S AMBASSADORS		2,726
10-5195-6000	STUDENT ENRICHMENT		1,567
10-5200-6000	INTRAMURALS		2,765
10-5205-6000	SOCCER		485
10-5210-6000	STUDENT/FACULTY EXCHANGE		461
10-5220-6000	CHEERLEADERS		4,123
10-5225-6000	MULERIDER ACTIVITY CENTER		20,000
10-5300-6000	EMPLOYMENT RESOURCE CENTER		2,425
10-5310-6000	COUNSELING & TESTING		8,717
10-5312-6000	ADA		865
10-5315-6000	ADAPT		1,253
10-5318-6000	EARLY INTERVENTION SERVICES		1,455
10-5320-6000	ASSESSMENT FEE (VPAA)		28,000
10-5400-6000	FINANCIAL AID		13,638
10-5450-6000	STUDENT AID COMPLIANCE		146
10-5500-6000	ENROLLMENT SERVICES		50,686

# SOUTHERN ARKANSAS UNIVERSITY E & G AND AUXILIARY EXPENSE REPORT SUPPLIES AND SERVICES

Account #	Department	Account Title	Amount
10-5503-6000	UNIVERSITY OUTREACH-NORTH LR		243
10-5504-6000	UNIVERSITY OUTREACH-TEXARKANA		32,435
10-5505-6000	OFFICE OF INTERNATIONAL STU		7,081
10-5510-6000	CATALOGS & SCHEDULES		10,864
10-5515-6000	PUBLICATIONS		36,562
10-5516-6000	MARKETING		210,000
10-5550-6000	STUDENT SUCCESS		39,800
10-5560-6000	FRESHMEN ORIENTATION (BAM)		21,340
10-5600-6000	REGISTRAR		11,098
10-5601-6000	REGISTRAR-VETERAN'S ADMIN		427
10-5610-6000	STUDENT DATA IMAGING		14,065
10-6100-6000	BOARD OF TRUSTEES		850
10-6110-6000	PRESIDENT		11,640
10-6111-6000	PRESIDENT CONTINGENCY		57,310
10-6116-6000	EXTERNAL RELATIONS		44,620
10-6120-6000	VP ACADEMIC AFFAIRS		8,245
10-6121-6000	VPAA-CONTINGENCY		8,730
10-6130-6000	VP ADMIN/LEGAL COUNSEL		3,395
10-6131-6000	VP ADMIN (CONTINGENCY)		4,850
10-6133-6000	INTERNATIONAL PROCESS. SERVICE		14,550
10-6135-6000	VP FINANCE		2,910
10-6136-6000	VP FINANCE (CONTINGENCY)		11,640
10-6140-6000	VP STUDENT AFFAIRS		9,676
10-6141-6000	VP STUD AFFAIRS (CONTINGENCY)		18,388
10-6160-6000	INSTITUTIONAL RESEARCH		3,733
10-6175-6000	INSTITUTIONAL MEMBERSHIP		78,510
10-6190-6000	LEGAL/COLLECTIONS		26,900
10-6195-6000	OFFICIAL FUNCTIONS		10,137
10-6198-6000	STAFF SENATE		369
10-6200-6000	OFFICE OF ACCOUNTING		34,435
10-6205-6000	BAD DEBTS		120,000
10-6230-6000	VISA/MASTERCARD		55,000
10-6300-6000	HUMAN RESOURCES		5,990
10-6303-6000	OFFICE OF PAYROLL		2,425
10-6305-6000	OFFICE OF PURCHASING		13,192
10-6310-6000	TELEPHONE		12,125
10-6311-6000	TELEPHONE-COST ALLOCATION		(65,000)
10-6312-6000	TELEPHONE - ENROLLMENT		3,188
10-6320-6000	MOTOR POOL		19,400
10-6321-6000	MOTOR POOL-COST ALLOCATION		(40,000)
10-6330-6000	UNIVERSITY POLICE		23,280
10-6345-6000	STAFF RECRUITMENT		12,940
10-6350-6000 10-6410-6000	STAFF DEVELOPMENT		4,608
	ALUMNI ALUMNI/DEVELOPMENT PUBLICATION		19,812
10-6411-6000			26,190 15,000
10-6420-6000 10-6421-6000	SAU FOUNDATION DEVELOPMENT		15,000 9,000
10-6430-6000	MEDIA RELATIONS		
10-6439-6000	COMMUNICATIONS (WEB)		12,691 4,255
10-6440-6000	COMMUNICATIONS (WEB)		4,255 1,198
10-6442-6000	COPY CENTER		69,840
10-6443-6000	COPY CENTER COPY CENTER-COST ALLOCATION		(224,000)
10-6444-6000	UNIVERSITY STORE		12,901
10 0 <del>111</del> -0000	SHIVERSHIT STORE		12,301

# SOUTHERN ARKANSAS UNIVERSITY E & G AND AUXILIARY EXPENSE REPORT SUPPLIES AND SERVICES

Account #	Department	Account Title	Amount
10-6445-6000	WORD PROCESSING		922
10-6446-6000	SATELLITE COPIERS		45,440
10-6449-6000	BUSINESS CARDS		922
10-6450-6000	COMMENCEMENT		53,350
10-7100-6000	PLANT ADMINISTRATION		14,550
10-7102-6000	ALLOCATED TO ATHLETICS		(108,025)
10-7200-6000	BUILDING MAINT.		116,619
10-7205-6000	CAP IMPROVE/RESERVES		100,000
10-7210-6000	CARPENTRY SHOP		29,566
10-7215-6000	ELECTRICAL SHOP		39,955
10-7220-6000	HVAC SHOP		41,734
10-7225-6000	PAINT SHOP		14,853
10-7230-6000	PLUMBING SHOP		21,910
10-7300-6000	CUSTODIAL		18,269
10-7400-6000	UTILITIES		21,437
10-7500-6000	GROUNDS MAINT.		19,594
10-7503-6000	PEST CONTROL		13,655
10-7504-6000	LANDSCAPING		4,850
10-7304-0000	LANDOCALING		4,030
TOTAL FOR E	DUCATIONAL & GENERAL		2,366,362
20-1010-6000	ATHLETIC ADMINISTRATION		10,215
20-1011-6000	SPORTS INFORMATION		3,558
20-1011-6000	FOOTBALL		58,941
20-1012-6000	MEN'S BASKETBALL		17,520
20-1013-6000	BASEBALL		23,000
20-1014-0000	WOMEN'S BASKETBALL		17,520
20-1017-6000	VOLLEYBALL		9,700
20-1019-6000	MEN'S GOLF		4,672
20-1020-6000	ATHLETIC TRAINER		17,126
20-1021-6000	ATHLETIC TRAINER-MEDICAL		23,959
20-1022-6000	RODEO		12,125
20-1023-6000	MEN'S CROSS COUNTRY/TRACK		14,365
20-1025-6000	CONCESSIONS		15,520
20-1027-6000	SOFTBALL		24,200
20-1027-0000	WOMEN'S CROSS COUNTRY/TRACK		14,365
20-1029-0000	ATHLETIC RECRUITING		2,910
20-1030-6000	WOMEN'S GOLF		7,927
20-1052-6000	ATHLETIC ALLOCATION		108,025
20-2000-6000	STUDENT HOUSING		9,842
20-2001-6000	UNIVERSITY COURT		4,850
20-2001-0000	UNIVERSITY HALL		10,000
20-2010-6000	HONORS HALL-NORTH		789
20-2011-6000	GREENE HALL		1,382
20-2011-0000	TALBOT HALL		1,382
20-2012-0000	TALLEY HALL		1,382
20-2013-6000	HONORS HALL-SOUTH		922
20-2014-6000	BUSSEY HALL		1,382
20-2015-6000	HARROD HALL		1,382
20-2018-6000	RESIDENCE HALL-D. ALLEN		213,400
20-2019-6000	FINCHER HALL		1,382
20-2019-0000	UNIVERSITY VILLAGE		20,000
20-2030-0000	OTALVEROLL VILLAGE		20,000

# SOUTHERN ARKANSAS UNIVERSITY E & G AND AUXILIARY EXPENSE REPORT SUPPLIES AND SERVICES

Account #	Department	Account Title		Amount
20-2034-6000	RH CABLE TV			130,000
20-3011-6000	FACULTY HOUSING			3,870
20-4011-6000	CAFETERIA			17,000
20-4012-6000	FOOD SERVICE-CONTRACT			2,427,285
20-5021-6000	REYNOLDS CENTER			9,215
20-5113-6000	RIDER RINK			7,544
20-5114-6000	INTERNATIONAL STUDENTS CENTER			9,961
20-5115-6000	BRUCE CENTER ACTIVITY CENTER			4,709
20-5116-6000	MULERIDER SPORTS CLUB			2,304
20-7011-6000	POST OFFICE			87,300
20-8011-6000	HEALTH SERVICES			17,500
20-9011-6000	BRAY			9,380
20-9012-6000	MULERIDER			22,795
20-9013-6000	STUDENT ACT			35,000
20-9014-6000	ACTIVITY ENRICHMENT FEE			86,580
20-9200-6000	CAMPS AND CONFERENCES			485
TOTAL FOR AU	JXILIARY			3,524,671
TOTAL FOR SI	JPPLIES AND SERVICES		\$	5,891,033
10-4300-6001	FARM/DAIRY	TRANSFERS TO AGENCIES	\$	16,000
20-2000-6001 20-9013-6001	STUDENT HOUSING STUDENT ACT			55,000 143,713
				400.740
				198,713
TOTAL TRANS	FERS TO AGENCIES		\$	214,713
10-6330-6005	UNIVERSITY POLICE	OTHER SUPPLIES	\$	12,000
10-7500-6005	GROUNDS MAINT.			6,200
				<u> </u>
TOTAL FOR E	DUCATIONAL & GENERAL			18,200
20-2000-6005	STUDENT HOUSING			45,000
20 2000 0000	0.002			10,000
TOTAL FOR O	THER SUPPLIES		_\$	63,200
				-
20-2030-6008	UNIVERSITY VILLAGE	BUILDING/GROUNDS EXPENSES	\$	49,500
11 = 130 0000			Ŧ	10,000

# SOUTHERN ARKANSAS UNIVERSITY E & G AND AUXILIARY EXPENSE REPORT SUPPLIES AND SERVICES

Account #	Department	Account Title	Amount
10-1110-6011 10-1210-6011 10-1310-6011 10-1410-6011 10-1510-6011	COLLEGE OF BUSINESS COLLEGE OF EDUCATION COLLEGE OF LIBERAL & PERF ARTS COLLEGE OF SCIENCE & ENGINEERING SCHOOL OF GRADUATE STUDIES	CONTINGENCY	\$ 1,000 1,000 1,000 1,000 1,000
TOTAL FOR C	ONTINGENCY		\$ 5,000
TOTAL SUPPL	IES AND SERVICES		\$ 6,223,446

#### SOUTHERN ARKANSAS UNIVERSITY E & G AND AUXILIARY EXPENSE REPORT MAINTENANCE / SERVICE CONTRACTS FOR THE YEAR ENDED JUNE 30, 2015

Account #	Department	Account Title	Amount
10-1431-6060 10-1510-6060 10-3020-6060 10-4523-6060 10-4530-6060 10-6310-6060 10-6400-6060 10-7201-6060 10-7220-6060 10-7300-6060	CISCO SCHOOL OF GRADUATE STUDIES MBITC INFORMATION TECH SERVICES TECHNOLOGY COMPUTER LAB TELEPHONE ADMINISTRATIVE TECHNOLOGY BLDG MNTCE-SERVICE CONTRACTS HVAC SHOP CUSTODIAL	MNTCE/SERVICE CONTRACTS	\$ 500 25,000 12,000 196,934 193,001 74,000 110,460 125,400 352,354 910,059
TOTAL FOR ED	DUCATIONAL & GENERAL		 1,999,708
20-2001-6060 20-5114-6060	UNIVERSITY COURT INTERNATIONAL STUDENTS CENTER	MNTCE/SERVICE CONTRACTS	103,620 4,000
TOTAL FOR AU	JXILIARY		107,620
TOTAL FOR MA	AINTENANCE AND SERVICE CONTRACTS		\$ 2,107,328

#### SOUTHERN ARKANSAS UNIVERSITY E & G AND AUXILIARY EXPENSE REPORT TRAVEL

	FOR THE YEAR EN	NDED JUNE 30, 2015		
Account #	Department	Account Title		Amount
10-1110-6180	COLLEGE OF BUSINESS	TRAVEL	\$	1,484
10-1113-6180	ACCOUNTING/ECON/FINANCE		•	3,152
10-1114-6180	MANAGEMENT/MARKETING/MIS			5,805
10-1210-6180	COLLEGE OF EDUCATION			2,831
10-1211-6180	TEACHER EDUCATION			8,770
10-1212-6180	ADMISS, FIELD EXP, & LICENSURE			6,548
10-1214-6180	COUNSELING & PROF STUDIES			4,147
10-1221-6180	HKR			5,922
10-1223-6180	ATHLETIC TRAINING			2,533
10-1310-6180	COLLEGE OF LIBERAL & PERF ARTS			6,220
10-1311-6180	ART			2,121
10-1312-6180	THEATRE & MASS COMMUNICATION			3,956
10-1313-6180	ENCORE			3,220
10-1315-6180	MUSIC			2,458
10-1316-6180	THEATRE PRODUCTION			2,657
10-1318-6180	BAND			17,666
10-1319-6180	CHOIR			1,921
10-1321-6180	LANGUAGES			4,894
10-1323-6180	WRITING CENTER			1,746
10-1324-6180	TRANSITIONAL STUDIES			1,310
10-1325-6180	ESL-ENGLISH AS A 2ND LANGUAGE			5,820
10-1331-6180	HISTORY			2,060
10-1332-6180	BEHAVIORAL/SOCIAL SCIENCES			3,100
10-1333-6180	PUBLIC ADMINISTRATION			2,423
10-1350-6180	VISITING PROFESSOR			2,583
10-1410-6180	COLLEGE OF SCIENCE & ENGINEERING			2,073
10-1411-6180	AGRICULTURE			3,111
10-1412-6180	BIOLOGY			2,820
10-1413-6180	NURSING			6,535
10-1414-6180	VO AGRI			3,649
10-1421-6180	BIOCHEMISTRY & CHEMISTRY			2,532
10-1422-6180	NATURAL RESOURCE RESEARCH CTR			873
10-1432-6180	MATH & COMPUTER SCIENCE			2,619
10-1450-6180	HONORS COLLEGE			7,331
10-1453-6180	FACULTY RECRUITING			15,411
10-1461-6180	CONTINUING EDUCATION			1,845
10-1463-6180	CENTER FOR ECONOMIC EDUCATION			1,244
10-1470-6180	BSIT-CAMDEN			75
10-1510-6180	SCHOOL OF GRADUATE STUDIES			2,654
10-2005-6180	GRANTS ADMIN.			2,073
10-2010-6180	GRANT RESEARCH			4,123
10-2220-6180	BUS INTELLECTUAL CONTR/RES			829
10-2310-6180	C/S UPWARD BOUND			796
10-2975-6180	STUDENT RESEARCH			1,283
10-2980-6180	SPECIAL STUDENT TRAVEL			5,985
10-3195-6180	COMMUNITY ENRICHMENT			332
10-3461-6180	COMMUNITY EDUCATION			1,845
10-4010-6180	LIBRARY			1,161
10-4300-6180	FARM/DAIRY			4,850
10-4510-6180	FACULTY DEVELOPMENT			8,438
10-4517-6180	ACADEMIC ACCREDITATION			11,071
10-4518-6180	INSTITUTIONAL EFFECTIVENESS			437
10-4523-6180	INFORMATION TECH SERVICES			9,700

#### SOUTHERN ARKANSAS UNIVERSITY E & G AND AUXILIARY EXPENSE REPORT TRAVEL

Account #	Department	Account Title	Amount
10-4570-6180	ADVISING CENTER		777
10-5100-6180	OFFICE OF STUDENT LIFE		2,074
10-5110-6180	STUDENT ACTIVITIES		1,617
10-5115-6180	STUDENT ORIENTATION		389
10-5116-6180	RESIDENTIAL LEARNING COMMUN.		16,149
10-5125-6180	MULTICULTURAL SERVICES		1,746
10-5190-6180	PRESIDENT'S AMBASSADORS		959
10-5200-6180	INTRAMURALS		291
10-5220-6180	CHEERLEADERS		5,999
10-5225-6180	MULERIDER ACTIVITY CENTER		2,500
10-5300-6180	EMPLOYMENT RESOURCE CENTER		970
10-5310-6180	COUNSELING & TESTING		1,380
10-5315-6180	ADAPT		590
10-5318-6180	EARLY INTERVENTION SERVICES		1,455
10-5400-6180	FINANCIAL AID		2,903
10-5500-6180	ENROLLMENT SERVICES		38,703
10-5503-6180	UNIVERSITY OUTREACH-NORTH LR		1,245
10-5505-6180	OFFICE OF INTERNATIONAL STU		9,215
10-5550-6180	STUDENT SUCCESS		2,032
10-5600-6180	REGISTRAR		1,107
10-5601-6180	REGISTRAR-VETERAN'S ADMIN		243
10-6100-6180	BOARD OF TRUSTEES		1,800
10-6110-6180	PRESIDENT		10,137
10-6120-6180	VP ACADEMIC AFFAIRS		4,365
10-6130-6180	VP ADMIN/LEGAL COUNSEL		3,733
10-6135-6180	VP FINANCE		3,638
10-6140-6180	VP STUDENT AFFAIRS		2,862
10-6160-6180	INSTITUTIONAL RESEARCH		498
10-6200-6180	OFFICE OF ACCOUNTING		7,760
10-6300-6180	HUMAN RESOURCES		1,353
10-6303-6180	OFFICE OF PAYROLL		437
10-6305-6180	OFFICE OF PURCHASING		2,425
10-6320-6180	MOTOR POOL		1,037
10-6330-6180	UNIVERSITY POLICE		7,954
10-6345-6180	STAFF RECRUITMENT		3,317
10-6410-6180	ALUMNI		5,820
10-6420-6180	SAU FOUNDATION		3,000
10-6421-6180	DEVELOPMENT		4,464
10-6439-6180	COMMUNICATIONS (WEB)		1,956
10-6440-6180	COMMUNICATIONS CENTER		2,953
10-7100-6180	PLANT ADMINISTRATION		2,053
10-7200-6180	BUILDING MAINT.		370
TOTAL FOR E	DUCATIONAL & GENERAL		375,318

#### SOUTHERN ARKANSAS UNIVERSITY E & G AND AUXILIARY EXPENSE REPORT TRAVEL

Account #	Department	Account Title	 Amount
00 4040 0400	ATURETIC ADMINISTRATION	TD AVEL	5.000
20-1010-6180	ATHLETIC ADMINISTRATION	TRAVEL	5,238
20-1011-6180	SPORTS INFORMATION		1,048
20-1012-6180	FOOTBALL		45,000
20-1013-6180	MEN'S BASKETBALL		16,400
20-1014-6180	BASEBALL		26,600
20-1016-6180	WOMEN'S BASKETBALL		16,400
20-1017-6180	VOLLEYBALL		14,850
20-1019-6180	MEN'S GOLF		6,000
20-1020-6180	ATHLETIC TRAINER		3,500
20-1022-6180	RODEO		24,500
20-1023-6180	MEN'S CROSS COUNTRY/TRACK		14,320
20-1027-6180	SOFTBALL		26,600
20-1029-6180	WOMEN'S CROSS COUNTRY/TRACK		14,320
20-1030-6180	ATHLETIC RECRUITING		2,700
20-1032-6180	WOMEN'S GOLF		6,000
20-2000-6180	STUDENT HOUSING		11,879
20-5021-6180	REYNOLDS CENTER		2,379
20-8011-6180	HEALTH SERVICES		2,331
20-9011-6180	BRAY		461
20-9012-6180	MULERIDER		 485
TOTAL FOR AL	JXILIARY		 241,011
TOTAL FOR TE	RAVEL		\$ 616,329

#### SOUTHERN ARKANSAS UNIVERSITY E & G AND AUXILIARY EXPENSE REPORT UTILITIES

Account #	Department	Account Title	Amount
10-7402-6450	ALLOCATED UTILITIES	ALLOCATED UTILITIES	\$ (675,935)
10-3020-6451 10-7400-6451 10-7401-6451	MBITC UTILITIES UTILITIES - CONTINGENCY	ELECTRIC	22,900 1,259,016 5,000
			1,286,916
10-7400-6452	UTILITIES	GAS	431,580
10-3020-6453 10-7400-6453	MBITC UTILITIES	WATER	570 173,000
			173,570
10-7400-6454	UTILITIES	SOLID WASTE	40,750
10-3020-6455 10-7400-6455	MBITC UTILITIES	WASTEWATER	570 129,000
			129,570
10-3020-6457	MBITC	TELEPHONE	3,500
TOTAL FOR E	DUCATIONAL AND GENERAL		1,389,951
20-2001-6451 20-5113-6451 20-5114-6451	UNIVERSITY COURT RIDER RINK MULERIDER ACTIVITIES CENTER	ELECTRIC	24,218 6,000 3,700
			33,918
20-5113-6452 20-5114-6452	RIDER RINK MULERIDER ACTIVITIES CENTER	GAS	1,200 2,100
			3,300

#### SOUTHERN ARKANSAS UNIVERSITY E & G AND AUXILIARY EXPENSE REPORT UTILITIES

Account #	Department	Account Title	Amount
20-2001-6453 20-5113-6453 20-5114-6453	UNIVERSITY COURT RIDER RINK MULERIDER ACTIVITIES CENTER	WATER	7,200 600 800
			8,600
20-2001-6456	UNIVERSITY COURT	CABLE	7,000
TOTAL FOR AL	JXILIARY		52,818
TOTAL UTILITI	ES		\$ 1,442,769

#### SOUTHERN ARKANSAS UNIVERSITY E & G AND AUXILIARY EXPENSE REPORT INSURANCE

Account #	Department	Account Title	,	Amount
10-1413-6460	NURSING	INSURANCE	\$	3,200
10-3020-6460	MBITC			4,590
10-6320-6460	MOTOR POOL			54,684
10-6340-6460	GENERAL INSURANCE			28,000
10-7105-6460	PROPERTY INSURANCE			192,617
10-7106-6460	ALLOCATED INSURANCE			(81,656)
TOTAL FOR E	DUCATIONAL & GENERAL			201,435
20-1010-6460	ATHLETIC ADMINISTRATION			60,000
20-1022-6460	RODEO			1,000
TOTAL FOR AL	JXILIARY			61,000
TOTAL FOR IN	SURANCE		\$	262,435

#### SOUTHERN ARKANSAS UNIVERSITY E & G AND AUXILIARY EXPENSE REPORT DEBT SERVICE

Account #	Department	Account Title	Amount
10-7400-6610	UTILITIES	PRINCIPAL ON DEBT RETIREMENT	\$ 21,000
10-7405-6610 10-7405-6620 10-7405-6630	PERFORMANCE CONTRACTING	PRINCIPAL ON DEBT RETIREMENT INTEREST ON DEBT RETIREMENT PAYING AGENT FEE ON DEBT RET.	89,521 26,288 1,200
			117,009
10-9899-6610 10-9899-6620 10-9899-6630	1999 BOND ISSUE (SERIES A)	PRINCIPAL ON DEBT RETIREMENT INTEREST ON DEBT RETIREMENT PAYING AGENT FEE ON DEBT RET.	145,000 3,408 700
			149,108
10-9901-6610 10-9901-6620 10-9901-6630	2005 BOND ISSUE (SERIES A)	PRINCIPAL ON DEBT RETIREMENT INTEREST ON DEBT RETIREMENT PAYING AGENT FEE ON DEBT RET.	45,000 45,218 700
			90,918
10-9902-6610 10-9902-6620	ADFA/AHECB FINANCING	PRINCIPAL ON DEBT RETIREMENT INTEREST ON DEBT RETIREMENT	80,000 5,088
			85,088
10-9904-6610 10-9904-6620 10-9904-6630	2007 BOND ISSUE	PRINCIPAL ON DEBT RETIREMENT INTEREST ON DEBT RETIREMENT PAYING AGENT FEE ON DEBT RET.	385,000 570,859 4,200
			960,059
10-9906-6620 10-9906-6630	2009 BOND ISSUE	INTEREST ON DEBT RETIREMENT PAYING AGENT FEE ON DEBT RET.	96,035 1,050
			97,085
10-9908-6610	STATE REVOLVING LOAN	PRINCIPAL ON DEBT RETIREMENT	159,667
10-9909-6620 10-9909-6630	2011 BOND ISSUE	INTEREST ON DEBT RETIREMENT PAYING AGENT FEE ON DEBT RET.	287,717 2,600
			290,317

#### SOUTHERN ARKANSAS UNIVERSITY E & G AND AUXILIARY EXPENSE REPORT DEBT SERVICE

Account #	Department	Account Title	Amount
10-9913-6620 10-9913-6630	2013 BOND ISSUE (SERIES A)	INTEREST ON DEBT RETIREMENT PAYING AGENT FEE ON DEBT RET.	212,032 1,300
		_	213,332
10-9914-6610 10-9914-6620	2013 BOND ISSUE (SERIES B)	PRINCIPAL ON DEBT RETIREMENT INTEREST ON DEBT RETIREMENT	20,000 28,295
10-9914-6630		PAYING AGENT FEE ON DEBT RET.	650
			48,945
TOTAL FOR E	DUCATIONAL & GENERAL	_	2,232,528
20-9901-6610	2005 BOND ISSUE (SERIES B)	PRINCIPAL ON DEBT RETIREMENT	45,000
20-9901-6620 20-9901-6630		INTEREST ON DEBT RETIREMENT PAYING AGENT FEE ON DEBT RET.	45,218 700
		_	90,918
20-9902-6610	BANCORP SOUTH LOAN #1	PRINCIPAL ON DEBT RETIREMENT	27,393
20-9902-6620		INTEREST ON DEBT RETIREMENT	2,344
		_	29,737
20-9903-6610	2010 BOND ISSUE	PRINCIPAL ON DEBT RETIREMENT	215,000
20-9903-6620 20-9903-6630		INTEREST ON DEBT RETIREMENT PAYING AGENT FEE ON DEBT RET.	423,393 3,500
		_	641,893
20-9906-6610	2012 BOND ISSUE	PRINCIPAL ON DEBT RETIREMENT	110,000
20-9906-6620 20-9906-6630		INTEREST ON DEBT RETIREMENT PAYING AGENT FEE ON DEBT RET.	165,012 2,300
		_	277,312
20-9913-6610 20-9913-6620	2013 BOND ISSUE (SERIES C)	PRINCIPAL ON DEBT RETIREMENT INTEREST ON DEBT RETIREMENT	45,000 68,248
20-9913-6630		PAYING AGENT FEE ON DEBT RET.	1,100
		_	114,348

# SOUTHERN ARKANSAS UNIVERSITY E & G AND AUXILIARY EXPENSE REPORT DEBT SERVICE

Account #	Department	Account Title	Amount
20-9907-6610 20-9907-6620	2014 BOND ISSUE	PRINCIPAL ON DEBT RETIREMENT INTEREST ON DEBT RETIREMENT	350,000 375,059
		-	725,059
TOTAL FOR AL	JXILIARY	<del>-</del>	1,879,267
TOTAL DEBT S	SERVICE	<u>-</u>	\$ 4,111,795

#### SOUTHERN ARKANSAS UNIVERSITY E & G AND AUXILIARY EXPENSE REPORT SCHOLARSHIPS AND WAIVERS FOR THE YEAR ENDED JUNE 30, 2015

Account #	Department	Account Title		Amount
10-1313-6800	ENCORE	SCHOLARSHIPS & WAIVERS	\$	8,700
10-1450-6800	HONORS COLLEGE	301102/11(01111 3 G 11/11 V21(0	Ψ	66,000
10-5115-6800	STUDENT ORIENTATION			8,500
10-5190-6800	PRESIDENT'S AMBASSADORS			58,000
10-5210-6800	STUDENT/FACULTY EXCHANGE			17,065
10-5220-6800	CHEERLEADERS			33,200
10-8000-6800	ACADEMIC SCHOLARSHIP			3,768,953
10-8001-6800	ACADEMIC SCHOLARSHIPS II			115,000
10-8100-6800	MUSIC SCHOLARSHIPS			95,000
10-8102-6800	BAND SCHOLARSHIPS			300,000
10-8110-6800	THEATRE SCHOLARSHIPS			66,000
10-8120-6800	ART SCHOLARSHIPS			7,500
10-8130-6800	AGRICULTURE SCHOLARSHIPS			120,000
10-8200-6800	OVER 60 WAIVERS			55,000
10-8210-6800	OUT-OF-STATE WAIVERS			960,000
10-8211-6800	ARKANSAS TAX WAIVERS			11,000
10-8212-6800	MILITARY WAIVERS			3,000
10-8217-6800	HIGH SCHOOL WAIVERS			281,000
10-8218-6800	BOWIE COUNTY WAIVER			281,000
10-8300-6800	STUDENT LEADERSHIP SCHOLARSHIP			90,000
10-8320-6800	COMMUNITY COLLEGE SCHOLARSHIP			239,500
10-8330-6800	NON-TRADITIONAL SCHOLARSHIPS			58,495
10-8335-6800	DEPARTMENTAL SCHOLARSHIPS			100,000
10-8340-6800	RECRUITMENT SCHOLARSHIP			13,000
10-8345-6800	RECRUITMENT/RETENTION SCHOL		-	12,000
TOTAL FOR ED	DUCATIONAL & GENERAL			6,767,913
20-1012-6800	FOOTBALL	SCHOLARSHIPS & WAIVERS		425,000
20-1012-0800	MEN'S BASKETBALL	3CHOLARSHIFS & WAIVERS		118,960
20-1013-0000	BASEBALL			87,160
20-1014-6800	WOMEN'S BASKETBALL			118,960
20-1017-6800	VOLLEYBALL			88,660
20-1019-6800	MEN'S GOLF			18,000
20-1022-6800	RODEO			38,000
20-1023-6800	MEN'S CROSS COUNTRY/TRACK			76,000
20-1027-6800	SOFTBALL			87,160
20-1029-6800	WOMEN'S CROSS COUNTRY/TRACK			76,000
20-1032-6800	WOMEN'S GOLF			28,500
20-2000-6800	STUDENT HOUSING			262,900
20-8011-6800	HEALTH SERVICES			5,000
20-9011-6800	BRAY			1,600
TOTAL FOR AL	JXILIARY			1,431,900
TOTAL FOR SC	CHOLARSHIPS AND WAIVERS		\$	8,199,813

# SOUTHERN ARKANSAS UNIVERSITY E & G AND AUXILIARY EXPENSE REPORT MAINTENANCE (ALLOCATED UTILITIES, PLANT AND INSURANCE) FOR THE YEAR ENDED JUNE 30, 2015

Account #	Department	Account Title	A	Amount
20-2010-6900 20-2011-6900	HONORS HALL-NORTH GREENE HALL	UTIL & INS ALLOCATION	\$	59,600 76,601
20-2012-6900 20-2013-6900	TALBOT HALL TALLEY HALL			76,601 76,601
20-2014-6900 20-2015-6900	HONORS HALL-SOUTH BUSSEY HALL			34,152 89,405
20-2016-6900 20-2019-6900 20-2030-6900	HARROD HALL FINCHER HALL UNIVERSITY VILLAGE			68,254 57,721 167,550
20-2030-6900 20-3011-6900 20-4011-6900	FACULTY HOUSING CAFETERIA			4,632 26,325
20-5021-6900 20-6011-6900	REYNOLDS CENTER BOOKSTORE			3,594 9,525
20-7011-6900 20-8011-6900	POST OFFICE HEALTH SERVICES			2,753 4,275
TOTAL FOR MA	AINTENANCE		\$	757,589

#### SOUTHERN ARKANSAS UNIVERSITY E & G AND AUXILIARY EXPENSE REPORT EQUIPMENT AND LIBRARY HOLDINGS FOR THE YEAR ENDED JUNE 30, 2015

Account #	Department	Account Title	Amount
10-0000-7000 10-1422-7000 10-4300-7000 10-4515-7000 10-4523-7000 10-4560-7000 10-5225-7000 10-5550-7000 10-6331-7000	CURRENT E & G NATURAL RESOURCE RESEARCH CTR FARM/DAIRY FACULTY EVALUATIONS INFORMATION TECH SERVICES TECHNOLOGY COMPUTER LAB CLASSROOM TECHNOLOGY FEE MULERIDER ACTIVITY CENTER STUDENT SUCCESS POLICE - PUBLIC SAFETY FEE	EQUIPMENT PURCHASES	\$ 70,100 10,000 25,220 2,910 27,699 238,256 86,580 52,415 3,880 25,165
TOTAL FOR ED	DUCATIONAL & GENERAL		 542,225
20-1022-7000 20-1029-7000 20-2000-7000	RODEO WOMEN'S CROSS COUNTRY/TRACK STUDENT HOUSING	EQUIPMENT PURCHASES	 13,580 45,000 26,886 85,466
TOTAL FOR SM	MALL EQUIPMENT		627,691
10-1455-7010	INSTRUCTIONAL LABS	LAB FEE EQUIPMENT PURCHASES	83,000
TOTAL FOR EC	QUIPMENT PURCHASES		\$ 710,691
10-4010-7450	LIBRARY	LIBRARY HOLDINGS	\$ 135,000
10-4010-7451	LIBRARY	LIBRARY HOLDINGS-SUBSCRIPTIONS	\$ 161,580
10-4010-7452	LIBRARY	SUBCRIPTIONS OTHER	\$ 184,337
TOTAL FOR EC	QUIPMENT AND LIBRARY HOLDINGS		\$ 1,191,608

#### SOUTHERN ARKANSAS UNIVERSITY E & G AND AUXILIARY EXPENSE REPORT TRANSFERS

Account #	Department	Account Title	Amount
10-6330-8100 10-6331-8100	UNIVERSITY POLICE POLICE - PUBLIC SAFETY FEE	INTRAFUND TRANSFERS	\$ (19,124) 19,124
20-5113-8100 20-9013-8100	RIDER RINK STUDENT ACT		 (13,125) 13,125 -
TOTAL FOR IN	TRAFUND TRANSFERS		\$ 
10-5225-8200 10-7205-8200 20-2009-8200	MULERIDER ACTIVITY CENTER CAP IMPROVE/RESERVES UNIVERSITY HALL	M & O TRANSFER	\$ 43,500 82,945 43,750
TOTAL FOR M	& O TRANSFER		\$ 170,195
10-0000-8300 10-1318-8300 10-1450-8300 10-6450-8300	CURRENT E & G BAND HONORS COLLEGE COMMENCEMENT	INTERFUND TRANSFERS	\$ 1,235,581 20,000 9,700 5,000
TOTAL FOR E	DUCATIONAL & GENERAL		 1,270,281
20-1010-8300 20-4016-8300	ATHLETIC ADMINISTRATION VENDING-COKE/PEPSI		 (1,235,581) 15,600
TOTAL FOR AL	JXILIARY		 (1,219,981)
TOTAL FOR IN	TERFUND TRANSFERS		\$ 50,300

#### **EXPENSE REPORT**

Account #	Department	Account Title	Amount
10-0000-5010 10-0000-5015 10-0000-5019 10-0000-5020 10-0000-5040 10-0000-5140 10-0000-5900 10-0000-5920 10-0000-7000 10-0000-8300	CURRENT E & G	TEACHING SALARIES CLASSIFIED SALARIES CAREER SERVICE BONUS ADMINISTRATIVE SALARIES SALARY CONTINGENCY SAU CWSP ALLOCATED FRINGES FAC/STAFF TUITION WAIVER EQUIPMENT PURCHASES INTERFUND TRANSFERS	\$ 90,000 23,000 60,000 59,000 91,500 59,164 57,650 540,000 70,100 1,235,581
	TOTAL FOR NON-CLASSIFIED EDUCATIO	NAL & GENERAL	2,285,995
10-1110-5011 10-1110-5012 10-1110-5013 10-1110-5014 10-1110-5015 10-1110-5020 10-1110-5045 10-1110-5046 10-1110-5047 10-1110-5130 10-1110-5140 10-1110-5900 10-1110-6000 10-1110-6011 10-1110-6180	COLLEGE OF BUSINESS	SUMMER TEACHING-1ST SUMMER SUMMER TEACHING-2ND SUMMER OVERLOAD PAY-FALL OVERLOAD PAY-SPRING CLASSIFIED SALARIES ADMINISTRATIVE SALARIES ADJUNCTS-FALL ADJUNCTS-SPRING ADJUNCTS-1ST SUMMER ADJUNCTS-2ND SUMMER FED CWSP SAU CWSP ALLOCATED FRINGES SUPPLIES & SERVICES CONTINGENCY TRAVEL	43,804 43,804 4,800 4,800 28,747 84,686 7,918 7,918 2,500 2,500 4,050 900 76,392 7,760 1,000 1,484
10-1113-5010 10-1113-5020 10-1113-5130 10-1113-5140 10-1113-6900 10-1113-6180	ACCOUNTING/ECON/FINANCE	TEACHING SALARIES ADMINISTRATIVE SALARIES FED CWSP SAU CWSP ALLOCATED FRINGES SUPPLIES & SERVICES TRAVEL	576,674 4,500 4,069 2,500 206,317 4,884 3,152
10-1114-5010 10-1114-5020 10-1114-5130 10-1114-5140 10-1114-5900 10-1114-6180	MANAGEMENT/MARKETING/MIS	TEACHING SALARIES ADMINISTRATIVE SALARIES FED CWSP SAU CWSP ALLOCATED FRINGES SUPPLIES & SERVICES TRAVEL	801,622 9,000 4,000 2,000 287,771 7,372 5,805

Account #	Department	Account Title	Amount
10-1210-5011 10-1210-5012 10-1210-5013	COLLEGE OF EDUCATION	SUMMER TEACHING-1ST SUMMER SUMMER TEACHING-2ND SUMMER OVERLOAD PAY-FALL	44,846 44,846
10-1210-5013		OVERLOAD PAY-FALL OVERLOAD PAY-SPRING	15,000 15,000
10-1210-5014		CLASSIFIED SALARIES	26,824
10-1210-5019		ADMINISTRATIVE SALARIES	94,886
10-1210-5020		ADJUNCTS-FALL	37,192
10-1210-5046		ADJUNCTS-SPRING	37,192
10-1210-5047		ADJUNCTS-1ST SUMMER	10,488
10-1210-5047		ADJUNCTS-2ND SUMMER	10,488
10-1210-5130		FED CWSP	3,848
10-1210-5140		SAU CWSP	4,818
10-1210-5900		ALLOCATED FRINGES	93,088
10-1210-6000		SUPPLIES & SERVICES	4,429
10-1210-6011		CONTINGENCY	1,000
10-1210-6180		TRAVEL	2,831
			446,776
10-1211-5010	TEACHER EDUCATION	TEACHING SALARIES	383,432
10-1211-5015		CLASSIFIED SALARIES	8,906
10-1211-5020		ADMINISTRATIVE SALARIES	4,500
10-1211-5130		FED CWSP	3,675
10-1211-5900		ALLOCATED FRINGES	140,877
10-1211-6000		SUPPLIES & SERVICES	7,760
10-1211-6180		TRAVEL	8,770
			557,920
10-1212-5015	ADMISS, FIELD EXP, & LICENSURE	CLASSIFIED SALARIES	19,232
10-1212-5020		ADMINISTRATIVE SALARIES	4,500
10-1212-5900		ALLOCATED FRINGES	8,425
10-1212-6000		SUPPLIES & SERVICES	20,569
10-1212-6180		TRAVEL	6,548
			59,274
10-1214-5010	COUNSELING & PROF STUDIES	TEACHING SALARIES	506,544
10-1214-5015		CLASSIFIED SALARIES	8,906
10-1214-5020		ADMINISTRATIVE SALARIES	56,156
10-1214-5130		FED CWSP	1,600
10-1214-5140		SAU CWSP	1,000
10-1214-5900		ALLOCATED FRINGES	202,920
10-1214-6000		SUPPLIES & SERVICES	6,499
10-1214-6180		TRAVEL	4,147
			787,772

#### **EXPENSE REPORT**

Account #	Department	Account Title	Amount
10-1221-5010 10-1221-5015	HKR	TEACHING SALARIES CLASSIFIED SALARIES	565,167 19,812
10-1221-5020		ADMINISTRATIVE SALARIES	12,000
10-1221-5130		FED CWSP	2,959
10-1221-5140		SAU CWSP	1,200
10-1221-5900		ALLOCATED FRINGES	211,928
10-1221-6000		SUPPLIES & SERVICES	10,745
10-1221-6180		TRAVEL	5,922
			829,733
10-1223-5130	ATHLETIC TRAINING	FED CWSP	2,075
10-1223-6000		SUPPLIES & SERVICES	1,843
10-1223-6180		TRAVEL	2,533
			6,451
10-1225-5010	COLLEGE OF EDU-ASSESS-NCATE	TEACHING SALARIES	61,811
10-1225-5020		ADMINISTRATIVE SALARIES	2,500
10-1225-5900		ALLOCATED FRINGES	22,830
			87,141
10-1310-5011	COLLEGE OF LIBERAL & PERF ARTS	SUMMER TEACHING-1ST SUMMER	76,836
10-1310-5012		SUMMER TEACHING-2ND SUMMER	76,836
10-1310-5013		OVERLOAD PAY-FALL	12,650
10-1310-5014		OVERLOAD PAY-SPRING	12,650
10-1310-5015		CLASSIFIED SALARIES	25,268
10-1310-5020		ADMINISTRATIVE SALARIES	134,820
10-1310-5030		EXTRA HELP SALARIES	500
10-1310-5045		ADJUNCTS-FALL	68,154
10-1310-5046		ADJUNCTS-SPRING	68,154
10-1310-5047		ADJUNCTS-1ST SUMMER	15,986
10-1310-5048		ADJUNCTS-2ND SUMMER	15,986
10-1310-5130		FED CWSP	3,550
10-1310-5140		SAU CWSP	300
10-1310-5900		ALLOCATED FRINGES	133,447
10-1310-6000		SUPPLIES & SERVICES	2,910
10-1310-6011 10-1310-6180		CONTINGENCY TRAVEL	1,000 6,220
			655,267
10-1311-5010	ART	TEACHING SALARIES	220,563
10-1311-5020		ADMINISTRATIVE SALARIES	4,500
10-1311-5130		FED CWSP	2,940
10-1311-5140		SAU CWSP	1,260
10-1311-5900		ALLOCATED FRINGES	79,897
10-1311-6000 10-1311-6180		SUPPLIES & SERVICES TRAVEL	7,968 2,121
			319,249

#### **EXPENSE REPORT**

Account #	Department	Account Title	Amount
10-1312-5010 10-1312-5020 10-1312-5130 10-1312-5140 10-1312-5900 10-1312-6000 10-1312-6180	THEATRE & MASS COMMUNICATION	TEACHING SALARIES ADMINISTRATIVE SALARIES FED CWSP SAU CWSP ALLOCATED FRINGES SUPPLIES & SERVICES TRAVEL	260,240 5,000 4,800 12,359 94,160 4,539 3,956
10-1313-6000 10-1313-6180 10-1313-6800	ENCORE	SUPPLIES & SERVICES TRAVEL SCHOLARSHIPS & WAIVERS	2,765 3,220 8,700
10-1315-5010 10-1315-5020 10-1315-5030 10-1315-5130 10-1315-5140 10-1315-6000 10-1315-6180	MUSIC	TEACHING SALARIES ADMINISTRATIVE SALARIES EXTRA HELP SALARIES FED CWSP SAU CWSP ALLOCATED FRINGES SUPPLIES & SERVICES TRAVEL	368,255 5,500 6,000 2,461 1,055 133,148 11,285 2,458
10-1316-6000 10-1316-6180	THEATRE PRODUCTION	SUPPLIES & SERVICES TRAVEL	19,676 2,657
10-1318-5030 10-1318-5130 10-1318-5140 10-1318-5900 10-1318-6000 10-1318-6180 10-1318-8300	BAND	EXTRA HELP SALARIES FED CWSP SAU CWSP ALLOCATED FRINGES SUPPLIES & SERVICES TRAVEL INTERFUND TRANSFERS	22,333 2,500 4,045 4,045 194 8,768 17,666 20,000
10-1319-6000 10-1319-6180	CHOIR	SUPPLIES & SERVICES TRAVEL	57,218 3,104 1,921 5,025

#### **EXPENSE REPORT**

Account #	Department	Account Title	Amount
10-1321-5010 10-1321-5015 10-1321-5020 10-1321-5130 10-1321-5140 10-1321-5900 10-1321-6000 10-1321-6180	LANGUAGES	TEACHING SALARIES CLASSIFIED SALARIES ADMINISTRATIVE SALARIES FED CWSP SAU CWSP ALLOCATED FRINGES SUPPLIES & SERVICES TRAVEL	662,988 13,524 4,500 11,812 3,938 241,759 10,547 4,894
			953,962
10-1322-6000	YOUTH WRITING FEST.	SUPPLIES & SERVICES	903
10-1323-5020 10-1323-5130 10-1323-5140 10-1323-5900 10-1323-6000 10-1323-6180	WRITING CENTER	ADMINISTRATIVE SALARIES FED CWSP SAU CWSP ALLOCATED FRINGES SUPPLIES & SERVICES TRAVEL	23,402 3,089 7,260 8,308 703 1,746
10-1324-5020 10-1324-5900 10-1324-6000 10-1324-6180	TRANSITIONAL STUDIES	ADMINISTRATIVE SALARIES ALLOCATED FRINGES SUPPLIES & SERVICES TRAVEL	17,340 6,156 3,007 1,310
			27,813
10-1325-5020 10-1325-5900 10-1325-6000 10-1325-6180	ESL-ENGLISH AS A 2ND LANGUAGE	ADMINISTRATIVE SALARIES ALLOCATED FRINGES SUPPLIES & SERVICES TRAVEL	31,620 11,225 3,395 5,820
			52,060
10-1330-6000	ASIAN STUDIES	SUPPLIES & SERVICES	922
10-1331-5010 10-1331-5020 10-1331-5130 10-1331-5140 10-1331-5900 10-1331-6000 10-1331-6180	HISTORY	TEACHING SALARIES ADMINISTRATIVE SALARIES FED CWSP SAU CWSP ALLOCATED FRINGES SUPPLIES & SERVICES TRAVEL	396,377 2,500 12,040 3,010 141,601 6,366 2,060

#### **EXPENSE REPORT**

Account #	Department	Account Title	Amount
10-1332-5010 10-1332-5015 10-1332-5020 10-1332-5130 10-1332-5140 10-1332-5900 10-1332-6000 10-1332-6180	BEHAVIORAL/SOCIAL SCIENCES	TEACHING SALARIES CLASSIFIED SALARIES ADMINISTRATIVE SALARIES FED CWSP SAU CWSP ALLOCATED FRINGES SUPPLIES & SERVICES TRAVEL	472,896 18,855 4,500 6,162 5,388 176,169 8,803 3,100
10-1333-6000 10-1333-6180	PUBLIC ADMINISTRATION	SUPPLIES & SERVICES TRAVEL	695,873 1,106 2,423 3,529
10-1336-6000	ANTHROPOLOGY	SUPPLIES & SERVICES	410
10-1337-6000	ARCHEOLOGY/ANTHROPOLOGY	SUPPLIES & SERVICES	11,350
10-1350-6180	VISITING PROFESSOR	TRAVEL	2,583
10-1410-5011 10-1410-5012 10-1410-5013 10-1410-5014 10-1410-5015 10-1410-5030 10-1410-5045 10-1410-5046 10-1410-5047 10-1410-5048 10-1410-5048 10-1410-6000 10-1410-6011 10-1410-6180	COLLEGE OF SCIENCE & ENGINEERING	SUMMER TEACHING-1ST SUMMER SUMMER TEACHING-2ND SUMMER OVERLOAD PAY-FALL OVERLOAD PAY-SPRING CLASSIFIED SALARIES ADMINISTRATIVE SALARIES EXTRA HELP SALARIES ADJUNCTS-FALL ADJUNCTS-SPRING ADJUNCTS-1ST SUMMER ADJUNCTS-2ND SUMMER ALLOCATED FRINGES SUPPLIES & SERVICES CONTINGENCY TRAVEL	52,802 52,802 11,500 11,500 28,747 87,822 11,244 39,066 39,066 11,018 11,018 95,671 4,520 1,000 2,073
10-1411-5010 10-1411-5020 10-1411-5130 10-1411-5140 10-1411-5900 10-1411-6000 10-1411-6180	AGRICULTURE	TEACHING SALARIES ADMINISTRATIVE SALARIES FED CWSP SAU CWSP ALLOCATED FRINGES SUPPLIES & SERVICES TRAVEL	342,313 3,000 3,150 3,150 122,586 6,315 3,111

#### EXPENSE REPORT

Account #	Department	Account Title	Amount
10-1412-5010	BIOLOGY	TEACHING SALARIES	419,701
10-1412-5020		ADMINISTRATIVE SALARIES	2,500
10-1412-5130		FED CWSP	11,000
10-1412-5140		SAU CWSP	5,500
10-1412-5900		ALLOCATED FRINGES	149,881
10-1412-6000		SUPPLIES & SERVICES	15,161
10-1412-6180		TRAVEL	2,820
			606,563
10 1110 5010	AU IDOUALO	TEACURIO 044 A DIFO	205.050
10-1413-5010	NURSING	TEACHING SALARIES	905,958
10-1413-5015		CLASSIFIED SALARIES	19,232
10-1413-5020		ADMINISTRATIVE SALARIES	28,000
10-1413-5130		FED CWSP	8,000
10-1413-5140		SAU CWSP	2,730
10-1413-5900		ALLOCATED FRINGES	338,382
10-1413-6000		SUPPLIES & SERVICES	23,280
10-1413-6180		TRAVEL	6,535
10-1413-6460		INSURANCE	3,200
			1,335,317
10-1414-5130	VO AGRI	FED CWSP	500
10-1414-5140	VONOINI	SAU CWSP	500
10-1414-6000		SUPPLIES & SERVICES	2,580
10-1414-6180		TRAVEL	3,649
10 1414 0100		1101022	0,040
			7,229
10-1415-6000	AG JUDGING	SUPPLIES & SERVICES	2,765
10-1420-5010	ENGINEERING & PHYSICS	TEACHING SALARIES	258,144
10-1420-5020		ADMINISTRATIVE SALARIES	4,500
10-1420-5900		ALLOCATED FRINGES	93,239
			355,883
10-1421-5010	BIOCHEMISTRY & CHEMISTRY	TEACHING SALARIES	302,903
10-1421-5020	DISSILIMISTICI & STILIMISTICI	ADMINISTRATIVE SALARIES	7,500
10-1421-5130		FED CWSP	2,000
10-1421-5130		SAU CWSP	4,000
10-1421-5140		ALLOCATED FRINGES	110,193
10-1421-6000		SUPPLIES & SERVICES	12,610
10-1421-6180		TRAVEL	2,532
10-1721-0100		HVAVEL	2,002
			441,738

Account #	Department	Account Title	Amount
10-1422-5020 10-1422-5140 10-1422-5900 10-1422-6000 10-1422-6180 10-1422-7000	NATURAL RESOURCE RESEARCH CTR	ADMINISTRATIVE SALARIES SAU CWSP ALLOCATED FRINGES SUPPLIES & SERVICES TRAVEL EQUIPMENT PURCHASES	42,590 9,800 15,119 11,640 873 10,000
			90,022
10-1430-6000	LEARNING TECHNOLOGIES PARTNERS	SUPPLIES & SERVICES	461
10-1431-6000 10-1431-6060	CISCO	SUPPLIES & SERVICES MNTCE/SERVICE CONTRACTS	45 500
			545
10-1432-5010 10-1432-5015 10-1432-5020 10-1432-5130 10-1432-5140 10-1432-5900 10-1432-6000 10-1432-6180	MATH & COMPUTER SCIENCE	TEACHING SALARIES CLASSIFIED SALARIES ADMINISTRATIVE SALARIES EXTRA HELP SALARIES FED CWSP SAU CWSP ALLOCATED FRINGES SUPPLIES & SERVICES TRAVEL	599,753 21,844 9,500 1,000 3,000 4,200 224,117 6,635 2,619
			872,668
10-1433-5010 10-1433-5013 10-1433-5014 10-1433-5045 10-1433-5046 10-1433-5130 10-1433-5140 10-1433-5900	FRESH. RETENTION COURSES	TEACHING SALARIES OVERLOAD PAY-FALL OVERLOAD PAY-SPRING ADJUNCTS-FALL ADJUNCTS-SPRING FED CWSP SAU CWSP ALLOCATED FRINGES	22,352 2,000 2,000 32,932 32,932 2,000 12,610 14,459
			121,285
10-1435-6000	LEARNING COMMUNITIES	SUPPLIES & SERVICES	461
10-1450-5015 10-1450-5020 10-1450-5140 10-1450-5900 10-1450-6000 10-1450-6180 10-1450-6800 10-1450-8300	HONORS COLLEGE	CLASSIFIED SALARIES ADMINISTRATIVE SALARIES SAU CWSP ALLOCATED FRINGES SUPPLIES & SERVICES TRAVEL SCHOLARSHIPS & WAIVERS INTERFUND TRANSFERS	13,524 6,000 500 6,931 5,068 7,331 66,000 9,700

Account #	Department	Account Title	Amount
10-1453-6000 10-1453-6180	FACULTY RECRUITING	SUPPLIES & SERVICES TRAVEL	18,916 15,411
			34,327
10-1455-7010	INSTRUCTIONAL LABS	LAB FEE EQUIPMENT PURCHASES	83,000
10-1461-5020 10-1461-5900 10-1461-6000 10-1461-6180	CONTINUING EDUCATION	ADMINISTRATIVE SALARIES ALLOCATED FRINGES SUPPLIES & SERVICES TRAVEL	20,715 7,354 3,206 1,845
10-1463-5020 10-1463-5900 10-1463-6000 10-1463-6180	CENTER FOR ECONOMIC EDUCATION	ADMINISTRATIVE SALARIES ALLOCATED FRINGES SUPPLIES & SERVICES TRAVEL	33,120 16,861 5,986 369 1,244 24,460
10-1470-6000 10-1470-6180	BSIT-CAMDEN	SUPPLIES & SERVICES TRAVEL	50 75
10-1510-5020 10-1510-5025 10-1510-5130 10-1510-5140 10-1510-5900 10-1510-6000 10-1510-6060 10-1510-6180	SCHOOL OF GRADUATE STUDIES	ADMINISTRATIVE SALARIES GRADUATE ASSISTANTS FED CWSP SAU CWSP ALLOCATED FRINGES SUPPLIES & SERVICES CONTINGENCY MNTCE/SERVICE CONTRACTS TRAVEL	125 195,441 596,400 2,360 2,360 69,382 9,763 1,000 25,000 2,654
10-1511-6000	TEXARKANA GRADUATE CENTER	SUPPLIES & SERVICES	904,360
	TOTAL FOR INSTRUCTION		15,337,763
10-2005-6000 10-2005-6180	GRANTS ADMIN.	SUPPLIES & SERVICES TRAVEL	1,746 2,073
			3,819
10-2006-6000	C/S GRANTS	SUPPLIES & SERVICES	8,730

#### **EXPENSE REPORT**

Account #	Department	Account Title	Amount
10-2010-5020 10-2010-5900 10-2010-6000 10-2010-6180	GRANT RESEARCH	ADMINISTRATIVE SALARIES ALLOCATED FRINGES SUPPLIES & SERVICES TRAVEL	53,321 18,929 1,067 4,123
			77,440
10-2220-6000 10-2220-6180	BUS INTELLECTUAL CONTR/RES	SUPPLIES & SERVICES TRAVEL	753 829
			1,582
10-2310-5140 10-2310-6180	C/S UPWARD BOUND	SAU CWSP TRAVEL	3,000 796
			3,796
10-2355-5020 10-2355-5900	C/S-SMALL BUSINESS DEV-FY14	ADMINISTRATIVE SALARIES ALLOCATED FRINGES	20,777 16,818
			37,595
10-2356-5020 10-2356-5900	C/S-SMALL BUSINESS DEV-FY15	ADMINISTRATIVE SALARIES ALLOCATED FRINGES	20,777 16,818
			37,595
10-2600-6000	CLASSROOM TECHNOLOGY	SUPPLIES & SERVICES	6,790
10-2800-5900 10-2800-6000	FACULTY RESEARCH	ALLOCATED FRINGES SUPPLIES & SERVICES	24,398 81,328
			105,726
10-2835-6000	UNIVERSITY HISTORIAN	SUPPLIES & SERVICES	485
10-2900-6000	TEACHING TECH. RESEARCH	SUPPLIES & SERVICES	7,760
10-2975-6000 10-2975-6180	STUDENT RESEARCH	SUPPLIES & SERVICES TRAVEL	1,358 1,283
			2,641
10-2980-6180	SPECIAL STUDENT TRAVEL	TRAVEL	5,985
	TOTAL FOR RESEARCH		299,944
10-3010-5020 10-3010-5130 10-3010-5900	GOLDEN TRIANGLE	ADMINISTRATIVE SALARIES FED CWSP ALLOCATED FRINGES	19,580 500 6,951
			27,031

#### **EXPENSE REPORT**

Account #	Department	Account Title	Amount
10-3020-6000	MBITC	SUPPLIES & SERVICES	500
10-3020-6060	-	MNTCE/SERVICE CONTRACTS	12,000
10-3020-6451		ELECTRIC	22,900
10-3020-6453		WATER	570
10-3020-6455		WASTEWATER	570
10-3020-6457		TELEPHONE	3,500
10-3020-6460		INSURANCE	4,590
			44,630
10-3150-5130	MAGNOLIA CHRB-HUD	FED CWSP	500
10-3150-5130	WAGNOLIA CHIND-HOD	SUPPLIES & SERVICES	970
			1,470
10-3195-6000	COMMUNITY ENRICHMENT	SUPPLIES & SERVICES	9,215
10-3195-6180		TRAVEL	332
			9,547
10-3421-6000	SCIENCE FAIR	SUPPLIES & SERVICES	1,106
10-3461-5020	COMMUNITY EDUCATION	ADMINISTRATIVE SALARIES	13,215
10-3461-5030	2200,	EXTRA HELP SALARIES	14,000
10-3461-5130		FED CWSP	5,800
10-3461-5140		SAU CWSP	5,800
10-3461-5900		ALLOCATED FRINGES	5,776
10-3461-6000		SUPPLIES & SERVICES	16,460
10-3461-6180		TRAVEL	1,845
			62,896
10-3500-5020	COMMUNITY SERVICE INCUBATOR	ADMINISTRATIVE SALARIES	1,745
10-3500-5900		ALLOCATED FRINGES	619
10-3500-6000		SUPPLIES & SERVICES	388
			2,752
10-3600-5140	COMMUNITY CENTER OFFICES	SAU CWSP	500
10-3000-3140	COMMUNITY CLINIER OFFICES	0.00 00001	300
	TOTAL FOR PUBLIC SERVICE		149,932

#### **EXPENSE REPORT**

Account #	Department	Account Title	Amount
10-4010-5015 10-4010-5020 10-4010-5130 10-4010-5140 10-4010-6000 10-4010-6000 10-4010-7450 10-4010-7451 10-4010-7452	LIBRARY	CLASSIFIED SALARIES ADMINISTRATIVE SALARIES FED CWSP SAU CWSP ALLOCATED FRINGES SUPPLIES & SERVICES TRAVEL LIBRARY HOLDINGS LIBRARY HOLDINGS-SUBSCRIPTIONS SUBCRIPTIONS OTHER	68,803 227,590 40,660 29,440 105,220 18,735 1,161 135,000 161,580 184,337
		-	972,526
10-4014-6000	REMEDIATION TESTING	SUPPLIES & SERVICES	9,700
10-4015-6000	LIVE TEXT SUBSCRIPTIONS	SUPPLIES & SERVICES	56,000
10-4110-5130 10-4110-5140 10-4110-6000	MULTIMEDIA TECHNOLOGY	FED CWSP SAU CWSP SUPPLIES & SERVICES	883 970 2,977 4,830
10-4195-6000	FACULTY ENRICHMENT	SUPPLIES & SERVICES	3,686
10-4197-6000	FACULTY SENATE	SUPPLIES & SERVICES	461
10-4300-5015 10-4300-5020 10-4300-5030 10-4300-5130 10-4300-5140 10-4300-5900 10-4300-6000 10-4300-6001 10-4300-6180 10-4300-7000	FARM/DAIRY	CLASSIFIED SALARIES ADMINISTRATIVE SALARIES EXTRA HELP SALARIES FED CWSP SAU CWSP ALLOCATED FRINGES SUPPLIES & SERVICES TRANSFERS TO AGENCIES TRAVEL EQUIPMENT PURCHASES	11,208 88,547 30,000 41,000 41,000 37,738 104,000 16,000 4,850 25,220
10-4350-5015 10-4350-5030 10-4350-5130 10-4350-5140 10-4350-5900 10-4350-6000	SAU AQUATIC CENTER	CLASSIFIED SALARIES EXTRA HELP SALARIES FED CWSP SAU CWSP ALLOCATED FRINGES SUPPLIES & SERVICES	18,855 8,000 20,000 7,000 7,314 2,000
10-4400-5130 10-4400-5140 10-4400-6000	DIGITAL MEDIA PRODUCTION	FED CWSP SAU CWSP SUPPLIES & SERVICES	1,000 500 4,850 6,350

#### **EXPENSE REPORT**

Account #	Department	Account Title	Amount
10-4432-5130	MATH LAB	FED CWSP	1,200
10-4432-5140	WIN COLD IN CO	SAU CWSP	1,200
10-4432-6000		SUPPLIES & SERVICES	291
10 1102 0000		55. 1 <u>2.25 d 52.</u> (1.025	
			2,691
10-4510-6000	FACULTY DEVELOPMENT	SUPPLIES & SERVICES	7,372
10-4510-6180		TRAVEL	8,438
			15,810
10-4512-6000	HONOR PROFESSOR AWARDS	SUPPLIES & SERVICES	3,880
10-4515-6000	FACULTY EVALUATIONS	SUPPLIES & SERVICES	5,578
10-4515-7000		EQUIPMENT PURCHASES	2,910
			8,488
10-4516-6000	FAC EVAL/ADMIN	SUPPLIES & SERVICES	461
10-4517-5020	ACADEMIC ACCREDITATION	ADMINISTRATIVE SALARIES	6,000
10-4517-5900	NONDENIIO NOOKEDII MION	ALLOCATED FRINGES	2,130
10-4517-6000		SUPPLIES & SERVICES	23,038
10-4517-6180		TRAVEL	11,071
			42,239
10-4518-5030	INSTITUTIONAL EFFECTIVENESS	EXTRA HELP SALARIES	18,000
10-4518-5900		ALLOCATED FRINGES	1,395
10-4518-6000		SUPPLIES & SERVICES	970
10-4518-6180		TRAVEL	437
			20,802
10-4519-5020	AQIP	ADMINISTRATIVE SALARIES	15,000
10-4519-5900		ALLOCATED FRINGES	5,325
10-4519-6000		SUPPLIES & SERVICES	17,700
			38,025
10-4523-5015	INFORMATION TECH SERVICES	CLASSIFIED SALARIES	120,102
10-4523-5020		ADMINISTRATIVE SALARIES	126,835
10-4523-5900		ALLOCATED FRINGES	87,663
10-4523-6000		SUPPLIES & SERVICES	58,430
10-4523-6060		MNTCE/SERVICE CONTRACTS	196,934
10-4523-6180		TRAVEL	9,700
10-4523-7000		EQUIPMENT PURCHASES	27,699
			627,363

#### **EXPENSE REPORT**

Account #	Department	Account Title	Amount
10-4530-5015 10-4530-5020 10-4530-5030 10-4530-5130	TECHNOLOGY COMPUTER LAB	CLASSIFIED SALARIES ADMINISTRATIVE SALARIES EXTRA HELP SALARIES FED CWSP	77,708 50,556 1,200 3,000
10-4530-5140		SAU CWSP	9,800
10-4530-5900 10-4530-6000		ALLOCATED FRINGES SUPPLIES & SERVICES	45,627 59,685
10-4530-6060		MNTCE/SERVICE CONTRACTS	193,001
10-4530-7000		EQUIPMENT PURCHASES	238,256
			678,833
10-4560-7000	CLASSROOM TECHNOLOGY FEE	EQUIPMENT PURCHASES	86,580
10-4570-5015	ADVISING CENTER	CLASSIFIED SALARIES	24,469
10-4570-5020		ADMINISTRATIVE SALARIES	96,117
10-4570-5130		FED CWSP	7,178
10-4570-5140		SAU CWSP	6,499
10-4570-5900 10-4570-6000		ALLOCATED FRINGES SUPPLIES & SERVICES	42,808 3,999
10-4570-6180		TRAVEL	777
			181,847
10-4575-5020	DISTANCE LEARNING	ADMINISTRATIVE SALARIES	30,600
10-4575-5900		ALLOCATED FRINGES	10,863
10-4575-6000		SUPPLIES & SERVICES	55,000
			96,463
	TOTAL FOR ACADEMIC SUPPORT		3,319,767
10-5100-5015	OFFICE OF STUDENT LIFE	CLASSIFIED SALARIES	19,232
10-5100-5020	OTTIOL OF OTOBERT EILE	ADMINISTRATIVE SALARIES	54,000
10-5100-5130		FED CWSP	5,895
10-5100-5140		SAU CWSP	4,275
10-5100-5900		ALLOCATED FRINGES	25,997
10-5100-6000		SUPPLIES & SERVICES	15,142
10-5100-6180		TRAVEL	2,074
			126,615
10-5110-5015	STUDENT ACTIVITIES	CLASSIFIED SALARIES	19,232
10-5110-5020		ADMINISTRATIVE SALARIES	64,542
10-5110-5130		FED CWSP	7,639
10-5110-5140		SAU CWSP	3,077
10-5110-5900		ALLOCATED FRINGES	29,740
10-5110-6000		SUPPLIES & SERVICES	11,935
10-5110-6180		TRAVEL	1,617
			137,782

#### EXPENSE REPORT

Account #	Department	Account Title	Amount
10-5115-6000 10-5115-6180	STUDENT ORIENTATION	SUPPLIES & SERVICES TRAVEL	6,971 389
10-5115-6800		SCHOLARSHIPS & WAIVERS	8,500
			15,860
10-5116-5010	RESIDENTIAL LEARNING COMMUN.	TEACHING SALARIES	5,100
10-5116-5020		ADMINISTRATIVE SALARIES	1,200
10-5116-5900		ALLOCATED FRINGES	2,237
10-5116-6000 10-5116-6180		SUPPLIES & SERVICES TRAVEL	2,359 16,149_
			27,045
10-5117-6000	SCHOLARSHIP CELEBRATION	SUPPLIES & SERVICES	485
10 5120 5120		FED CWCD	10.700
10-5120-5130 10-5120-5140	PROJECT PAL	FED CWSP SAU CWSP	10,700 8,625
10-5120-6000		SUPPLIES & SERVICES	1,037
			20,362
10-5125-5020	MULTICULTURAL SERVICES	ADMINISTRATIVE SALARIES	54,641
10-5125-5130		FED CWSP	7,760
10-5125-5140		SAU CWSP	2,425
10-5125-5900		ALLOCATED FRINGES	19,398
10-5125-6000		SUPPLIES & SERVICES	8,730
10-5125-6180		TRAVEL	1,746
			94,700
10-5130-5030	ACTIVITIES SET UP	EXTRA HELP SALARIES	500
10-5130-5130		FED CWSP	1,410
10-5130-5140 10-5130-5900		SAU CWSP ALLOCATED FRINGES	1,410 39
			3,359
10-5190-6000	PRESIDENT'S AMBASSADORS	SUPPLIES & SERVICES	2,726
10-5190-6180	I REGIDENT O AMBAGGADORG	TRAVEL	959
10-5190-6800		SCHOLARSHIPS & WAIVERS	58,000
			61,685
10-5195-6000	STUDENT ENRICHMENT	SUPPLIES & SERVICES	1,567
10-5200-5130	INTRAMURALS	FED CWSP	12,900
10-5200-5140		SAU CWSP	3,500
10-5200-6000		SUPPLIES & SERVICES	2,765
10-5200-6180		TRAVEL	291
			19,456
10-5205-6000	SOCCER	SUPPLIES & SERVICES	485

Account #	Department	Account Title	Amount
10-5210-5140 10-5210-6000	STUDENT/FACULTY EXCHANGE	SAU CWSP SUPPLIES & SERVICES	6,332 461
10-5210-6800		SCHOLARSHIPS & WAIVERS	17,065 23,858
10-5220-5020 10-5220-5030 10-5220-5900 10-5220-6000 10-5220-6180 10-5220-6800	CHEERLEADERS	ADMINISTRATIVE SALARIES EXTRA HELP SALARIES ALLOCATED FRINGES SUPPLIES & SERVICES TRAVEL SCHOLARSHIPS & WAIVERS	6,000 4,000 2,440 4,123 5,999 33,200
			55,762
10-5225-5020 10-5225-5130 10-5225-5140 10-5225-5900 10-5225-6000 10-5225-6180 10-5225-7000 10-5225-8200	MULERIDER ACTIVITY CENTER	ADMINISTRATIVE SALARIES FED CWSP SAU CWSP ALLOCATED FRINGES SUPPLIES & SERVICES TRAVEL EQUIPMENT PURCHASES M & O TRANSFER	62,183 15,000 15,000 22,075 20,000 2,500 52,415 43,500
			232,673
10-5300-5015 10-5300-5130 10-5300-5140 10-5300-5900 10-5300-6000 10-5300-6180	EMPLOYMENT RESOURCE CENTER	CLASSIFIED SALARIES FED CWSP SAU CWSP ALLOCATED FRINGES SUPPLIES & SERVICES TRAVEL	35,700 3,520 2,000 12,674 2,425 970
			57,289
10-5310-5015 10-5310-5020 10-5310-5130 10-5310-5140 10-5310-5900 10-5310-6000 10-5310-6180	COUNSELING & TESTING	CLASSIFIED SALARIES ADMINISTRATIVE SALARIES FED CWSP SAU CWSP ALLOCATED FRINGES SUPPLIES & SERVICES TRAVEL	22,938 104,116 6,305 1,000 45,104 8,717 1,380
			189,560
10-5312-5130 10-5312-5140 10-5312-6000	ADA	FED CWSP SAU CWSP SUPPLIES & SERVICES	1,667 1,182 865
			3,714

Account #	Department	Account Title	Amount
10-5315-5130 10-5315-6000 10-5315-6180	ADAPT	FED CWSP SUPPLIES & SERVICES TRAVEL	970 1,253 590
10-3313-0100		INAVEL	
			2,813
10-5318-5020	EARLY INTERVENTION SERVICES	ADMINISTRATIVE SALARIES	33,456
10-5318-5900		ALLOCATED FRINGES	11,877
10-5318-6000		SUPPLIES & SERVICES	1,455
10-5318-6180		TRAVEL	1,455
			48,243
10-5320-6000	ASSESSMENT FEE (VPAA)	SUPPLIES & SERVICES	28,000
10-5400-5015	FINANCIAL AID	CLASSIFIED SALARIES	114,058
10-5400-5020		ADMINISTRATIVE SALARIES	128,010
10-5400-5130		FED CWSP	24,000
10-5400-5900		ALLOCATED FRINGES	85,934
10-5400-6000		SUPPLIES & SERVICES	13,638
10-5400-6180		TRAVEL	2,903
			368,543
10-5450-5020	STUDENT AID COMPLIANCE	ADMINISTRATIVE SALARIES	4,000
10-5450-5900	CTOBERT AND COMIT ENGINEE	ALLOCATED FRINGES	1,420
10-5450-6000		SUPPLIES & SERVICES	146
10-3-30-0000		SOLI ELEG & SELVICES	
			5,566
10-5500-5015	ENROLLMENT SERVICES	CLASSIFIED SALARIES	76,729
10-5500-5020		ADMINISTRATIVE SALARIES	279,836
10-5500-5030		EXTRA HELP SALARIES	28,000
10-5500-5130		FED CWSP	5,000
10-5500-5140		SAU CWSP	11,772
10-5500-5900		ALLOCATED FRINGES	128,751
10-5500-6000		SUPPLIES & SERVICES	50,686
10-5500-6180		TRAVEL	38,703
			619,477
10-5503-5030	UNIVERSITY OUTREACH-NORTH LR	EXTRA HELP SALARIES	1,000
10-5503-5900		ALLOCATED FRINGES	78
10-5503-6000		SUPPLIES & SERVICES	243
10-5503-6180		TRAVEL	1,245
			2,566

Account #	Department	Account Title	Amount
10-5504-5020 10-5504-5130 10-5504-5140 10-5504-5900 10-5504-6000	UNIVERSITY OUTREACH-TEXARKANA	ADMINISTRATIVE SALARIES FED CWSP SAU CWSP ALLOCATED FRINGES SUPPLIES & SERVICES	33,660 5,000 5,000 11,949 32,435
			88,044
10-5505-5020 10-5505-5140 10-5505-5900 10-5505-6000 10-5505-6180	OFFICE OF INTERNATIONAL STU	ADMINISTRATIVE SALARIES SAU CWSP ALLOCATED FRINGES SUPPLIES & SERVICES TRAVEL	67,320 6,918 23,899 7,081 9,215
			114,433
10-5510-6000	CATALOGS & SCHEDULES	SUPPLIES & SERVICES	10,864
10-5515-6000	PUBLICATIONS	SUPPLIES & SERVICES	36,562
10-5516-6000	MARKETING	SUPPLIES & SERVICES	210,000
10-5550-5015 10-5550-5030 10-5550-5130 10-5550-5140 10-5550-5900 10-5550-6000 10-5550-6180 10-5550-7000	STUDENT SUCCESS	CLASSIFIED SALARIES EXTRA HELP SALARIES FED CWSP SAU CWSP ALLOCATED FRINGES SUPPLIES & SERVICES TRAVEL EQUIPMENT PURCHASES	25,773 890 2,880 2,940 9,218 39,800 2,032 3,880 87,413
10-5560-5030 10-5560-5130 10-5560-5140 10-5560-5900 10-5560-6000	FRESHMEN ORIENTATION (BAM)	EXTRA HELP SALARIES FED CWSP SAU CWSP ALLOCATED FRINGES SUPPLIES & SERVICES	5,000 1,000 1,000 388 21,340
10-5600-5015 10-5600-5020 10-5600-5030 10-5600-5130 10-5600-5140 10-5600-5900 10-5600-6000 10-5600-6180	REGISTRAR	CLASSIFIED SALARIES ADMINISTRATIVE SALARIES EXTRA HELP SALARIES FED CWSP SAU CWSP ALLOCATED FRINGES SUPPLIES & SERVICES TRAVEL	87,704 126,845 1,500 13,922 4,512 76,281 11,098 1,107

Account #	Department	Account Title	Amount
10-5601-6000 10-5601-6180	REGISTRAR-VETERAN'S ADMIN	SUPPLIES & SERVICES TRAVEL	427 243
			670
10-5610-6000	STUDENT DATA IMAGING	SUPPLIES & SERVICES	14,065
	TOTAL FOR STUDENT SERVICES		3,061,213
10-6100-6000 10-6100-6180	BOARD OF TRUSTEES	SUPPLIES & SERVICES TRAVEL	850 1,800
			2,650
10-6110-5015 10-6110-5020 10-6110-5030 10-6110-5130 10-6110-5140 10-6110-5900 10-6110-5930 10-6110-6000 10-6110-6180	PRESIDENT	CLASSIFIED SALARIES ADMINISTRATIVE SALARIES EXTRA HELP SALARIES FED CWSP SAU CWSP ALLOCATED FRINGES HOUSING ALLOWANCE SUPPLIES & SERVICES TRAVEL	41,976 223,253 600 6,700 5,820 94,203 18,000 11,640 10,137
			412,329
10-6111-6000	PRESIDENT CONTINGENCY	SUPPLIES & SERVICES	57,310
10-6116-6000	EXTERNAL RELATIONS	SUPPLIES & SERVICES	44,620
10-6120-5015 10-6120-5020 10-6120-5030 10-6120-5130 10-6120-5140 10-6120-5900 10-6120-6180	VP ACADEMIC AFFAIRS	CLASSIFIED SALARIES ADMINISTRATIVE SALARIES EXTRA HELP SALARIES FED CWSP SAU CWSP ALLOCATED FRINGES SUPPLIES & SERVICES TRAVEL	37,406 142,800 1,000 4,600 3,000 64,051 8,245 4,365
			265,467
10-6121-6000	VPAA-CONTINGENCY	SUPPLIES & SERVICES	8,730
10-6130-5020 10-6130-5900 10-6130-6000 10-6130-6180	VP ADMIN/LEGAL COUNSEL	ADMINISTRATIVE SALARIES ALLOCATED FRINGES SUPPLIES & SERVICES TRAVEL	119,011 42,249 3,395 3,733
		0	168,388
10-6131-6000	VP ADMIN (CONTINGENCY)	SUPPLIES & SERVICES	4,850

## SOUTHERN ARKANSAS UNIVERSITY EXPENSE REPORT

Account #	Department	Account Title	Amount
10-6133-6000	INTERNATIONAL PROCESS. SERVICE	SUPPLIES & SERVICES	14,550
10-6135-5015 10-6135-5020 10-6135-5900 10-6135-6000 10-6135-6180	VP FINANCE	CLASSIFIED SALARIES ADMINISTRATIVE SALARIES ALLOCATED FRINGES SUPPLIES & SERVICES TRAVEL	25,773 126,506 54,059 2,910 3,638
			212,886
10-6136-6000	VP FINANCE (CONTINGENCY)	SUPPLIES & SERVICES	11,640
10-6140-5015 10-6140-5020 10-6140-5900 10-6140-6000 10-6140-6180	VP STUDENT AFFAIRS	CLASSIFIED SALARIES ADMINISTRATIVE SALARIES ALLOCATED FRINGES SUPPLIES & SERVICES TRAVEL	96,398 119,419 76,615 9,676 2,862
			304,970
10-6141-6000	VP STUD AFFAIRS (CONTINGENCY)	SUPPLIES & SERVICES	18,388
10-6160-5020 10-6160-5900 10-6160-6000 10-6160-6180	INSTITUTIONAL RESEARCH	ADMINISTRATIVE SALARIES ALLOCATED FRINGES SUPPLIES & SERVICES TRAVEL	38,403 13,633 3,733 498
			56,267
10-6175-6000	INSTITUTIONAL MEMBERSHIP	SUPPLIES & SERVICES	78,510
10-6190-6000	LEGAL/COLLECTIONS	SUPPLIES & SERVICES	26,900
10-6195-6000	OFFICIAL FUNCTIONS	SUPPLIES & SERVICES	10,137
10-6198-6000	STAFF SENATE	SUPPLIES & SERVICES	369
10-6200-5015 10-6200-5020 10-6200-5130 10-6200-5140 10-6200-5900 10-6200-6000 10-6200-6180	OFFICE OF ACCOUNTING	CLASSIFIED SALARIES ADMINISTRATIVE SALARIES FED CWSP SAU CWSP ALLOCATED FRINGES SUPPLIES & SERVICES TRAVEL	258,583 112,900 2,200 2,000 131,876 34,435 7,760
			549,754
10-6205-6000	BAD DEBTS	SUPPLIES & SERVICES	120,000
10-6230-6000	VISA/MASTERCARD	SUPPLIES & SERVICES	55,000

### **EXPENSE REPORT**

Account #	Department	Account Title	Amount
10-6300-5015 10-6300-5020 10-6300-5130 10-6300-5140 10-6300-5900 10-6300-6000 10-6300-6180	HUMAN RESOURCES	CLASSIFIED SALARIES ADMINISTRATIVE SALARIES FED CWSP SAU CWSP ALLOCATED FRINGES SUPPLIES & SERVICES TRAVEL	51,000 46,689 5,683 5,683 34,680 5,990 1,353
10-6303-5015 10-6303-5900	OFFICE OF PAYROLL	CLASSIFIED SALARIES ALLOCATED FRINGES	151,078 35,700 12,674
10-6303-6000 10-6303-6180		SUPPLIES & SERVICES TRAVEL	2,425 437 51,236
10-6305-5015 10-6305-5020 10-6305-5130 10-6305-5140 10-6305-5900 10-6305-6000 10-6305-6180	OFFICE OF PURCHASING	CLASSIFIED SALARIES ADMINISTRATIVE SALARIES FED CWSP SAU CWSP ALLOCATED FRINGES SUPPLIES & SERVICES TRAVEL	95,763 60,117 2,500 2,500 55,337 13,192 2,425
10-6310-6000 10-6310-6060	TELEPHONE	SUPPLIES & SERVICES MNTCE/SERVICE CONTRACTS	12,125 74,000
10-6311-6000	TELEPHONE-COST ALLOCATION	SUPPLIES & SERVICES	86,125 (65,000)
10-6312-5015 10-6312-5030 10-6312-5130 10-6312-5140 10-6312-5900 10-6312-6000	TELEPHONE - ENROLLMENT	CLASSIFIED SALARIES EXTRA HELP SALARIES FED CWSP SAU CWSP ALLOCATED FRINGES SUPPLIES & SERVICES	18,855 2,900 1,000 3,000 6,918 3,188
10-6320-5015 10-6320-5030 10-6320-5130 10-6320-5140	MOTOR POOL	CLASSIFIED SALARIES EXTRA HELP SALARIES FED CWSP SAU CWSP	35,861 32,791 3,000 876 1,160
10-6320-5900 10-6320-6000 10-6320-6180 10-6320-6460		ALLOCATED FRINGES SUPPLIES & SERVICES TRAVEL INSURANCE	11,873 19,400 1,037 54,684 124,821
			,

## SOUTHERN ARKANSAS UNIVERSITY EXPENSE REPORT

10-6321-6000 MOTOR POOL-COST ALLOCATION SUPPLIES & SERVICES	(40,000)
10-6330-5015 UNIVERSITY POLICE CLASSIFIED SALARIES 10-6330-5020 ADMINISTRATIVE SALARIES 10-6330-5030 EXTRA HELP SALARIES 10-6330-5130 FED CWSP 10-6330-5140 SAU CWSP 10-6330-5900 ALLOCATED FRINGES 10-6330-6000 SUPPLIES & SERVICES 10-6330-6005 TRAVEL 10-6330-8100 INTRAFUND TRANSFERS	220,617 75,000 7,450 12,000 2,500 105,521 23,280 12,000 7,954 (19,124)
10-6331-5015 POLICE - PUBLIC SAFETY FEE CLASSIFIED SALARIES 10-6331-5900 ALLOCATED FRINGES 10-6331-7000 EQUIPMENT PURCHASES 10-6331-8100 INTRAFUND TRANSFERS	31,327 11,121 25,165 19,124 86,737
10-6340-6460 GENERAL INSURANCE INSURANCE	28,000
10-6345-6000 STAFF RECRUITMENT SUPPLIES & SERVICES 10-6345-6180 TRAVEL	12,940 3,317 16,257
10-6350-6000 STAFF DEVELOPMENT SUPPLIES & SERVICES	4,608
10-6400-5015 ADMINISTRATIVE TECHNOLOGY CLASSIFIED SALARIES 10-6400-5020 ADMINISTRATIVE SALARIES 10-6400-5900 ALLOCATED FRINGES 10-6400-6060 MNTCE/SERVICE CONTRACTS	39,181 38,403 27,542 110,460 215,586
10-6410-5015 ALUMNI CLASSIFIED SALARIES 10-6410-5020 ADMINISTRATIVE SALARIES 10-6410-5130 FED CWSP 10-6410-5140 SAU CWSP 10-6410-5900 ALLOCATED FRINGES 10-6410-6000 SUPPLIES & SERVICES 10-6410-6180 TRAVEL	21,827 45,323 4,500 2,425 23,838 19,812 5,820
10-6411-6000 ALUMNI/DEVELOPMENT PUBLICATION SUPPLIES & SERVICES	26,190

### **EXPENSE REPORT**

Account #	Department	Account Title	Amount
10-6420-5015 10-6420-5020 10-6420-5130 10-6420-5140 10-6420-5900 10-6420-6000 10-6420-6180	SAU FOUNDATION	CLASSIFIED SALARIES ADMINISTRATIVE SALARIES FED CWSP SAU CWSP ALLOCATED FRINGES SUPPLIES & SERVICES TRAVEL	30,097 69,616 2,100 1,500 35,398 15,000 3,000
10-6421-5020 10-6421-5900 10-6421-6000 10-6421-6180	DEVELOPMENT	ADMINISTRATIVE SALARIES ALLOCATED FRINGES SUPPLIES & SERVICES TRAVEL	86,507 30,710 9,000 4,464
10-6430-5130 10-6430-5140 10-6430-6000	MEDIA RELATIONS	FED CWSP SAU CWSP SUPPLIES & SERVICES	130,681 500 500 12,691 13,691
10-6439-5020 10-6439-5130 10-6439-5140 10-6439-5900 10-6439-6000 10-6439-6180	COMMUNICATIONS (WEB)	ADMINISTRATIVE SALARIES FED CWSP SAU CWSP ALLOCATED FRINGES SUPPLIES & SERVICES TRAVEL	58,140 2,600 2,500 20,640 4,255 1,956
10-6440-5015 10-6440-5020 10-6440-5900 10-6440-6000 10-6440-6180	COMMUNICATIONS CENTER	CLASSIFIED SALARIES ADMINISTRATIVE SALARIES ALLOCATED FRINGES SUPPLIES & SERVICES TRAVEL	90,091 90,612 123,880 76,145 1,198 2,953
10-6442-5130 10-6442-5140 10-6442-6000	COPY CENTER	FED CWSP SAU CWSP SUPPLIES & SERVICES	294,788 6,291 5,850 69,840
10-6443-6000	COPY CENTER-COST ALLOCATION	SUPPLIES & SERVICES	81,981 (224,000)
10-6444-6000	UNIVERSITY STORE	SUPPLIES & SERVICES	12,901

### **EXPENSE REPORT**

Account #	Department	Account Title	Amount
10-6445-5130 10-6445-5140 10-6445-6000	WORD PROCESSING	FED CWSP SAU CWSP SUPPLIES & SERVICES	1,000 1,000 922
			2,922
10-6446-5130 10-6446-6000	SATELLITE COPIERS	FED CWSP SUPPLIES & SERVICES	1,600 45,440
			47,040
10-6449-6000	BUSINESS CARDS	SUPPLIES & SERVICES	922
10-6450-6000 10-6450-8300	COMMENCEMENT	SUPPLIES & SERVICES INTERFUND TRANSFERS	53,350 5,000
			58,350
	TOTAL FOR INSTITUTIONAL SUPPORT		4,613,869
10-7100-5015 10-7100-5020 10-7100-5030 10-7100-5130 10-7100-5140 10-7100-6000 10-7100-6180	PLANT ADMINISTRATION	CLASSIFIED SALARIES ADMINISTRATIVE SALARIES EXTRA HELP SALARIES FED CWSP SAU CWSP ALLOCATED FRINGES SUPPLIES & SERVICES TRAVEL	148,661 181,293 17,800 5,569 4,615 118,513 14,550 2,053
			493,054
10-7102-6000	ALLOCATED TO ATHLETICS	SUPPLIES & SERVICES	(108,025)
10-7105-6460	PROPERTY INSURANCE	INSURANCE	192,617
10-7106-6460	ALLOCATED INSURANCE	INSURANCE	(81,656)
10-7200-5015 10-7200-5030 10-7200-5900 10-7200-6000 10-7200-6180	BUILDING MAINT.	CLASSIFIED SALARIES EXTRA HELP SALARIES ALLOCATED FRINGES SUPPLIES & SERVICES TRAVEL	64,640 21,920 24,646 116,619 370
			228,195
10-7201-6060	BLDG MNTCE-SERVICE CONTRACTS	MNTCE/SERVICE CONTRACTS	125,400
10-7205-6000 10-7205-8200	CAP IMPROVE/RESERVES	SUPPLIES & SERVICES M & O TRANSFER	100,000 82,945
			182,945

### EXPENSE REPORT

Account #	Department	Account Title	Amount
10-7210-5015 10-7210-5130 10-7210-5140 10-7210-5900 10-7210-6000	CARPENTRY SHOP	CLASSIFIED SALARIES FED CWSP SAU CWSP ALLOCATED FRINGES SUPPLIES & SERVICES	167,287 2,170 1,947 59,387 29,566
10-7215-5015 10-7215-5130 10-7215-5140 10-7215-5900 10-7215-6000	ELECTRICAL SHOP	CLASSIFIED SALARIES FED CWSP SAU CWSP ALLOCATED FRINGES SUPPLIES & SERVICES	260,357 59,742 1,570 1,563 21,208 39,955
10-7220-5130 10-7220-5140 10-7220-6000 10-7220-6060	HVAC SHOP	FED CWSP SAU CWSP SUPPLIES & SERVICES MNTCE/SERVICE CONTRACTS	1,200 1,293 41,734 352,354
10-7225-5015 10-7225-5130 10-7225-5140 10-7225-5900 10-7225-6000	PAINT SHOP	CLASSIFIED SALARIES FED CWSP SAU CWSP ALLOCATED FRINGES SUPPLIES & SERVICES	396,581 71,563 2,446 3,127 25,405 14,853
10-7230-5015 10-7230-5130 10-7230-5140 10-7230-5900 10-7230-6000	PLUMBING SHOP	CLASSIFIED SALARIES FED CWSP SAU CWSP ALLOCATED FRINGES SUPPLIES & SERVICES	117,394 60,256 1,570 579 21,391 21,910
10-7300-5015 10-7300-5030 10-7300-5130 10-7300-5140 10-7300-5900 10-7300-6000 10-7300-6060	CUSTODIAL	CLASSIFIED SALARIES EXTRA HELP SALARIES FED CWSP SAU CWSP ALLOCATED FRINGES SUPPLIES & SERVICES MNTCE/SERVICE CONTRACTS	105,706 86,957 3,427 3,435 2,462 31,135 18,269 910,059 1,055,744

### **EXPENSE REPORT**

Account #	Department	Account Title	Amount
10-7400-6000 10-7400-6451 10-7400-6452 10-7400-6453 10-7400-6454 10-7400-6610	UTILITIES	SUPPLIES & SERVICES ELECTRIC GAS WATER SOLID WASTE WASTEWATER PRINCIPAL ON DEBT RETIREMENT	21,437 1,259,016 431,580 173,000 40,750 129,000 21,000
			2,075,783
10-7401-6451	UTILITIES - CONTINGENCY	ELECTRIC	5,000
10-7402-6450	ALLOCATED UTILITIES	ALLOCATED UTILITIES	(675,935)
10-7405-6610 10-7405-6620 10-7405-6630	PERFORMANCE CONTRACTING	PRINCIPAL ON DEBT RETIREMENT INTEREST ON DEBT RETIREMENT PAYING AGENT FEE ON DEBT RET.	89,521 26,288 1,200
			117,009
10-7500-5015 10-7500-5030 10-7500-5130 10-7500-5140 10-7500-5900 10-7500-6000 10-7500-6005	GROUNDS MAINT.	CLASSIFIED SALARIES EXTRA HELP SALARIES FED CWSP SAU CWSP ALLOCATED FRINGES SUPPLIES & SERVICES OTHER SUPPLIES	191,195 2,670 7,714 7,247 68,081 19,594 6,200
			302,701
10-7501-5130 10-7501-5140	LITTER CONTROL	FED CWSP SAU CWSP	10,564 7,518
			18,082
10-7502-5130 10-7502-5140	SPECIAL GROUNDS MAINT	FED CWSP SAU CWSP	10,000 15,718
			25,718
10-7503-6000	PEST CONTROL	SUPPLIES & SERVICES	13,655
10-7504-6000	LANDSCAPING	SUPPLIES & SERVICES	4,850
	TOTAL FOR MAINTENANCE & OPERATION		4,979,213
10-8000-6800	ACADEMIC SCHOLARSHIP	SCHOLARSHIPS & WAIVERS	3,768,953
10-8001-6800	ACADEMIC SCHOLARSHIPS II	SCHOLARSHIPS & WAIVERS	115,000
10-8100-6800	MUSIC SCHOLARSHIPS	SCHOLARSHIPS & WAIVERS	95,000

# SOUTHERN ARKANSAS UNIVERSITY EXPENSE REPORT

Account #	Department	Account Title	Amount
10-8102-6800	BAND SCHOLARSHIPS	SCHOLARSHIPS & WAIVERS	300,000
10-8110-6800	THEATRE SCHOLARSHIPS	SCHOLARSHIPS & WAIVERS	66,000
10-8120-6800	ART SCHOLARSHIPS	SCHOLARSHIPS & WAIVERS	7,500
10-8130-6800	AGRICULTURE SCHOLARSHIPS	SCHOLARSHIPS & WAIVERS	120,000
10-8200-6800	OVER 60 WAIVERS	SCHOLARSHIPS & WAIVERS	55,000
10-8210-6800	OUT-OF-STATE WAIVERS	SCHOLARSHIPS & WAIVERS	960,000
10-8211-6800	ARKANSAS TAX WAIVERS	SCHOLARSHIPS & WAIVERS	11,000
10-8212-6800	MILITARY WAIVERS	SCHOLARSHIPS & WAIVERS	3,000
10-8217-6800	HIGH SCHOOL WAIVERS	SCHOLARSHIPS & WAIVERS	281,000
10-8218-6800	BOWIE COUNTY WAIVER	SCHOLARSHIPS & WAIVERS	281,000
10-8300-6800	STUDENT LEADERSHIP SCHOLARSHIP	SCHOLARSHIPS & WAIVERS	90,000
10-8320-6800	COMMUNITY COLLEGE SCHOLARSHIP	SCHOLARSHIPS & WAIVERS	239,500
10-8330-6800	NON-TRADITIONAL SCHOLARSHIPS	SCHOLARSHIPS & WAIVERS	58,495
10-8335-6800	DEPARTMENTAL SCHOLARSHIPS	SCHOLARSHIPS & WAIVERS	100,000
10-8340-6800	RECRUITMENT SCHOLARSHIP	SCHOLARSHIPS & WAIVERS	13,000
10-8345-6800	RECRUITMENT/RETENTION SCHOL	SCHOLARSHIPS & WAIVERS	12,000
	TOTAL FOR SCHOLARSHIPS & WAIVERS		6,576,448
10-9899-6610 10-9899-6620 10-9899-6630	1999 BOND ISSUE (SERIES A)	PRINCIPAL ON DEBT RETIREMENT INTEREST ON DEBT RETIREMENT PAYING AGENT FEE ON DEBT RET.	145,000 3,408 700
			149,108
10-9901-6610 10-9901-6620 10-9901-6630	2005 BOND ISSUE (SERIES A)	PRINCIPAL ON DEBT RETIREMENT INTEREST ON DEBT RETIREMENT PAYING AGENT FEE ON DEBT RET.	45,000 45,218 700 90,918
10-9902-6610 10-9902-6620	ADFA/AHECB FINANCING	PRINCIPAL ON DEBT RETIREMENT INTEREST ON DEBT RETIREMENT	80,000 5,088
			85,088

#### **EXPENSE REPORT**

Account #	Department	Account Title	Amount
10-9904-6610 10-9904-6620 10-9904-6630	2007 BOND ISSUE	PRINCIPAL ON DEBT RETIREMENT INTEREST ON DEBT RETIREMENT PAYING AGENT FEE ON DEBT RET.	385,000 570,859 4,200
			960,059
10-9906-6620 10-9906-6630	2009 BOND ISSUE	INTEREST ON DEBT RETIREMENT PAYING AGENT FEE ON DEBT RET.	96,035 1,050
			97,085
10-9908-6610	STATE REVOLVING LOAN	PRINCIPAL ON DEBT RETIREMENT	159,667
10-9909-6620 10-9909-6630	2011 BOND ISSUE	INTEREST ON DEBT RETIREMENT PAYING AGENT FEE ON DEBT RET.	287,717 2,600
			290,317
10-9913-6620 10-9913-6630	2013 BOND ISSUE (SERIES A)	INTEREST ON DEBT RETIREMENT PAYING AGENT FEE ON DEBT RET.	212,032 1,300
			213,332
10-9914-6610 10-9914-6620 10-9914-6630	2013 BOND ISSUE (SERIES B)	PRINCIPAL ON DEBT RETIREMENT INTEREST ON DEBT RETIREMENT PAYING AGENT FEE ON DEBT RET.	20,000 28,295 650
			48,945
	TOTAL FOR DEBT SERVICE		2,094,519
TOTAL FOR E	DUCATIONAL & GENERAL		\$ 42,718,663
20-1010-5015 20-1010-5020 20-1010-5130 20-1010-5140 20-1010-5900 20-1010-6000 20-1010-6180 20-1010-6460 20-1010-8300	ATHLETIC ADMINISTRATION	CLASSIFIED SALARIES ADMINISTRATIVE SALARIES FED CWSP SAU CWSP ALLOCATED FRINGES SUPPLIES & SERVICES TRAVEL INSURANCE INTERFUND TRANSFERS	\$ 58,531 119,950 60,000 90,000 63,361 10,215 5,238 60,000 (1,235,581)
			(768,286)
20-1011-5020 20-1011-5900 20-1011-6000 20-1011-6180	SPORTS INFORMATION	ADMINISTRATIVE SALARIES ALLOCATED FRINGES SUPPLIES & SERVICES TRAVEL	30,600 10,863 3,558 1,048
			46,069

#### **EXPENSE REPORT**

Account #	Department	Account Title	Amount
20-1012-5020	FOOTBALL	ADMINISTRATIVE SALARIES	144,536
20-1012-5900		ALLOCATED FRINGES	51,310
20-1012-6000		SUPPLIES & SERVICES	58,941
20-1012-6180		TRAVEL	45,000
20-1012-6800		SCHOLARSHIPS & WAIVERS	425,000
			724,787
20-1013-5020	MEN'S BASKETBALL	ADMINISTRATIVE SALARIES	47,507
20-1013-5900		ALLOCATED FRINGES	16,865
20-1013-6000		SUPPLIES & SERVICES	17,520
20-1013-6180		TRAVEL	16,400
20-1013-6800		SCHOLARSHIPS & WAIVERS	118,960
			217,252
20-1014-5020	BASEBALL	ADMINISTRATIVE SALARIES	68,800
20-1014-5900		ALLOCATED FRINGES	24,424
20-1014-6000		SUPPLIES & SERVICES	23,000
20-1014-6180		TRAVEL	26,600
20-1014-6800		SCHOLARSHIPS & WAIVERS	87,160
			229,984
20-1016-5020	WOMEN'S BASKETBALL	ADMINISTRATIVE SALARIES	45,212
20-1016-5900		ALLOCATED FRINGES	16,050
20-1016-6000		SUPPLIES & SERVICES	17,520
20-1016-6180		TRAVEL	16,400
20-1016-6800		SCHOLARSHIPS & WAIVERS	118,960
			214,142
20-1017-5020	VOLLEYBALL	ADMINISTRATIVE SALARIES	23,973
20-1017-5900		ALLOCATED FRINGES	8,510
20-1017-6000		SUPPLIES & SERVICES	9,700
20-1017-6180		TRAVEL	14,850
20-1017-6800		SCHOLARSHIPS & WAIVERS	88,660
			145,693
20-1019-5020	MEN'S GOLF	ADMINISTRATIVE SALARIES	9,729
20-1019-5900		ALLOCATED FRINGES	3,454
20-1019-6000		SUPPLIES & SERVICES	4,672
20-1019-6180		TRAVEL	6,000
20-1019-6800		SCHOLARSHIPS & WAIVERS	18,000
			41,855

#### **EXPENSE REPORT**

Account #	Department	Account Title	Amount
20-1020-5020 20-1020-5030 20-1020-5900	ATHLETIC TRAINER	ADMINISTRATIVE SALARIES EXTRA HELP SALARIES ALLOCATED FRINGES	52,406 3,000 18,837
20-1020-6000 20-1020-6180		SUPPLIES & SERVICES TRAVEL	17,126 3,500
			94,869
20-1021-6000	ATHLETIC TRAINER-MEDICAL	SUPPLIES & SERVICES	23,959
20-1022-5020	RODEO	ADMINISTRATIVE SALARIES	14,888
20-1022-5900 20-1022-6000		ALLOCATED FRINGES SUPPLIES & SERVICES	5,285 12,125
20-1022-6180		TRAVEL	24,500
20-1022-6460		INSURANCE	1,000
20-1022-6800		SCHOLARSHIPS & WAIVERS	38,000
20-1022-7000		EQUIPMENT PURCHASES	13,580
			109,378
20-1023-5020	MEN'S CROSS COUNTRY/TRACK	ADMINISTRATIVE SALARIES	21,465
20-1023-5900		ALLOCATED FRINGES	7,620
20-1023-6000		SUPPLIES & SERVICES	14,365
20-1023-6180 20-1023-6800		TRAVEL SCHOLARSHIPS & WAIVERS	14,320 76,000
			133,770
20-1025-6000	CONCESSIONS	SUPPLIES & SERVICES	15,520
20-1027-5020	SOFTBALL	ADMINISTRATIVE SALARIES	49,092
20-1027-5900	GG. 127.22	ALLOCATED FRINGES	17,428
20-1027-6000		SUPPLIES & SERVICES	24,200
20-1027-6180		TRAVEL	26,600
20-1027-6800		SCHOLARSHIPS & WAIVERS	87,160
			204,480
20-1029-5020	WOMEN'S CROSS COUNTRY/TRACK	ADMINISTRATIVE SALARIES	21,465
20-1029-5900		ALLOCATED FRINGES	7,620
20-1029-6000		SUPPLIES & SERVICES TRAVEL	14,365
20-1029-6180 20-1029-6800		SCHOLARSHIPS & WAIVERS	14,320 76,000
20-1029-7000		EQUIPMENT PURCHASES	45,000
			178,770
20-1030-6000	ATHLETIC RECRUITING	SUPPLIES & SERVICES	2,910
20-1030-6180		TRAVEL	2,700
			5,610

#### **EXPENSE REPORT**

Account #	Department	Account Title	Amount
20-1032-5020 20-1032-5900 20-1032-6000 20-1032-6180 20-1032-6800	WOMEN'S GOLF	ADMINISTRATIVE SALARIES ALLOCATED FRINGES SUPPLIES & SERVICES TRAVEL SCHOLARSHIPS & WAIVERS	9,729 3,454 7,927 6,000 28,500
			55,610
20-1050-6000	ATHLETIC ALLOCATION	SUPPLIES & SERVICES	108,025
	TOTAL FOR INTERCOLLEGIATE ATHLETIC	CS	1,781,487
20-2000-5015 20-2000-5020 20-2000-5030 20-2000-5130 20-2000-5140 20-2000-6000 20-2000-6001 20-2000-6005 20-2000-6180 20-2000-6800 20-2000-7000	STUDENT HOUSING	CLASSIFIED SALARIES ADMINISTRATIVE SALARIES EXTRA HELP SALARIES FED CWSP SAU CWSP ALLOCATED FRINGES SUPPLIES & SERVICES TRANSFERS TO AGENCIES OTHER SUPPLIES TRAVEL SCHOLARSHIPS & WAIVERS EQUIPMENT PURCHASES	36,169 186,534 47,871 15,880 10,440 82,770 9,842 55,000 45,000 11,879 262,900 26,886
20-2001-6000 20-2001-6060 20-2001-6451 20-2001-6453 20-2001-6456	UNIVERSITY COURT	SUPPLIES & SERVICES MNTCE/SERVICE CONTRACTS ELECTRIC WATER CABLE	4,850 103,620 24,218 7,200 7,000
20-2009-6000 20-2009-8200	UNIVERSITY HALL	SUPPLIES & SERVICES M & O TRANSFER	10,000 43,750
20-2010-5130 20-2010-5140 20-2010-6000 20-2010-6900	HONORS HALL-NORTH	FED CWSP SAU CWSP SUPPLIES & SERVICES UTIL & INS ALLOCATION	53,750 10,312 9,571 789 59,600 80,272

### EXPENSE REPORT

Account #	Department	Account Title	Amount
20-2011-5130 20-2011-5140 20-2011-6000 20-2011-6900	GREENE HALL	FED CWSP SAU CWSP SUPPLIES & SERVICES UTIL & INS ALLOCATION	19,504 13,920 1,382 76,601
			111,407
20-2012-5130 20-2012-5140 20-2012-6000 20-2012-6900	TALBOT HALL	FED CWSP SAU CWSP SUPPLIES & SERVICES UTIL & INS ALLOCATION	17,504 13,920 1,382 76,601
			109,407
20-2013-5130 20-2013-5140 20-2013-6000 20-2013-6900	TALLEY HALL	FED CWSP SAU CWSP SUPPLIES & SERVICES UTIL & INS ALLOCATION	18,504 15,299 1,382 76,601
			111,786
20-2014-5130 20-2014-5140 20-2014-6000 20-2014-6900	HONORS HALL-SOUTH	FED CWSP SAU CWSP SUPPLIES & SERVICES UTIL & INS ALLOCATION	14,312 6,786 922 34,152
			56,172
20-2015-5130 20-2015-5140 20-2015-6000 20-2015-6900	BUSSEY HALL	FED CWSP SAU CWSP SUPPLIES & SERVICES UTIL & INS ALLOCATION	18,504 13,920 1,382 89,405
			123,211
20-2016-5130 20-2016-5140 20-2016-6000 20-2016-6900	HARROD HALL	FED CWSP SAU CWSP SUPPLIES & SERVICES UTIL & INS ALLOCATION	20,084 14,500 1,382 68,254
			104,220
20-2018-6000	RESIDENCE HALL-D. ALLEN	SUPPLIES & SERVICES	213,400
20-2019-5130 20-2019-5140 20-2019-6000 20-2019-6900	FINCHER HALL	FED CWSP SAU CWSP SUPPLIES & SERVICES UTIL & INS ALLOCATION	16,664 15,080 1,382 57,721

#### **EXPENSE REPORT**

Account #	Department	Account Title	Amount
20-2030-5130 20-2030-5140 20-2030-6000 20-2030-6008 20-2030-6900	UNIVERSITY VILLAGE	FED CWSP SAU CWSP SUPPLIES & SERVICES BUILDING/GROUNDS EXPENSES UTIL & INS ALLOCATION	8,500 8,500 20,000 49,500 167,550
			254,050
20-2034-6000	RH CABLE TV	SUPPLIES & SERVICES	130,000
	TOTAL FOR STUDENT HOUSING		2,376,581
20-3011-6000 20-3011-6900	FACULTY HOUSING	SUPPLIES & SERVICES UTIL & INS ALLOCATION	3,870 4,632
	TOTAL FOR FACULTY HOUSING		8,502
20-4011-6000 20-4011-6900	CAFETERIA	SUPPLIES & SERVICES UTIL & INS ALLOCATION	17,000 26,325
			43,325
20-4012-6000	FOOD SERVICE-CONTRACT	SUPPLIES & SERVICES	2,427,285
20-4016-8300	VENDING-COKE/PEPSI	INTERFUND TRANSFERS	15,600
	TOTAL FOR FOOD SERVICE		2,486,210
20-5021-5020 20-5021-5030 20-5021-5130 20-5021-5140 20-5021-5900 20-5021-6000 20-5021-6180 20-5021-6900	REYNOLDS CENTER	ADMINISTRATIVE SALARIES EXTRA HELP SALARIES FED CWSP SAU CWSP ALLOCATED FRINGES SUPPLIES & SERVICES TRAVEL UTIL & INS ALLOCATION	35,547 890 30,680 21,680 12,688 9,215 2,379 3,594
20-5030-5020 20-5030-5900	RODEO ARENA	ADMINISTRATIVE SALARIES ALLOCATED FRINGES	30,000 10,650 40,650
			40,000

#### **EXPENSE REPORT**

Account #	Department	Account Title	Amount
20-5113-5030 20-5113-5130 20-5113-5140 20-5113-5900 20-5113-6451 20-5113-6452 20-5113-6453 20-5113-8100	RIDER RINK	EXTRA HELP SALARIES FED CWSP SAU CWSP ALLOCATED FRINGES SUPPLIES & SERVICES ELECTRIC GAS WATER INTRAFUND TRANSFERS	2,225 6,105 5,238 172 7,544 6,000 1,200 600 (13,125)
20-5114-5130 20-5114-5140 20-5114-6000 20-5114-6451 20-5114-6452 20-5114-6453	INTERNATIONAL STUDENTS CENTER	FED CWSP SAU CWSP SUPPLIES & SERVICES MNTCE/SERVICE CONTRACTS ELECTRIC GAS WATER	2,483 3,383 9,961 4,000 3,700 2,100 800
20-5115-5130 20-5115-5140 20-5115-6000	BRUCE CENTER ACTIVITY CENTER	FED CWSP SAU CWSP SUPPLIES & SERVICES	8,500 7,450 4,709
20-5116-6000	MULERIDER SPORTS CLUB	SUPPLIES & SERVICES	20,659
	TOTAL FOR STUDENT ACTIVITIES		222,672
20-6011-6900	BOOKSTORE TOTAL FOR BOOKSTORE	UTIL & INS ALLOCATION	9,525
20-7011-5015 20-7011-5030 20-7011-5130 20-7011-5140 20-7011-5900 20-7011-6900	POST OFFICE	CLASSIFIED SALARIES EXTRA HELP SALARIES FED CWSP SAU CWSP ALLOCATED FRINGES SUPPLIES & SERVICES UTIL & INS ALLOCATION	31,401 2,000 8,500 6,000 11,302 87,300 2,753
	TOTAL FOR POST OFFICE		149,256

### EXPENSE REPORT

Account #	Department	Account Title	Amount
20-8011-5015 20-8011-5020 20-8011-5030 20-8011-5130 20-8011-5140 20-8011-5900 20-8011-6000 20-8011-6180 20-8011-6900	HEALTH SERVICES	CLASSIFIED SALARIES ADMINISTRATIVE SALARIES EXTRA HELP SALARIES FED CWSP SAU CWSP ALLOCATED FRINGES SUPPLIES & SERVICES TRAVEL SCHOLARSHIPS & WAIVERS UTIL & INS ALLOCATION	19,232 105,116 4,024 2,548 2,425 44,455 17,500 2,331 5,000 4,275
	TOTAL FOR HEALTH SERVICES		206,906
20-9011-5020 20-9011-5130 20-9011-5140 20-9011-5900 20-9011-6000 20-9011-6180 20-9011-6800	BRAY	ADMINISTRATIVE SALARIES FED CWSP SAU CWSP ALLOCATED FRINGES SUPPLIES & SERVICES TRAVEL SCHOLARSHIPS & WAIVERS	2,000 7,500 10,000 710 9,380 461 1,600
			31,651
20-9012-5020 20-9012-5130 20-9012-5140 20-9012-5900 20-9012-6000 20-9012-6180	MULERIDER	ADMINISTRATIVE SALARIES FED CWSP SAU CWSP ALLOCATED FRINGES SUPPLIES & SERVICES TRAVEL	5,000 1,000 1,000 1,775 22,795 485
			32,055
20-9013-5025 20-9013-6000 20-9013-6001 20-9013-8100	STUDENT ACT	GRADUATE ASSISTANTS SUPPLIES & SERVICES TRANSFERS TO AGENCIES INTRAFUND TRANSFERS	21,280 35,000 143,713 13,125 213,118
20-9014-6000	ACTIVITY ENRICHMENT FEE	SUPPLIES & SERVICES	86,580
20-9082-5020 20-9082-5900	BAND CAMP	ADMINISTRATIVE SALARIES ALLOCATED FRINGES	6,599 2,343
			8,942
20-9200-6000	CAMPS AND CONFERENCES	SUPPLIES & SERVICES	485

## SOUTHERN ARKANSAS UNIVERSITY EXPENSE REPORT

Account #	Department	Account Title	Amount
20-9901-6610 20-9901-6620 20-9901-6630	2005 BOND ISSUE (SERIES B)	PRINCIPAL ON DEBT RETIREMENT INTEREST ON DEBT RETIREMENT PAYING AGENT FEE ON DEBT RET.	45,000 45,218 700
			90,918
20-9902-6610 20-9902-6620	BANCORP SOUTH LOAN #1	PRINCIPAL ON DEBT RETIREMENT INTEREST ON DEBT RETIREMENT	27,393 2,344
			29,737
20-9903-6610 20-9903-6620 20-9903-6630	2010 BOND ISSUE	PRINCIPAL ON DEBT RETIREMENT INTEREST ON DEBT RETIREMENT PAYING AGENT FEE ON DEBT RET.	215,000 423,393 3,500
			641,893
20-9906-6610 20-9906-6620 20-9906-6630	2012 BOND ISSUE	PRINCIPAL ON DEBT RETIREMENT INTEREST ON DEBT RETIREMENT PAYING AGENT FEE ON DEBT RET.	110,000 165,012 2,300
			277,312
20-9907-6610 20-9907-6620	2014 BOND ISSUE	PRINCIPAL ON DEBT RETIREMENT INTEREST ON DEBT RETIREMENT	350,000 375,059
			725,059
20-9913-6610 20-9913-6620 20-9913-6630	2013 BOND ISSUE (SERIES C)	PRINCIPAL ON DEBT RETIREMENT INTEREST ON DEBT RETIREMENT PAYING AGENT FEE ON DEBT RET.	45,000 68,248 1,100
			114,348
	TOTAL FOR OTHER STUDENT ACTIVITIES		2,252,098
TOTAL FOR AL	JXILIARY		\$ 9,493,237
TOTAL FOR E	DUCATIONAL & GENERAL AND AUXILIARY		\$ 52,211,900

Department	Name	Account # / Position	<u>%</u>	Tenure	9	Salary
Department	<u>Ivanic</u>	Account #71 Conton	70	Terrare		<u>Jaiai y</u>
College of B	usiness					
	inance/Economics	10-1113-5010				
<b>J</b>	Ashby, James D	Professor/Peoples Bank Prof.		Т	\$	92,004
	Edwards, Sheryl	Instructor		NTT		46,002
	Logan, Brian	Instructor		NTT		49,055
	Logan, Jennifer	Associate Professor/Puterbaugh Prof.	75	Т		57,620
	Nations, Jody	Instructor		NTT		53,040
	Stinson, Terrye A	Distinguished Prof./Blanchard Prof.		Т		107,375
	Warrick, Shane	Assistant Professor		TT		84,211
	Zhao, Xiaofeng	Associate Professor/Chair/Rankin Prof.		Т		87,367
						576,674
						,
Management	/Marketing/MIS	10-1114-5010				
	Bhadauria, Vikram	Associate Professor		Т		82,021
	Clark, James	Associate Professor		Т		78,744
	Green, Kenneth	Professor/LeMay Professorship		TT		94,495
	Hough, Christie	Assistant Professor		TT		73,185
	Hughes, Traci	Instructor		NTT		46,694
	Pearson, Sheila	Associate Professor		Т		60,453
	Plumlee, Gerald	Assistant Professor		NTT		59,628
	Toms, Lisa	Professor/Dean	25	Т		28,229
	Trout, James	Instructor		NTT		44,789
	Watson, Ronald K	Assistant Professor		NTT		71,380
	Wise, Timothy	Professor/Chair/Turner Professorship		Т		84,504
	Wright, Alan	Associate Professor		Т		77,500
						801,622
Total College	e of Business				1	,378,296
College of E						
Teacher Educ		10-1211-5010				
	Day-Borgeson, Caprice	Assistant Professor		TT		42,840
	Ferneding, Karen	Associate Professor		Т		47,896
	LaCour, Misty	Assistant Professor/Interim Chair		TT		48,616
	Larry, Judge	Instructor		NTT		45,583
	McGlawn, Penny	Assistant Professor		TT		45,900
	Reed, Marlene B	Professor	75/PT	Т		61,697
	Strecker, Marla	Assistant Professor	73	TT		45,900
	Unfilled	Assistant Professor		TT		45,000
						383,432
Counseling a	nd Prof Studies	10-1214-5010				
	Bloss, Kim	Professor/Dean	25	Т		26,598
	Boyd, Jamie	Assistant Professor		NTT		50,707
	Bryant, Carla	Assistant Professor		TT		48,093
	Buckman, William	Assistant Professor		NTT		50,418
	Clanton, Patricia	Associate Professor		Т		58,509
	Dobbins, Catherine	Assistant Professor		TT		48,093
	Cuevere Beger	Assistant Professor		NTT		12,093
	Guevara, Roger		25	Т		28,229
	Mohdzain, Zaidy	Professor/Dean	25	l l		
	Mohdzain, Zaidy Testa, Alec	Assistant Professor/Chair	25	TT		48,093
	Mohdzain, Zaidy		25			48,093
	Mohdzain, Zaidy Testa, Alec Walters, Peggy Unfilled	Assistant Professor/Chair	25	TT		
	Mohdzain, Zaidy Testa, Alec Walters, Peggy	Assistant Professor/Chair Assistant Professor (LMIS)	25	TT NTT		48,093 49,055
	Mohdzain, Zaidy Testa, Alec Walters, Peggy Unfilled	Assistant Professor/Chair Assistant Professor (LMIS) Assistant Professor	25	TT NTT NTT		48,093 49,055 41,656

<u>Department</u>	<u>Name</u>	Account # / Position	<u>%</u>	<u>Tenure</u>	<u>Salary</u>
HKR		10-1221-5010			
TIKK	Arnold, Jessica	Instructor/Basketball	50	NTT	13,592
	Cole, Kenneth D	Instructor/Head Athletic Trainer	50	NTT	32,677
	*	Instructor/Chair	30	NTT	
	Dingman, Steven D Figg, Trent	Instructor/Chair Instructor/Football	50	NTT	47,743 20,000
	Gream, Steven	Instructor/Volleyball	50	NTT	23,973
	Huang, Jingyang	Assistant Professor	30	TT	47,000
		Instructor/Head Coach	50	NTT	43,190
	Keopple, Bill Keopple, Landon	Instructor/Fead Coach	50	NTT	17,850
	Kiilsgaard, Jan Marie	Instructor/Pootball Instructor/Director of Ath Training	30	NTT	48,759
	Lawson, Joshua	Instructor/Football	50	NTT	20,656
	Lyon, Corey	Instructor/Football Instructor/Head Coach	50	NTT	25,092
	Pettigrew, Justin	Instructor/Baseball	50	NTT	24,200
	Rainbolt, Rusty	Instructor/Baseball Instructor/Head Coach	50	NTT	31,620
		Instructor/Head Coach			
	Sharpe, Andrew Smith, Ronald	Assistant Professor	50	NTT	33,915
				TT	50,184
	Upshaw, Ira C	Instructor/Football	50	NTT	14,280
	White, George	Assistant Professor		TT	50,707
	Unfilled	Instructor/Assistant Athletic Trainer	50	NTT	19,729
				_	565,167
0-11	A NOATE	40.4005.5040			
College of Ed	u-Assess-NCATE	10-1225-5010		-	04.044
	Moseley, Denise	Assistant Professor/NCATE		T	61,811
T-1-1 0-11	of Education				4 540 054
Total College	e of Education				1,516,954
College of Li	beral & Performing Arts				
Art		10-1311-5010			
Ait	Latham, Mark	Assistant Professor		TT	50,000
	Lowther, Rhaelene	Assistant Professor		TT	52,530
	Ochs, Steven E	Professor/Chair		T	63,488
	Stout, R Scotland	Associate Professor		T	54,545
	Stout, it Scotland	Associate i Tolessoi		'	220,563
					220,303
Theatre/Mass	Communications	10-1312-5010			
	Dojs, Marek R	Assistant Professor		TT	45,911
	Guiltner, Clayton	Assistant Professor		TT	53,040
	Murphy, Derald D	Associate Professor/Chair		T	51,173
	Reppert, James E	Associate Professor		T	51,269
	Vasser, Judith	Assistant Professor		NTT	58,847
	Tuest, tuest.	7 10010101111 7 10100001			260,240
Music		10-1315-5010			
	Britt, Michael	Instructor/Asst. Band Director		NTT	46,437
	DeSeguirant, David J	Associate Professor/Choral Director		TT	48,877
	Dykema, Dan	Associate Professor/Chair		T	57,663
	Mickey, Sarah	Instructor/Asst. Band Director		NTT	50,750
	Peeks, Andy	Instructor		NTT	44,880
	Shirey, Kim	Associate Professor		T	60,252
	Wilson, J P	Assistant Professor/Band Director		NTT	59,396
					368,255

Department	Name	Account # / Position	%	Tenure	Salary
Department	Name	Addutt #71 Ostion	70	Terrare	<u>Odidi y</u>
Languages		10-1321-5010			
33	Becnel, Jane	Instructor		NTT	40,135
	Belcher, Lynne R	Professor		Т	59,529
	Boumtje, Martine	Associate Professor		Т	45,507
	Clanton, Stacy M	Professor		Т	64,492
	Cooper-Williams, Cassandra	Assistant Professor		NTT	39,214
	Dai, Yonghu	Associate Professor		Т	47,260
	Davis, Elizabeth H	Professor	20/PT	NTT	6,800
	Day, Sara	Assistant Professor		TT	43,911
	Dipier, Lynn Marie	Assistant Professor		TT	42,789
	Makia, Japhet N	Instructor		NTT	42,500
	Schroeder, Shannin	Associate Professor/Director	50	Т	23,402
	Selman, Linda R	Associate Professor	20/PT	NTT	6,800
	Taylor, Donnis W	Associate Professor		Т	47,852
	Tucker, Linda	Associate Professor		Т	44,422
	Ulmer, James	Professor/Chair		TT	63,253
	Wang, Juping	Associate Professor		Т	45,122
					662,988
I.P. (		10 1001 5010			
History	D.11.79 D. 1	10-1331-5010		_	40.405
	Babbitt, Paul	Associate Professor		T	49,438
	Johnson, Ben	Professor/Ragsdale Professorship		T	78,413
	Keller, Charles	Associate Professor		T	52,180
	Langerbein, Helmut	Professor/Dean	25	TT	27,540
	Murphy, Natalia	Assistant Professor		NTT	30,812
	Paulson, Svetlana	Associate Professor		T	49,066
	Woods, Claudell	Associate Professor/Chair		T	61,200
	Young, Charles	Associate Professor		T	47,728
					396,377
Behavioral/Sc	ocial Sciences	10-1332-5010			
Donaviora, Ge	Blake, Linda	Assistant Professor		TT	53,321
	Gass, Whitney	Instructor		NTT	37,638
	Hawkins, John	Assistant Professor	75/PT	NTT	33,612
	Kardas, Edward P	Professor	10/11	T	72,568
	Keith, Kim	Instructor	5	NTT	2,600
	Lammers, Matthew	Assistant Professor		TT	43,911
	Schrick, Brittney	Assistant Professor		TT	47,989
	Turner, Jennifer	Assistant Professor		TT	42,500
	Wilson, Deborah	Associate Professor/Interim Chair		T	50,034
	Young, Shawn	Assistant Professor		TT	45,000
	Unfilled	Assistant Professor		NTT	43,723
					472,896
Total College	of Liberal & Performing Arts				2,381,319
	cience & Engineering				
Agriculture		10-1411-5010			
	Boumtje, Pierre	Professor		T	65,676
	Bradshaw, Amy	Instructor		NTT	38,391
	Gentry, John	Instructor		NTT	35,700
	Miller, Jeffry	Assistant Professor/Chair/Boulware Prof.		TT	80,182
	Moore, Copie	Associate Professor		T	53,047
	Sanson, David	Associate Professor		T	69,317
	1	I and the second		1 1	342,313

Donortmont	Name	Account # / Decition	0/	T	Calami
<u>Department</u>	<u>Name</u>	Account # / Position	<u>%</u>	<u>Tenure</u>	<u>Salary</u>
Biology		10-1412-5010			
ыоюду	Bacon, Pablo	Assistant Professor		TT	42,840
	Brummett, Christa	Assistant Professor/Logan Professorship	-	NTT	34,702
	Daniels, James T	Associate Professor/Chair		T	63,377
		Instructor		NTT	
	Dojs, Madeline				34,502
	Odendall, Antionette	Assistant Professor/Logan Professorship		TT	50,000
	Rasmussen, Mona	Instructor		NTT	39,402
	Street, Viktoriya	Associate Professor		T	45,368
	Tucker, Abraham	Assistant Professor/Embree Professorship		TT	56,510
	Unfilled	Assistant Professor		TT	53,000
				_	419,701
Nursing		10-1413-5010			
	Armwood, Mary D	Assistant Professor	30/PT	NTT	16,320
	Arrington, Sherri	Instructor		NTT	48,960
	Covington, Ginger	Assistant Professor		NTT	43,911
	Degravelles, Pamela	Associate Professor		TT	70,000
	Douglas, Rhonda	Assistant Professor		TT	48,000
	Fincher, Bernadette	Associate Professor		Т	86,146
	Herren, Teresa	Assistant Professor		TT	50,527
	Hudgens, Barbara	Instructor		NTT	48,960
	Jackson, Mary J	Assistant Professor		T	57,855
	Johnson, Janet	Assistant Professor		TT	58,497
	McKnight, Heather	Assistant Professor		TT	73,440
	Parnell, Rebecca	Associate Professor		T	65,593
	Sanders, Bridget	Instructor		NTT	43,911
	Seymour, Stephanie	Assistant Professor		NTT	50,527
	Shirey, Laura	Assistant Professor		T	57,311
	Trigg, Brenda	Assistant Professor/Chair		TT	86,000
	ringg, Bronda	/ toolotant i Tologooi/ orian			905,958
					·
Engineering 8		10-1420-5010			
	Ahmed, Mahbub	Assistant Professor		TT	63,750
	Bachri, Abdel	Associate Professor/Chair		Т	56,853
	Heintz, Samuel	Associate Professor/BSIT Director		Т	69,541
	Unfilled	Assistant Professor		TT	68,000
				_	258,144
Biochemistry	L Chemistry	10-1421-5010			
Diodrienistry	Davis, Leo C	Professor	30/PT	NTT	10,200
	Geme, Gija	Associate Professor	50	TT	29,290
	Lyubartseva, Ganna	Assistant Professor	30	T	51,931
	Mallik, Uma	Instructor	+	NTT	
			25		37,638
	McKay, Scott	Professor/Dean	25	T	29,274
	Schroeder, Tim	Associate Professor	+	T	56,526
	Stone, Angela	Instructor/Lab Assistant (10 Month)	+	NTT	32,385
	White, Scott	Assistant Professor/Chair		T	55,659
					302,903

<u>Department</u>	<u>Name</u>	Account # / Position	<u>%</u>	<u>Tenure</u>	<u>Salary</u>
Math & Comp		10-1432-5010			
	Cheng, Hong	Associate Professor		T	62,634
	Dajani, Khalil	Professor		TT	68,850
	Hutchens, John	Assistant Professor/Interim Chair		TT	48,960
	Kincaid, Margaret D	Associate Professor		Т	66,983
	McDowell, Beth	Instructor		NTT	44,555
	Moe, Katie	Instructor		NTT	36,720
	Neeley, Dorothy	Instructor		NTT	40,638
1	Park, Mark	Associate Professor		T	57,696
	Shan, Yujiang	Associate Professor		T	64,793
İ	Shehada, Hasan A	Professor		T	69,240
	Unfilled	Instructor		NTT	38,684
					599,753
Total Collogs	e of Science & Engineering				2,828,772
Total College	Clence & Engineering				2,020,772
Freshman Re	tention	10-1433-5010			
	Stone, Nancy M	Assistant Director SSS	12.5		5,673
	Strickland, Patricia	Tutor Coordinator	50		16,679
					22,352
Residential L	earning Communities	10-5116-5010			
rtoolaonilai E	Stipends	Stipends			5,100
	Cupondo	Cupondo			0,100
Total Educat	ional & General				8,132,793
Grants: *					
Math Instructi	onal Tach				
Matil Histructi	Merritt, Myra	Math Instructional Specialist		NTT	59,500
	Merritt, Myra	iviatii iristructioriai Specialist		INTI	59,500
Math & Scien	ce Program Grant				
	Unfilled	Math & Science Program Specialist		NTT	38,444
Science Spec	ialist Grant				
23.000 Opec	Johnson, Susan	Science Specialist		NTT	57,000
	Common, Casan	Ослоное ороснанос			0.,000
Total Grants					154,944
	bject to grant approval.				
	the Restricted Departments may	have different fiscal years.			
*Contracts als	so subject to grant continuance.				
Total Faculty	y Salaries				\$ 8,287,737
i otai i acuity	Jaiai 163				ψ 0,201,131

Department	Name	Account # / Position	<u>%</u>	Tenure	Salary
<u>Department</u>	<u>Ivame</u>	Account #71 osition	70	Tenure	<u>Jaiai y</u>
College of Bu	usiness	10-1110-5020			
College of Bu	Toms, Lisa	Professor/Dean	75	Т	\$ 84,686
	Tomo, Elou	1 Tolesson/Beam	75	•	Ψ 0-1,000
Accounting/Fi	inance/Economics	10-1113-5020			
7.000dilling/1	Zhao, Xiaofeng	Chair		Т	4,500
	Zhao, Maoreng	Orian		'	7,500
Management	/Marketing/MIS	10-1114-5020			
Management	Hough, Christie	Director of MBA Program		TT	4,500
	Wise, Timothy	Chair		т	4,500
	Wise, filliotity	Orian		'	9,000
					0,000
College of Ed	lucation	10-1210-5020			
Conogo or La	Downing, Margaret	Professor/Various Duties	30/PT	NTT	10,200
	Mohdzain, Zaidy	Professor/Dean	75	T	84,686
	inionazam, zaray	1 10100001/20011	- 10		94,886
					3 1,000
Teacher Educ	cation	10-1211-5020			
. 500,101 Edde	LaCour, Misty	Interim Chair		TT	4,500
					.,550
Admiss. Field	Exp, & Licensure	10-1212-5020			
, , , , , , ,	Boyd, Jamie	Director of AFEL		NTT	4,500
	20,4,04				.,000
Counseling a	nd Prof Studies	10-1214-5020			
	Canfield, Brian	Off-Campus Administration		Т	42,656
	Dobbins, Catherine	Co-Director of MAT Program		TT	4,500
	Testa, Alec	Chair		TT	4,500
	Testa, Alec	Graduate Program Director		TT	4,500
	1.0014,7.000	Oraquato : regiani 2 neste.			56,156
					30,100
HKR		10-1221-5020			
	Dingman, Steven D	Chair		NTT	4,500
	Dingman, Steven D	Director of Online Kinesiology		NTT	3,000
	Dingman, Steven D	Faculty Athletic Representative		NTT	2,000
	Dingman, Steven D	Graduate Program Director		NTT	2,500
	z.i.g.i.a.i, cteve.i.z	Oraquato : regiani 2 neste.			12,000
					:=,000
College of Ed	lu-Assess-NCATE	10-1225-5020			
	Moseley, Denise	Live Text Coordinator		Т	2,500
				-	_,
College of Lib	peral & Perf Arts	10-1310-5020			
	Christensen, Chrisanne	Research Associate		Т	52,200
	Langerbein, Helmut	Professor/Dean	75	TT	82,620
	3: :: , :::::::::::				134,820
Art		10-1311-5020			12.,020
	Ochs, Steven	Chair		Т	4,500
	·				, , , , ,
Theatre/Mass	Communications	10-1312-5020			
	Murphy, Derald D	Chair		Т	2,500
	Unfilled	Encore Director		NTT	2,500
					5,000
					1, = = 0
		10-1315-5020			
Music	Dykema, Dan	Chair		Т	2,500
-	Wilson, J P	Band Director		NTT	3,000
	,				5,500
	+				-,

D 1 1	None	Account # / Desition	0/	T	0-1
<u>Department</u>	<u>Name</u>	Account # / Position	<u>%</u>	<u>Tenure</u>	<u>Salary</u>
Languages		10-1321-5020			
Languages	Ulmer, James	Chair		TT	4,500
	Officer, James	Oriali		11	4,300
Writing Cente	ar	10-1323-5020			
willing Conto	Schroeder, Shannin	Director	50	Т	23,402
		2330			20, .02
Transitional S	Studies	10-1324-5020			
	Strecker, Marla	Director	27	TT	17,340
					,
ESL-English a	as a 2nd Language	10-1325-5020			
	Kandidatou, Petr	Interim Director			31,620
History		10-1331-5020			
	Woods, Claudell	Chair		Т	2,500
Behavioral/So	ocial Sciences	10-1332-5020			
	Wilson, Deborah	Interim Chair		T	4,500
0 11 10					
College of Sc	ience & Engineering	10-1410-5020	7.	_	07.000
	McKay, Scott	Professor/Dean	75	T	87,822
A		40 4444 5000			
Agriculture	Miller, Jeffry	10-1411-5020 Chair		TT	2 000
	willer, Jenry	Chair		11	3,000
Biology		10-1412-5020			
Biology	Daniels, James T	Chair		Т	2,500
	Daniels, James 1	Orian		' -	2,500
Nursing		10-1413-5020			
runung	Degravelles, Pamela	Summer Directorship		TT	1,500
	Parnell, Rebecca	BSN Director		T	6,500
	Seymour, Stephanie	Summer Directorship		NTT	1,500
	Shirey, Laura	Associate Program Director		Т	6,500
	Trigg, Brenda	Chair		TT	12,000
					28,000
Engineering 8	R Physics	10-1420-5020			
	Bachri, Abdel	Chair		Т	4,500
Biochemistry		10-1421-5020			
	Heintz, Samuel	BSIT Director		Т	5,000
	White, Scott	Chair		Т	2,500
					7,500
NI=4 I.D	D	40.4400.5000			
natural Reso	urce Research Ctr	10-1422-5020			0.400
	Geme, Gija	Director Director	F0	TT	6,400
	Geme, Gija Schroeder, Tim		50	T	29,290 6,900
	John Ceuel, IIII	Senior Analyst			42,590
					42,590
Math & Comp	uter Science	10-1432-5020			
aur a comp	Hutchens, John	Interim Chair		TT	4,500
	Neeley, Dorothy	Coordinator of Transitional Studies		NTT	5,000
	, 20.0011	2 00. a.i.a.to. 0			9,500
					2,000

<u>Department</u>	<u>Name</u>	Account # / Position	<u>%</u>	<u>Tenure</u>	<u>Salary</u>
0 "		10 1150 5000			
Honors Colle		10-1450-5020			
	Kardas, Edward P	Director		Т	6,000
O 4i i	desarting.	40.4404.5000			
Continuing Ed		10-1461-5020			7.500
	LaCour, Misty Waller, Caroline	Director-Off Campus Programs Comm/Cont. Ed Outreach Coor./SBTDC		TT	7,500
	waller, Caroline	Comm/Cont. Ed Outreach Coor./SBTDC			13,215 20,715
					20,713
Center for Ec	onomic Education	10-1463-5020			
	Logan, Jennifer	Director	25	Т	16,861
0 1 1 (0	1	40 4540 5000			
School of Gra	iduate Studies	10-1510-5020	7.5	-	70.704
	Bloss, Kim	Professor/Dean	75	Т	79,794
	Cole, Kathy	Director of Online Learning			52,407
	Malakar, Shrijana	Int'l Grad Student Svcs/Data & Research C	oor.		30,600
	Mayo, Melody	Recruiter/Special Projects			32,640
					195,441
Grant Resear	rch	10-2010-5020			
Orani ricocai	Taylor, Robbye	Director of Grants Research			53,321
					, -
Small Busine	ss Dev Center-FY14	10-2355-5020			
	Nipper, Julia	Training Coordinator	15		4,898
	Waller, Caroline	Comm/Cont. Ed Outreach Coor./SBTDC	17		6,807
	Whitehead, Megan	Director	18		9,072
					20,777
Small Busines	ss Dev Center-FY15	10-2356-5020			
Siliali Busille	Nipper, Julia	Training Coordinator	15		4,898
	Waller, Caroline	Comm/Cont. Ed Outreach Coor./SBTDC	17		6,807
	Whitehead, Megan	Director	18		9,072
	Trintoriouu, Moguii		10		20,777
					· · · · · · · · · · · · · · · · · · ·
Golden Trian		10-3010-5020			
	Lewis, Deborah	Coordinator	60/PT		19,580
		10.0404.5000			
Community E		10-3461-5020	00		40.045
	Waller, Caroline	Comm/Cont. Ed Outreach Coor./SBTDC	33		13,215
Community S	ervice Incubator	10-3500-5020			
,	Keith, Kim	Director	3	NTT	1,745
Library		10-4010-5020			
	Duke, Delton	Interim Director			58,140
	McCloy, Donna M	Assistant Librarian			47,105
	Metro, Julie	Electronic Resource Manager			39,530
	Pierson, Margrethe M	Associate Librarian			44,323
	Rogers, Peggy	Public Service Librarian			38,492
					227,590
Farm		10-4300-5020			
	Emerson, Bart	Assistant Director			43,883
	Hayes, William	Director of Farm Operations	75		44,664
					88,547

<u>Department</u>	<u>Name</u>	Account # / Position	<u>%</u>	<u>Tenure</u>	<u>Salary</u>
Academic Ac	proditation	10-4517-5020			
Academic Ac		Coordinator Assessment		Т	6,000
	Moseley, Denise	Coordinator Assessment		1	6,000
AQIP		10-4519-5020			
AQIF	Logan, Brian	AQIP Leadership		NTT	2,500
	Moseley, Denise	AQIP Co-Coordinator		T	5,000
	Stinson, Terrye A	AQIP Co-Coordinator		T	5,000
	White, George	AQIP Leadership		TT	2,500
	William Cooligo	7 Active 2000 String			15,000
Information T	pahnalagy Sryan	10-4523-5020			
mormation i	echnology Srvcs Argo, Mike	Director	75		60.400
	Malone, Doris		50		69,409 26,826
	Turner, Gordon	Assistant Director/Systems Adm.			30,600
	Turner, Gordon	Asst Director for Academic Applications	50		126,835
		10.4500.500			
Technology C		10-4530-5020	+		20 = 2 =
	Argo, Mike	Director	25		23,730
	Malone, Doris	Assistant Director/Systems Adm.	50		26,826
					50,556
Advising Cen	ter	10-4570-5020			
	Advisors	Advisors			23,060
	Dunham, Jake	Academic Advisor			24,737
	McNeal, Larry	Advisor (part-time)	20/PT	NTT	6,500
	Rowsam, Jennifer	Director of Advising			41,820
					96,117
Distance Lea	nina	10-4575-5020			
Diotarioo Loai	Turner, Gordon	Asst Director for eLearning Technologies	50		30,600
	ramor, Cordon	Acces Birocker for Glocarrining Toormicrograd			30,000
Student Life		10-5100-5020			
	Unfilled	Assoc Dean of Stud. for Student Conduct	77		54,000
					·
Student Activi	ties	10-5110-5020			
	Herron, Kandice	Asst. Dean for Student Activities			34,502
	Herron, Kandice	Conduct Assistance			2,500
	Perry, Amanda	Assistant Director of Campus Activities			27,540
				<u> </u>	64,542
Residential Le	earning Comm	10-5116-5020			
	Stipends	Stipends			1,200
		•	1		,
Multicultural S	Services	10-5125-5020	1		
	Stuart, Jr., Cledis D	Assoc Dean of Multic Affairs and Diversity			54,641
Cheerleaders		10-5220-5020			
Chochoddola	Sands, Anne	Coordinator			6,000
		- Coordinator			3,000
Muleriders Ac		10-5225-5020			
	Adcox, Sarah	Director			36,045
	Biley, Samuel	Assistant Director	50		26,138
					62,183

<u>Name</u>	Account # / Position	%	Tenure	Calami
		<u> </u>	renure	<u>Salary</u>
octing	10 5310 5030			
				4E 0EG
•				45,856
vvoods, Paula vv	Director			58,260
				104,116
tion Services	10-5318-5020			
Walker, Jana	Director			33,456
	10-5400-5020			
Brunson, Marcela	Director			54,060
Sands, Anne	Asst. Director of Student Financial Aid			41,310
Unfilled	Financial Aid Analyst			32,640
				128,010
				,
Sutton, Stephen W	Coordinator			4,000
nvices	10-5500-5020			
				3,000
				31,620
				1,000
,				82,169
		<b>F</b> O		12,240
				21,930
		44		1,000
				44,953 52,741
				27,183
				1,000
Unilled	Admission Recruiting			1,000
				279,836
∟ reach-Texarkana	10-5504-5020			
	Director			33,660
,				,
Students	10-5505-5020			
				30,600
*				36,720
<u> </u>	·			67,320
-	10-5600-5020			
	-			72,785
Walker, Sandra	Associate Registrar			54,060
				126,845
	10-6110-5020			
Rankin, David F			Т	203,873
		50	-	19,380
, : 2.2.			<del>-</del>	223,253
1	10-6120-5020			
Berry, Trey				132,600
Crouse, David	Associate Provost	30/PT	NTT	10,200
0.0000, 20.10				142,800
	Brunson, Marcela Sands, Anne Unfilled  ompliance Sutton, Stephen W  rvices Black, Whitney Clark, Britta Clark, Britta Jennings, Sarah Richardson, Kasey Servis, Timothy Stuart, Jr., Cledis D Sutton, Stephen W Whaley, Shelly Unfilled Unfilled Unfilled Unfilled Students Martisek, Jason Situmeang, Peter  Nipper, George E Walker, Sandra  Rankin, David F Westbrook, Michael  Affairs Berry, Trey	Lachut, Allen Woods, Paula W Director  Director  10-5318-5020  Walker, Jana Director  10-5400-5020  Brunson, Marcela Sands, Anne Asst. Director of Student Financial Aid Unfilled Financial Aid Analyst  Ompliance 10-5450-5020 Sutton, Stephen W Coordinator  Vices 10-5500-5020  Black, Whitney Scholarship Coordinator Clark, Britta Admissions Counselor Clark, Britta Concurrent/Conditional Admission Jennings, Sarah Dean of Enrollment Services Richardson, Kasey Admissions Recruiting Sutton, Stephen W Asst. Director of Admissions (Recruiting) Whaley, Shelly Assoc Dean for Adv, Recruitment, Transfers Unfilled Admission Recruiting  Luffilled	Lachut, Allen Woods, Paula W Director  Jorector  Jorecto	Lachut, Allen Assistant Director  Woods, Paula W  Director  10-5400-5020  Brunson, Marcela Director  10-5400-5020  Brunson, Marcela Director  Sands, Anne Asst. Director of Student Financial Aid  Unfilled Financial Aid Analyst  Ompliance 10-5450-5020  Sutton, Stephen W Coordinator  Clark, Britta Admissions Counselor  Clark, Britta Concurrent/Conditional Admission  Clark, Britta Concurrent/Conditional Admission  Jennings, Sarah Dean of Enrollment Services  Richardson, Kasey Admissions Recruiter  Stuart, Jr., Cledis D Admission Recruiting  Sutton, Stephen W Asst. Director of Admissions (Recruiting)  Whaley, Shelly Assoc Dean for Adv, Recruitment, Transfers  Unfilled Admissions Counselor  Infilled EMAS Software Administrator  Unfilled EMAS Software Administrator  Unfilled EMAS Software Administrator  Students 10-5505-5020  Martisek, Jason International Student Advisor  Situmeang, Peter Asst Dir/Int'l Student Database Specialist  Walker, Sandra Associate Registrar  Walker, Sandra Associate Registrar  Walker, Sandra Associate Registrar  Affairs 10-6120-5020  Berry, Trey Provost / VP for Academic Affairs

<u>Department</u>	<u>Name</u>	Account # / Position	<u>%</u>	<u>Tenure</u>	<u>Salary</u>
\		40.0400.5000			
VP Admin/Leç	Giles, Roger W	10-6130-5020 VP for Administration/General Counsel			110.011
	Glies, Roger W	VP for Administration/General Counsel			119,011
VP Finance		10-6135-5020			
11 11111100	McLendon, Paul	VP for Finance			126,506
	,				•
VP Student A		10-6140-5020			
	Allen, Donna Y	VP for Student Affairs		T	119,419
Institutional R	occorch	10-6160-5020			
institutional R	Grimmett, Daniel	Asst. Director for Institutional Research	50		38,403
	Gillillett, Daniel	Asst. Director for institutional Nesearch	30		30,403
Office of Acco	punting	10-6200-5020			
	Burley, Kaye	Assistant Controller for Finance			52,720
	Reed, Shawana	Associate Controller			60,180
					112,900
		40,0000,5000			
Human Resou		10-6300-5020			40.000
	Sims, Tammy	HR Manager			46,689
Office of Purc	hasing	10-6305-5020	+		
	Davis, Alan	Purchasing Agent			60,117
	,	3 3			,
Police		10-6330-5020			
	Williams, Anthony	Chief of Police			75,000
		40.0400.5000	-		
Administrative	Grimmett, Daniel	10-6400-5020 Asst Director for Information Systems	F0		20 402
	Grimmett, Daniei	Asst Director for Information Systems	50		38,403
Alumni		10-6410-5020			
	Bridges, Ceil	Director			45,323
					·
SAU Foundat		10-6420-5020			
	Bismark, Jeanie	Director			69,616
D		40.0404.5000			
Development	Kee, Josh R.	10-6421-5020 Asst. Vice President for Development			70,507
	Unfilled	Assoc Dir of Dev. for Ath Fundraising	23		16,000
	Orininou	7.0000 Dill of Dov. for All 1 and aloning	1 20		86,507
					,
Communication		10-6439-5020			
	Jenkins, Josh	Manager of Web Comm/Online Marketing			58,140
Camana	Cantar	10.0440.5020			
Communication	Harman, Bryce	10-6440-5020 Graphic Design (part-time)			34 600
	Street, Aaron	Asst Dean-Integrated Mktg & Media Relation	ıs.		34,680 61,200
	Wallis, Aaron	Photographer/Videographer		+ +	28,000
		g			123,880
Plant Adminis		10-7100-5020			
	Lewis, Charles	VP for Facilities			117,619
	Taylor, Charles	Associate Director	1		63,674
					181,293
Total Educati	ional & General				4,388,568
i otal Euucat	ional & General		+	+	<del>-</del> ,300,300

<u>Department</u>	<u>Name</u>	Account # / Position	<u>%</u>	<u>Tenure</u>	<u>Salary</u>
Athletic Admi	nietration	20-1010-5020			
Atmetic Admi	Anderson, David	Acad Success Coordinator	50		13,592
	Biley, Samuel	Facility Management	50		26,138
	Browning, David	Director	50		44,600
	Richardson, Kasey	Senior Women's Administrator	50		44,800
	Richardson, Kasey	Athletic Eligibility	50		12,240
	Westbrook, Michael	Associate Athletic Director	50		19,380
	Westbrook, Michael	Associate Atmetic Director	50		119,950
					110,000
Sports Inform		20-1011-5020			
	Gallegos, Daniel	Director			30,600
Football		20-1012-5020			
FOOLDAII	Figg, Trent	Assistant Coach	50	NTT	20,000
				NTT	
	Keopple, Bill Keopple, Landon	Head Coach Assistant Coach	50 50	NTT	43,190
					17,850
	Lawson, Joshua	Assistant Coach	50	NTT	20,656
	Streacker, Paul	Assistant Coach		NITT	28,560
	Upshaw, Ira C	Assistant Coach	50	NTT	14,280 144,536
					144,330
Men's Basket	ball	20-1013-5020			
	Anderson, David	Assistant Coach	50		13,592
	Sharpe, Andrew	Head Coach	50	NTT	33,915
					47,507
Baseball		20-1014-5020			
	Browning, David	Head Coach	50		44,600
	Pettigrew, Justin	Assistant Coach	50	NTT	24,200
					68,800
Women's Bas	sketball	20-1016-5020			
	Arnold, Jessica	Assistant Coach	50	NTT	13,592
	Rainbolt, Rusty	Head Coach	50	NTT	31,620
					45,212
Volleyball		20-1017-5020			
	Gream, Steven	Head Coach	50	NTT	23,973
Men's Golf		20-1019-5020			
WIGHTO COII	Robertson, James	Head Coach	50		9,729
	, , , , , , , , , , , , , , , , , , , ,				-, -
Athletic Train		20-1020-5020			
	Cole, Kenneth D	Director	50	NTT	32,677
	Unfilled	Assistant Athletic Trainer	50	NTT	19,729
				_	52,406
Rodeo		20-1022-5020			
110060	Hayes, William	Head Coach	25		14,888
	, 55, 11				. 1,000
Men's Crosso		20-1023-5020			
	Servis, Timothy	Head Coach	28		13,465
	Unfilled	Assistant Coach	50/PT		8,000
					21,465

<u>Department</u>	<u>Name</u>	Account # / Position	<u>%</u>	<u>Tenure</u>	<u>Salary</u>
0-4411		00 4007 5000			
Softball	Lyon Coroy	20-1027-5020	F0	NTT	25 002
	Lyon, Corey Unfilled	Head Coach Assistant Coach	50	NII	25,092 24,000
	Offililed	Assistant Coach			49,092
					·
Women's Cro	sscountry/Track	20-1029-5020			
	Servis, Timothy	Head Coach	28		13,465
	Unfilled	Assistant Coach	50/PT		8,000 21,465
Mamanla Cal	£	20 4022 5020			
Women's Gol		20-1032-5020	F0		0.720
	Robertson, James	Head Coach	50		9,729
Student Hous	ina	20-2000-5020			
0.000	Duke, Victor	Asst. Dir of Housing for Operations			30,111
	Duke, Victor	Hall Director			5,000
	Ford, Jennifer	Community Development Coordinator			25,000
	Hughes, Sandra	Dean of Students for Housing			74,603
	Hughes, Sandra	Hall Director			5,000
	Perry, Amanda	Hall Director			5,000
	Woods, Michael	Mgr-Univ Apt/Asst Dir of Housing for Com	m Dev		41,820
		3 - 1			186,534
Davin alda Oan		00 5004 5000			
Reynolds Cer		20-5021-5020			05.547
	Stout, Brad	Director			35,547
Rodeo Arena		20-5030-5020			
	Unfilled	Director			30,000
Health Servic		20-8011-5020			
	Rowe, Robyn	Registered Nurse/Asst. Dir (9-Month)			32,116
	Unfilled	Director			73,000
					105,116
Bray		20-9011-5020			
	Westbrook, Michael	Advisor			2,000
Mulerider		20-9012-5020			
	Street, Aaron	Coordinator			5,000
Summer Band	 	20-9082-5020			
Summer Dank	Wilson, J P	Director		NTT	6,599
Total Auxilia	ry				1,030,148
Total Educat	ional & General and Auxiliary				5,418,716
CDTDC Carri	aprobin	11-3344-5020			
SBTDC-Spon	Nipper, Julia	Training Coordinator	16		5,460
	raipper, Julia	Training Coordinator	10		5,460
Assessment S	Solution	11-3501-5020			
	Keith, Kim	Training Coordinator	12	NTT	5,905
Total Calus = 1	ional 9 Canaral Designated				44.005
ı otaı ⊨ducat	ional & General-Designated				11,365

		THE TEAR ENDED JUNE 30, 2015			
Department	<u>Name</u>	Account # / Position	<u>%</u>	Tenure	Salary
	epartments & Grants: *				
Rural Outsou					
	Pearson, Sheila	Coordinator		Т	2,500
AD Dublic Sc	hool Resource Grant				
AIX F ubile 30	Brown, Douglas	School Finance Specialist			109,050
	Campbell, Kristi	Teaching & Learning Specialist			92,000
	Chance, Teresa	Common Core Specialist			95,370
	Clifford, Katherine	Communications Director			66,820
	Fairchild, Jodie	Teaching & Learning Specialist			36,500
	Parish, Gary	Financial Analyst			79,783
	Singletary, Brandi	Instructional Technology Specialist			71,826
	Smith, Daniel	Executive Director			136,961
	Walter, Alexis	Staff Attorney			87,166
	Walters, Lisa	Office Manager			66,482
	Waiters, Lisa	Office Mariager			841,958
					0+1,330
Education Re	newal Zones				
	Guevara, Roger	Director		NTT	67,420
	, ,				,
Small Busine	ss Dev Center				
	Nipper, Julia	Training Coordinator	54		17,744
	Whitehead, Megan	Director	64		32,856
					50,600
0. 1 . 0					
Student Supp					
	Jenkins, Rachel	SI Coordinator			30,000
	Stone, Nancy M	Assistant Director	87.5		39,711
	Strickland, Patricia	Tutor Coordinator	50		17,705
	Walker, Eunice	Trio Director			65,537 152,953
					102,900
Title IV-E					
	Keith, Kim	Training Coordinator	80	NTT	40,750
	Perry, Lituania	Field Instructor			38,000
	Phelps, Joannie	Field Instructor			44,553
	Turner, Jennifer	Program Coordinator		TT	9,500
	Wilson, Deborah	Program Liason		Т	1,800
	Young, Shawn	Program Support		TT	5,000
	Unfilled	Field Instructor			47,153
	Unfilled	Program Support			5,766
					192,522
Talant O '					
Talent Search	Harden, Terry	Education Specialist			30,600
	Manning, Stephanie	Director			51,146
	Standoak, Dorothy	Education Specialist			30,600
	Stationar, Dolothy	Education Specialist			
					112,346

<u>Department</u>	<u>Name</u>	Account # / Position	<u>%</u>	<u>Tenure</u>	<u>Salary</u>
Upward Bour	 nd I				
	Iverson, Mary	Student Dev. Coordinator			31,650
	Smith, Jamie	Curriculum Coordinator/Asst Director			41,000
	Walker, Kaylan	Tutor Coordinator			37,000
	Williamson, Carla	Director			50,000
					159,650
Upward Bour	nd II				
	Guevara, Deborah	Assistant Director			44,380
	Iverson, Mary	Tech Coordinator			1,666
	Williamson, Carla	Director			5,000
	Unfilled	Outreach Counselor			33,456
					84,502
Total Restric	cted Departments & Grants				1,664,451
*Contracts su	ubject to grant approval.				
*Contracts in	the Restricted Departments may	have different fiscal years.			
*Contracts al	so subject to grant continuance.				
Total Admin	istrative Salaries				\$ 7,094,532

Department	Name Name	Account # / Position	<u>%</u>		Salary
	1101110				<u> </u>
College of Bus	siness	10-1110-5015			
	Talley, Becki	Administrative Specialist III		\$	28,747
College of Edu		10-1210-5015			
	Blake, Cynthia	Administrative Specialist III			26,824
T	- ti	40 4044 5045			
Teacher Educ	Westfall, Jodie	10-1211-5015	40		0.000
	westiali, Jodie	Administrative Specialist I	40		8,906
Admiss Field	Exp, & Licensure	10-1212-5015			
7 (4111100), 1 1014	White, Mary	Administrative Specialist I			19,232
	Trime, many	, tallimonative operation			. 0,202
Counseling an	d Prof Studies	10-1214-5015			
	Westfall, Jodie	Administrative Specialist I	40		8,906
HKR		10-1221-5015			
	Woodard, Marianne	Administrative Specialist I			19,812
		10.1010.5015			
College of Libe	eral & Perf Arts	10-1310-5015			05.000
	McLaughlin, Angela	Administrative Specialist III		-	25,268
Languages		10-1321-5015			
Languages	Wingfield, David	Administrative Specialist III	50		13,524
	vvingiicia, bavia	/ Administrative operation in	- 30		10,024
Behavioral/So	cial Sciences	10-1332-5015			
	Unfilled	Administrative Specialist I			18,855
		·			
College of Sci	ence & Engineering	10-1410-5015			
	Telford, Sarajane	Administrative Specialist III			28,747
Nursing	D 01 1	10-1413-5015			40.000
	Ray, Rhonda	Administrative Specialist I		-	19,232
Math & Compu	ıtar Scianca	10-1432-5015			
Matri & Compt	Dowling, Sandra	Administrative Specialist I			21,844
	Downing, Gariara	/ diffinistrative opecialist i			21,044
Honors Colleg	е	10-1450-5015			
	Wingfield, David	Administrative Specialist III	50		13,524
		·			
Library		10-4010-5015			
	Knight, Tanya	Library Technician			22,264
	Sehon, Debbie	Library Technician			24,712
	Szadziewicz, Stephanie	Library Technician			21,827
					68,803
Form/Daim		10 4200 5015		1	
Farm/Dairy	Kollov Pito	10-4300-5015 Office Fiscal Asst		+	44.000
	Kelley, Rita	Office Fiscal Asst	50		11,208
SAU Aquatic 0		10-4350-5015			
C. CO / Iqualio C	Ray, Terry	Interim Aquatic Center Coordinator		+	18,855
	,			-	10,000

Department	Name Name	Account # / Position	<u>%</u>	Salary
<u>Department</u>	<u>itanic</u>	Account #7 F osition	70	<u>Odiai y</u>
Information Te	ch Srvcs M&S	10-4523-5015		
	Haney, Joseph	Systems Analyst	75	28,685
	Hickson, Gary	Asst Dir for ITS for Ntwk &Telecommunications	50	27,897
	KC, Roshan	Desktop Services Analyst	30	9,600
	Lamb, Kenneth	PC/Telecommunications Technician		36,070
	McDonald, Matthew	Senior Desktop Analyst	50	17,850
		- Commercial Commercia		120,102
				,
Technology Co	omputer Lab	10-4530-5015		
	Haney, Joseph	Systems Analyst	25	9,562
	Hickson, Gary	Asst Dir for ITS for Ntwk &Telecommunications	50	27,896
	KC, Roshan	Desktop Services Analyst	70	22,400
	McDonald, Matthew	Senior Desktop Analyst	50	17,850
	,	1 7		77,708
		40.4550.5045		
Advising Center		10-4570-5015		0.1.155
	Hall, Elizabeth	Administrative Specialist II	<del>                                     </del>	24,469
Student Life		10-5100-5015		
Student Life	Unfilled	Administrative Specialist I		19,232
	Unillied	Administrative Specialist I	<del>                                     </del>	19,232
Student Activit	 ies	10-5110-5015		
Otadoni / totivit	Torrence, Barbara	Administrative Specialist I		19,232
	Torrence, Darbara	Autilitistrative Specialist I	<del>                                     </del>	19,232
Employment R	Resource Center	10-5300-5015		
	Thompson, Cortney	Career Counseling/Testing Assistant		35,700
Counseling/Te		10-5310-5015		
	Keith, Kristen	Administrative Specialist II		22,938
Financial Aid		10-5400-5015		
	Cassidy, Shelley	Administrative Specialist II		23,634
	O'Neal, Jodi	Financial Aid Analyst		30,000
	Reed, Kimberly	Administrative Specialist I		20,000
	Sweet, Charlotte	Financial Aid Loan Officer		40,424
				114,058
F		40 5500 5045		
Enrollment Se		10-5500-5015		22.204
	Malone, Alta	Administrative Specialist II		22,264
	Watson, Karen	Administrative Specialist III		25,998
	Wilkerson, Laura	Administrative Specialist III	<u> </u>	28,467 76,729
			+ +	10,129
Student Succe	ess	10-5550-5015	+ +	
	McCoy, Shalonda	Student Success Coordinator		25,773
Registrar		10-5600-5015	$\perp$	
	Cross, Kristy	Registrar Assistant		22,264
	Dodson, Jamie S	Registrar Assistant II		35,110
	Sturdivant, Debra A	Registrar Assistant II	<u> </u>	30,330
			<del>                                     </del>	87,704
Describe (		40 0440 5045		
President	Duidens - De A	10-6110-5015	++	44.0=0
	Bridges, Peggy A	Assistant to the President	1	41,976

<u>Department</u>	<u>Name</u>	Account # / Position	<u>%</u>	<u>Salary</u>
VD Asadomia	Affoire	40 6420 F04F		
VP Academic		10-6120-5015 Administrative Assistant II		22.054
	Davis, LaTricia			32,954
	Westfall, Jodie	Administrative Specialist I	20	4,452
				37,406
VP Finance		10-6135-5015		
ve rinance	Unfilled	Administrative Specialist III		25 772
	Offililed	Administrative Specialist III	<del> </del>	25,773
VP Student Af	faire	10-6140-5015		
VI Student An	Askew, Arvia L	Administrative Assistant II		51,180
	Plummer, Amy	Research Analyst	75/PT	23,623
	Taylor, Deana	Community Service/Parents Prog Coordinator	73/11	21,595
	Taylor, Dearla	Continuinty Service/Farents Frog Coordinator		96,398
			<del> </del>	90,390
Office of Acco	unting	10-6200-5015		
511100 OI A0001	Baxter, Amanda	Accountant		29,836
	Bond, Jill	Grants Manager		43,945
	Bradshaw, Mary	Fiscal Specialist		31,314
	Copeland, Kendra	Admin Specialist III/Head Cashier		26,824
	Garrett, Brenda K	Accounting Tech II		33,041
	Jester, Emily	Accountant I		32,640
	Pierce, Karen	Assistant Controller		39,983
	Unfilled	Fiscal Support Technician/Cashier		21,000
	Offililed	i iscai Support reclinician/Casillei		258,583
			<del> </del>	230,303
Human Resou	rces	10-6300-5015		
Tidilian Resou	Carrothers, Kathy	Administrative Specialist II		24,469
	Neal, Carmesha	HR Specialist		26,531
	Trodi, Garmoona	The openium	<del> </del>	51,000
				01,000
Payroll		10-6303-5015		
	Robertson, Lesley	Fiscal Support Supervisor/Payroll		35,700
		, recommendation of the second		
Purchasing		10-6305-5015		
	Austin, Phyllis	Fiscal Support Specialist		25,773
	Banks, Debra	Purchasing Specialist		44,722
	Rhodes, Becky	Administrative Specialist III		25,268
		·		95,763
				·
Telephone-En	rollment	10-6312-5015		
	Thomas, Kimberly	Switchboard Operator		18,855
Motor Pool		10-6320-5015		
	Richerson, Neal	Skilled Tradesman (Mechanic)		32,791
				·
Police		10-6330-5015		
	Avery, James	Public Safety Officer		32,274
	Good, Boyd	Public Safety Supervisor/Lieutenant		55,000
	O'Dell, Gary R	Administrative Specialist III		33,988
	Sturdivant, Brian	Public Safety Officer		31,327
	Walker, Brent	Public Safety Officer		30,713
	Woodruff, Charla	Public Safety Officer/Detective		37,315
				220,617

<u>Name</u>	Account # / Position	<u>%</u>	<u>Salary</u>
Notati i	40 0004 5045		
			04.007
Unfilled	Public Safety Officer		31,327
Technology	10-6400-5015		
			39,181
raggins, r am	Contware Support Specialist Frogrammer	-	33,101
	10-6410-5015		
Barnhart, Patricia	Administrative Specialist II		21,827
on	10-6420-5015		
Owen, Patricia	Accounting Tech		30,097
	10-6440-5015		
1			44,860
			26,520
Hall, Derek	Administrative Specialist I		19,232
		<del> </del>	90,612
ration	10-7100-5015		
			46,716
			27,851
	•		25,773
Williams, Kerri			26,057
Williams, Patricia	Administrative Specialist II		22,264
			148,661
	10-7200-5015		
			32,640
Unfilled	-		32,000
			64,640
	40 7040 5045		
			40,158
,			23,323
	'		38,061 32,954
			32,934
Offililed	Skilled TradeSman		167,287
	10-7215-5015		
Lahit Keith			31,327
			28,415
Otandoak, Earnest	Electrical opecialist		59,742
	10-7225-5015		
Jones, Robert			38,447
Watson, Darryl	Skilled Tradesman		33,116
-			71,563
	10-7230-5015		
Bailey, Eric	Maintenance Assistant		25,656
Kirkpatrick, George			34,600
<del>                                     </del>	<u> </u>	<del>_</del>	60,256
	Owen, Patricia  Owen, Patricia  In Center  Butler, Vicki  Doucet-Brice, Chantal  Hall, Derek  Finney, Charles  Labit, Leigh  Williams, Kerri  Williams, Patricia  Litton, Kenneth  Unfilled  Christenson, Michael  Harmon, John  Johnson, Edgar  Purifoy, Randy  Unfilled  Labit, Keith  Standoak, Earnest  Jones, Robert  Watson, Darryl  Bailey, Eric	Unfilled Public Safety Officer  Technology 10-6400-5015 Riggins, Pam Software Support Specialist/Programmer  10-6410-5015 Barnhart, Patricia Administrative Specialist II  On 10-6420-5015 Owen, Patricia Accounting Tech  In Center 10-6440-5015 Butler, Vicki Associate Dir of Comm & Mktg Doucet-Brice, Chantal Web Communication Assistant Hall, Derek Administrative Specialist II  Burks, Laurie M Assistant Director Finney, Charles Special Assistant Labit, Leigh Administrative Specialist III Williams, Kerri Shipping/Receiving Coordinator Williams, Patricia Administrative Specialist III  Litton, Kenneth Journeyman Tradesman Unfilled Journeyman Tradesman  Unfilled Skilled Trades Supervisor Purifoy, Randy Skilled Trades Supervisor Skilled Tradesman  Unfilled Skilled Tradesman  Labit, Keith Skilled Trades Supervisor Skilled Tradesman  Unfilled Skilled Trades Supervisor	Safety 10-6331-5015   Unfilled

Department	Name	Account # / Position	%	Salary
Department	Name	Account #7 Fosition	<u></u>	<u>Salai y</u>
Custodial	+	10-7300-5015		
	Hines, Mary M	Skilled Trades Supervisor		34,940
	Love, Lena	Institutional Services Assistant		17,339
	Sykes, Freddie	Institutional Services Assistant		17,339
	Whatley, Mary Ann	Institutional Services Assistant		17,339
				86,957
Grounds		10-7500-5015		
	Beal, Eddie	Equipment Operator		21,204
	Davis, Maurine	Senior Gardener		21,204
	Fantini, Carmen	Maintenance Assistant		21,204
	Gray, Jonathon	Heavy Equipment Operator		20,788
	Honza, Charles W	Skilled Trades Supervisor		34,940
	Labit, Nicholas	Equipment Operator		22,264
	Merrell, Kelly A	Heavy Equipment Operator		27,446
	White, Monsigne	Equipment Operator		22,145
	-			191,198
Total Education	onal & General			2,954,139
Athletic Administration  Disotell, Lynn		20-1010-5015		
		Fiscal Support Technician		25,637
	Sutton, Hannah	Athletic Insurance Admin/Asst Ath Trainer		32,894
				58,53
Student Housing		20-2000-5015		
	Shaw, Heather	Administrative Specialist I	50/PT	9,617
	Wright, Lillie	Student Housing Specialist		26,552
				36,169
Post Office		20-7011-5015		
	Kelley, Rita	Office Fiscal Asst	50	11,207
	Richards, Kathy	Mail Services Coordinator		20,194
				31,40
Health Service		20-8011-5015		
	Gray, Amanda	Administrative Specialist I		19,232
Total Auxiliar	у			145,333
	onal & General and Auxiliary			3,099,472

<u>Department</u>	<u>Name</u>	Account # / Position	<u>%</u>	<u>Salary</u>
Grants: *				
Education Rer	 newal Zones			
	Unfilled	Administrative Specialist II		22,938
SSS - Adminis	tration			
	Johnson, Andrea	Administrative Specialist II		21,827
Title IV-E				
	Bragg, Lindsay	Administrative Specialist II		27,816
Talent Search				
	Unfilled	Administrative Specialist I		19,232
Upward Bound	<u> </u> 			
	Unfilled	Administrative Specialist II	86	19,768
Upward Bound				
	Unfilled	Administrative Specialist II	14	3,121
Total Grants:				114,702
*Contracts sub	pject to grant approval.			
		s may have different fiscal years.		
*Contracts also	o subject to grant continua	nce.		
Total Classified Salaries				\$ 3,214,174